



## Monthly Management Report

**April 2022** 

# OUR MISSION

Empower Missourians to live safe, healthy, & productive lives



Missouri Department of SOCIAL SERVICES

### **TABLE OF CONTENTS**

Glossary		1
Tempora	ary Assistance	
Figure 1	Temporary Assistance Families	4
Figure 2	Temporary Assistance Payments	4
Table 1	Statewide Summary	5
Table 2	Applications	6-7
Table 3	Families and Payments	8-9
Table 4	Families and Persons	10-11
Table 5	Work Activities	12-13
Table 6	Drug Testing	14
SNAP		
Figure 3	SNAP Households	16
Figure 4	SNAP Benefits	16
Table 7	Statewide Participation Summary	17
Table 8	Applications	18-19
Table 9	Participation	20-21
Table 10	Persons	22-23
MO Heal	lthNet	
Table 11	Statewide Eligibility Summary	26-27
Table 12	MO HealthNet Applications How Received	28-29
Table 13	MAGI Applications	30-31
Table 14	Non-MAGI Applications	32-33
Table 15	MAGI Families	34-35
Table 16	MAGI Children	36-37
Table 17	MAGI Parents/Caretakers	38-39
Table 18	Non-MAGI Aged, Blind and Disabled	40-41

### **TABLE OF CONTENTS**

Table 19	Qualified Medicare Beneficiary, Specified Low-Income Medicare Beneficiary 4	-2-43
Figure 5	MO HealthNet Recipients	44
Figure 6	MO HealthNet Payments	44
Table 20	MO HealthNet Persons Eligible at Month End	45
Figure 7	MO HealthNet Persons Eligible at Month End	45
Table 21	MO HealthNet Recipients and Payments4	6-72
Table 22	Womens's Health Services Recipients and Payments	73

#### Note

- Payment data is for informational purposes only and is not meant to provide an auditable account of expenditures.
- Observe caution in use of percentages when the base for computations is small, especially if observations total less than 100.

Missouri Department of Social Services is an Equal Opportunity Employer.

Services are provided on a non-discriminatory basis.

### **GLOSSARY**

#### Definition of Categories of Assistance and Types of MO HealthNet Services

AIDS Acquired Immune Deficiency Syndrome
BCCT Breast & Cervical Cancer Treatment

BP Blind Pension

CHIP, SCHIP Children's Health Insurance Program
CRNA Certified Registered Nurse Anesthetist

CSTAR Comprehensive Substance Treatment and Rehabilitation

CWS Child Welfare Services
DSS Division of Social Services
DYS Division of Youth Services

EPSDT Early and Periodic Screening, Diagnosis and Treatment

FFM Federally Facilitated Marketplace

FSD Family Support Division

HDN Homeless, Dependent, Neglected

ICF/ID Intermediate Care Facilities for Individuals with Intellectual Disabilities

ID/DD Intellectually Disabled/ Developmentally Disabled

MAGI Modified Adjusted Gross Income
MHF MO HealthNet for Families

MHABD MO HealthNet for the Aged, Blind and Disabled

MHCC MO HealthNet for Children in Care

MHD MO HealthNet Division MHK MO HealthNet for Kids

MOCDD Missouri Children with Developmental Disabilities

MPW MO HealthNet for Pregnant Women

NC Nursing Care - Cash program for recipients in practical/professional homes,

domiciliary homes or boarding homes; NC-General Relief and NC-Aid to Blind Supplemental cases are included in the NC data and are not listed separately

PE Presumptive Eligibility

QMB Qualified Medicare Beneficiary

RCF Residential Care Facility

SAB Supplemental Aid to the Blind

SLMB Specified Low-Income Medicare Beneficiary
SNAP Supplemental Nutrition Assistance Program
SNF-ICF Skilled Nursing Facility-Intermediate Care Facility

SSI-SP Supplemental Security Income and State Supplementation

SP State Supplementation Only
TEB Transitional Employment Benefit

TMH Transitional MO HealthNet

UWHS Uninsured Women's Health Services

VENDOR Nursing Home/Other Institutions directly reimbursed by MO HealthNet

This page is intentionally left blank.

### **TEMPORARY ASSISTANCE**

Figure 1
Temporary Assistance Families

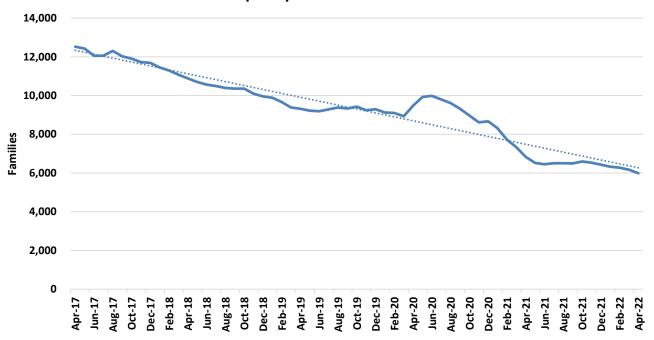
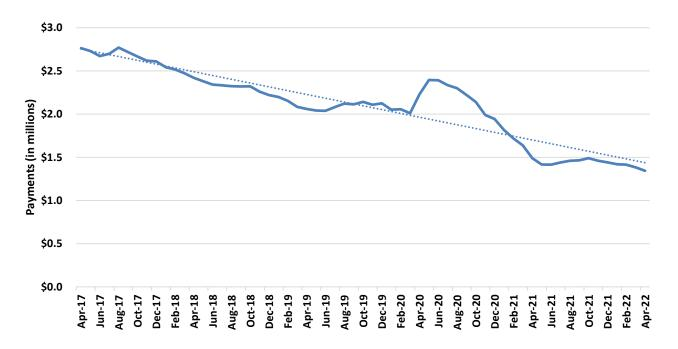


Figure 2
Temporary Assistance Payments



### TABLE 1 TEMPORARY ASSISTANCE APRIL 2022

					CHANGE FROM	CHANGE FROM	CHANGE FROM
	APR-2022	MAR-2022	FEB-2022	APR-2021	LAST MONTH	2 MONTHS AGO	LAST YEAR
*** TEMPORARY ASSISTANCE							
	2 207	2.151	2.021	2.050	11 00/	17 50/	15 00/
APPLICATIONS RECEIVED	2,387	2,151	2,031	2,059	11.0%	17.5%	15.9%
APPLICATIONS APPROVED	420	534	531	427	-21.3%	-20.9%	-1.6%
APPLICATIONS REJECTED	1,185	1,644	1,910	1,430	-27.9%	-38.0%	-17.1%
APPLICATIONS PENDING	1,650	988	1,101	972	67.0%	49.9%	69.8%
AVERAGE DAYS TO PROCESS	21	19	21	17	8.0%	-0.6%	24.1%
REVIEWS COMPLETED	422	502	400	441	-15.9%	5.5%	-4.3%
REVIEWS OVERDUE	6	19	24	18	-68.4%	-75.0%	-66.7%
INEVIEWS OVERBOL	J	13	24	10	00.470	73.070	00.770
CHILDREN ONLY							
FAMILIES	3,138	3,189	3,210	3,604	-1.6%	-2.2%	-12.9%
CHILDREN	5,502	5,608	5,631	6,320	-1.9%	-2.3%	-12.9%
PAYMENTS	\$611,586	\$624,094	\$630,051	\$701,640	-2.0%	-2.9%	-12.8%
	, , , , , , , , , , , , , , , , , , , ,	, , , , , ,	, ,	, , , , ,			
ONE PARENT							
FAMILIES	2,657	2,804	2,891	3,103	-5.2%	-8.1%	-14.4%
CHILDREN	4,780	5,039	5,232	5,547	-5.1%	-8.6%	-13.8%
PARENTS/CARETAKERS	2,660	2,804	2,893	3,105	-5.1%	-8.1%	-14.3%
PERSONS	7,440	7,843	8,125	8,652	-5.1%	-8.4%	-14.0%
PAYMENTS	\$659,987	\$692,003	\$725,874	\$749,765	-4.6%	-9.1%	-12.0%
TWO PARENTS							
FAMILIES	195	182	174	128	7.1%	12.1%	52.3%
CHILDREN	585	544	458	295	7.5%	27.7%	98.3%
PARENTS/CARETAKERS	391	364	348	253	7.4%	12.4%	54.5%
PERSONS	976	908	806	548	7.5%	21.1%	78.1%
PAYMENTS	\$72,293	\$67,187	\$59,673	\$38,920	7.6%	21.1%	85.7%
ALL							
FAMILIES	5,990	6,175	6,275	6,835	-3.0%	-4.5%	-12.4%
CHILDREN	10,867	11,191	11,321	12,162	-2.9%	-4.0%	-10.6%
PARENTS/CARETAKERS	3,051	3,168	3,241	3,358	-3.7%	-5.9%	-9.1%
PERSONS	13,918	14,359	14,562	15,520	-3.1%	-4.4%	-10.3%
PAYMENTS	\$1,343,866	\$1,383,284	\$1,415,598	\$1,490,325	-2.8%	-5.1%	-9.8%
AVERAGE PER FAMILY	\$224.35	\$224.01	\$225.59	\$218.04	0.2%	-0.6%	2.9%
*** TED							
*** TEB APPLICATIONS APPROVED	65	96	85	72	-32.3%	-23.5%	-9.7%
APPLICATIONS REJECTED	94	85	95	69	10.6%		36.2%
ALL LICATIONS REJECTED	34	85	33	03	10.070	-1.170	30.270
FAMILIES	365	361	337	407	1.1%	8.3%	-10.3%
CHILDREN	674	668	609	765	0.9%	10.7%	-11.9%
PARENTS/CARETAKERS	358	352	326	393	1.7%		-8.9%
PERSONS	1,032	1,020	935	1,158	1.2%		-10.9%
PAYMENTS	\$18,250	\$18,050	\$16,850	\$20,350	1.1%	8.3%	-10.3%
*** TA DIVERSION							
*** TA DIVERSION FAMILIES	0	1	0	0	-100.0%	0.0%	0.0%
PAYMENTS	\$0	\$584	\$0	\$0			0.0%
LATIMENTS	<b>3</b> 0	<b>7</b> 004	90	٥٤	-100.0%	0.0%	0.076

## TABLE 2 TEMPORARY ASSISTANCE APPLICATIONS APRIL 2022

	RECEIVED	APPROVED	REJECTED	PROCESSED
STATEWIDE	2,387	420	1,185	1,605
ADAIR	3	2	4	6
ANDREW	1	0	1	1
ATCHISON	1	0		1
AUDRAIN	10	0	4	4
BARRY	12	3	3	6
BARTON	6	3	2	5
BATES	3	0	3	3
BENTON	3	0	2	2
BOLLINGER	2	2	1	3
BOONE	55	15	31	46
BUCHANAN	51	4	23	27
BUTLER	28	3	12	15
CALDWELL	3		12	1
CALLAWAY	15	4	7	11
CAMDEN	8	1	7	8
	29			
CAPE GIRARDEAU		8	10	18
CARROLL	2	0	1	1
CARTER	3	0	2	2
CASS	25	6	10	16
CEDAR	3	1	8	9
CHARITON	2	0	1	1
CHRISTIAN	16	2	9	11
CLARK	1	1	0	1
CLAY	53	10	30	40
CLINTON	7	2	4	6
COLE	33	8	18	26
COOPER	6	1	1	2
CRAWFORD	17	3	10	13
DADE	0	0	1	1
DALLAS	5	1	5	6
DAVIESS	3	0	0	0
DE KALB	4	0	4	4
DENT	9	3	4	7
DOUGLAS	6	1	2	3
DUNKLIN	25	7	12	19
FRANKLIN	24	3	6	9
GASCONADE	3	1	3	4
GENTRY	1	0	1	1
GREENE	158	17	69	86
GRUNDY	9	1	6	7
HARRISON	4	1	1	2
HENRY	7	2	0	
HICKORY	0	0	1	1
HOLT	0	0	0	
HOWARD	1	1	2	3
HOWELL	22	5	12	17
IRON	11	1	3	
JACKSON	387	62	183	245
JASPER	47	11	24	
JEFFERSON	58	5	38	
JOHNSON	21		2	
KNOX	21	0	2	2
LACLEDE	14	1	11	12
LAFAYETTE	17	3	6	
LAWRENCE	20	4	4	
LEWIS	1	1	2	3
LINCOLN	19	3	9	1

## TABLE 2 TEMPORARY ASSISTANCE APPLICATIONS APRIL 2022

	RECEIVED	APPROVED	REJECTED	PROCESSED
LINN	3	0	2	2
LIVINGSTON	6	1	2	3
MACON	3	1	6	7
MADISON	5	1	0	1
MARIES	0	0	0	0
MARION	12	1	5	6
MCDONALD	16	1	9	10
MERCER	0	0	0	0
MILLER	6	1	1	2
MISSISSIPPI	8	3	7	10
MONITEAU	3	0	3	3
MONROE	3	1	1	2
MONTGOMERY	3	1	1	2
MORGAN	5	0	4	4
NEW MADRID	11	3	6	9
NEWTON	21	4	9	13
NODAWAY	7	1	5	6
OREGON	7	4	4	8
OSAGE	2	0	0	0
OZARK	2	1	1	2
PEMISCOT	31	1	10	11
PERRY	8	1	6	7
PETTIS	28	8	14	22
PHELPS	16	2	8	10
PIKE	3	1	1	2
PLATTE	22	4	10	14
POLK	7	2	5	7
PULASKI	8	0	5	5
PUTNAM	0	0	1	1
RALLS	2	0	1	1
RANDOLPH	15	3	7	10
RAY	7	0	0	0
REYNOLDS	3	0	1	1
RIPLEY	7	2	3	5
SALINE	10	3	4	7
SCHUYLER	1	1	0	1
SCOTLAND	0	0	0	0
SCOTT	19	6	11	17
SHANNON	1	1	0	1
SHELBY	0	0	2	2
ST CHARLES	55	8	33	41
ST CLAIR	0	0	0	0
ST FRANCOIS	31	3	14	17
ST LOUIS CITY	226	49	96	145
ST LOUIS COUNTY	387	68	210	278
STE GENEVIEVE	5	2	3	
STODDARD	11	3	9	
STONE	8	1	6	
SULLIVAN	5	1	1	2
TANEY	18	4	8	
TEXAS	4	1	4	5
VERNON	5	1	4	5
WARREN	12	2	6	
WASHINGTON	5	0	3	
	11	1	4	5
WAYNE				
WEBSTER	9	2	4	6
WORTH	2	0	2	2
WRIGHT	6	1	4	
NOT AVAILABLE	0	0	0	C

### TABLE 3 TEMPORARY ASSISTANCE FAMILIES AND PAYMENTS APRIL 2022

	CHILD ONLY	ONE PARENT	TWO PARENT	TOTAL	TOTAL	AVE PAYMENT	TEB	TEB
	FAMILIES	FAMILIES	FAMILIES	FAMILIES	PAYMENTS	PER FAMILY	FAMILIES	PAYMENTS
STATEWIDE	3,138	2,657	195	5,990	\$1,343,866	\$224.35	365	\$18,250
ADAIR	6	6	0	12	\$2,806	·	1	\$50
ANDREW	7	3	0	10	\$1,973	\$197.30	0	\$0
ATCHISON	1	1	0	2	\$647	\$323.50	0	\$0
AUDRAIN	10	15	1	26	\$6,179	·	3	\$150
BARRY	22	14	4	40	\$9,455		2	\$100
BARTON	3	7	0	10	\$2,524	\$252.40	2	\$100
BATES	8	2	2	12	\$3,370		1	\$50
BENTON	17	8	1	26	\$6,434		0	\$0
BOLLINGER	8	6	0	14	\$3,024	\$216.00	0	\$0
BOONE	90	54	8	152	\$34,534		19	\$950
BUCHANAN	60	41	2	103	\$22,455		3	\$150
BUTLER	57	28	0	85	\$17,837	\$209.85	4	\$200
CALDWELL	2	2	0	4	\$1,141	\$285.25	0	\$0
CALLAWAY	25	9	2	36	\$7,934		4	\$200
CAMDEN	12	8	1	21	\$4,525		2	\$100
CAPE GIRARDEAU	47	40	0	87	\$19,089		3	\$150
CARROLL	8	2	0	10	\$2,044	\$204.40	1	\$50
CARTER	5	0	0	5	\$886	\$177.20	1	\$50
CASS	22	31	2	55	\$12,213	\$222.05	0	\$0
CEDAR	11	4	1	16	\$3,129	\$195.56	1	\$50
CHARITON	2	0	0	2	\$272	\$136.00	0	\$0
CHRISTIAN	28	29	2	59	\$13,182	\$223.42	2	\$100
CLARK	1	3	0	4	\$1,368	\$342.00	0	\$0
CLAY	55	78	2	135	\$30,192	\$223.64	10	\$500
CLINTON	2	9	0	11	\$2,517	\$228.82	0	\$0
COLE	31	26	3	60	\$14,884	\$248.07	7	\$350
COOPER	4	5	0	9	\$1,771	\$196.78	0	\$0
CRAWFORD	27	9	2	38	\$7,624	\$200.63	0	\$0
DADE	3	5	2	10	\$2,376	\$237.60	0	\$0
DALLAS	11	4	0	15	\$2,812	\$187.47	0	\$0
DAVIESS	4	0	0	4	\$488	\$122.00	0	\$0
DE KALB	2	2	0	4	\$856	\$214.00	0	\$0
DENT	9	3	2	14	\$2,840	\$202.86	0	\$0
DOUGLAS	4	7	0	11	\$2,532	\$230.18	0	\$0
DUNKLIN	71	31	1	103	\$21,710	\$210.78	7	\$350
FRANKLIN	50	31	2	83	\$17,146	\$206.58	2	\$100
GASCONADE	9	1	0	10	\$2,115	\$211.50	0	\$0
GENTRY	0	1	0	1	\$292	\$292.00	0	\$0
GREENE	128	128	15	271	\$61,888	\$228.37	22	\$1,100
GRUNDY	7	4	1	12	\$2,745	\$228.75	0	\$0
HARRISON	10	3	0	13	\$2,529	\$194.54	0	\$0
HENRY	11	13	2	26	\$6,286		2	\$100
HICKORY	6	5	2	13	\$2,938	\$226.00	1	\$50
HOLT	2	0	0	2	\$370	\$185.00	0	\$0
HOWARD	6	0	1	7	\$1,585	\$226.43	0	\$0
HOWELL	31	24	3	58	\$13,274	\$228.86	7	\$350
IRON	6	5	1	12	\$2,981		1	\$50
JACKSON	372	466	13	851	\$194,173	\$228.17	68	\$3,400
JASPER	72	75	23	170	\$43,625	\$256.62	11	\$550
JEFFERSON	43	51	4	98	\$23,575	\$240.56	3	\$150
JOHNSON	14	19	0	33	\$7,920	\$240.00	4	\$200
KNOX	0	1	1	2	\$710	\$355.00	0	\$0
LACLEDE	34	11	2	47	\$10,134	\$215.62	0	\$0
LAFAYETTE	22	7	1	30	\$6,170	\$205.67	3	\$150
LAWRENCE	23	19	1	43	\$9,522	\$221.44	3	\$150
LEWIS	3	2	0	5	\$1,130		0	\$0
LINCOLN	28	17	1	46	\$10,522		2	\$100

### TABLE 3 TEMPORARY ASSISTANCE FAMILIES AND PAYMENTS APRIL 2022

NAMES   FAMILIES   FAMILIES   PAYMENTS   PAYMENTS   PREFAMILY   FAMILIES   PAYMENTS   NAMES   PAYMENTS   PAY		CHILD ONLY	ONE PARENT	TWO PARENT	TOTAL	TOTAL	AVE PAYMENT	TEB	TEB
LINN  13			-	=	_				PAYMENTS
LININGSTON 1 1 3 0 4 58,88	LINN			-	_				\$0
MACRON						1 - 7			\$0
MADISON								-	\$50
MARIES 1 1 1 0 2 2 5432 5216.00 0 MARIES 1 1 0 2 5 518 0 4 3 85,696 5202.21 0 0 MCDONALD 16 7 1 24 55.921 5246.71 1 1 1 3 5 5202.21 0 0 MCDONALD 16 7 1 24 55.921 5246.71 1 1 1 3 5 5202.21 0 0 0 0 0 0 0 0 0 0 0 0 0 0 0 0 0 0 0						,			\$0
MARION   25								_	\$0
MECONALD MERCER  0 0 0 0 0 0 5 5 000 0 0 MILLER 23 11 1 1 35 57,775 520786 2 52 52 51 51 51 51 34 57,355 5216,32 2 2 5 MONITERU 3 3 3 0 6 51,379 5228,83 1 MONROC 3 3 2 0 5 57,578 515,60 0 0 MORGAN 16 4 0 0 20 5,602 5,758 515,60 0 0 MORGAN 16 4 0 0 20 5,6422 5,231,10 0 0 0 NEW MADRID 17 21 1 39 58,917 5,228,64 0 0 NEW MORDON 27 28 5 6 6 6 13,390 5 5,378 5,310 0 0 0 NEW MORDON 27 28 5 6 6 6 13,390 5 5,317 5 228,83 1 0 0 0 NORGAN 16 4 0 0 0 17 21 1 1 39 5,89,17 5,228,64 0 0 NEWTON 17 21 1 1 39 5,89,17 5,228,64 0 0 NEWTON 17 27 18 18 10 0 9 5,1,673 5,185,89 0 0 0 0 0 0 0 0 0 0 0 0 0 0 0 0 0 0 0									\$0
MERCER 0 0 0 0 0 0 50 500 0 0 0 5 500 0 0 5 500 0 0 5 500 0 0 5 500 0 0 5 500 0 0 5 500 0 0 5 500 0 0 5 500 0 0 5 500 0 0 5 500 0 0 5 500 0 0 5 500 0 0 5 500 0 0 0 5 500 0 0 0 0 0 0 0 0 0 0 0 0 0 0 0 0 0 0 0								_	\$50
MILLER   23									\$50 \$0
MISSISPIP	=	_	_					-	\$100
MONITEAU 3 3 3 0 6 6 51.379 5229.83 1 1 MONITEAU 3 2 0 0 5 5758 5151.60 0 MONITEAU 3 2 0 0 5 5758 5151.60 0 MONITEAU 4 3 0 0 7 51.423 5203.29 0 MONITEAU 4 3 0 0 7 51.423 5203.29 0 MONITEAU 4 0 2 2 54.622 5231.10 0 NONITEAU 4 1 3 0 0 7 51.423 5203.29 0 MONITEAU 4 1 3 9 58.917 5228.64 0 NEW MADRID 17 21 1 39 58.917 5228.64 0 NEW MADRID 17 22 1 1 39 58.917 5228.64 0 NEW MADRID 17 27 2 8 5 6 60 513.903 5231.72 3 5 5 6 0 0 513.903 5231.72 3 5 5 6 0 0 513.903 5231.72 3 5 5 6 0 0 513.903 5231.72 3 5 5 6 0 0 513.903 5231.72 3 5 5 6 0 0 513.903 5231.72 3 5 5 6 0 0 513.903 5231.72 3 5 5 6 0 0 513.903 5231.72 3 5 5 6 0 0 513.903 5231.72 3 5 5 6 0 0 513.903 5231.72 3 5 6 0 0 54 5 6 5 6 0 0 513.903 5231.72 3 5 6 6 0 5 5 6 6 0 5 5 6 6 0 5 6 6 6 5 6 6 6 5 6 6 6 6 5 6						· · · ·			\$100
MONROE 3 2 0 5 5758 \$151.60 0 MONGOMEY 4 3 0 7 51.423 \$203.29 0 0 MONGOMEY 4 4 3 0 7 51.423 \$203.29 0 0 MONGOMEY 4 4 3 0 7 51.423 \$203.29 0 0 MONGOMEY 4 4 0 0 20 \$46.622 \$331.10 0 0 MONGOMEY 4 1 3 9 \$5.600 \$231.72 3 0 0 MONGOM 1 1 1 21 1 1 39 \$5.8917 \$22.864 0 0 MONGOMEY 4 8 1 1 0 9 9 \$1.673 \$135.89 0 0 MONGOMEY 8 1 1 0 9 9 \$1.673 \$135.89 0 0 MONGOMEY 8 1 1 0 9 9 \$1.673 \$135.89 0 0 MONGOMEY 8 1 1 0 9 9 \$1.673 \$135.89 0 0 MONGOMEY 8 1 1 0 0 8 \$1.800 \$225.00 1 1 0 0 0 0 8 1 \$1.800 \$225.00 1 1 0 0 0 0 8 1 \$1.800 \$225.00 1 1 0 0 0 0 8 1 \$1.800 \$225.00 1 1 0 0 0 0 8 1 \$1.800 \$225.00 1 1 0 0 0 0 0 0 0 0 0 0 0 0 0 0 0 0									\$50
MONTGOMERY  MORGAN  16  4  0  20  54622  523110  0  NEW MADRID  17  21  1  39  S8,917  5228,64  0  NEWTON  27  28  5  60  513,903  5231.72  3  5  OREGON  7  7  7  2  16  53,667  5230,44  1  0  0  OREGON  7  7  7  2  16  53,667  5230,44  1  0  OREGON  7  7  7  2  16  53,667  5230,44  1  0  OREGON  7  7  7  2  16  53,667  5230,44  1  0  OREGON  7  7  7  2  16  53,667  5230,44  1  0  OREGON  7  7  7  2  16  53,667  5230,44  1  0  OREGON  7  7  7  2  16  53,667  5230,44  1  0  OREGON  7  OREGON  7  7  10  11  515,985  5225,14  8  5  FERRY  4  4  4  1  9  52,098  5233,11  0  PETITS  444  20  2  66  516,964  5257,03  2  5  PIREP  7  PILEPS  21  16  3  40  38,500  5212,50  3  5  PIRE  66  5  0  11  53,050  5277,27  0  PILATE  24  20  0  44  59,743  521,43  3  5  PULYASM  12  12  10  14  18  9  12  18  18  9  10  11  28  13  36  60  14  18  9  10  14  18  9  10  14  18  9  10  14  18  9  10  14  18  9  10  14  18  9  10  14  18  9  10  14  18  9  10  14  18  9  10  14  18  9  10  14  18  9  10  14  18  18  9  10  14  18  18  9  10  14  18  18  19  10  14  18  18  19  10  14  18  18  19  10  11  18  18  10  10  10  11  18  18						· ' '			\$50 \$0
MORGAN   16								_	\$0 \$0
NEWTON 27 28 5 60 513,903 \$231.72 3 5 S								_	
NEWTON  27  28  5 60  513,903  5221,72  3 55  60  60 513,903  5221,72  3 55  60 60 513,903  5221,72  3 55  60 60 513,903  5221,72  51 518,80  60 60 77  7 7 2 2 16 53,667  5230,44 11  60 88  51,800  5225,00  1 00,248K  6 6 5 0 0 11 52,044  5185,82  0 0 12 52,044  5185,82  0 0 11 52,044  5185,82  0 0 11 52,044  5185,82  0 0 11 52,044  5185,82  0 0 11 52,044  5185,82  0 0 11 52,044  5185,82  0 0 11 52,044  5185,82  0 0 11 52,044  5185,82  0 0 11 52,044  5185,82  0 0 11 52,044  5185,82  0 0 11 52,044  5185,82  0 0 11 52,098  5223,11  0 0 0 11 53,098  5225,14  8 5 9 PRERY  4 4 4 1 1 9 52,098  5233,11  0 0 0 11 53,050  5277,27  0 0 11 53,050  5277,27  0 0 11 53,050  5277,27  0 0 11 53,050  5277,27  0 0 12 58,057  519,14  51 52 58,07  51 51 51 51 51 51 51 51 51 51 51 51 51 5						' '		-	\$0
NODAWAY  8							•	-	\$0
OREGON         7         7         2         16         \$3,687         \$230.44         1           OSAGE         4         4         0         8         \$1,800         \$225.00         1           OZARK         6         5         0         11         \$2,044         \$185.82         0           PEMISCOT         43         28         0         71         \$15,985         \$225.14         8           PERRY         4         4         1         9         \$2,098         \$233.11         0           PETTIS         44         20         2         66         \$16,964         \$257.03         2         \$           PIKE         6         5         0         11         \$3,050         \$272.77         0           PIKE         6         5         0         0         44         \$9,743         \$221.43         3         \$           POK         18         8         9         1         28         \$6,387         \$221.43         3         \$           POLIASKI         22         19         0         41         \$8,240         \$200.98         0           PUTHAM         1         2 <td></td> <td></td> <td></td> <td></td> <td></td> <td></td> <td></td> <td></td> <td>\$150</td>									\$150
OSAGE								_	\$0
OZARK         6         5         0         11         \$2,044         \$185,82         0           PEMISCOT         43         28         0         71         \$15,985         \$225,14         8         \$           PERTY         4         4         4         1         9         \$2,098         \$233,11         0           PETTIS         44         20         2         66         \$16,964         \$257,03         2         \$           PHETPS         21         16         3         40         \$8,500         \$212,50         3         \$           PIKE         6         5         0         11         \$3,050         \$277,27         0           PLATE         24         20         0         44         \$9,743         \$221,43         3         \$           POLK         18         9         1         28         \$6,387         \$228,11         0           PULASKI         22         19         0         41         \$8,240         \$200,98         0           PULYDAM         1         2         0         3         \$535         \$178,33         0           RALLS         3									\$50
PEMISCOT									\$50
PERRY								_	\$0
PETIS				-					\$400
PHELPS  21  16  3 40  \$8,500  \$212.50  3 \$  \$9  PIKE  6 5 0 11  \$3,050  \$277.27  0 0  PATTE  24  20 0 444  \$9,743  \$221.43  3 \$  \$9  POLK  18  9 1 28  \$6,387  \$222.11  0 PULASKI  22 19 0 41  \$8,240  \$200.98  0 PUTNAM  1 2 0 3 \$604  \$200.98  0 PUTNAM  1 1 2 0 29  \$5,775  \$199.14  2 \$  \$8,400  \$200.98  0 PUTNAM  17 12 0 29  \$5,775  \$199.14  2 \$  \$8,400  \$19,376  \$199.14  2 \$  \$8,400  \$200.98  0 PUTNAM  1 1 2 0 29  \$5,775  \$199.14  2 \$  \$8,400  \$1,400					_		•	-	\$0
PIKE 6 5 0 11 S3,050 \$277.27 0 PLATTE 24 20 0 44 \$9,743 \$221.43 3 \$ \$ POLK 188 9 1 28 \$6,387 \$228.41 0 PULSKI 188 9 1 28 \$6,387 \$228.11 0 PULSKI 22 19 0 41 \$8,240 \$200.98 0 PUTNAM 1 2 0 3 \$ \$604 \$201.33 0 RANDOLPH 17 12 0 29 \$5,775 \$199.14 2 \$ \$ \$6,387 \$228.11 1 1 PULSKI 3 0 0 3 \$ \$553 \$178.33 0 PULSKI 3 0									\$100
PLATTE						\$8,500			\$150
POLK   18	PIKE		5	0	11	\$3,050	\$277.27	_	\$0
PULASKI         22         19         0         41         \$8,240         \$200.98         0           PUTNAM         1         2         0         3         \$604         \$201.33         0           RALLS         3         0         0         3         \$535         \$178.33         0           RANDOLPH         17         12         0         29         \$5,775         \$199.14         2         \$           RAY         12         7         0         19         \$3,764         \$198.11         1           REYNOLDS         4         4         0         8         \$1,685         \$210.63         1           RIPLEY         8         7         0         15         \$3,023         \$201.53         0           SALINE         24         9         1         34         \$7,292         \$214.47         1           SCHUVLER         0         2         0         2         \$330,23         \$201.53         0           SCOTTAND         0         1         1         2         \$502         \$251.00         0           SCOTT         59         27         0         86         \$18,549	PLATTE	24		0	44	\$9,743	\$221.43	3	\$150
PUTNAM 1 2 0 0 3 5604 \$201.33 0 RAILS 3 0 0 0 0 3 5535 \$178.33 0 RAILS 3 0 0 0 0 3 5535 \$178.33 0 RAILS 17 12 0 0 29 \$5.775 \$199.14 2 2 \$ \$ \$ \$ \$ \$ \$ \$ \$ \$ \$ \$ \$ \$ \$ \$ \$		_	9		28	\$6,387	\$228.11	-	\$0
RALLS 3 0 0 0 3 \$535 \$178.33 0 \$   RANDOLPH 17 12 0 29 \$5,775 \$199.14 2 \$   \$RAY 12 7 0 19 \$3,764 \$198.11 1 \$   REYNOLDS 4 4 4 0 8 \$  \$1,685 \$210.63 1 \$   RIPLEY 8 7 0 15 \$3,023 \$201.53 0 \$   SALINE 24 9 1 34 \$7,292 \$214.47 1 \$   SCHUYLER 0 2 0 2 \$   SCOTLAND 0 1 1 1 1 \$   SCOTLAND 0 1 1 \$   SCOTLAND 0 1 1 1 1 \$   SCOTLAND 0 1 1 1 1 \$   SCOTLAND 0 1 1 \$   SCOTLAND 0 1 1 1 1 \$   SCOTLAND 0 1 1 \$   SCOTLAND 0 1 1 1 1 \$   SCOTLAND 0 1 1 \$	PULASKI	22	19	0	41	\$8,240	\$200.98	0	\$0
RANDOLPH 17 12 0 29 \$5,775 \$199.14 2 \$5 RAY 12 7 0 19 \$3,764 \$198.11 1 REYNOLDS 4 4 4 0 8 \$51,685 \$210.63 1 RIPLEY 8 7 0 0 15 \$3,023 \$201.53 0 SALINE 24 9 1 34 \$7,292 \$214.47 1 SCHUYLER 0 2 0 2 \$318 \$159.00 0 SCOTLAND 0 1 1 2 \$502 \$251.00 0 SCOTLAND 0 1 1 1 2 \$502 \$251.00 0 SCOTLAND 7 5 3 15 \$3,912 \$260.80 1 SHELBY 2 1 0 3 \$443 \$147.67 1 SHELBY 2 1 0 3 \$443 \$147.67 1 ST CHARLES 55 5 55 6 116 \$25,423 \$219.16 10 \$5 ST CLAIR 9 0 0 9 \$1,830 \$203.33 0 ST FRANCOIS 46 27 2 75 \$15,466 \$206.21 5 \$5 ST LOUIS CITY 403 272 21 696 \$155,029 \$222.74 40 \$2 ST LOUIS CITY 403 272 21 696 \$155,029 \$222.74 40 \$2 ST LOUIS COUNTY 405 458 14 877 \$195,032 \$222.39 57 \$2 STODARD 17 8 3 28 \$5,633 \$201.18 2 \$5 STONE 6 11 2 19 \$4,564 \$240.1 0 STONE 6 11 2 19 \$4,564 \$240.1 0 ST CHARLEN 15 18 2 35 \$8,514 \$243.6 1 TANEY 15 18 2 35 \$8,514 \$243.6 1 TANEY 15 18 2 35 \$8,514 \$243.6 1 TEXAS 10 14 13 0 27 \$6,322 \$234.15 0 WASHINGTON 20 11 1 2 0 3 \$450 \$150.00 1 TANEY 15 18 2 35 \$8,514 \$243.6 1 TEXAS 10 14 13 0 27 \$6,322 \$234.15 0 WASHINGTON 20 11 1 2 0 3 \$4,504 \$243.6 1 TEXAS 10 14 13 0 27 \$6,322 \$233.13 2 \$5 WASHINGTON 20 11 1 1 32 \$7,524 \$235.13 2 \$5 WASHINGTON 20 11 1 1 32 \$7,524 \$235.13 2 \$5 WASHINGTON 20 11 1 1 32 \$7,524 \$235.13 2 \$5 WASHINGTON 20 0 0 0 0 0 0 0 0 0 0 0 0 0 0 0 0 0 0	PUTNAM		2				\$201.33		\$0
RAY 12 7 0 19 \$3,764 \$198.11 1 REYNOLDS 4 4 4 0 8 8 \$1,685 \$210.63 1 RIPLEY 8 7 0 15 \$3,023 \$201.53 0 SALINE 24 9 1 34 \$7,292 \$214.47 1 SCHUYLER 0 2 0 2 5318 \$159.00 0 SCOTLAND 0 1 1 1 2 \$502 \$251.00 0 SCOTLAND 7 5 3 15 \$3,912 \$260.80 1 SHANNON 7 5 3 3 15 \$3,912 \$260.80 1 SHELBY 2 1 0 3 \$443 \$147.67 1 ST CHARLES 5 5 5 5 6 116 \$25,423 \$219.16 10 ST CLAIR 9 0 0 9 \$1,830 \$203.33 0 ST FRANCOIS 46 27 2 75 \$15,466 \$206.21 5 \$51 CUIS COUNTY 403 2772 21 696 \$155,029 \$222.74 40 \$2 ST LOUIS COUNTY 403 458 14 877 \$195,032 \$222.39 57 \$2 ST LOUIS COUNTY 405 458 14 877 \$195,032 \$222.39 57 \$2 ST GARD 17 8 3 2 0 5 \$1,010 \$202.00 1 STODDARD 17 8 3 2 0 5 \$8,514 \$240.21 0 SULLIVAN 1 2 0 3 \$450 \$150.00 1 TANEY 15 18 2 35 \$8,514 \$243.6 1 TEXAS 10 14 13 0 27 \$6,322 \$234.15 0 WASHINGTON 20 11 1 3 3 \$6,711 \$223.70 0 WASHINGTON 20 10 0 WRIGHT 12 12 12 2 26 \$6,448 \$236.46 2 \$5	RALLS		0	0	_	\$535	\$178.33	0	\$0
REYNOLDS	RANDOLPH	17	12	0	29	\$5,775	\$199.14	2	\$100
RIPLEY 8 7 0 15 3,023 \$201.53 0 SALINE 24 9 1 34 \$7,292 \$214.47 1 SCHUYLER 0 2 0 2 0 2 \$318 \$159.00 0 SCOTLAND 0 1 1 1 2 \$502 \$251.00 0 SCOTLAND 0 1 1 1 2 \$502 \$251.00 0 SCOTT 59 27 0 86 \$18,549 \$215.69 3 \$514NNON 7 5 3 15 \$3,912 \$260.80 1 SHELBY 2 1 0 3 \$443 \$147.67 1 ST CHARLES 55 55 5 6 116 \$25,423 \$219.16 10 \$51 \$21 \$21 \$21 \$21 \$21 \$21 \$21 \$21 \$21 \$2	RAY	12	7	0	19	\$3,764	\$198.11	1	\$50
SALINE         24         9         1         34         \$7,292         \$214.47         1           SCHUYLER         0         2         0         2         \$318         \$159.00         0           SCOTT         59         27         0         86         \$18,549         \$215.69         3         \$           SHANNON         7         5         3         15         \$3,912         \$260.80         1           SHELBY         2         1         0         3         \$443         \$147.67         1           ST CLAIR         9         0         0         3         \$443         \$147.67         1           ST CLAIR         9         0         0         9         \$1,830         \$203.33         0           ST FRANCOIS         46         27         2         75         \$1,5466         \$206.21         5         \$           ST LOUIS CITY         403         272         21         696         \$155,029         \$222.74         40         \$2           ST EGNIS COUNTY         405         458         14         877         \$195,032         \$222.39         57         \$2           STODDAGD         <	REYNOLDS	4	4	0	8	\$1,685	\$210.63	1	\$50
SCHUYLER         0         2         0         2         \$318         \$159.00         0           SCOTLAND         0         1         1         2         \$502         \$251.00         0           SCOTT         59         27         0         86         \$18,549         \$215.69         3         \$           SHANNON         7         5         3         15         \$3,912         \$260.80         1           SHELBY         2         1         0         3         \$443         \$147.67         1           ST CHARLES         55         55         6         116         \$25,423         \$219.16         10         \$           ST CLAIR         9         0         0         9         \$1,830         \$203.33         0           ST FRANCOIS         46         27         2         75         \$15,466         \$206.21         5         \$           ST LOUIS COUNTY         403         272         21         696         \$155,029         \$222.74         40         \$2           STE GENEVIEVE         3         2         0         5         \$1,010         \$200.00         1           STODAR         17	RIPLEY	8	7	0	15	\$3,023	\$201.53	0	\$0
SCOTLAND         0         1         1         2         \$5502         \$251.00         0           SCOTT         59         27         0         86         \$18,549         \$215.69         3         \$           SHANNON         7         5         3         15         \$3,912         \$260.80         1           SHELBY         2         1         0         3         \$443         \$147.67         1           ST CHARLES         55         55         6         116         \$25,423         \$219.16         10         \$           ST CLAIR         9         0         0         9         \$1,830         \$203.33         0           ST FRANCOIS         46         27         2         75         \$15,466         \$206.21         5         \$           ST LOUIS CITY         403         272         21         696         \$155,029         \$222.74         40         \$2           ST LOUIS COUNTY         405         458         14         877         \$195,032         \$222.39         57         \$2           STE GENEVIEVE         3         2         0         5         \$1,010         \$202.00         1	SALINE	24	9	1	34	\$7,292	\$214.47	1	\$50
SCOTT         59         27         0         86         \$18,549         \$215.69         3         \$           SHANNON         7         5         3         15         \$3,912         \$260.80         1           SHELBY         2         1         0         3         \$443         \$147.67         1           ST CLAIR         9         0         0         9         \$1,830         \$203.33         0           ST CLAIR         9         0         0         9         \$1,830         \$203.33         0           ST CLAIR         9         0         0         9         \$1,830         \$203.33         0           ST CLOUIS CITY         403         272         2         75         \$15,466         \$206.21         5         \$           ST LOUIS COUNTY         403         272         21         696         \$155,029         \$222.74         40         \$2           ST LOUIS COUNTY         405         458         14         877         \$195,032         \$222.39         57         \$2           STE GENEVIEVE         3         2         0         5         \$1,010         \$202.00         1           STONE </td <td>SCHUYLER</td> <td>0</td> <td>2</td> <td>0</td> <td>2</td> <td>\$318</td> <td>\$159.00</td> <td>0</td> <td>\$0</td>	SCHUYLER	0	2	0	2	\$318	\$159.00	0	\$0
SHANNON         7         5         3         15         \$3,912         \$260.80         1           SHELBY         2         1         0         3         \$443         \$147.67         1           ST CHARLES         55         55         55         6         116         \$25,423         \$219.16         10         \$           ST CHARLES         55         55         6         116         \$25,423         \$219.16         10         \$           ST CALIR         9         0         0         9         \$1,830         \$203.33         0           ST FRANCOIS         46         27         2         75         \$15,466         \$206.21         5         \$           ST LOUIS COUNTY         403         272         21         696         \$155,029         \$222.74         40         \$2           ST LOUIS COUNTY         405         458         14         877         \$195,032         \$222.39         57         \$2           STE GENEVIEVE         3         2         0         5         \$1,010         \$202.00         1           STONE         6         11         2         19         \$4,564         \$240.21         <	SCOTLAND	0	1	1	2	\$502	\$251.00	0	\$0
SHELBY         2         1         0         3         \$443         \$147.67         1           ST CHARLES         55         55         6         116         \$25,423         \$219.16         10         \$           ST CLAIR         9         0         0         9         \$1,830         \$203.33         0           ST FRANCOIS         46         27         2         75         \$15,466         \$206.21         5         \$           ST LOUIS CITY         403         272         21         696         \$155,029         \$222.74         40         \$2           ST LOUIS COUNTY         405         458         14         877         \$195,032         \$222.39         57         \$2           STE GENEVIEVE         3         2         0         5         \$1,010         \$202.00         1           STODDARD         17         8         3         28         \$5,633         \$201.18         2         \$           STONE         6         11         2         19         \$4,564         \$240.21         0           SULLIVAN         1         2         0         3         \$450         \$150.00         1	SCOTT	59	27	0	86	\$18,549	\$215.69	3	\$150
ST CHARLES         55         55         6         116         \$25,423         \$219.16         10         \$           ST CLAIR         9         0         0         9         \$1,830         \$203.33         0           ST FRANCOIS         46         27         2         75         \$15,466         \$206.21         5         \$           ST LOUIS CITY         403         272         21         696         \$155,029         \$222.74         40         \$2           ST LOUIS COUNTY         405         458         14         877         \$195,032         \$222.39         57         \$2           STE GENEVIEVE         3         2         0         5         \$1,010         \$202.00         1           STONE         6         11         2         19         \$4,564         \$240.21         0           SULLIVAN         1         2         0         3         \$450         \$150.00         1           TANEY         15         18         2         35         \$8,514         \$243.26         1           TEXAS         10         14         5         29         \$6,869         \$236.86         1           VERNON	SHANNON	7	5	3	15	\$3,912	\$260.80	1	\$50
ST CLAIR         9         0         0         9         \$1,830         \$203.33         0           ST FRANCOIS         46         27         2         75         \$15,466         \$206.21         5         \$           ST LOUIS CITY         403         272         21         696         \$155,029         \$222.74         40         \$2           ST LOUIS COUNTY         405         458         14         877         \$195,032         \$222.39         57         \$2           STE GENEVIEVE         3         2         0         5         \$1,010         \$202.00         1           STODDARD         17         8         3         28         \$5,633         \$201.18         2         \$           STONE         6         11         2         19         \$4,564         \$240.21         0           SULLIVAN         1         2         0         3         \$450         \$150.00         1           TANEY         15         18         2         35         \$8,514         \$243.26         1           VERNON         14         13         0         27         \$6,869         \$236.86         1           VERNON	SHELBY	2	1	0	3	\$443	\$147.67	1	\$50
ST FRANCOIS         46         27         2         75         \$15,466         \$206.21         5         \$5           ST LOUIS CITY         403         272         21         696         \$155,029         \$222.74         40         \$2           ST LOUIS COUNTY         405         458         14         877         \$195,032         \$222.39         57         \$2           STE GENEVIEVE         3         2         0         5         \$1,010         \$202.00         1           STODDARD         17         8         3         28         \$5,633         \$201.18         2         \$           STONE         6         11         2         19         \$4,564         \$240.21         0           SULLIVAN         1         2         0         3         \$450         \$150.00         1           TANEY         15         18         2         35         \$8,514         \$243.26         1           TEXAS         10         14         5         29         \$6,869         \$236.86         1           VERNON         14         13         0         27         \$6,322         \$234.15         0           WASHINGTON	ST CHARLES	55	55	6	116	\$25,423	\$219.16	10	\$500
ST LOUIS CITY         403         272         21         696         \$155,029         \$222.74         40         \$2           ST LOUIS COUNTY         405         458         14         877         \$195,032         \$222.39         57         \$2           STE GENEVIEVE         3         2         0         5         \$1,010         \$202.00         1           STODDARD         17         8         3         28         \$5,633         \$201.18         2         \$           STONE         6         11         2         19         \$4,564         \$240.21         0           SULLIVAN         1         2         0         3         \$450         \$150.00         1           TANEY         15         18         2         35         \$8,514         \$243.26         1           TEXAS         10         14         5         29         \$6,869         \$236.86         1           VERNON         14         13         0         27         \$6,322         \$234.15         0           WASHINGTON         20         11         1         30         \$6,711         \$223.70         0           WAYNE         9	ST CLAIR	9	0	0	9	\$1,830	\$203.33	0	\$0
ST LOUIS CITY         403         272         21         696         \$155,029         \$222.74         40         \$2           ST LOUIS COUNTY         405         458         14         877         \$195,032         \$222.39         57         \$2           STE GENEVIEVE         3         2         0         5         \$1,010         \$202.00         1           STODDARD         17         8         3         28         \$5,633         \$201.18         2         \$           STONE         6         11         2         19         \$4,564         \$240.21         0           SULLIVAN         1         2         0         3         \$450         \$150.00         1           TANEY         15         18         2         35         \$8,514         \$243.26         1           TEXAS         10         14         5         29         \$6,869         \$236.86         1           VERNON         14         13         0         27         \$6,322         \$234.15         0           WASHINGTON         20         11         1         30         \$6,711         \$223.70         0           WAYNE         9	ST FRANCOIS	46	27	2	75	\$15,466	\$206.21	5	\$250
ST LOUIS COUNTY         405         458         14         877         \$195,032         \$222.39         57         \$2           STE GENEVIEVE         3         2         0         5         \$1,010         \$202.00         1           STODDARD         17         8         3         28         \$5,633         \$201.18         2         \$           STONE         6         11         2         19         \$4,564         \$240.21         0           SULLIVAN         1         2         0         3         \$450         \$150.00         1           TANEY         15         18         2         35         \$8,514         \$243.26         1           TEXAS         10         14         5         29         \$6,869         \$236.86         1           VERNON         14         13         0         27         \$6,322         \$234.15         0           WARREN         19         10         1         30         \$6,711         \$223.70         0           WASHINGTON         20         11         1         32         \$7,524         \$235.13         2         \$           WAYNE         9         7 <td>ST LOUIS CITY</td> <td>403</td> <td>272</td> <td>21</td> <td>696</td> <td></td> <td></td> <td>40</td> <td>\$2,000</td>	ST LOUIS CITY	403	272	21	696			40	\$2,000
STE GENEVIEVE         3         2         0         5         \$1,010         \$202.00         1           STODDARD         17         8         3         28         \$5,633         \$201.18         2         \$           STONE         6         11         2         19         \$4,564         \$240.21         0           SULLIVAN         1         2         0         3         \$450         \$150.00         1           TANEY         15         18         2         35         \$8,514         \$243.26         1           TEXAS         10         14         5         29         \$6,869         \$236.86         1           VERNON         14         13         0         27         \$6,322         \$234.15         0           WARREN         19         10         1         30         \$6,711         \$223.70         0           WASHINGTON         20         11         1         32         \$7,524         \$235.13         2         \$           WAYNE         9         7         0         16         \$3,330         \$208.13         2         \$           WEBSTER         11         12         0<	ST LOUIS COUNTY	405	458	14	877			57	\$2,850
STODDARD         17         8         3         28         \$5,633         \$201.18         2         \$           STONE         6         11         2         19         \$4,564         \$240.21         0           SULLIVAN         1         2         0         3         \$450         \$150.00         1           TANEY         15         18         2         35         \$8,514         \$243.26         1           TEXAS         10         14         5         29         \$6,869         \$236.86         1           VERNON         14         13         0         27         \$6,322         \$234.15         0           WARREN         19         10         1         30         \$6,711         \$223.70         0           WASHINGTON         20         11         1         32         \$7,524         \$235.13         2         \$           WAYNE         9         7         0         16         \$3,330         \$208.13         2         \$           WEBSTER         11         12         0         23         \$4,819         \$209.52         1           WORTH         0         0         0		3							\$50
STONE         6         11         2         19         \$4,564         \$240.21         0           SULLIVAN         1         2         0         3         \$450         \$150.00         1           TANEY         15         18         2         35         \$8,514         \$243.26         1           TEXAS         10         14         5         29         \$6,869         \$236.86         1           VERNON         14         13         0         27         \$6,322         \$234.15         0           WARREN         19         10         1         30         \$6,711         \$223.70         0           WASHINGTON         20         11         1         32         \$7,524         \$235.13         2         \$           WAYNE         9         7         0         16         \$3,330         \$208.13         2         \$           WEBSTER         11         12         0         23         \$4,819         \$209.52         1           WORTH         0         0         0         0         \$0         \$0.00         0           WRIGHT         12         12         2         26         <								2	\$100
SULLIVAN         1         2         0         3         \$450         \$150.00         1           TANEY         15         18         2         35         \$8,514         \$243.26         1           TEXAS         10         14         5         29         \$6,869         \$236.86         1           VERNON         14         13         0         27         \$6,322         \$234.15         0           WARREN         19         10         1         30         \$6,711         \$223.70         0           WASHINGTON         20         11         1         32         \$7,524         \$235.13         2         \$           WAYNE         9         7         0         16         \$3,330         \$208.13         2         \$           WEBSTER         11         12         0         23         \$4,819         \$209.52         1           WORTH         0         0         0         \$0         \$0.00         0           WRIGHT         12         12         2         26         \$6,148         \$236.46         2         \$									\$0
TANEY         15         18         2         35         \$8,514         \$243.26         1           TEXAS         10         14         5         29         \$6,869         \$236.86         1           VERNON         14         13         0         27         \$6,322         \$234.15         0           WARREN         19         10         1         30         \$6,711         \$223.70         0           WASHINGTON         20         11         1         32         \$7,524         \$235.13         2         \$           WAYNE         9         7         0         16         \$3,330         \$208.13         2         \$           WEBSTER         11         12         0         23         \$4,819         \$209.52         1           WORTH         0         0         0         \$0         \$0.00         0           WRIGHT         12         12         2         26         \$6,148         \$236.46         2         \$								_	\$50
TEXAS         10         14         5         29         \$6,869         \$236.86         1           VERNON         14         13         0         27         \$6,322         \$234.15         0           WARREN         19         10         1         30         \$6,711         \$223.70         0           WASHINGTON         20         11         1         32         \$7,524         \$235.13         2         \$           WAYNE         9         7         0         16         \$3,330         \$208.13         2         \$           WEBSTER         11         12         0         23         \$4,819         \$209.52         1           WORTH         0         0         0         \$0         \$0.00         0           WRIGHT         12         12         2         26         \$6,148         \$236.46         2         \$									\$50
VERNON         14         13         0         27         \$6,322         \$234.15         0           WARREN         19         10         1         30         \$6,711         \$223.70         0           WASHINGTON         20         11         1         32         \$7,524         \$235.13         2         \$           WAYNE         9         7         0         16         \$3,330         \$208.13         2         \$           WEBSTER         11         12         0         23         \$4,819         \$209.52         1           WORTH         0         0         0         \$0         \$0.00         0           WRIGHT         12         12         2         26         \$6,148         \$236.46         2         \$									\$50
WARREN         19         10         1         30         \$6,711         \$223.70         0           WASHINGTON         20         11         1         32         \$7,524         \$235.13         2         \$           WAYNE         9         7         0         16         \$3,330         \$208.13         2         \$           WEBSTER         11         12         0         23         \$4,819         \$209.52         1           WORTH         0         0         0         \$0         \$0.00         0           WRIGHT         12         12         2         26         \$6,148         \$236.46         2         \$							·		\$0
WASHINGTON         20         11         1         32         \$7,524         \$235.13         2         \$           WAYNE         9         7         0         16         \$3,330         \$208.13         2         \$           WEBSTER         11         12         0         23         \$4,819         \$209.52         1           WORTH         0         0         0         \$0         \$0.00         0           WRIGHT         12         12         2         26         \$6,148         \$236.46         2         \$									\$0 \$0
WAYNE         9         7         0         16         \$3,330         \$208.13         2         \$           WEBSTER         11         12         0         23         \$4,819         \$209.52         1           WORTH         0         0         0         \$0         \$0.00         0           WRIGHT         12         12         2         26         \$6,148         \$236.46         2         \$									\$100
WEBSTER         11         12         0         23         \$4,819         \$209.52         1           WORTH         0         0         0         \$0         \$0.00         0           WRIGHT         12         12         2         26         \$6,148         \$236.46         2         \$									\$100
WORTH         0         0         0         0         \$0         \$0.00         0           WRIGHT         12         12         2         26         \$6,148         \$236.46         2         \$									\$100 \$50
WRIGHT 12 12 2 26 \$6,148 \$236.46 2 \$									\$50 \$0
NOT AVAILABLE 0 7 0 7 \$1,982 \$283.14 0									\$100 \$0

## TABLE 4 TEMPORARY ASSISTANCE FAMILIES AND PERSONS APRIL 2022

			PARENTS/		TEB	TEB	TEB	TEB	TOTAL
	FAMILIES	CHILDREN	CARETAKERS	PERSONS	FAMILIES	CHILDREN	PARENTS/	PERSONS	TA & TEB
CT 4 T514 // D 5	RECEIVING	RECEIVING	RECEIVING	RECEIVING	RECEIVING	RECEIVING	CARETAKERS	RECEIVING	PERSONS
STATEWIDE	5,990	10,867	3,051	13,918	365	674	358	1,032	14,950
ADAIR	12	21	6	27	1	1	1	2	29
ANDREW	10	19	3	22	0	0	0	0	22
ATCHISON	2	3	1	4	0	0	0	0	4
AUDRAIN	26	47	17	64	3	4	3	7	71
BARRY	40	73	22	95	2	2	2	4	99
BARTON	10	18	7	25	2	3	2	5	30
BATES	12	30	6	36	1	1	1	2	38
BENTON	26	55	10	65	0	0	0	0	65
BOLLINGER	14	27	6	33	0	0	0	0	33
BOONE	152	284	69	353	19	34	19	53	406
BUCHANAN	103	183	45	228	3	4	4	8	236
BUTLER	85	147	28	175	4	9	4	13	188
CALDWELL	4	12	2	14	0	0	0	0	14
CALLAWAY	36	60	13	73	4	4	4	8	81
CAMDEN	21	43	10	53	2	2	2	4	57
CAPE GIRARDEAU	87	151	40	191	3	4	2	6	197
CARROLL	10	19	2	21	1	2	1	3	24
CARTER	5	8	0	8	1	3	1	4	12
CASS	55	92	35	127	0	0	0	0	127
CEDAR	16	24	6	30	1	1	1	2	32
CHARITON	2	2	0	2	0	0	0	0	2
CHRISTIAN	59	102	33	135	2	2	2	4	139
CLARK	4	13	33	16	0	0	0	0	16
CLAY	135	236	83	319	10	25	10	35	354
CLINTON	11	18	9	27	0	0	0	0	27
COLE	60	119	32	151	7	17	7	24	175
COOPER	9	12	5	17	0	0	0	0	17
CRAWFORD	38	62	13	75	0	0	0	0	75
DADE	10	13	9	22	0	0	0	0	22
DALLAS	15	25	4	29	0	0	0	0	29
DAVIESS	4	6	0	6	0	0	0	0	6
DE KALB	4	6	2	8	0	0	0	0	8
DENT	14	22	7	29	0	0	0	0	29
DOUGLAS	11	24	7	31	0	0	0	0	31
DUNKLIN	103	192	33	225	7	11	7	18	243
FRANKLIN	83	134	35	169	2	3	1	4	173
GASCONADE	10	22	1	23	0	0	0	0	23
GENTRY	1	2	1	3	0	0	0	0	3
GREENE	271	530	158	688	22	40	22	62	750
GRUNDY	12	24	6	30	0	0	0	0	30
HARRISON	13	21	3	24	0	0	0	0	24
HENRY	26	47	17	64	2	2	3	5	69
HICKORY	13	21	9	30	1	2	1	3	33
HOLT	2	3	0	3	0	0		0	3
HOWARD	7	16	2	18	0	0	0	0	18
HOWELL	58	95	31	126	7	11	7	18	144
IRON	12	20	7	27	1	1	1	2	29
JACKSON	851	1,590		2,082	68	124	66	190	2,272
JASPER	170	370	121	491	11	17	11	28	519
JEFFERSON	98	183	59	242	3	8	3	11	253
JOHNSON	33	58	19	77	4	7	4	11	88
KNOX	2	3	3	6	0	0	0	0	6
	47				0		0	0	
LACLEDE		88	15	103	_	0			103
LAFAYETTE	30	49	9	58	3	5	3	8	66
LAWRENCE	43	78	21	99	3	3	3	6	105
LEWIS	5	8	2	10	0	0		0	10
LINCOLN	46	89	19	108	2	4	1	5	113

## TABLE 4 TEMPORARY ASSISTANCE FAMILIES AND PERSONS APRIL 2022

RECEIVING   RECEIVING   LINN   18   LIVINGSTON   9   MACON   4   MADISON   20   MARIES   2   MARION   43   MCDONALD   24   MERCER   0   MILLER   35   MISSISSIPPI   34   MONITEAU   6   MONROE   5   MONTGOMERY   7   MORGAN   20   NEW MADRID   39   NEWTON   60   NODAWAY   9   OREGON   16   OSAGE   8   OZARK   11   PEMISCOT   71   PERRY   9   PETTIS   666   PHELPS   40   PIKE   11   PLATTE   44   POLK   28   PULASKI   41   PUTNAM   3   RALLS   3   RANDOLPH   29   RAY   19   REYNOLDS   8   RIPLEY   15   SALINE   34   SCHUYLER   2   SCOTLAND   2   SCOTT   86   SHANNON   15   SHELBY   3   ST FRANCOIS   75   ST LOUIS CITY   696   ST CLAIR   9   ST FRANCOIS   75   ST LOUIS COUNTY   877   STE GENEVIEVE   5   STODARD   28   STODARD   29   SULLIVAN   3   TANEY   35   TEXAS   29   STODARD   29   SULLIVAN   3   TANEY   35   TEXAS   29   STODARD   35   TEXAS   3	CHILDREN RECEIVING 26 13	PARENTS/ CARETAKERS RECEIVING	PERSONS RECEIVING	TEB FAMILIES	TEB CHILDREN	TEB PARENTS/	TEB PERSONS	TOTAL
LINN         18           LIVINGSTON         9           MACON         4           MADISON         20           MARIES         2           MARION         43           MCDONALD         24           MERCER         0           MILLER         35           MISSISSIPPI         34           MONITEAU         6           MONROE         5           MONTGOMERY         7           MORGAN         20           NEW MADRID         39           NEWTON         60           NODAWAY         9           OREGON         16           OSAGE         8           OZARK         11           PEMISCOT         71           PERRY         9           PETTIS         66           PHELPS         40           PIKE         11           PLATTE         44           POLK         28           PULASKI         41           PUTNAM         3           RALLS         3           RAY         19           REYNOLDS         8           RIPLEY	26 13 6			RECEIVING	RECEIVING	CARETAKERS	RECEIVING	TA & TEB PERSONS
LIVINGSTON         9           MACON         4           MADISON         20           MARIES         2           MARION         43           MCDONALD         24           MERCER         0           MILLER         35           MISSISSISPPI         34           MONITEAU         6           MONROE         5           MONTGOMERY         7           MORGAN         20           NEW MADRID         39           NEWTON         60           NODAWAY         9           OREGON         16           OSAGE         8           OZARK         11           PEMISCOT         71           PERRY         9           PETTIS         66           PHELPS         40           PIKE         11           PLATTE         44           POLK         28           PULASKI         41           PUTNAM         3           RALLS         3           RAY         19           REYNOLDS         8           RIPLEY         15           SAL	13 6	n	32	0	0	0	0	32
MACON         4           MADISON         20           MARIES         2           MARION         43           MCDONALD         24           MERCER         0           MILLER         35           MISSISSIPPI         34           MONITEAU         6           MONROE         5           MONTGOMERY         7           MORGAN         20           NEW MADRID         39           NEWTON         60           NODAWAY         9           OREGON         16           OSAGE         8           OZARK         11           PEMISCOT         71           PERRY         9           PETTIS         66           PHELPS         40           PIKE         11           PLATTE         44           POLK         28           PULASKI         41           PUTNAM         3           RALLS         3           RANDOLPH         29           RAY         19           REYNOLDS         8           RIPLEY         15           SALIN	6	4	17	0	0	0	0	17
MADISON         20           MARIES         2           MARION         43           MCDONALD         24           MERCER         0           MILLER         35           MISSISSIPPI         34           MONITEAU         6           MONROE         5           MONTGOMERY         7           MORGAN         20           NEW MADRID         39           NEWTON         60           NODAWAY         9           OREGON         16           OSAGE         8           OZARK         11           PEMISCOT         71           PERRY         9           PETTIS         66           PHELPS         40           PIKE         11           PLATTE         44           POLK         28           PULASKI         41           PUTNAM         3           RALLS         3           RANDOLPH         29           RAY         19           REYNOLDS         8           RIPLEY         15           SALINE         3           ST C		3	9	1	2	1	3	12
MARIES         2           MARION         43           MCDONALD         24           MERCER         0           MILLER         35           MISSISSIPPI         34           MONITEAU         6           MONTGOMERY         7           MORGAN         20           NEW MADRID         39           NEW MADRID         39           NEWTON         60           NODAWAY         9           OREGON         16           OSAGE         8           OZARK         11           PEMISCOT         71           PERRY         9           PETTIS         66           PHELPS         40           PIKE         11           PLATTE         44           POLK         28           PULASKI         41           PUTNAM         3           RALLS         3           RANDOLPH         29           RAY         19           REYNOLDS         8           RIPLEY         15           SALINE         34           SCHUYLER         2 <t< td=""><td>44</td><td>6</td><td>50</td><td>0</td><td>0</td><td>0</td><td>0</td><td>50</td></t<>	44	6	50	0	0	0	0	50
MARION         43           MCDONALD         24           MERCER         0           MILLER         35           MISSISSIPPI         34           MONTGE         5           MONTGOMERY         7           MORGAN         20           NEW MADRID         39           NEWTON         60           NODAWAY         9           OREGON         16           OSAGE         8           OZARK         11           PEMISCOT         71           PERRY         9           PETTIS         66           PHELPS         40           PIKE         11           PLATTE         44           POLK         28           PULASKI         41           PUTNAM         3           RALLS         3           RANDOLPH         29           RAY         19           REYNOLDS         8           RIPLEY         15           SALINE         34           SCHUYLER         2           SCOTLAND         2           SCOTT         86           SHA	2	1	3	0	0	0	0	3
MCDONALD         24           MERCER         0           MILLER         35           MISSISSIPPI         34           MONITEAU         6           MONROE         5           MONTGOMERY         7           MORGAN         20           NEW MADRID         39           NEWTON         60           NODAWAY         9           OREGON         16           OSAGE         8           OZARK         11           PEMISCOT         71           PERRY         9           PETTIS         66           PHELPS         40           PIKE         11           PLATTE         44           POLK         28           PULASKI         41           PUTNAM         3           RALLS         3           RANDOLPH         29           RAY         19           REYNOLDS         8           RIPLEY         15           SALINE         34           SCHUYLER         2           SCOTT         86           SHANNON         15           SH	62	18	80	0	0	0	0	80
MERCER         0           MILLER         35           MISSISSIPPI         34           MONTGE         5           MONTGOMERY         7           MORGAN         20           NEW MADRID         39           NEWTON         60           NODAWAY         9           OREGON         16           OSAGE         8           OZARK         11           PEMISCOT         71           PERRY         9           PETTIS         66           PHELPS         40           PIKE         11           PLATTE         44           POLK         28           PULASKI         41           PUTNAM         3           RALLS         3           RANDOLPH         29           RAY         19           REYNOLDS         8           RIPLEY         15           SALINE         34           SCHUYLER         2           SCOTLAND         2           SCOTT         86           SHANNON         15           SHELBY         3           ST CL	49	9	58	1	1	1	2	60
MILLER         35           MISSISSIPPI         34           MONITEAU         6           MONROE         5           MONTGOMERY         7           MORGAN         20           NEW MADRID         39           NEWTON         60           NODAWAY         9           OREGON         16           OSAGE         8           OZARK         11           PEMISCOT         71           PERRY         9           PETTIS         66           PHELPS         40           PIKE         11           PLATTE         44           POLK         28           PULASKI         41           PUTNAM         3           RALLS         3           RANDOLPH         29           RAY         19           REYNOLDS         8           RIPLEY         15           SALINE         34           SCHUYLER         2           SCOTLAND         2           SCOTT         86           SHANNON         15           SHELBY         3           ST	0	0	0	0	0	0	0	0
MISSISSIPPI         34           MONITEAU         6           MONROE         5           MONTGOMERY         7           MORGAN         20           NEW MADRID         39           NEW TON         60           NODAWAY         9           OREGON         16           OSAGE         8           OZARK         11           PEMISCOT         71           PERRY         9           PETIS         66           PHELPS         40           PIKE         11           PLATTE         44           POLK         28           PULASKI         41           PUTNAM         3           RALLS         3           RANDOLPH         29           RAY         19           REYNOLDS         8           RIPLEY         15           SALINE         34           SCHUYLER         2           SCOTLAND         2           SCOTT         86           SHANNON         15           SHELBY         3           ST CHARLES         116 <t< td=""><td>55</td><td>13</td><td>68</td><td>2</td><td>5</td><td>2</td><td>7</td><td>75</td></t<>	55	13	68	2	5	2	7	75
MONITEAU         6           MONROE         5           MONTGOMERY         7           MORGAN         20           NEW MADRID         39           NEWTON         60           NODAWAY         9           OREGON         16           OSAGE         8           OZARK         11           PEMISCOT         71           PERRY         9           PETIS         66           PHELPS         40           PIKE         11           PLATTE         44           POLK         28           PULASKI         41           PUTNAM         3           RALLS         3           RANDOLPH         29           RAY         19           REYNOLDS         8           RIPLEY         15           SALINE         34           SCHUYLER         2           SCOTLAND         2           SCOTT         86           SHANNON         15           SHELBY         3           ST CHARLES         116           ST CLAIR         9           ST	61	17	78	2	2	2	4	82
MONROE         5           MONTGOMERY         7           MORGAN         20           NEW MADRID         39           NEWTON         60           NODAWAY         9           OREGON         16           OSAGE         8           OZARK         11           PEMISCOT         71           PERRY         9           PETTIS         66           PHELPS         40           PIKE         11           PLATTE         44           POLK         28           PULASKI         41           PUTNAM         3           RALLS         3           RANDOLPH         29           RAY         19           REYNOLDS         8           RIPLEY         15           SALINE         34           SCHUYLER         2           SCOTLAND         2           SCOTT         86           SHANNON         15           SHELBY         3           ST CHARLES         116           ST CLAIR         9           ST FRANCOIS         75 <t< td=""><td>9</td><td>3</td><td>12</td><td>1</td><td>1</td><td>1</td><td>2</td><td>14</td></t<>	9	3	12	1	1	1	2	14
MONTGOMERY         7           MORGAN         20           NEW MADRID         39           NEWTON         60           NODAWAY         9           OREGON         16           OSAGE         8           OZARK         11           PEMISCOT         71           PERRY         9           PETTIS         66           PHELPS         40           PIKE         11           PLATTE         44           POLK         28           PULASKI         41           PUTNAM         3           RALLS         3           RANDOLPH         29           RAY         19           REYNOLDS         8           RIPLEY         15           SALINE         34           SCHUYLER         2           SCOTLAND         2           SCOTT         86           SHANNON         15           SHELBY         3           ST CHARLES         116           ST CLAIR         9           ST FRANCOIS         75           ST LOUIS COUNTY         877	6	2	8	0	0	0	0	8
MORGAN         20           NEW MADRID         39           NEWTON         60           NODAWAY         9           OREGON         16           OSAGE         8           OZARK         11           PEMISCOT         71           PERRY         9           PETTIS         66           PHELPS         40           PIKE         11           PLATTE         44           POLK         28           PULASKI         41           PUTNAM         3           RALLS         3           RANDOLPH         29           RAY         19           REYNOLDS         8           RIPLEY         15           SALINE         34           SCHUYLER         2           SCOTLAND         2           SCOTT         86           SHANNON         15           SHELBY         3           ST CHARLES         116           ST CLAIR         9           ST FRANCOIS         75           ST LOUIS COUNTY         877           STE GENEVIEVE         5      <	10	3	13	0	0	0	0	13
NEW MADRID         39           NEWTON         60           NODAWAY         9           OREGON         16           OSAGE         8           OZARK         11           PEMISCOT         71           PERRY         9           PETTIS         66           PHELPS         40           PIKE         11           PLATTE         44           POLK         28           PULASKI         41           PUTNAM         3           RALLS         3           RANDOLPH         29           RAY         19           REYNOLDS         8           RIPLEY         15           SALINE         34           SCHUYLER         2           SCOTLAND         2           SCOTL         86           SHANNON         15           SHELBY         3           ST CHARLES         116           ST CLAIR         9           ST FRANCOIS         75           ST LOUIS COUNTY         877           STE GENEVIEVE         5           STODDARD         28	37	4	41	0	0	0	0	41
NEWTON         60           NODAWAY         9           OREGON         16           OSAGE         8           OZARK         11           PEMISCOT         71           PERRY         9           PETTIS         66           PHELPS         40           PIKE         11           PLATTE         44           POLK         28           PULASKI         41           PUTNAM         3           RALLS         3           RANDOLPH         29           RAY         19           REYNOLDS         8           RIPLEY         15           SALINE         34           SCHUYLER         2           SCOTLAND         2           SCOTT         86           SHANNON         15           SHELBY         3           ST CHARLES         116           ST CLAIR         9           ST FRANCOIS         75           ST LOUIS COUNTY         877           STE GENEVIEVE         5           STODDARD         28           STONE         19	70	23	93	0	0	0	0	93
NODAWAY         9           OREGON         16           OSAGE         8           OZARK         11           PEMISCOT         71           PERRY         9           PETTIS         66           PHELPS         40           PIKE         11           PLATTE         44           POLK         28           PULASKI         41           PUTNAM         3           RALLS         3           RANDOLPH         29           RAY         19           REYNOLDS         8           RIPLEY         15           SALINE         34           SCHUYLER         2           SCOTLAND         2           SCOTT         86           SHANNON         15           SHELBY         3           ST CHARLES         116           ST CLAIR         9           ST FRANCOIS         75           ST LOUIS COUNTY         877           STE GENEVIEVE         5           STODDARD         28           STONE         19           SULLIVAN         3 <tr< td=""><td>109</td><td>38</td><td>147</td><td>3</td><td>3</td><td>3</td><td>6</td><td>153</td></tr<>	109	38	147	3	3	3	6	153
OREGON         16           OSAGE         8           OZARK         11           PEMISCOT         71           PERRY         9           PETTIS         66           PHELPS         40           PIKE         11           PLATTE         44           POLK         28           PULASKI         41           PUTNAM         3           RALLS         3           RANDOLPH         29           RAY         19           REYNOLDS         8           RIPLEY         15           SALINE         34           SCHUYLER         2           SCOTLAND         2           SCOTT         86           SHANNON         15           SHELBY         3           ST CHARLES         116           ST CLAIR         9           ST FRANCOIS         75           ST LOUIS COUNTY         877           STE GENEVIEVE         5           STODDARD         28           STONE         19           SULLIVAN         3           TANEY         35	14	1	15	0	0	0	0	15
OSAGE         8           OZARK         11           PEMISCOT         71           PERRY         9           PETTIS         66           PHELPS         40           PIKE         11           PLATTE         44           POLK         28           PULASKI         41           PUTNAM         3           RALLS         3           RANDOLPH         29           RAY         19           REYNOLDS         8           RIPLEY         15           SALINE         34           SCHUYLER         2           SCOTLAND         2           SCOTLAND         2           SCOTT         86           SHANNON         15           SHELBY         3           ST CHARLES         116           ST CLAIR         9           ST FRANCOIS         75           ST LOUIS COUNTY         877           STE GENEVIEVE         5           STODDARD         28           STONE         19           SULLIVAN         3           TANEY         35 <tr< td=""><td>24</td><td>11</td><td>35</td><td>1</td><td>1</td><td>1</td><td>2</td><td>37</td></tr<>	24	11	35	1	1	1	2	37
OZARK         11           PEMISCOT         71           PERRY         9           PETTIS         66           PHELPS         40           PIKE         11           PLATTE         44           POLK         28           PULASKI         41           PUTNAM         3           RALLS         3           RANDOLPH         29           RAY         19           REYNOLDS         8           RIPLEY         15           SALINE         34           SCHUYLER         2           SCOTLAND         2           SCOTT         86           SHANNON         15           SHELBY         3           ST CHARLES         116           ST CLAIR         9           ST FRANCOIS         75           ST LOUIS COUNTY         877           STE GENEVIEVE         5           STODDARD         28           STONE         19           SULLIVAN         3           TANEY         35           TEXAS         29	11	4	15	1	1	1	2	17
PEMISCOT         71           PERRY         9           PETTIS         66           PHELPS         40           PIKE         11           PLATTE         44           POLK         28           PULASKI         41           PUTNAM         3           RALLS         3           RANDOLPH         29           RAY         19           REYNOLDS         8           RIPLEY         15           SALINE         34           SCHUYLER         2           SCOTLAND         2           SCOTT         86           SHANNON         15           SHELBY         3           ST CHARLES         116           ST CLAIR         9           ST FRANCOIS         75           ST LOUIS COUNTY         877           STE GENEVIEVE         5           STONE         19           SULLIVAN         3           TANEY         35           TEXAS         29	12	5	17	0	0	0	0	17
PERRY         9           PETTIS         66           PHELPS         40           PIKE         11           PLATTE         44           POLK         28           PULASKI         41           PUTNAM         3           RALLS         3           RANDOLPH         29           RAY         19           REYNOLDS         8           RIPLEY         15           SALINE         34           SCHUYLER         2           SCOTLAND         2           SCOTLAND         2           SCOTT         86           SHANNON         15           SHELBY         3           ST CHARLES         116           ST CLAIR         9           ST FRANCOIS         75           ST LOUIS COUNTY         877           STE GENEVIEVE         5           STONE         19           SULLIVAN         3           TANEY         35           TEXAS         29	128	28	156	8	16	8	24	180
PETTIS         66           PHELPS         40           PIKE         11           PLATTE         44           POLK         28           PULASKI         41           PUTNAM         3           RALLS         3           RANDOLPH         29           RAY         19           REYNOLDS         8           RIPLEY         15           SALINE         34           SCHUYLER         2           SCOTLAND         2           SCOTT         86           SHANNON         15           SHELBY         3           ST CHARLES         116           ST CLAIR         9           ST FRANCOIS         75           ST LOUIS COUNTY         877           STE GENEVIEVE         5           STODDARD         28           STONE         19           SULLIVAN         3           TANEY         35           TEXAS         29	19	6	25	0	0	0	0	25
PHELPS         40           PIKE         11           PLATTE         44           POLK         28           PULASKI         41           PUTNAM         3           RALLS         3           RANDOLPH         29           RAY         19           REYNOLDS         8           RIPLEY         15           SALINE         34           SCHUYLER         2           SCOTLAND         2           SCOTT         86           SHANNON         15           SHELBY         3           ST CHARLES         116           ST CLAIR         9           ST FRANCOIS         75           ST LOUIS COUNTY         877           STE GENEVIEVE         5           STODDARD         28           STONE         19           SULLIVAN         3           TANEY         35           TEXAS         29	153	24	177	2	3	2	5	182
PIKE         11           PLATTE         44           POLK         28           PULASKI         41           PUTNAM         3           RALLS         3           RANDOLPH         29           RAY         19           REYNOLDS         8           RIPLEY         15           SALINE         34           SCHUYLER         2           SCOTLAND         2           SCOTLAND         2           SCOTT         86           SHANNON         15           SHELBY         3           ST CHARLES         116           ST CLAIR         9           ST FRANCOIS         75           ST LOUIS COUNTY         877           STE GENEVIEVE         5           STODDARD         28           STONE         19           SULLIVAN         3           TANEY         35           TEXAS         29	62	23	85	3	6	3	9	94
PLATTE         44           POLK         28           PULASKI         41           PUTNAM         3           RALLS         3           RANDOLPH         29           RAY         19           REYNOLDS         8           RIPLEY         15           SALINE         34           SCHUYLER         2           SCOTLAND         2           SCOTT         86           SHANNON         15           SHELBY         3           ST CHARLES         116           ST CLAIR         9           ST FRANCOIS         75           ST LOUIS COUNTY         877           STE GENEVIEVE         5           STODDARD         28           STONE         19           SULLIVAN         3           TANEY         35           TEXAS         29	24	5	29	0	0	0	0	29
POLK         28           PULASKI         41           PUTNAM         3           RALLS         3           RANDOLPH         29           RAY         19           REYNOLDS         8           RIPLEY         15           SALINE         34           SCHUYLER         2           SCOTLAND         2           SCOTT         86           SHANNON         15           SHELBY         3           ST CHARLES         116           ST CLAIR         9           ST FRANCOIS         75           ST LOUIS COUNTY         877           STE GENEVIEVE         5           STODDARD         28           STONE         19           SULLIVAN         3           TANEY         35           TEXAS         29	80	20	100	3	6	3	9	109
PULASKI         41           PUTNAM         3           RALLS         3           RANDOLPH         29           RAY         19           REYNOLDS         8           RIPLEY         15           SALINE         34           SCHUYLER         2           SCOTLAND         2           SCOTT         86           SHANNON         15           SHELBY         3           ST CHARLES         116           ST CLAIR         9           ST FRANCOIS         75           ST LOUIS COUNTY         877           STE GENEVIEVE         5           STODDARD         28           STONE         19           SULLIVAN         3           TANEY         35           TEXAS         29	54	11	65	0	0	0	0	65
PUTNAM         3           RALLS         3           RANDOLPH         29           RAY         19           REYNOLDS         8           RIPLEY         15           SALINE         34           SCHUYLER         2           SCOTLAND         2           SCOTT         86           SHANNON         15           SHELBY         3           ST CHARLES         116           ST CLAIR         9           ST FRANCOIS         75           ST LOUIS CITY         696           ST LOUIS COUNTY         877           STE GENEVIEVE         5           STONE         19           SULLIVAN         3           TANEY         35           TEXAS         29	64	19	83	0	0	0	0	83
RALLS       3         RANDOLPH       29         RAY       19         REYNOLDS       8         RIPLEY       15         SALINE       34         SCHUYLER       2         SCOTLAND       2         SCOTT       86         SHANNON       15         SHELBY       3         ST CHARLES       116         ST CLAIR       9         ST FRANCOIS       75         ST LOUIS CITY       696         ST LOUIS COUNTY       877         STE GENEVIEVE       5         STODDARD       28         STONE       19         SULLIVAN       3         TANEY       35         TEXAS       29	3	2	5	0	0	0	0	5
RANDOLPH       29         RAY       19         REYNOLDS       8         RIPLEY       15         SALINE       34         SCHUYLER       2         SCOTLAND       2         SCOTT       86         SHANNON       15         SHELBY       3         ST CHARLES       116         ST CLAIR       9         ST FRANCOIS       75         ST LOUIS CITY       696         ST LOUIS COUNTY       877         STE GENEVIEVE       5         STODDARD       28         STONE       19         SULLIVAN       3         TANEY       35         TEXAS       29	6	0	6	0	0	0	0	6
RAY       19         REYNOLDS       8         RIPLEY       15         SALINE       34         SCHUYLER       2         SCOTT       86         SHANNON       15         SHELBY       3         ST CHARLES       116         ST CLAIR       9         ST FRANCOIS       75         ST LOUIS CITY       696         ST LOUIS COUNTY       877         STE GENEVIEVE       5         STONE       19         SULLIVAN       3         TANEY       35         TEXAS       29	46	12	58	2	2	2	4	62
REYNOLDS         8           RIPLEY         15           SALINE         34           SCHUYLER         2           SCOTLAND         2           SCOTT         86           SHANNON         15           SHELBY         3           ST CHARLES         116           ST CLAIR         9           ST FRANCOIS         75           ST LOUIS CITY         696           ST LOUIS COUNTY         877           STE GENEVIEVE         5           STODDARD         28           STONE         19           SULLIVAN         3           TANEY         35           TEXAS         29	29	7	36	1	1	1	2	38
RIPLEY       15         SALINE       34         SCHUYLER       2         SCOTLAND       2         SCOTT       86         SHANNON       15         SHELBY       3         ST CHARLES       116         ST CLAIR       9         ST FRANCOIS       75         ST LOUIS CITY       696         ST LOUIS COUNTY       877         STE GENEVIEVE       5         STODDARD       28         STONE       19         SULLIVAN       3         TANEY       35         TEXAS       29	13	4	17	1	2	1	3	20
SALINE         34           SCHUYLER         2           SCOTLAND         2           SCOTT         86           SHANNON         15           SHELBY         3           ST CHARLES         116           ST CLAIR         9           ST FRANCOIS         75           ST LOUIS CITY         696           ST LOUIS COUNTY         877           STE GENEVIEVE         5           STODDARD         28           STONE         19           SULLIVAN         3           TANEY         35           TEXAS         29	23	7	30	0	0	0	0	30
SCHUYLER         2           SCOTLAND         2           SCOTT         86           SHANNON         15           SHELBY         3           ST CHARLES         116           ST CLAIR         9           ST FRANCOIS         75           ST LOUIS CITY         696           ST LOUIS COUNTY         877           STE GENEVIEVE         5           STODDARD         28           STONE         19           SULLIVAN         3           TANEY         35           TEXAS         29	60	11	71	1	1	1	2	73
SCOTLAND         2           SCOTT         86           SHANNON         15           SHELBY         3           ST CHARLES         116           ST CLAIR         9           ST FRANCOIS         75           ST LOUIS CITY         696           ST LOUIS COUNTY         877           STE GENEVIEVE         5           STODDARD         28           STONE         19           SULLIVAN         3           TANEY         35           TEXAS         29	3	2	5	0	0	0	0	5
SCOTT         86           SHANNON         15           SHELBY         3           ST CHARLES         116           ST CLAIR         9           ST FRANCOIS         75           ST LOUIS CITY         696           ST LOUIS COUNTY         877           STE GENEVIEVE         5           STODDARD         28           STONE         19           SULLIVAN         3           TANEY         35           TEXAS         29	5	3	8	0	0	0	0	8
SHANNON         15           SHELBY         3           ST CHARLES         116           ST CLAIR         9           ST FRANCOIS         75           ST LOUIS CITY         696           ST LOUIS COUNTY         877           STE GENEVIEVE         5           STODDARD         28           STONE         19           SULLIVAN         3           TANEY         35           TEXAS         29	152	27	179	3	6	3	9	188
SHELBY         3           ST CHARLES         116           ST CLAIR         9           ST FRANCOIS         75           ST LOUIS CITY         696           ST LOUIS COUNTY         877           STE GENEVIEVE         5           STODDARD         28           STONE         19           SULLIVAN         3           TANEY         35           TEXAS         29	35	11	46	1	1	1	2	48
ST CHARLES       116         ST CLAIR       9         ST FRANCOIS       75         ST LOUIS CITY       696         ST LOUIS COUNTY       877         STE GENEVIEVE       5         STODDARD       28         STONE       19         SULLIVAN       3         TANEY       35         TEXAS       29	5	1	6	1	3	2	5	11
ST CLAIR         9           ST FRANCOIS         75           ST LOUIS CITY         696           ST LOUIS COUNTY         877           STE GENEVIEVE         5           STODDARD         28           STONE         19           SULLIVAN         3           TANEY         35           TEXAS         29	209	67	276	10	21	10	31	307
ST FRANCOIS       75         ST LOUIS CITY       696         ST LOUIS COUNTY       877         STE GENEVIEVE       5         STODDARD       28         STONE       19         SULLIVAN       3         TANEY       35         TEXAS       29	16	0	16	0	0	0	0	16
ST LOUIS CITY         696           ST LOUIS COUNTY         877           STE GENEVIEVE         5           STODDARD         28           STONE         19           SULLIVAN         3           TANEY         35           TEXAS         29	123	31	154	5	12	5	17	171
ST LOUIS COUNTY         877           STE GENEVIEVE         5           STODDARD         28           STONE         19           SULLIVAN         3           TANEY         35           TEXAS         29	1,296	316	1,612	40	73	40	113	1,725
STE GENEVIEVE         5           STODDARD         28           STONE         19           SULLIVAN         3           TANEY         35           TEXAS         29	1,528	486	2,014	57	125	52	177	2,191
STODDARD         28           STONE         19           SULLIVAN         3           TANEY         35           TEXAS         29	8	2	10	1	123	1	2	12
STONE         19           SULLIVAN         3           TANEY         35           TEXAS         29	48	14	62	2	4	2	6	68
SULLIVAN         3           TANEY         35           TEXAS         29	40	15	55	0	0	0	0	55
TANEY         35           TEXAS         29	5	2	7	1	3	1	4	11
TEXAS 29	65	22	87	1	1	1	2	89
	46	24	70	1	1	1	2	72
VERNON 27	45	13	58	0	0	0	0	58
WARREN 30	53	12	65	0	0	0	0	65
WASHINGTON 32	65	13	78	2	4	2	6	84
WAYNE 16	26	7	33	2	2	2	4	37
WEBSTER 23	36	12	48	1	2	1	3	51
WORTH 0	0	0	48 0	0	0	0	0	51
		16						
WRIGHT 26 NOT AVAILABLE 7	40 15	7	56 22	0	6 0	2	8	64 22

## TABLE 5 WORK ACTIVITIES OF PERSONS RECEIVING TEMPORARY ASSISTANCE AS OF APRIL 30, 2022

	TOTAL	EDUCATION	VOC EDUC			IOP		
	TOTAL PERSONS	EDUCATION RELATED TO	VOC EDUC AND	CWEP/	ON-THE-JOB	JOB SEARCH/	JOB	
	ENROLLED	EMPLOYMENT	TRAINING	AWEP	TRAINING	SEARCH/ READINESS	ENTRY	OTHER
STATEWIDE	520	27	50	AWEP 4	1 KAINING 0	214	218	57
ADAIR	1	0	0	0	0	0	1	0
ANDREW	0	0	0	0	0	0	0	0
ATCHISON	0	0	0	0	0	0	0	0
AUDRAIN	1	0	0	0	0	0	1	0
BARRY	7	0	1	0	0	0	4	2
BARTON	2	0	0	0	0	0	2	0
BATES	1	0	1	0	0	1	0	0
BENTON	2	0	0	0	0	0	1	1
BOLLINGER	0	0	0	0	0	0	0	0
BOONE	14	2	0	0	0	3	9	2
BUCHANAN	8	0	0	0	0	6	1	1
BUTLER	5	2	0	0	0	0	2	2
CALDWELL	0	0	0	0	0	0	0	0
CALLAWAY	2	0	0	0	0	1	2	0
CAMDEN	6	0	1	0	0	2	4	1
CAPE GIRARDEAU	7	0	2	0	0	3	3	0
CARROLL	0	0	0	0	0	0	0	0
CARTER	1	0	0	0	0	0	1	0
CASS	2	0	0	1	0	1	0	0
CEDAR	2	0	0	0	0	2	1	0
CHARITON	0	0	0	0	0	0	0	0
CHRISTIAN	3	0	2	0	0	1	1	0
CLARK	0	0	0	0	0	0	0	0
CLAY	13	0	1	0	0	5	6	2
CLINTON	5	1	0	0	0	4	0	1
COLE	14	1	0	0	0	10	7	1
COOPER	0	0	0	0	0	0	0	0
CRAWFORD	3	0	0	0	0	2	0	1
DADE	2	0	0	0	0	0	1	1
DALLAS	0	0	0	0	0	0	0	0
DAVIESS	0	0	0	0	0	0	0	0
DE KALB	0	0	0	0	0	0	0	0
DENT	0	0	0	0	0	0	0	0
DOUGLAS	2	0	0	0	0	1	1	0
DUNKLIN	6	0	0	0	0	2	4	0
FRANKLIN	4	0	0	0	0	0	0	5
GASCONADE	0	0	0	0	0	0	0	0
GENTRY	0	0	0	0	0	0	0	0
GREENE	27	6	2	0	0	7	12	1
GRUNDY	0	0	0	0	0	0	0	0
HARRISON	0	0	0	0	0	0	0	0
HENRY	5	0	1	0	0	2	1	2
HICKORY	2	0	0	0	0	0	1	1
HOLT	0	0	0	0	0	0	0	0
HOWARD	0	0	0	0	0	0	0	0
HOWELL	11	0	2	0	0	5	5	0
IRON	3	0	1	0	0	1	1	0
JACKSON	93	0	4	1	0	47	43	3
JASPER	29	5	4	0	0	4	13	5
JEFFERSON	3	0	0	0	0	0	1	2
JOHNSON	8	0	2	0	0	2	3	1
KNOX	2	0	0	0	0	2	0	0
LACLEDE	0	0	0	0	0	0	0	0
LAFAYETTE	0	0	0	0	0	0	0	0
LAWRENCE	6	0	0	0	0	0	4	2
LEWIS	0	0	0	0	0	0	0	0
LINCOLN	3	0	0	0	0	3	0	0

## TABLE 5 WORK ACTIVITIES OF PERSONS RECEIVING TEMPORARY ASSISTANCE AS OF APRIL 30, 2022

	TOTAL	EDUCATION	VOC EDUC			JOB		
	PERSONS	RELATED TO	AND	CWEP/	ON-THE-JOB	SEARCH/	JOB	
	ENROLLED	EMPLOYMENT	TRAINING	AWEP	TRAINING	READINESS	ENTRY	OTHER
LINN	2	1	0	0	0	1	0	0
LIVINGSTON	1	0	0	0	0	1	0	0
MACON	1	0	0	0	0	0	0	1
MADISON	1	0	0	0	0	0	1	0
MARIES	1	0	0	0	0	1	0	0
MARION	4	0	1	0	0	1	1	1
MCDONALD	1	0	0	0	0	0	1	0
MERCER	0	0	0	0	0	0	0	0
MILLER	1	0	0	0	0	0	1	0
MISSISSIPPI	1	0	0	0	0	1	0	1
MONITEAU	0	0	0	0	0	0	0	0
MONROE	1	0	0	0	0	1	0	1
MONTGOMERY	0	0	0	0	0	0	0	0
MORGAN	0	0	0	0	0	0	0	0
NEW MADRID	6	0	0	0	0	4	2	1
NEWTON	11	2	1	0	0	1	9	1
NODAWAY	0	0	0	0	0	0	0	0
OREGON	3	0	0	0	0	2	1	0
OSAGE	1	0	1	0	0	0	0	0
OZARK	0	0	0	0	0	0	0	0
PEMISCOT	12	0	1	0	0	4	7	0
PERRY	2	0	0	0	0	0	1	1
PETTIS	5	0	1	0	0	4	1	0
PHELPS	4	0	0	0	0	1	1	2
PIKE	1	0	0	0	0	1	0	0
PLATTE	4	0	1	0	0	1	1	1
POLK	1	0	0	0	0	1	0	0
PULASKI	3	0	1	0	0	1	1	0
PUTNAM	1	0	0	0	0	0	1	0
RALLS	0	0	0	0	0	0	0	0
RANDOLPH	1	0	0	0	0	1	0	0
RAY	0	0	0	0	0	0	0	0
REYNOLDS	0	0	0	0	0	0	0	0
RIPLEY	4	0	1	0	0	3	1	0
SALINE	1	0	0	0	0	2	0	0
SCHUYLER	0	0	0	0	0	0	0	0
SCOTLAND	1	0	0	0	0	0	1	0
SCOTT	4	0	0	0	0	3	2	0
SHANNON	3	0	1	1	0	2	0	0
SHELBY	0	0	0	0	0	0	0	0
ST CHARLES	5	0	0	0	0	3	1	2
ST CLAIR	0	0	0	0	0	0	0	0
ST FRANCOIS	8	0	0	0	0	2	7	0
ST LOUIS CITY	45	7	6	0	0	20	13	3
ST LOUIS COUNTY	50	0	7	1	0	22	17	5
STE GENEVIEVE	3	0		0	0	3	1	0
STODDARD	3	0		0	0	1	2	0
STONE	0	0		0	0	0	0	0
SULLIVAN	0	0		0	0	0	0	0
TANEY	0	0	0	0	0	0	0	0
TEXAS	6	0		0	0	3	2	0
VERNON	0	0	0	0	0	0	0	0
WARREN	0	0		0	0	0	0	0
WASHINGTON	1	0		0	0	0	1	0
WAYNE	5	0		0	0	1	3	0
WEBSTER	1	0		0	0	1	0	0
WORTH	0	0		0	0	0	0	0
WRIGHT	6	0		0	0	4	2	0
WINDIII		ı U	U	U	U	4	۷	U

### TABLE 6 TEMPORARY ASSISTANCE DRUG TESTING APRIL 2022

		CY 2022-				
	APR-2022	TO-DATE	CY 2021	CY 2020	CY 2019	CY 2018
DRUG TESTING						
# OF DRUG TEST REFERRALS DUE TO SCREENING	5	19	55	57	105	121
# OF DRUG TEST REFERRALS DUE TO HIGHWAY PATROL MATCH	15	38	109	125	2	137
COUNT OF POSITIVE DRUG TESTS	0	0	3	2	1	4
COUNT OF NEGATIVE DRUG TESTS	6	8	13	36	12	47
COUNT OF DID NOT COOPERATE	0	0	1	0	0	0
COUNT OF NO SHOWS	14	43	141	203	62	192
COUNT OF UNABLE TO LOCATE	0	0	0	0	0	0
# PENDING TESTS BUT TA CASE CLOSES	1	3	1	4	16	5
TREATMENT						
# THAT WAIVED DRUG TEST AND IN TREATMENT	0	1	15	31	36	20
# IN TREATMENT FROM SCREENING & TESTED POSITIVE	1	2	4	6	4	4
# IN TREATMENT FROM HP MATCH & TESTED POSITIVE	0	0	1	1	0	4
# REFERRED THAT COMPLETED TREATMENT (CMP)	0	0	1	1	0	0
# REFERRED THAT DID NOT NEED TREATMENT (ACM)	0	0	0	0	0	8
# REFERRED THAT DID NOT COMPLETE TREATMENT (RFA,RET,RTC)	0	0	8	14	0	9
# REFERRED THAT TA CASE CLOSED PRIOR TO TREATMENT COMPLETION (CLO)	1	5	6	21	24	15
DISQUALIFICATIONS						
FAILED TO COOPERATE WITH MANDATORY SCREENING QUESTIONS (MSQ)	0	7	28	27	30	19
FAILED TO PROVIDE A VALID SAMPLE (DNC)	0	0	1	0	0	0
DID NOT SHOW-UP FOR DRUG TEST (DNS)	15	61	139	196	66	191
DRUG TEST RETURNED POSITIVE RESULT (DTP)	0	0	0	0	0	0
FAILURE TO PARTICIPATE IN MANDATORY TREATMENT (TRP)	1	3	12	9	0	9
FAILURE TO COMPLETE MANDATORY TREATMENT (TRC)	0	0	0	1	0	3
DRUG TEST RETURNED POSITIVE RESULT - 6 MONTHS (DP6)	0	0	0	0	0	2
DID NOT SHOW-UP FOR DRUG TEST - 6 MONTHS (6NS)	0	0	2	11	0	2
FAILED TO PROVIDE A VALID SAMPLE - 6 MONTHS (6FC)	0	0	0	0	0	0
VIOLATION OR MISUSE OF TA FUNDS BY PROTECTIVE PAYEE (PPV)	0	0	0	0	0	0

Note: The figures above represent outcomes reported throughout the month. A Temporary Assistance (TA) participant may be included in one or more of the reporting categores during a given month. The process of drug testing TA participants involves a number of steps. For example, a participant may be referred for testing one month, scheduled to test the following month, and receive test results the month after being tested. Thus, results will not equal referrals in any given month.

### **SNAP**

Figure 3
SNAP Households

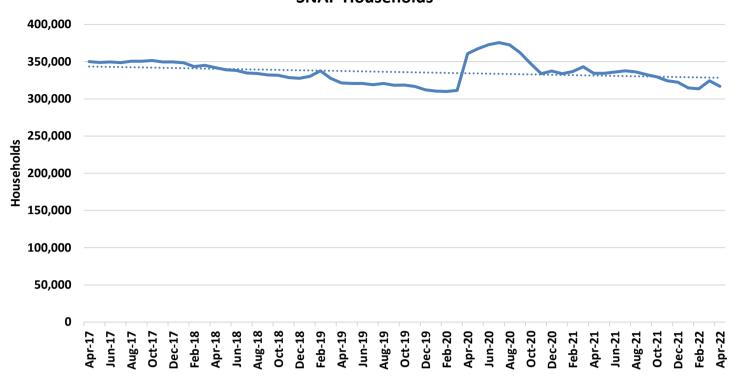
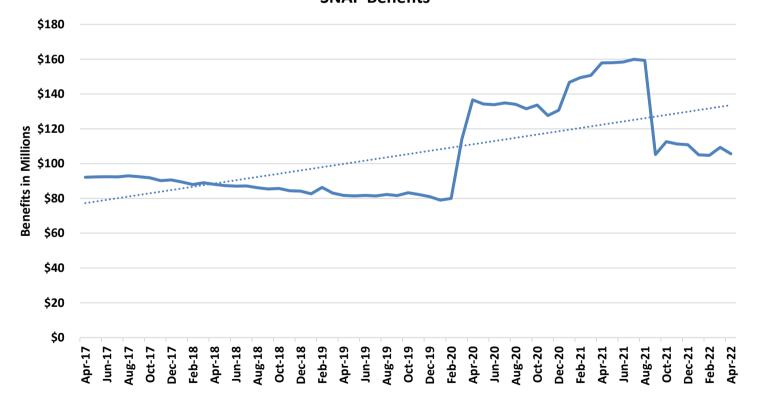


Figure 4
SNAP Benefits



# TABLE 7 SNAP PROGRAM PARTICIPATION APRIL 2022

					CHANGE	CHANGE	CHANGE
					FROM	FROM	FROM
	APR-2022	MAR-2022	FEB-2022	APR-2021	LAST MONTH	2 MONTHS AGO	LAST YEAR
APPLICATIONS RECEIVED	40,421	49,425	42,767	41,415	-18.2%	-5.5%	-2.4%
APPLICATIONS APPROVED	27,925	35,492	26,385	29,102	-21.3%	5.8%	-4.0%
APPLICATIONS REJECTED	11,797	17,852	21,351	11,612	-33.9%	-44.7%	1.6%
APPLICATIONS EXPEDITED	13,235	4,838	11,537	12,064	173.6%	14.7%	9.7%
AVERAGE DAYS TO PROCESS	13	15	19	13	-11.8%	-30.7%	-0.2%
HOUSEHOLDS RECEIVING	316,925	324,224	313,432	334,364	-2.3%	1.1%	-5.2%
PERSONS RECEIVING	646,945	662,058	640,799	693,263	-2.3%	1.0%	-6.7%
CHILDREN	268,067	274,367	265,956	287,259	-2.3%	0.8%	-6.7%
DISABLED	98,304	100,213	98,794	106,337	-1.9%	-0.5%	-7.6%
ADULTS AGES 18-59	199,418	205,538	195,153	219,430	-3.0%	2.2%	-9.1%
ADULTS AGE 60+	81,156	81,940	80,896	80,237	-1.0%	0.3%	1.1%
TOTAL BENEFITS ISSUED	\$105,646,242	\$109,348,156	\$104,710,478	\$157,881,936	-3.4%	0.9%	-33.1%
AVERAGE VALUE OF BENEFITS							
PER HOUSEHOLD	\$333.35	\$337.26	\$334.08	\$472.19	-1.2%	-0.2%	-29.4%
PER PERSON	\$163.30	\$165.16	\$163.41	\$227.74	-1.1%	-0.1%	-28.3%

# TABLE 8 SNAP APPLICATIONS APRIL 2022

					EXPEDITED
	RECEIVED	APPROVED	REJECTED	PROCESSED	APPLICATIONS
STATEWIDE	40,421	27,925	11,797	39,722	13,235
ADAIR	133	75	48	123	23
ANDREW	51	38	14	52	19
ATCHISON	20	13	17	30	2
AUDRAIN	169	122	48	170	54
BARRY	230	156	103	259	73
BARTON	76	54	25	79	15
BATES	91	69	26	95	17
BENTON	143	99	39	138	31
BOLLINGER	85	63	13	76	26
BOONE	1,042	678	327	1,005	307
BUCHANAN	818	566	255	821	296
BUTLER	531	384	153	537	165
CALDWELL	38	20	21	41	9
CALLAWAY	236	157	61	218	66
CAMDEN	183	122	71	193	48
CAPE GIRARDEAU	546	355	161	516	164
CARROLL	45	27	16	43	8
CARTER	62	40	20	60	11
CASS	417	286	152	438	131
CEDAR	105	73	31	104	23
CHARITON	45	25	16	41	11
CHRISTIAN	331	199	113	312	72
CLARK	33	22	6	28	6
CLAY	989	669	348	1,017	321
CLINTON	67	49	34	83	17
COLE	458	314	141	455	130
COOPER	86	49	35	84	15
CRAWFORD	189	108	72	180	44
DADE	47	29	14	43	8
DALLAS	93	75	32	107	29
DAVIESS	37	28	11	39	12
DE KALB	28	29	8	37	6
DENT	106	76	31	107	28
DOUGLAS	86	62	20	82	24
DUNKLIN	425	310	112	422	125
FRANKLIN	511	340	181	521	129
GASCONADE	77	49	12	61	15
GENTRY	26	14	8	22	2
GREENE	2,179	1,417	686	2,103	709
GRUNDY	54	39	18	57	12
HARRISON	45	30	14	44	12
HENRY	177	110	59	169	41
HICKORY	60	43	13	56	8
HOLT	18	11	10	21	5
HOWARD	31	16	15	31	10
HOWELL	335	229	102	331	93
IRON	78	51	28	79	16
JACKSON	6,352	4,512	1,600	6,112	2,404
JASPER	1,034	687	315	1,002	290
JEFFERSON	1,023	697	348	1,045	313
JOHNSON	214	137	80	217	66
KNOX	11	6	5	11	5
LACLEDE	276	164	97	261	74
LAFAYETTE	155	121	59	180	48
LAWRENCE	291	177	99	276	82
LEWIS	36	24	21	45	7
LINCOLN	286	191	90	281	87
LINN	63	45	15	60	12
LIVINGSTON	93	45	26	71	14

# TABLE 8 SNAP APPLICATIONS APRIL 2022

					EXPEDITED
	RECEIVED	APPROVED	REJECTED	PROCESSED	APPLICATIONS
MACON	66	39	25	64	13
MADISON	85	62	28	90	22
MARIES	43	29	12	41	11
MARION	203	132	63	195	61
MCDONALD	187	131	51	182	59
MERCER	19	12	4	16	1
MILLER	141	103	51	154	36
MISSISSIPPI	151	107	53	160	50
MONITEAU	65	39	26	65	14
MONROE	33	25	6	31	8
MONTGOMERY	68	39	21	60	17
MORGAN	128	87	44	131	36
NEW MADRID	204	130	69	199	65
NEWTON	419	275	134	409	106
NODAWAY	77	53	26	79	21
OREGON	96	76	18	94	26
OSAGE	38	19	8	27	7
OZARK	49	32	11	43	15
PEMISCOT	271	193	47	240	95
PERRY	99	62	26	88	21
PETTIS	337	225	103	328	87
PHELPS	324	206	87	293	96
PIKE	101	67	27	94	20
PLATTE	304	198	120	318	101
POLK	159	125	48	173	43
PULASKI	250	182	90	272	84
PUTNAM	19	15	5	20	0
RALLS	40	20	15	35	6
RANDOLPH	168	119	43	162	57
RAY	124	72	32	104	31
REYNOLDS	47	31	12	43	7
RIPLEY	129	83	41	124	39
SALINE	134	89	40	129	46
SCHUYLER	24	19	6	25	6
SCOTLAND	13	7	6	13	1
SCOTT	433	307	132	439	118
SHANNON	84	58	12	70	25
SHELBY	21	21	11	32	7
ST CHARLES	848	609	309	918	254
ST CLAIR	53	39	14	53	16
ST FRANCOIS	552	379	164	543	167
ST LOUIS CITY	4,037	2,995	931	3,926	1,658
ST LOUIS COUNTY	6,215	4,421	1,702	6,123	2,297
STE GENEVIEVE	84	48	35	83	17
STODDARD	238	159	52	211	80
STONE	180	112	48	160	39
SULLIVAN	37	30	7	37	18
TANEY	422	256	139	395	103
TEXAS	153	107	46	153	47
VERNON	143	92	54	146	45
WARREN	158	116	45	161	53
WASHINGTON	226	166	53	219	72
WAYNE	107	76	34	110	28
WEBSTER	198	132	65	197	51
WORTH	9	9	4	13	2
WRIGHT	133	85	46	131	34
NOT AVAILABLE	9	9	1	10	6

### TABLE 9 SNAP PARTICIPATION APRIL 2022

	HOUSEHOLDS	PERSONS	TOTAL BENEFITS ISSUED	AVERAGE BENEFITS PER HOUSEHOLD	AVERAGE BENEFITS PER PERSON
STATEWIDE	316,925	646,945	\$105,646,242	\$333.35	\$163.30
ADAIR	1,085	2,139	\$328,613	\$302.87	\$153.63
ANDREW	445	943	\$148,049	\$332.69	\$153.00
ATCHISON	170	382	\$52,583	\$309.31	\$137.65
AUDRAIN	1,267	2,685	\$427,392	\$337.33	\$157.05
BARRY	2,225	4,773	\$748,491	\$337.33	\$156.82
BARTON	677	1,475	\$225,429	\$330.40	\$150.82
BATES	762	1,615	\$249,966	\$328.04	\$152.83
BENTON	1,199	2,325	\$355,590	\$296.57	\$154.78
BOLLINGER	772	1,696	\$263,246	\$340.99	\$155.22
BOONE	7,114	14,656	\$2,398,399	\$340.55	\$163.65
BUCHANAN	6,118	12,457	\$2,041,737	\$337.14	\$163.90
BUTLER	4,204	8,444	\$1,335,634	\$333.73	\$158.18
CALDWELL	309	695	\$1,333,034	\$335.19	\$149.03
CALLAWAY	1,766	3,701	\$584,731	\$331.10	\$157.99
CAMDEN	1,631	3,701	\$561,434	\$344.23	\$157.99
CAPE GIRARDEAU	4.173	8.569	\$1,395,691	\$334.46	\$162.88
CARROLL	376	730		\$284.58	\$146.58
CARTER	517	1,119	\$107,003 \$170,136	\$329.08	\$146.38
				·	
CASS	3,078 917	6,524	\$1,067,669	\$346.87	\$163.65 \$147.91
CEDAR CHARITON		1,909	\$282,354	\$307.91	
	260	544	\$81,534	\$313.59	\$149.88
CHRISTIAN	2,459	5,525	\$862,356	\$350.69	\$156.08
CLARK	257	578	\$85,934	\$334.37	\$148.67
CLAY	6,966	15,123	\$2,492,676	\$357.83	\$164.83
CLINTON	595	1,371	\$206,181	\$346.52	\$150.39
COLE	3,264	6,996	\$1,123,921	\$344.34	\$160.65
COOPER	696	1,410	\$214,835	\$308.67	\$152.36
CRAWFORD	1,476 381	3,104 786	\$471,025	\$319.12 \$293.04	\$151.75 \$142.05
DALLAS	971	2,058	\$111,648 \$315,951	\$325.39	\$142.05
DALLAS				·	
DAVIESS	318	651	\$93,505	\$294.04	\$143.63
DE KALB DENT	339 1,086	608 2,276	\$89,264	\$263.32 \$307.87	\$146.82 \$146.90
	809	· · ·	\$334,348 \$259,662	,	•
DOUGLAS DUNKLIN	3,703	1,712		\$320.97 \$329.51	\$151.67
		7,690	\$1,220,163	·	\$158.67
FRANKLIN GASCONADE	4,031 540	8,374 1.143	\$1,361,280 \$159.523	\$337.70 \$295.41	\$162.56 \$139.57
GENTRY	220	, -	\$159,523	\$308.85	\$139.37
GREENE	15,520	491 30,490		\$321.53	\$163.66
GRUNDY	559	1,181	\$4,990,126 \$174,072	\$321.33	\$147.39
HARRISON	431	899	\$128,034	\$297.06	\$147.39
HENRY	1,452	2,859	\$436,552	\$300.66	\$152.69
HICKORY	542	1,161	\$169,737	\$313.17	\$132.09
HOLT	162	331	\$50,494	\$313.17	\$152.55
				·	
HOWARD HOWELL	355 3,242	787 6,976	\$117,232	\$330.23 \$325.48	\$148.96 \$151.26
	863	1,716	\$1,055,218		\$151.26
JACKSON	44,553	-	\$264,974 \$15,542,297	\$307.04	\$154.41 \$170.71
JASPER	7,719	91,047		\$348.85 \$325.11	\$170.71
	-	15,851	\$2,509,554		
JEFFERSON JOHNSON	8,055	16,853	\$2,806,598 \$527,156	\$348.43 \$333.64	\$166.53 \$162.40
KNOX	1,580 157	3,246 334	\$48,485	\$333.64	\$162.40 \$145.17
LACLEDE	2,266	4,967	\$48,483	\$343.15	\$156.55
LAFAYETTE	1,339			\$322.53	\$153.58
LAWRENCE	2,147	2,812 4,635	\$431,869 \$711,629	\$322.53	\$153.56
LEWIS	341	726	\$104,283	\$305.81	\$133.53
LINCOLN	2,354	5,123	\$104,283	\$357.14	\$143.64
	629		\$184,096	\$292.68	\$146.46
LINN LIVINGSTON	656	1,257 1,247	\$184,096	\$292.68	\$146.46
LIVINGSTON	050	1,247	\$167,814	\$280.30	\$120.01

### TABLE 9 SNAP PARTICIPATION APRIL 2022

			TOTAL	AVERAGE	AVERAGE
			BENEFITS	BENEFITS	BENEFITS
	HOUSEHOLDS	PERSONS	ISSUED	PER HOUSEHOLD	PER PERSON
MACON	555	1,138	\$164,901	\$297.12	\$144.90
MADISON	983	1,961	\$297,570	\$302.72	\$151.74
MARIES	309	612	\$96,584	\$312.57	\$157.82
MARION	1,715	3,442	\$540,860	\$315.37	\$157.14
MCDONALD	1,236	2,913	\$448,501	\$362.86	\$153.97
MERCER	122	269	\$37,009	\$303.35	\$137.58
MILLER	1,316	2.747	\$424,727	\$322.74	\$154.61
MISSISSIPPI	1,453	2,789	\$437,937	\$301.40	\$157.02
MONITEAU	450	1,024	\$153,916	\$342.04	\$150.31
MONROE	336	704	\$105,890	\$315.15	\$150.41
MONTGOMERY	569	1,166	\$188,362	\$331.04	\$161.55
MORGAN	1,220	2,583	\$391,473	\$320.88	\$151.56
NEW MADRID	1,605	3,120	\$490,302	\$305.48	\$157.15
NEWTON	2,921	6,560	\$1,038,818	\$355.64	\$158.36
NODAWAY	583	1,156	\$168,015	\$288.19	\$145.34
OREGON	1,044	2.097	\$310,603	\$297.51	\$148.12
OSAGE	299	632	\$100,011	\$334.49	\$158.25
OZARK	658	1,327	\$212,529	\$322.99	\$160.16
PEMISCOT	2,294	4,700	\$753,900	\$328.64	\$160.40
PERRY	726	1,478	\$234,814	\$323.44	\$158.87
PETTIS	2,509	5,513	\$877,933	\$349.91	\$159.25
PHELPS	2,277	4,449	\$701,132	\$307.92	\$157.59
PIKE	842	1,794	\$270,892	\$321.72	\$151.00
PLATTE	1,804	4,126	\$700,242	\$388.16	\$169.71
POLK	1,695	3,664	\$573,280	\$338.22	\$156.46
PULASKI	2,129	4,659	\$726,631	\$341.30	\$155.96
PUTNAM	193	393	\$54,497	\$282.37	\$138.67
RALLS	341	744	\$113,596	\$333.13	\$152.68
RANDOLPH	1,524	3,068	\$482,010	\$316.28	\$157.11
RAY	895	1,951	\$301,781	\$337.19	\$154.68
REYNOLDS	586	1,140	\$171,943	\$293.42	\$150.83
RIPLEY	1,323	2,703	\$413,346	\$312.43	\$152.92
SALINE	1,191	2,511	\$383,372	\$321.89	\$152.68
SCHUYLER	192	342	\$48,106	\$250.55	\$140.66
SCOTLAND	132	258	\$35,554	\$269.35	\$137.80
SCOTT	3,617	7,231	\$1,157,189	\$319.93	\$160.03
SHANNON	774	1,673	\$251,012	\$324.30	\$150.04
SHELBY	262	623	\$89,328	\$340.95	\$143.38
ST CHARLES	6,976	14,535	\$2,393,717	\$343.14	\$164.69
ST CLAIR	597	1,186	\$176,060	\$294.91	\$148.45
ST FRANCOIS	4,860	9,663	\$1,542,574	\$317.40	\$159.64
ST LOUIS CITY	34,292	61,487	\$10,586,178	\$308.71	\$172.17
ST LOUIS COUNTY	47,303	97,943	\$16,699,343	\$353.03	\$170.50
STE GENEVIEVE	622	1,279	\$191,416	\$307.74	\$149.66
STODDARD	2,189	4,208	\$644,853	\$294.59	\$153.24
STONE	1,252	2,785	\$438,832	\$350.51	\$157.57
SULLIVAN	308	642	\$101,536	\$329.66	\$158.16
TANEY	3,173	6,492	\$1,028,422	\$324.12	\$158.41
TEXAS	1,512	3,111	\$473,711	\$313.30	\$152.27
VERNON	1,277	2,597	\$401,480	\$314.39	\$154.59
WARREN	1,348	2,894	\$473,849	\$351.52	\$163.74
WASHINGTON	2,167	4,378	\$692,501	\$319.57	\$158.18
WAYNE	1,137	2,272	\$348,000	\$306.07	\$153.17
WEBSTER	1,547	3,481	\$529,732	\$342.43	\$152.18
WORTH	63	133	\$17,449	\$276.97	\$131.20
WRIGHT	1,446	3,101	\$461,604	\$319.23	\$148.86
NOT AVAILABLE	78	213	\$38,449	\$492.94	\$180.51

### TABLE 10 SNAP PERSONS APRIL 2022

			ADULTS	ADULTS	TOTAL
	CHILDREN	DISABLED	AGE 18-59	AGE 60+	PERSONS
STATEWIDE	268,067	98,304	199,418	81,156	646,945
ADAIR	805	429	636	269	2,139
ANDREW	386	132	298	127	943
ATCHISON	161	56	107	58	382
AUDRAIN	1,154	456	777	298	2,685
BARRY	1,951	682	1,489	651	4,773
BARTON	603	249	453	170	1,475
BATES	650	238	490	237	1,615
BENTON	815	466	653	391	2,325
BOLLINGER	681	261	533	221	1,696
BOONE	6,281	2,450	4,382	1,543	14,656
BUCHANAN	5,192	2,082	3,825	1,358	12,457
BUTLER	3,246	1,500	2,581	1,117	8,444
CALDWELL	291	95	218	91	695
CALLAWAY	1,502	682	1,122	395	3,701
CAMDEN	1,414	507	1,138	451	3,510
CAPE GIRARDEAU	3,677	1,302	2,688	902	8,569
CARROLL	260	156	202	112	730
CARTER	455	163	337	164	1,119
CASS	2,843	939	2,009	733	6,524
CHARITON	721	342 93	572	274 81	1,909 544
CHARITON CHRISTIAN	2,403	699	152 1,712	711	5,525
CLARK	2,403	84	169	711	5,323
CLARK	6,743	1,940	4,729	1,711	15,123
CLINTON	620	157	4,723	170	1,371
COLE	3,136	1,113	2,101	646	6,996
COOPER	567	249	381	213	1,410
CRAWFORD	1,221	542	917	424	3,104
DADE	281	137	235	133	786
DALLAS	772	363	599	324	2,058
DAVIESS	249	104	186	112	651
DE KALB	208	97	174	129	608
DENT	860	455	654	307	2,276
DOUGLAS	645	254	529	284	1,712
DUNKLIN	3,145	1,391	2,167	987	7,690
FRANKLIN	3,418	1,363	2,592	1,001	8,374
GASCONADE	446	228	316	153	1,143
GENTRY	214	67	140	70	491
GREENE	11,759	5,452	9,573	3,706	30,490
GRUNDY	469	213	346	153	1,181
HARRISON	345	169	225	160	899
HENRY	1,074	570	799	416	2,859
HICKORY	427	191	318	225	1,161
HOLT	129	46	101	55	331
HOWARD	338	129	229	91	787
HOWELL	2,764	1,172	2,116	924	6,976
IRON	595	330	522	269	1,716
JACKSON	40,254	11,288	29,312	10,193	91,047
JASPER	6,617	2,512	4,827	1,895	15,851
JEFFERSON	7,031	2,503	5,456	1,863	16,853
JOHNSON	1,311	526	1,044	365	3,246
KNOX	134	51	92	57	334
LACLEDE	2,047	825	1,478	617	4,967
LAFAYETTE	1,176	483	819	334	2,812
LAWRENCE	1,912	753	1,408	562	4,635
LEWIS	297	129	204	96	726
LINCOLN	2,254	848	1,538	483	5,123
LINN	453	253	360	191	1,257
LIVINGSTON	468	242	342	195	1,247

### TABLE 10 SNAP PERSONS APRIL 2022

CHILDREN         DISABLED         AGE 18-59         AGE 60+         PERSONS           MACON         427         137         348         166         1.1           MARIES         218         124         173         97         6           MARIES         218         124         173         97         6           MARION         1,352         664         977         449         3.4           MCOONALD         1,343         369         876         325         2.9           MEECER         1090         453         818         366         2.7           MILLER         1,090         453         818         366         2.7           MONTGOM         2871         128         193         96         7           MONTGOMEY         464         206         348         148         1,1           MONTGOMERY         464         206         348         148         1,1           MONTGOMERY         464         206         348         148         1,1           MONTGOMERY         468         474         749         392         2,5           NEW TON         2,838         883         2,079				ADULTS	ADULTS	TOTAL
MARIES		CHILDREN	DISABLED			
MARIES	MACON	427	197	348	166	1,138
MARION	MADISON	729	340	584	308	1,961
MCDONALD	MARIES	218	124	173	97	612
MERCER	MARION	1,352	664	977	449	3,442
MILLER	MCDONALD	1,343	369	876	325	2,913
MISSISSIPPI 1,073 407 851 458 2,7 MONITEAU 451 154 288 131 1,0 MONROC 287 128 193 96 7 MONTGOMERY 464 206 348 148 1,1 MORGAN 968 474 749 392 2,5 NEW MADRID 1,221 568 873 458 3,1 NEWTON 2,838 883 2,079 760 6,5 NODAWAY 450 219 335 152 1,1 OREGON 720 417 594 366 2,0 OSAGE 263 119 181 69 6 OZARK 474 729 397 227 1,3 PEMISCOT 1,945 791 1,379 585 4,7 PETIS 2,484 778 1,542 709 5,5 PHELPS 1,680 839 1,308 622 4,4 PETIS 2,484 778 1,542 709 5,5 PHELPS 1,680 839 1,308 622 4,4 PLITTE 1,987 474 1,293 372 4,1 PAITTE 1,987 474 1,933 372 4,1 PAITTE 1,987 474 1,983 4,68 PUINAM 144 58 114 77 3  RANDOUPH 1,208 562 906 392 3,0  RAV 850 282 559 224 1,9  REYNOLDS 387 213 341 199 1,1 RIPLEY 994 479 806 424 2,7  SALINE 1,063 469 680 299 2,5  SCHUYLER 109 68 97 68 3  SCOTLAND 92 55 72 39 9  SCOTLAND 93 372 1,1 PAIT 1,208 562 966 392 3,0  REYNOLDS 3,59 1,288 2,963 1,26	MERCER	103	41	80	45	269
MONRE	MILLER	1,090	453	818	386	2,747
MONTGOMEN	MISSISSIPPI	1,073	407	851	458	2,789
MONTGOMERY	MONITEAU	451	154	288	131	1,024
MORGAN   968	MONROE	287	128	193	96	704
NEW MADRID	MONTGOMERY	464	206	348	148	1,166
NEWTON   2,838   883   2,079   760   6,5     NODAWAY   450   219   335   152   1,1     OREGON   720   417   594   366   2,0     OSAGE   263   119   181   69   6     OZARK   474   229   337   227   1,3     PEMISCOT   1,945   791   1,379   585   4,7     PERRY   598   257   427   196   1,4     PETIIS   2,484   778   1,542   709   5,5     PHELPS   1,680   839   1,308   622   4,4     PIKE   754   306   476   258   1,7     PLATTE   1,987   474   1,293   372   4,1     PUTNAM   144   58   114   77   3     RALLS   302   136   227   79   7     RANDOLPH   1,208   562   906   392   3,0     REYNOLDS   387   213   341   199   1,1     RIPLEY   994   479   806   424   2,7     SCHUYLER   109   68   97   68   3     SCOTLAND   92   55   72   39   2     SCOTT   2,980   1,263   3,123   3,123   11,151   97,9     ST CLAIR   439   216   315   31,173   11,151   97,9     ST CLAIR   439   2,14   355   952   450   41,25     ST CLAIR   439   2,16   31,25   31,27   372   2,7     ST CLAIR   439   2,16   31,25   31,27   372   372   372     ST CLAIR   439   2,16   31,25   31,27   31,27   31,27   31,27     ST CLAIR   439   2,16   31,5   2,16   1,1     ST FRANCOIS   3,592   1,888   2,963   1,220   9,6     ST LOUIS COUNTY   43,166   12,453   31,173   11,151   97,9     ST CLAIR   439   2,16   315   2,16   1,1     ST FRANCOIS   3,592   1,888   2,963   1,220   9,6     ST LOUIS COUNTY   43,166   12,453   31,173   11,151   97,9     ST EGREVIEVE   520   214   381   164   1,2     ST EGREVIEVE   520	MORGAN	968	474	749	392	2,583
NODAWAY	NEW MADRID	1,221		873	458	3,120
OREGON         720         417         594         366         2,0           OSAGE         263         119         181         69         6           OZARK         474         229         397         227         1,3           PEMISCOT         1,945         791         1,379         585         4,7           PERRY         598         257         427         196         1,4           PETTIS         2,484         778         1,542         709         5,5           PHELPS         1,680         839         1,308         622         4,4           PIKE         754         306         476         258         1,7           PLATTE         1,987         474         1,293         372         4,1           POLK         1,442         634         1,088         500         3,6           PULSKI         1,961         712         1,497         489         4,6           PULSKI         1,961         712         1,497         489         4,6           PULSKI         1,962         72         79         7         3           RALLS         302         136         227         <		· · · · · ·				6,560
OSAGE         263         119         181         69         6           OZARK         474         229         397         227         1,3           PEMISCOT         1,945         791         1,379         585         4,7           PERRY         598         257         427         196         1,4           PETTIS         2,484         778         1,542         709         5,5           PHELPS         1,680         839         1,308         622         4,4           PIKE         754         306         476         258         1,7           PLATTE         1,987         474         1,293         372         4,1           POLK         1,442         634         1,088         500         3,6           PULASKI         1,442         634         1,088         500         3,6           PULASKI         1,442         634         1,088         500         3,6           PUTNAM         144         58         114         77         3         3           RALIS         302         136         227         79         7         3           RANDOLPH         1,208 <t< td=""><td></td><td></td><td></td><td></td><td></td><td>1,156</td></t<>						1,156
OZARK         474         229         397         227         1,3           PEMISCOT         1,945         791         1,379         585         4,7           PERRY         598         257         427         196         1,4           PETTIS         2,484         778         1,542         709         5,5           PHELPS         1,680         839         1,308         622         4,4           PIKE         754         306         476         258         1,7           PLATTE         1,987         474         1,293         372         4,1           POLK         1,442         634         1,088         500         3,6           PULASKI         1,961         712         1,497         489         4,6           PUTNAM         144         58         114         77         3           RALLS         302         136         227         79         7           RAMDOLPH         1,208         562         906         392         3,0           REYNOLDS         387         213         341         199         1,1           RIPLEY         994         479         806				594		2,097
PEMISCOT         1,945         791         1,379         585         4,7           PERRY         598         257         427         196         1,4           PETTIS         2,484         778         1,542         709         5,5           PHELPS         1,680         839         1,308         622         4,4           PIKE         754         306         476         258         1,7           PLATTE         1,987         474         1,293         372         4,1           POLK         1,442         634         1,088         500         3,6           PULSKI         1,961         712         1,497         489         4,6           PUTNAM         144         58         114         77         3           RALLS         302         136         227         79         7           RANDOLPH         1,208         562         906         392         3,0           REYNOLDS         387         213         341         199         1,1           RIPLEY         994         479         806         424         2,7           SALINE         1,063         469         680						632
PERRY 598 257 427 196 1.4 PETTIS 2,484 778 1,542 709 5.5 PHELPS 1,680 839 1,308 622 4,4 PIKE 754 306 476 258 1.7 PLATTE 1,987 474 1,293 372 4,1 POLK 1,442 634 1,088 500 3,6 PULASKI 1,961 712 1,497 489 4,6 PULASKI 1,961 712 1,497 489 4,6 PUTNAM 144 58 114 77 3 RALLS 302 136 227 79 7 PARTY 850 282 595 224 1,9 REYNOLDS 387 213 341 199 1,1 RIPLEY 994 479 806 424 2,7 SALINE 1,063 469 680 299 2,5 SCHUYLER 109 68 97 68 38 SCOTLAND 92 55 72 39 2 SHANNON 643 238 516 276 1,6 SHELBY 269 95 188 71 68 ST CHARLES 6,363 2,194 4,324 1,654 14,5 ST CLAIR 439 216 315 216 1,1 ST FRANCOIS 3,592 1,888 2,963 1,220 9,6 ST LOUIS COUNTY 43,166 12,453 31,173 11,151 97,9 STE GENEVIEVE 520 214 382 884 66 TANEY 2,488 983 2,061 960 6,4 EXAMPLY 43,166 12,453 31,173 11,151 97,9 STE GENEVIEVE 520 214 381 84 66 RANDON 1,598 833 2,061 960 6,4 EXEMPLY 1,98 83 2,061 9,60 6,4 EXEMPLY 2,488 983 2,061 960 6,4 EXEMPLY 2,48						1,327
PETTIS		·				4,700
PHELPS         1,680         839         1,308         622         4,4           PIKE         754         306         476         258         1,7           PLATTE         1,987         474         1,293         372         4,1           POLK         1,442         634         1,088         500         3,6           PUTNAM         144         58         114         77         3           PUTNAM         144         58         114         77         3           RALLS         302         136         227         79         7           RANDOLPH         1,208         562         906         392         3,0           RAY         850         282         595         224         1,9           REYNOLDS         387         213         341         199         1,1           RIPLEY         994         479         806         424         2,7           SALINE         1,063         469         680         299         2,5           SCHYLYER         109         68         97         68         3           SCOTTA         2,980         1,263         2,045         943						1,478
PIKE         754         306         476         258         1,7           PLATTE         1,987         474         1,293         372         4,1           POLK         1,442         634         1,088         500         3,6           PULASKI         1,961         712         1,497         489         4,6           PUTNAM         144         58         114         77         3           RALLS         302         136         227         79         7           RANDOLPH         1,208         562         906         392         3,0           RAY         850         282         595         224         1,9           REYNOLDS         387         213         341         199         1,1           RIPLEY         994         479         806         424         2,7           SALINE         1,063         469         680         299         2,5           SCHUYLER         109         68         97         68         3           SCOTLAND         92         55         72         39         2           SCOTT         2,980         1,263         2,045         943		· · · · · · · · · · · · · · · · · · ·				5,513
PLATTE         1,987         474         1,293         372         4,1           POLK         1,442         634         1,088         500         3,6           PULASKI         1,961         712         1,497         489         4,6           PUTNAM         144         58         114         77         3           RALLS         302         136         227         79         7           RANDOLPH         1,208         562         906         392         3,0           RAY         850         282         595         224         1,9           REYNOLDS         387         213         341         199         1,1           RIPLEY         994         479         806         424         2,7           SALINE         1,063         469         680         299         2,5           SCHUYLER         109         68         97         68         3           SCOTTAND         92         55         72         39         2           SCOTT         2,980         1,263         2,045         943         7,2           SHANNON         643         238         516         276 </td <td></td> <td>·</td> <td></td> <td></td> <td></td> <td>4,449</td>		·				4,449
POLK         1,442         634         1,088         500         3,6           PULASKI         1,961         712         1,497         489         4,6           PUTNAM         144         58         114         77         3           RALLS         302         136         227         79         7           RANDOLPH         1,208         562         906         392         3,0           RAY         850         282         595         224         1,9           REYNOLDS         387         213         341         199         1,1           RIPLEY         994         479         806         424         2,7           SALINE         1,063         469         680         299         2,5           SCHUYLER         109         68         97         68         3           SCOTTAND         92         55         72         39         2           SCOTTT         2,980         1,263         2,045         943         7,2           SHANNON         643         238         516         276         1,6           SHELBY         269         95         188         71						1,794
PULASKI         1,961         712         1,497         489         4,6           PUTNAM         144         58         114         77         3           RALLS         302         136         227         79         7           RANDOLPH         1,208         562         906         392         3,0           RAY         850         282         595         224         1,9           REYNOLDS         387         213         341         199         1,1           RIPLEY         994         479         806         424         2,7           SALINE         1,063         469         680         299         2,5           SCHUYLER         109         68         97         68         3           SCOTLAND         92         55         72         39         2           SCOTT         2,980         1,263         2,045         943         7,2           SHANNON         643         238         516         276         1,6           SHELBY         269         95         188         71         6           ST CHARLES         6,363         2,194         4,324         1,654		· ·		•		4,126
PUTNAM		·		•		3,664
RALLS         302         136         227         79         7           RANDOLPH         1,208         562         906         392         3,0           RAY         850         282         595         224         1,9           REYNOLDS         387         213         341         199         1,1           RIPLEY         994         479         806         424         2,7           SALINE         1,063         469         680         299         2,5           SCHUYLER         109         68         97         68         3           SCOTLAND         92         55         72         39         2           SCOTTT         2,980         1,263         2,045         943         7,2           SHANNON         643         238         516         276         1,6           SHELBY         269         95         188         71         6           ST CHARLES         6,363         2,194         4,324         1,654         14,5           ST FRANCOIS         3,592         1,888         2,963         1,220         9,6           ST LOUIS CITY         23,182         9,271 <t< td=""><td></td><td>·</td><td></td><td>,</td><td></td><td>4,659</td></t<>		·		,		4,659
RANDOLPH         1,208         562         906         392         3,0           RAY         850         282         595         224         1,9           REYNOLDS         387         213         341         199         1,1           RIPLEY         994         479         806         424         2,7           SALINE         1,063         469         680         299         2,5           SCHUYLER         109         68         97         68         3           SCOTLAND         92         55         72         39         2           SCOTT         2,980         1,263         2,045         943         7,2           SHANNON         643         238         516         276         1,6           SHELBY         269         95         188         71         6           ST CHARLES         6,363         2,194         4,324         1,654         14,5           ST CHARLES         6,363         2,194         4,324         1,654         14,5           ST CLAIR         439         216         315         216         1,1           ST FRANCOIS         3,592         1,888						393
RAY         850         282         595         224         1,9           REYNOLDS         387         213         341         199         1,1           RIPLEY         994         479         806         424         2,7           SALINE         1,063         469         680         299         2,5           SCHUYLER         109         68         97         68         3           SCOTLAND         92         55         72         39         2           SCOTT         2,980         1,263         2,045         943         7,2           SHANNON         643         238         516         276         1,6           SHELBY         269         95         188         71         6           ST CHARLES         6,363         2,194         4,324         1,654         14,5           ST CLAIR         439         216         315         216         1,1           ST FRANCOIS         3,592         1,888         2,963         1,220         9,6           ST LOUIS CITY         23,182         9,271         19,165         9,869         61,4           ST LOUIS COUNTY         43,166						744
REYNOLDS         387         213         341         199         1,1           RIPLEY         994         479         806         424         2,7           SALINE         1,063         469         680         299         2,5           SCHUYLER         109         68         97         68         3           SCOTLAND         92         55         72         39         2           SCOTT         2,980         1,263         2,045         943         7,2           SHANNON         643         238         516         276         1,6           SHELBY         269         95         188         71         6           ST CHARLES         6,363         2,194         4,324         1,654         14,5           ST CLAIR         439         216         315         216         1,1           ST FRANCOIS         3,592         1,888         2,963         1,220         9,6           ST LOUIS CITY         23,182         9,271         19,165         9,869         61,4           ST LOUIS COUNTY         43,166         12,453         31,173         11,151         97,9           STE GENEVIEVE         5		· ·				3,068
RIPLEY         994         479         806         424         2,7           SALINE         1,063         469         680         299         2,5           SCHUYLER         109         68         97         68         3           SCOTLAND         92         55         72         39         2           SCOTT         2,980         1,263         2,045         943         7,2           SHANNON         643         238         516         276         1,6           SHELBY         269         95         188         71         6           ST CHARLES         6,363         2,194         4,324         1,654         14,5           ST CLAIR         439         216         315         216         1,1           ST FRANCOIS         3,592         1,888         2,963         1,220         9,6           ST LOUIS CITY         23,182         9,271         19,165         9,869         61,4           ST LOUIS COUNTY         43,166         12,453         31,173         11,151         97,9           STE GENEVIEVE         520         214         381         164         1,2           STONE         1,14						1,951
SALINE         1,063         469         680         299         2,5           SCHUYLER         109         68         97         68         3           SCOTLAND         92         55         72         39         2           SCOTT         2,980         1,263         2,045         943         7,2           SHANNON         643         238         516         276         1,6           SHELBY         269         95         188         71         6           ST CHARLES         6,363         2,194         4,324         1,654         14,5           ST CLAIR         439         216         315         216         1,1           ST FRANCOIS         3,592         1,888         2,963         1,220         9,6           ST LOUIS CITY         23,182         9,271         19,165         9,869         61,4           ST LOUIS COUNTY         43,166         12,453         31,173         11,151         97,9           STE GENEVIEVE         520         214         381         164         1,2           STONE         1,144         352         917         372         2,7           SULIVAN         2						
SCHUYLER         109         68         97         68         3           SCOTLAND         92         55         72         39         2           SCOTT         2,980         1,263         2,045         943         7,2           SHANNON         643         238         516         276         1,6           SHELBY         269         95         188         71         6           ST CHARLES         6,363         2,194         4,324         1,654         14,5           ST CLAIR         439         216         315         216         1,1           ST FRANCOIS         3,592         1,888         2,963         1,220         9,6           ST LOUIS CITY         23,182         9,271         19,165         9,869         61,4           ST LOUIS COUNTY         43,166         12,453         31,173         11,151         97,9           STE GENEVIEVE         520         214         381         164         1,2           STODDARD         1,536         792         1,200         680         4,2           STONE         1,144         352         917         372         2,7           SULIVAN         <						
SCOTLAND         92         55         72         39         2           SCOTT         2,980         1,263         2,045         943         7,2           SHANNON         643         238         516         276         1,6           SHELBY         269         95         188         71         6           ST CHARLES         6,363         2,194         4,324         1,654         14,5           ST CLAIR         439         216         315         216         1,1           ST FRANCOIS         3,592         1,888         2,963         1,220         9,6           ST LOUIS CITY         23,182         9,271         19,165         9,869         61,4           ST LOUIS COUNTY         43,166         12,453         31,173         11,151         97,9           STE GENEVIEVE         520         214         381         164         1,2           STODDARD         1,536         792         1,200         680         4,2           STONE         1,144         352         917         372         2,7           SULLIVAN         271         99         188         84         6           TANEY <t< td=""><td></td><td>· · · · · · · · · · · · · · · · · · ·</td><td></td><td></td><td></td><td>342</td></t<>		· · · · · · · · · · · · · · · · · · ·				342
SCOTT         2,980         1,263         2,045         943         7,2           SHANNON         643         238         516         276         1,6           SHELBY         269         95         188         71         6           ST CHARLES         6,363         2,194         4,324         1,654         14,5           ST CLAIR         439         216         315         216         1,1           ST FRANCOIS         3,592         1,888         2,963         1,220         9,6           ST LOUIS CITY         23,182         9,271         19,165         9,869         61,4           ST LOUIS COUNTY         43,166         12,453         31,173         11,151         97,9           STE GENEVIEVE         520         214         381         164         1,2           STODDARD         1,536         792         1,200         680         4,2           STONE         1,144         352         917         372         2,7           SULLIVAN         271         99         188         84         6           TANEY         2,488         983         2,061         960         6,4           TEXAS						258
SHANNON         643         238         516         276         1,6           SHELBY         269         95         188         71         6           ST CHARLES         6,363         2,194         4,324         1,654         14,5           ST CLAIR         439         216         315         216         1,1           ST FRANCOIS         3,592         1,888         2,963         1,220         9,6           ST LOUIS CITY         23,182         9,271         19,165         9,869         61,4           ST LOUIS COUNTY         43,166         12,453         31,173         11,151         97,9           STE GENEVIEVE         520         214         381         164         1,2           STODDARD         1,536         792         1,200         680         4,2           STONE         1,144         352         917         372         2,7           SULLIVAN         271         99         188         84         6           TANEY         2,488         983         2,061         960         6,4           TEXAS         1,154         555         952         450         3,1           VERNON						7,231
SHELBY         269         95         188         71         6           ST CHARLES         6,363         2,194         4,324         1,654         14,5           ST CLAIR         439         216         315         216         1,1           ST FRANCOIS         3,592         1,888         2,963         1,220         9,6           ST LOUIS CITY         23,182         9,271         19,165         9,869         61,4           ST LOUIS COUNTY         43,166         12,453         31,173         11,151         97,9           STE GENEVIEVE         520         214         381         164         1,2           STODDARD         1,536         792         1,200         680         4,2           STONE         1,144         352         917         372         2,7           SULIVAN         271         99         188         84         6           TANEY         2,488         983         2,061         960         6,4           TEXAS         1,154         555         952         450         3,1           VERNON         1,007         516         753         321         2,5           WASHINGTON		· ·		,		1,673
ST CHARLES         6,363         2,194         4,324         1,654         14,5           ST CLAIR         439         216         315         216         1,1           ST FRANCOIS         3,592         1,888         2,963         1,220         9,6           ST LOUIS CITY         23,182         9,271         19,165         9,869         61,4           ST LOUIS COUNTY         43,166         12,453         31,173         11,151         97,9           STE GENEVIEVE         520         214         381         164         1,2           STODDARD         1,536         792         1,200         680         4,2           STONE         1,144         352         917         372         2,7           SULIVAN         271         99         188         84         6           TANEY         2,488         983         2,061         960         6,4           TEXAS         1,154         555         952         450         3,1           VERNON         1,007         516         753         321         2,5           WASHINGTON         1,598         832         1,353         595         4,3           WAYNE<						623
ST CLAIR         439         216         315         216         1,1           ST FRANCOIS         3,592         1,888         2,963         1,220         9,6           ST LOUIS CITY         23,182         9,271         19,165         9,869         61,4           ST LOUIS COUNTY         43,166         12,453         31,173         11,151         97,9           STE GENEVIEVE         520         214         381         164         1,2           STODDARD         1,536         792         1,200         680         4,2           STONE         1,144         352         917         372         2,7           SULLIVAN         271         99         188         84         6           TANEY         2,488         983         2,061         960         6,4           TEXAS         1,154         555         952         450         3,1           VERNON         1,007         516         753         321         2,5           WASHINGTON         1,598         832         1,353         595         4,3           WAYNE         796         439         663         374         2,2           WEBSTER						14,535
ST FRANCOIS         3,592         1,888         2,963         1,220         9,6           ST LOUIS CITY         23,182         9,271         19,165         9,869         61,4           ST LOUIS COUNTY         43,166         12,453         31,173         11,151         97,9           STE GENEVIEVE         520         214         381         164         1,2           STODDARD         1,536         792         1,200         680         4,2           STONE         1,144         352         917         372         2,7           SULLIVAN         271         99         188         84         6           TANEY         2,488         983         2,061         960         6,4           TEXAS         1,154         555         952         450         3,1           VERNON         1,007         516         753         321         2,5           WASHINGTON         1,598         832         1,353         595         4,3           WAYNE         796         439         663         374         2,2           WEBSTER         1,462         541         1,039         439         3,4				,		1,186
ST LOUIS CITY         23,182         9,271         19,165         9,869         61,4           ST LOUIS COUNTY         43,166         12,453         31,173         11,151         97,9           STE GENEVIEVE         520         214         381         164         1,2           STODDARD         1,536         792         1,200         680         4,2           STONE         1,144         352         917         372         2,7           SULLIVAN         271         99         188         84         6           TANEY         2,488         983         2,061         960         6,4           TEXAS         1,154         555         952         450         3,1           VERNON         1,007         516         753         321         2,5           WASREN         1,270         466         828         330         2,8           WASHINGTON         1,598         832         1,353         595         4,3           WAYNE         796         439         663         374         2,2           WEBSTER         1,462         541         1,039         439         3,4						
ST LOUIS COUNTY         43,166         12,453         31,173         11,151         97,9           STE GENEVIEVE         520         214         381         164         1,2           STODDARD         1,536         792         1,200         680         4,2           STONE         1,144         352         917         372         2,7           SULLIVAN         271         99         188         84         6           TANEY         2,488         983         2,061         960         6,4           TEXAS         1,154         555         952         450         3,1           VERNON         1,007         516         753         321         2,5           WARREN         1,270         466         828         330         2,8           WASHINGTON         1,598         832         1,353         595         4,3           WAYNE         796         439         663         374         2,2           WEBSTER         1,462         541         1,039         439         3,4						
STE GENEVIEVE         520         214         381         164         1,2           STODDARD         1,536         792         1,200         680         4,2           STONE         1,144         352         917         372         2,7           SULLIVAN         271         99         188         84         6           TANEY         2,488         983         2,061         960         6,4           TEXAS         1,154         555         952         450         3,1           VERNON         1,007         516         753         321         2,5           WARREN         1,270         466         828         330         2,8           WASHINGTON         1,598         832         1,353         595         4,3           WAYNE         796         439         663         374         2,2           WEBSTER         1,462         541         1,039         439         3,4		· ·	12,453			97,943
STODDARD         1,536         792         1,200         680         4,2           STONE         1,144         352         917         372         2,7           SULLIVAN         271         99         188         84         6           TANEY         2,488         983         2,061         960         6,4           TEXAS         1,154         555         952         450         3,1           VERNON         1,007         516         753         321         2,5           WARREN         1,270         466         828         330         2,8           WASHINGTON         1,598         832         1,353         595         4,3           WAYNE         796         439         663         374         2,2           WEBSTER         1,462         541         1,039         439         3,4		520				1,279
STONE         1,144         352         917         372         2,7           SULLIVAN         271         99         188         84         6           TANEY         2,488         983         2,061         960         6,4           TEXAS         1,154         555         952         450         3,1           VERNON         1,007         516         753         321         2,5           WARREN         1,270         466         828         330         2,8           WASHINGTON         1,598         832         1,353         595         4,3           WAYNE         796         439         663         374         2,2           WEBSTER         1,462         541         1,039         439         3,4	STODDARD					4,208
SULLIVAN         271         99         188         84         6           TANEY         2,488         983         2,061         960         6,4           TEXAS         1,154         555         952         450         3,1           VERNON         1,007         516         753         321         2,5           WARREN         1,270         466         828         330         2,8           WASHINGTON         1,598         832         1,353         595         4,3           WAYNE         796         439         663         374         2,2           WEBSTER         1,462         541         1,039         439         3,4		·		·		2,785
TANEY     2,488     983     2,061     960     6,4       TEXAS     1,154     555     952     450     3,1       VERNON     1,007     516     753     321     2,5       WARREN     1,270     466     828     330     2,8       WASHINGTON     1,598     832     1,353     595     4,3       WAYNE     796     439     663     374     2,2       WEBSTER     1,462     541     1,039     439     3,4		·				642
VERNON         1,007         516         753         321         2,5           WARREN         1,270         466         828         330         2,8           WASHINGTON         1,598         832         1,353         595         4,3           WAYNE         796         439         663         374         2,2           WEBSTER         1,462         541         1,039         439         3,4	TANEY					6,492
VERNON         1,007         516         753         321         2,5           WARREN         1,270         466         828         330         2,8           WASHINGTON         1,598         832         1,353         595         4,3           WAYNE         796         439         663         374         2,2           WEBSTER         1,462         541         1,039         439         3,4						3,111
WARREN     1,270     466     828     330     2,8       WASHINGTON     1,598     832     1,353     595     4,3       WAYNE     796     439     663     374     2,2       WEBSTER     1,462     541     1,039     439     3,4	VERNON	1,007	516	753	321	2,597
WASHINGTON     1,598     832     1,353     595     4,3       WAYNE     796     439     663     374     2,2       WEBSTER     1,462     541     1,039     439     3,4	WARREN	1,270	466	828	330	2,894
WEBSTER 1,462 541 1,039 439 3,4	WASHINGTON	1,598	832	1,353	595	4,378
	WAYNE				374	2,272
WORTH 52 24 44 40	WEBSTER	1,462	541	1,039	439	3,481
WOKIR    $ SZ $ $ ZI $ $ AI $ $ B $ $ B $	WORTH	52	21	41	19	133
WRIGHT 1,211 535 900 455 3,1	WRIGHT	1,211	535	900	455	3,101
NOT AVAILABLE 115 28 65 5 2	NOT AVAILABLE	115	28	65	5	213

This page is intentionally left blank.

### **MO HEALTHNET**

### TABLE 11 MO HEALTHNET ELIGIBILITY APRIL 2022

	ADD 2022	MAD 2022	FFD 2022	ADD 2024	CHANGE FROM	CHANGE FROM	CHANGE FROM
** APPLICATIONS	APR-2022	MAR-2022	FEB-2022	APR-2021	LAST MONTH	2 MONTHS AGO	LAST YEAR
			•				
MAGI	47.000	20.627	46.072	0.420	43.00/	6.604	442.40/
APPLICATIONS RECEIVED	17,993	20,637	16,873	8,430	-12.8%	6.6%	113.4%
APPLICATIONS APPROVED	11,077	12,211	9,036	2,794	-9.3%	22.6%	296.5%
APPLICATIONS REJECTED	2,698	2,455	2,809	3,157	9.9%	-4.0%	-14.5%
APPLICATIONS WITHDRAWN	6,010	11,854	5,583	2,284	-49.3%	7.6%	163.1%
APPLICATIONS PENDING	63,488	65,605	71,758	889	-3.2%	-11.5%	41.5%
AVERAGE DAYS TO PROCESS	101	83	81	6	21.3%	24.8%	671.7%
NON-MAGI							
APPLICATIONS RECEIVED	6,187	6,834	3,966	8,953	-9.5%	56.0%	-30.9%
APPLICATIONS APPROVED	2,401	2,338	1,370	3,509	2.7%	75.3%	-31.6%
APPLICATIONS REJECTED	4,299	3,310	2,682	5,188	29.9%	60.3%	-17.1%
APPLICATIONS PENDING	8,962	9,611	8,655	10,639	-6.8%	3.5%	-15.8%
AVERAGE DAYS TO PROCESS	111	108	93	37	2.5%	19.7%	202.5%
мнсс							
APPLICATIONS RECEIVED	67	60	60	50	11.7%	11.7%	34.0%
APPLICATIONS APPROVED	61	74	51	49	-17.6%	19.6%	24.5%
DEPT. OF MENTAL HEALTH	0	0	0	0	0.0%	0.0%	0.0%
JUVENILE COURT	23	14	21	18	64.3%	9.5%	27.8%
DIV. OF YOUTH SERVICES	38	60	30	31	-36.7%	26.7%	22.6%
VOLUNTARY PLACEMENTS	0	0	0	0	0.0%	0.0%	0.0%
APPLICATIONS REJECTED	5	2	0	5	150.0%	0.0%	0.0%
APPLICATIONS PENDING	3	2	16	2	50.0%	-81.3%	50.0%
** PERSONS ELIGIBLE/PAYMENTS							
MHK NON-CHIP POVERTY CHILDREN	343,952	340,067	336,242	335,706	1.1%	2.3%	2.5%
MHK CHIP NON-PREMIUM CHILDREN	478	603	618	758	-20.7%	-22.7%	-36.9%
MHK CHIP PREMIUM CHILDREN	28,882	31,723	31,837	33,105	-20.7 <i>%</i> -9.0%	-9.3%	-12.8%
MHF PARENTS/CARETAKERS	115,000	100,913	98,342	91,457	14.0%	16.9%	25.7%
MHF CHILDREN	215,864	220,294	208,505	190,634	-2.0%	3.5%	13.2%
TMH PARENTS/CARETAKERS	12	7	200,303	34	71.4%		-64.7%
TMH CHILDREN	174	138	50	43	26.1%	248.0%	304.7%
NALLY / NALLE / TRALL FARALLIES	240 447	242 (22	200 201	204.024	4 504	2.00/	0.004
MHK/MHF/TMH FAMILIES	318,417	313,622	306,394	294,924	1.5%		8.0%
MHK/MHF/TMH PARENTS/CARETAKERS	115,012	100,920	98,351	91,491	14.0%	16.9%	25.7%
MHK/MHF/TMH CHILDREN	589,350	592,825	577,252	560,246	-0.6%	2.1%	5.2%
NEWBORNS	91,850	82,290	83,655	60,569	11.6%	9.8%	51.6%
SHOW ME HEALTHY BABIES	5,041	5,092	4,790	6,692	-1.0%	5.2%	-24.7%
PE FOR KIDS	275	274	176	117	0.4%	56.3%	135.0%
MO HEALTHNET FOR PREGNANT WOMEN	73,200	72,068	69,534	55,594	1.6%	5.3%	31.7%
ADULT EXPANSION	172,110	85,442	72,344	0	101.4%	137.9%	0.0%

### TABLE 11 MO HEALTHNET ELIGIBILITY APRIL 2022

					CHANGE FROM	CHANGE FROM	CHANGE FROM
**	APR-2022	MAR-2022	FEB-2022	APR-2021	LAST MONTH	2 MONTHS AGO	LAST YEAR
** PERSONS ELIGIBLE/PAYMENTS							
EXTENDED WOMEN'S HEALTH	4,922	5,321	5,376	10,600	-7.5%		-53.6%
UNINSURED WOMEN'S HEALTH	9,244	10,274	10,842	38,284	-10.0%	-14.7%	-75.9%
ВССТ	2,286	2,299	2,300	2,247	-0.6%	-0.6%	1.7%
BCCT-PRESUMPTIVE ELIGIBILITY	37	39	38	52	-5.1%	-2.6%	-28.8%
200.1.1.200.11.1.1.2	5.			32	3.270	2.075	20.075
мнсс	1,443	1,413	1,385	1,193	2.1%	4.2%	21.0%
DEPT. OF MENTAL HEALTH	0	0	0	0	0.0%	0.0%	0.0%
JUVENILE COURT	176	168	176	268	4.8%	0.0%	-34.3%
DIV. OF YOUTH SERVICES	1,267	1,245	1,209	925	1.8%	4.8%	37.0%
VOLUNTARY PLACEMENTS	0	0	0	0	0.0%	0.0%	0.0%
SSI-SP	16	16	16	18	0.0%	0.0%	-11.1%
SSI-SP PAYMENTS	\$333	\$333	\$333	\$464	0.0%	0.0%	-28.2%
SP ONLY	5	5	5	5	0.0%	0.0%	0.0%
SP ONLY PAYMENTS	\$296	\$296	\$296	\$296	0.0%	0.0%	0.0%
BLIND PENSION	2,567	2,578	2,582	2,675	-0.4%	-0.6%	-4.0%
BLIND PENSION PAYMENTS	\$1,923,895	\$1,931,094	\$1,935,000	\$2,004,702	-0.4%	-0.6%	-4.0%
DEING I ENGIGINI ANNIENTS	ψ1,323,033	Ψ1,331,03 i	Ψ1,333,000	Ψ2,00 1,7 02	0.170	0.070	1.070
SUPPLEMENTAL AID TO THE BLIND	1,030	1,039	1,042	1,069	-0.9%	-1.2%	-3.6%
SUPPLEMENTAL AID TO THE BLIND PAYMENTS	\$642,943	\$644,706	\$646,107	\$650,729	-0.3%	-0.5%	-1.2%
SPENDDOWN	31,017	31,294	31,396	31,753	-0.9%	-1.2%	-2.3%
NON-SPENDDOWN	179,744	178,966	178,583	173,725	0.4%	0.7%	3.5%
TICKET TO WORK NON-PREMIUM	386	382	372	370	1.0%	3.8%	4.3%
TICKET TO WORK PREMIUM	1,782	1,804	1,821	1,895	-1.2%	-2.1%	-6.0%
AMARGING CARE	6 404	5 452	6 504	6.560	0.50/	0.20/	4.40/
NURSING CARE	6,494	6,462	6,504	6,568	0.5%	-0.2%	-1.1%
RCF-II RCF-I	4,755	4,735	4,771	4,754 1,682	0.4% 0.7%	-0.3% 0.4%	0.0%
SNF-ICF	1,613 126	1,602 125	1,607 126	132			-4.1% -4.5%
NURSING CARE PAYMENTS	\$1,949,767	\$1,936,853	\$1,951,461	\$1,960,749	0.8%		-4.5%
RCF-II	\$1,580,657	\$1,569,119	\$1,583,381	\$1,574,911	0.7%		0.4%
RCF-I	\$319,960	\$318,732	\$318,703	\$334,405	0.4%		-4.3%
SNF-ICF	\$49,150	\$49,002	\$49,377	\$51,433	0.4%		-4.4%
	Ç <del>4</del> 5,130	¥-J,002	<del>, 1</del> 2,377	<b>7</b> .7.∓33	0.576	-0.576	-4.4/0
QMB	13,376	13,391	13,348	13,228	-0.1%	0.2%	1.1%
SLMB	22,867	22,906	22,868	23,053	-0.2%	0.0%	-0.8%
VENDOR	34,438	34,675	35,008	35,122	-0.7%	-1.6%	-1.9%

### TABLE 12 MAGI APPLICATIONS HOW RECEIVED APRIL 2022

	FFM	ONLINE	PHONE	PAPER/FAX	TOTAL
STATEWIDE	3,405	9,607	1,594	3,387	17,993
ADAIR	14	31	10	20	75
ANDREW	6	12	3	2	23
ATCHISON	3	4	1	3	11
AUDRAIN	14	33	4	14	65
BARRY	11	47	9	30	97
BARTON	4	22	5	4	35
BATES	4	23	5	9	41
BENTON	13	33	1	8	55
BOLLINGER	4	6	1	14	25
BOONE	90	235	39	90	454
BUCHANAN	37	147	28	53	265
BUTLER	14	77	17	46	154
CALDWELL	5	16	2	10	33
CALLAWAY	12	37	12	25	86
CAMDEN	24	70	7	20	121
CAPE GIRARDEAU	42	75	19	62	198
CARROLL	5	11	5	2	23
CARTER	2	5	5	5	17
CASS	59	110	18	36	223
CEDAR	4	33	9	16	62
CHARITON	3	5	1	5	14
CHRISTIAN	54	132	12	33	231
CLARK	0	2	1	5	8
CLAY	128	327	53	58	566
CLINTON	12	13	1	6	32
COLE	36	85	11	30	162
COOPER	11	13	4	5	33
CRAWFORD	14	44	6	20	84
DADE	6	16	1	8	31
DALLAS	8	41	7	8	64
DAVIESS	4	10	2	6	22
DE KALB	5	9	1	9	24
DENT	8	25	8	29	70
DOUGLAS	11	18	10	9	48
DUNKLIN	18	54	23	28	123
FRANKLIN	53	196	22	27	298
GASCONADE	3	24	1	8	36
GENTRY	5	5	1	2	13
GREENE	173	614	64	115	966
GRUNDY	0	13	2	8	23
HARRISON	2	15	1	6	24
HENRY	10	42	8	14	74
HICKORY	7	19	3	7	36
HOLT	4	4	1	0	9
HOWARD	1	12	3	2	18
HOWELL	28	83	13	33	157
IRON	4	10	3	7	24
JACKSON	410	1,539	230	302	2,481
1	110				440
JASPER	68	200	39	103	410
JASPER JEFFERSON	68 107		39 38	103 55	448
	68 107 35	200		55 18	448 128
JEFFERSON JOHNSON KNOX	68 107 35 3	200 248 66 3	38 9 1	55 18 8	448 128 15
JEFFERSON JOHNSON	68 107 35	200 248 66	38 9 1 9	55 18	448 128
JEFFERSON JOHNSON KNOX	68 107 35 3	200 248 66 3	38 9 1 9 7	55 18 8	448 128 15 123
JEFFERSON JOHNSON KNOX LACLEDE	68 107 35 3 18	200 248 66 3 74	38 9 1 9	55 18 8 22	448 128 15 123
JEFFERSON JOHNSON KNOX LACLEDE LAFAYETTE LAWRENCE LEWIS	68 107 35 3 18 8 21	200 248 66 3 74 50	38 9 1 9 7	55 18 8 22 17	448 128 15 123 82 110
JEFFERSON JOHNSON KNOX LACLEDE LAFAYETTE LAWRENCE	68 107 35 3 18 8 21	200 248 66 3 74 50	38 9 1 9 7 6 3 11	55 18 8 22 17 24	448 128 15 123 82 110
JEFFERSON JOHNSON KNOX LACLEDE LAFAYETTE LAWRENCE LEWIS LINCOLN LINN	68 107 35 3 18 8 21 3 25	200 248 66 3 74 50 59	38 9 1 9 7 6 3 11	55 18 8 22 17 24 6 18	448 128 15 123 82 110 22 132
JEFFERSON JOHNSON KNOX LACLEDE LAFAYETTE LAWRENCE LEWIS LINCOLN LINN LIVINGSTON	68 107 35 3 18 8 21 3	200 248 66 3 74 50 59 10	38 9 1 9 7 6 3 11 2	55 18 8 22 17 24 6 18 8	448 128 15 123 82 110 22 132 35
JEFFERSON JOHNSON KNOX LACLEDE LAFAYETTE LAWRENCE LEWIS LINCOLN LINN	68 107 35 3 18 8 21 3 25	200 248 66 3 74 50 59 10 78	38 9 1 9 7 6 3 11	55 18 8 22 17 24 6 18	448 128 15 123 82 110 22 132

### TABLE 12 MAGI APPLICATIONS HOW RECEIVED APRIL 2022

MCDONALD		FFM	ONLINE	PHONE	PAPER/FAX	TOTAL
MCDONALD	MARIES	5	9	2	9	25
MERCER	MARION	18	40	5	23	86
MILLER	MCDONALD	9	41	9	16	75
MILLER	MERCER	0	4	1	3	8
MISSISSIPPI 10 21 7 16 MONITEAU 14 18 0 1 1 MONITEAU 14 18 0 11 MONITEAU 14 18 0 1 1 MONITEAU 15 1 1 4 MONITEAU 15 1 1 4 MONITEAU 15 1 1 4 MONITEAU 15 MORGAN 10 38 5 1 14 MONITEAU 15 1 1 1 1 1 1 1 1 1 1 1 1 1 1 1 1 1 1			39			80
MONTEQUE						54
MONTOGE   S   2						33
MONTGOMERY         6         18         2         5           MORGAN         10         38         5         14           NEW MADRID         13         31         2         20           NEWTON         28         82         18         44         1           NODAWAY         9         15         3         12         0           OREGON         6         19         3         12         0           OSAGE         1         3         2         2         2         0           OZARK         11         20         6         9         9         PERISCOT         22         35         6         21         1         PERISCOT         2         13         39         1         1         1         1         1         1 <td< td=""><td></td><td></td><td></td><td></td><td></td><td>12</td></td<>						12
MORGAN   10   38   5   14						31
NEW MADRID   13   31   2   20   20   NEWTON   28   82   18   44   1   1   1   1   1   2   2   20   NEWTON   28   82   18   44   1   1   1   1   2   2   2   2   2   2						67
NewTon   28						66
NODAWAY						172
OREGON         6         19         3         12           OSAGE         1         3         2         2           OZARK         11         20         6         9           PEMISCOT         22         35         6         21           PERRY         2         13         4         14           PERTIS         22         69         13         39         1           PHELPS         26         71         10         58         1           PIKE         6         20         4         11         PLATTE         52         108         13         21         1           POLK         14         42         3         21         1         1         1         1         1         PDLK         14         42         3         21         2						39
OSAGE         1         3         2         2           OZARK         11         20         6         9           PEMISCOT         22         35         6         21           PERRY         2         13         4         14           PETTIS         22         69         13         39         1           PHELPS         26         71         10         58         1           PIKE         6         20         4         11         1           PLATTE         52         108         13         21         1           POLK         14         42         3         21         1           PULASKI         22         76         18         26         1         1           PULASKI         14         42         3         21         1         1           PUTNAM         2         5         1         0         R         1         1         0         1         1         1         1         0         1         1         1         1         1         1         1         1         1         1         1         1         1						40
OZARK         11         20         6         9           PEMISCOT         22         35         6         21           PERRY         2         13         4         14           PETTIS         22         69         13         39         1           PHELPS         26         71         10         58         1           PIKE         6         20         4         111         1           PLATTE         52         108         13         21         1           POLK         14         42         3         21         1           POLK         14         42         3         21         1           PULASKI         22         76         18         26         1           PUTNAM         2         5         1         0         0           RALLS         6         10         3         4         4         4         4         1         1         0         1         1         1         1         1         1         1         1         1         1         1         1         1         1         1         1         1         <						
PEMISCOT         22         35         6         21           PERRY         2         13         4         14           PETTIS         22         69         13         39         1           PHELPS         26         71         10         58         1           PIKE         6         20         4         11         1           PLATTE         52         108         13         21         1           POLK         14         42         3         21         1           PUTNAM         2         5         1         0         0         1         3         1         1						8 46
PERRY						
PETTIS PHELPS 26 71 10 58 1 PHELPS 26 71 10 58 1 PIKE 6 20 4 111 PILATTE 52 108 13 21 1 POLK 14 22 76 18 26 71 10 70 PULSK 14 42 3 21 1 POLK 14 42 3 21 PULASKI 22 76 18 26 1 PUTNAM 2 5 10 RALLS 6 10 3 4 RANDOLPH 13 42 6 19 RAY 13 33 10 9 REYNOLDS 11 12 1 3 RIPLEY 6 24 3 REYNOLDS 11 12 1 3 RIPLEY 6 6 24 3 7 SALINE 7 48 5 16 SCHUYLER 0 6 0 0 2 SCOTLAND 2 3 1 4 4 5 SHANNON 5 17 2 7 SHELBY 4 7 2 9 ST CHARLES 204 275 49 60 55 ST CLAIR 4 15 3 3 3 10 3 10 5 ST FRANCOIS 28 104 27 43 27 5T LOUIS CUITY 208 784 132 363 1,4 ST LOUIS CUITY 208 784 132 163 16 STODDARD 10 11 11 12 18 6 STODDARD 10 11 11 11 11 11 11 11 11 11 11 11 11						84
PHELPS 26 71 10 58 11 PIKE 6 6 20 4 111 PLATTE 52 108 13 21 1 PULATRE 52 108 13 21 1 PULASKI 22 76 18 26 1 PUTNAM 2 5 5 1 0 0 0 0 0 0 0 0 0 0 0 0 0 0 0 0 0						33
PIKE         6         20         4         11           PLATTE         52         108         13         21         1           POLK         14         42         3         21         1           PULASKI         22         76         18         26         1           PUTNAM         2         5         1         0         1           RALIS         6         10         3         4         1           RANDOLPH         13         42         6         19         19         13         33         10         9         10         10         10         10         10         10         10         10         10         10         10         10         11         11         11         11         12         1         3         11         11         12         1         3         11         11         12         1         3         1         14         18         5         16         18         26         19         18         14         18         1         18         18         18         10         18         18         18         18         18         18						143
PLATTE						165
POLK         14         42         3         21           PULASKI         22         76         18         26         1           PUTNAM         2         5         1         0         RANDOLPH         13         42         6         19           RAY         13         33         10         9         REYNOLDS         11         12         1         3         7         7         7         148         5         16         16         16         16         16         16         17         2         3         7         7         148         5         16         16         16         16         17         2         7         11         1         4         12         14         11         1         2         1         14         12         19						41
PULASKI         22         76         18         26         1           PUTNAM         2         5         1         0         1           RALLS         6         10         3         4         1           RANDOLPH         13         42         6         19         19         19         19         19         10         13         11         11         11         11         11         11         11         11         11         11         12         11         11         12         11         12         12         12         12 <td< td=""><td></td><td></td><td></td><td></td><td></td><td>194</td></td<>						194
PUTNAM         2         5         1         0           RALLS         6         10         3         4           RANDOLPH         13         42         6         19           RAY         13         33         10         9           REYNOLDS         11         12         1         3           RIPLEY         6         24         3         7           SALINE         7         48         5         16           SCHUYLER         0         6         0         2           SCOTLAND         2         3         1         4           SCOTT         24         47         10         35         1           SHANNON         5         17         2         7           SHELBY         4         7         2         9           ST CLAIR         4         7         2         9           ST CLAIR         4         15         3         3           ST LOUIS CITY         208         784         132         363         1,4           ST LOUIS COUNTY         610         1,144         243         639         2,6 <t< td=""><td></td><td></td><td></td><td></td><td></td><td>80</td></t<>						80
RALLS         6         10         3         4           RANDOLPH         13         42         6         19           RAY         13         33         10         9           REYNOLDS         11         12         1         3           RIPLEY         6         24         3         7           SALINE         7         48         5         16           SCHUYLER         0         6         0         2           SCOTLAND         2         3         1         4           SCOTT         24         47         10         35         1           SHANNON         5         17         2         7         7           SHELBY         4         7         2         9         5           ST CHARLES         204         275         49         60         5           ST CLAIR         4         15         3         3         3           ST FRANCOIS         28         104         27         43         2           ST LOUIS CITY         208         784         132         363         1,4           ST LOUIS COUNTY         610						142
RANDOLPH 13 42 6 19 RAY 13 33 10 9 REYNOLDS 111 12 1 3 RIPLEY 6 24 3 7 SALINE 7 48 5 16 SCHUYLER 0 6 0 2 SCOTLAND 2 3 1 4 4 SCOTT 24 47 10 35 1 SHANNON 5 17 2 7 SHELBY 4 7 2 9 ST CHARLES 204 275 49 60 5 ST CLAIR 4 15 3 3 ST FRANCOIS 28 104 27 43 2 ST LOUIS COUNTY 610 1,144 243 639 2,6 ST GENEVIEVE 11 12 8 6 STODDARD 10 34 12 19 STONE 29 55 6 12 1 SULLIVAN 1 7 2 5 SULLIVAN 1 1 7 2 5 SULLIVAN 1 7 2 5 SULLIVAN 1 1 68 17 16 11 WASHINGTON 1 1 68 17 16 11 WASHINGTON 1 1 68 17 16 11 WASHINGTON 1 1 1 68 17 16 11 WASHINGTON 1 1 1 1 2 1 1 WRIGHT 7 3 2 4 1 18						8
RAY         13         33         10         9           REYNOLDS         11         12         1         3           RIPLEY         6         24         3         7           SALINE         7         48         5         16           SCHUYLER         0         6         0         2           SCOTLAND         2         3         1         4           SCOTT         24         47         10         35         1           SHANNON         5         17         2         7           SHELBY         4         7         2         9           ST CLAIR         4         7         2         9           ST CLAIR         4         15         3         3           ST FRANCOIS         28         104         27         43         2           ST LOUIS CITY         208         784         132         363         1,4           ST LOUIS COUNTY         610         1,144         243         639         2,6           STE GENEVIEVE         11         12         8         6           STONE         29         55         6         12						23
REYNOLDS 11 1 12 1 3 3 7 7 SALINE 6 24 3 7 7 SALINE 7 48 5 16 SCHUYLER 0 6 6 0 2 2 SCOTLAND 2 3 1 4 4 SCOTT 24 47 10 35 1 1 4 SCOTT 24 47 10 35 1 1 5 SALINE 7 7 5 48 7 10 35 1 1 5 SALINE 7 7 8 SHELBY 4 7 10 35 1 1 5 ST CHARLES 204 275 49 60 5 ST CLAIR 4 15 3 3 3 3 ST FRANCOIS 28 104 27 43 2 2 9 ST CLAIR 4 15 3 3 3 3 ST FRANCOIS 28 104 27 43 2 2 ST LOUIS CITY 208 784 132 363 1,4 ST LOUIS CITY 208 784 132 363 1,4 ST LOUIS COUNTY 610 1,144 243 639 2,6 ST GENEVIEVE 11 12 8 6 ST CODDARD 10 34 12 19 STONE 29 55 6 12 1 SULLIVAN 1 7 2 5 ST CLUIVAN 1 7 2 5 ST CLUIVAN 1 7 2 5 ST CLUIVAN 1 7 7 2 5 ST CLUIVAN 1 1 7 7 2 T ST CLUIVAN 1 1 7 7 2 5 ST CLUIVAN 1 1 1 1 1 1 1 1 1 1 1 1 1 1 1 1 1 1 1						80
RIPLEY         6         24         3         7           SALINE         7         48         5         16           SCHUYLER         0         6         0         2           SCOTLAND         2         3         1         4           SCOTT         24         47         10         35         1           SHANNON         5         17         2         7         7           SHELBY         4         7         2         9         9         5T         CHARLES         204         275         49         60         5         5T         CLAIR         4         15         3	RAY					65
SALINE         7         48         5         16           SCHUYLER         0         6         0         2           SCOTLAND         2         3         1         4           SCOTT         24         47         10         35         1           SHANNON         5         17         2         7         7           SHELBY         4         7         2         9         9         5         5         17         2         9         5         5         17         2         9         5         5         12         9         5         5         12         9         5         5         12         4         9         60         5         5         5         12         4         3         1         4         4         12         3         4         4 <t< td=""><td>REYNOLDS</td><td>11</td><td>12</td><td>1</td><td>3</td><td>27</td></t<>	REYNOLDS	11	12	1	3	27
SCHUYLER         0         6         0         2           SCOTLAND         2         3         1         4           SCOTT         24         47         10         35         1           SHANNON         5         17         2         7         7           SHELBY         4         7         2         9         7         2         9         5         5         17         2         9         5         5         17         2         9         5         6         0         5         5         17         2         9         5         6         0         5         5         12         9         5         6         0         5         5         12         12         1						40
SCOTLAND         2         3         1         4           SCOTT         24         47         10         35         1           SHANNON         5         17         2         7           SHELBY         4         7         2         9           ST CHARLES         204         275         49         60         5           ST CLAIR         4         15         3         3         3           ST FRANCOIS         28         104         27         43         2           ST LOUIS CITY         208         784         132         363         1,4           ST LOUIS COUNTY         610         1,144         243         639         2,6           STE GENEVIEVE         11         12         8         6         5           STODDARD         10         34         12         19         5           STONE         29         55         6         12         1           SULLIVAN         1         7         2         5         5           TANEY         48         184         25         23         2           VERNON         9         42	SALINE	7	48	5		76
SCOTT         24         47         10         35         1           SHANNON         5         17         2         7           SHELBY         4         7         2         9           ST CHARLES         204         275         49         60         5           ST CLAIR         4         15         3         3         3           ST FRANCOIS         28         104         27         43         2           ST LOUIS CITY         208         784         132         363         1,4           ST LOUIS COUNTY         610         1,144         243         639         2,6           STE GENEVIEVE         11         12         8         6         5           STODDARD         10         34         12         19         19         19           STONE         29         55         6         12         1         1         1         1         1         1         2         5         1         1         1         1         1         2         5         1         1         1         1         1         1         2         1         1         1         1<	SCHUYLER			_		8
SHANNON         5         17         2         7           SHELBY         4         7         2         9           ST CHARLES         204         275         49         60         5           ST CLAIR         4         15         3         3           ST FRANCOIS         28         104         27         43         2           ST LOUIS CITY         208         784         132         363         1,4           ST LOUIS COUNTY         610         1,144         243         639         2,6           STE GENEVIEVE         11         12         8         6           STODDARD         10         34         12         19           STONE         29         55         6         12         1           SULLIVAN         1         7         2         5           TANEY         48         184         25         23         2           TEXAS         7         45         3         16           VERNON         9         42         9         6           WARREN         17         44         5         8           WASHINGTON         11 <td>SCOTLAND</td> <td>2</td> <td>3</td> <td>1</td> <td>4</td> <td>10</td>	SCOTLAND	2	3	1	4	10
SHELBY         4         7         2         9           ST CHARLES         204         275         49         60         5           ST CLAIR         4         15         3         3           ST FRANCOIS         28         104         27         43         2           ST LOUIS CITY         208         784         132         363         1,4           ST LOUIS COUNTY         610         1,144         243         639         2,6           STE GENEVIEVE         11         12         8         6         6           STODDARD         10         34         12         19         19           STONE         29         55         6         12         1           SULLIVAN         1         7         2         5         1           SULLIVAN         1         7         2         5         1         1         1         1         1         1         1         1         1         2         5         1         2         1         1         1         1         1         1         1         1         1         1         1         2         2         3 <td>SCOTT</td> <td>24</td> <td>47</td> <td>10</td> <td>35</td> <td>116</td>	SCOTT	24	47	10	35	116
ST CHARLES         204         275         49         60         5           ST CLAIR         4         15         3         3           ST FRANCOIS         28         104         27         43         2           ST LOUIS CITY         208         784         132         363         1,4           ST LOUIS COUNTY         610         1,144         243         639         2,6           STE GENEVIEVE         11         12         8         6           STODDARD         10         34         12         19           STONE         29         55         6         12         1           SULLIVAN         1         7         2         5           TANEY         48         184         25         23         2           TEXAS         7         45         3         16           VERNON         9         42         9         6           WARREN         17         44         5         8           WASHINGTON         11         68         17         16         1           WAYNE         5         19         4         9           WEBSTER </td <td>SHANNON</td> <td>5</td> <td>17</td> <td>2</td> <td>7</td> <td>31</td>	SHANNON	5	17	2	7	31
ST CLAIR         4         15         3         3           ST FRANCOIS         28         104         27         43         2           ST LOUIS CITY         208         784         132         363         1,4           ST LOUIS COUNTY         610         1,144         243         639         2,6           STE GENEVIEVE         11         12         8         6           STODDARD         10         34         12         19           STONE         29         55         6         12         1           SULLIVAN         1         7         2         5           TANEY         48         184         25         23         2           TEXAS         7         45         3         16           VERNON         9         42         9         6           WARREN         17         44         5         8           WASHINGTON         11         68         17         16         1           WAYNE         5         19         4         9           WEBSTER         15         78         10         6         1           WORTH	SHELBY	4	7	2	9	22
ST FRANCOIS         28         104         27         43         2           ST LOUIS CITY         208         784         132         363         1,4           ST LOUIS COUNTY         610         1,144         243         639         2,6           STE GENEVIEVE         11         12         8         6           STODDARD         10         34         12         19           STONE         29         55         6         12         1           SULLIVAN         1         7         2         5           TANEY         48         184         25         23         2           TEXAS         7         45         3         16           VERNON         9         42         9         6           WARREN         17         44         5         8           WASHINGTON         11         68         17         16         1           WAYNE         5         19         4         9           WEBSTER         15         78         10         6         1           WORTH         1         1         2         1           WRIGHT	ST CHARLES	204	275	49	60	588
ST LOUIS CITY         208         784         132         363         1,4           ST LOUIS COUNTY         610         1,144         243         639         2,6           STE GENEVIEVE         11         12         8         6           STODDARD         10         34         12         19           STONE         29         55         6         12         1           SULLIVAN         1         7         2         5           TANEY         48         184         25         23         2           TEXAS         7         45         3         16           VERNON         9         42         9         6           WARREN         17         44         5         8           WASHINGTON         11         68         17         16         1           WAYNE         5         19         4         9           WEBSTER         15         78         10         6         1           WORTH         1         1         1         2         1           WRIGHT         7         32         4         18	ST CLAIR	4	15	3	3	25
ST LOUIS COUNTY         610         1,144         243         639         2,6           STE GENEVIEVE         11         12         8         6           STODDARD         10         34         12         19           STONE         29         55         6         12         1           SULLIVAN         1         7         2         5         5           TANEY         48         184         25         23         2           TEXAS         7         45         3         16         0           VERNON         9         42         9         6         0 <td< td=""><td>ST FRANCOIS</td><td>28</td><td>104</td><td>27</td><td>43</td><td>202</td></td<>	ST FRANCOIS	28	104	27	43	202
STE GENEVIEVE         11         12         8         6           STODDARD         10         34         12         19           STONE         29         55         6         12         1           SULLIVAN         1         7         2         5           TANEY         48         184         25         23         2           TEXAS         7         45         3         16           VERNON         9         42         9         6           WARREN         17         44         5         8           WASHINGTON         11         68         17         16         1           WAYNE         5         19         4         9           WEBSTER         15         78         10         6         1           WORTH         1         1         2         1           WRIGHT         7         32         4         18	ST LOUIS CITY	208	784	132	363	1,487
STODDARD         10         34         12         19           STONE         29         55         6         12         1           SULLIVAN         1         7         2         5           TANEY         48         184         25         23         2           TEXAS         7         45         3         16           VERNON         9         42         9         6           WARREN         17         44         5         8           WASHINGTON         11         68         17         16         1           WAYNE         5         19         4         9           WEBSTER         15         78         10         6         1           WORTH         1         1         2         1           WRIGHT         7         32         4         18	ST LOUIS COUNTY	610	1,144	243	639	2,636
STONE         29         55         6         12         1           SULLIVAN         1         7         2         5           TANEY         48         184         25         23         2           TEXAS         7         45         3         16           VERNON         9         42         9         6           WARREN         17         44         5         8           WASHINGTON         11         68         17         16         1           WAYNE         5         19         4         9           WEBSTER         15         78         10         6         1           WORTH         1         1         2         1           WRIGHT         7         32         4         18	STE GENEVIEVE	11	12	8	6	37
SULLIVAN         1         7         2         5           TANEY         48         184         25         23         2           TEXAS         7         45         3         16           VERNON         9         42         9         6           WARREN         17         44         5         8           WASHINGTON         11         68         17         16         1           WAYNE         5         19         4         9           WEBSTER         15         78         10         6         1           WORTH         1         1         2         1           WRIGHT         7         32         4         18	STODDARD	10	34	12	19	75
TANEY     48     184     25     23     2       TEXAS     7     45     3     16       VERNON     9     42     9     6       WARREN     17     44     5     8       WASHINGTON     11     68     17     16     1       WAYNE     5     19     4     9       WEBSTER     15     78     10     6     1       WORTH     1     1     2     1       WRIGHT     7     32     4     18	STONE	29	55	6	12	102
TEXAS         7         45         3         16           VERNON         9         42         9         6           WARREN         17         44         5         8           WASHINGTON         11         68         17         16         1           WAYNE         5         19         4         9           WEBSTER         15         78         10         6         1           WORTH         1         1         2         1           WRIGHT         7         32         4         18	SULLIVAN	1	7	2	5	15
VERNON         9         42         9         6           WARREN         17         44         5         8           WASHINGTON         11         68         17         16         1           WAYNE         5         19         4         9           WEBSTER         15         78         10         6         1           WORTH         1         1         2         1           WRIGHT         7         32         4         18	TANEY	48	184	25	23	280
VERNON         9         42         9         6           WARREN         17         44         5         8           WASHINGTON         11         68         17         16         1           WAYNE         5         19         4         9           WEBSTER         15         78         10         6         1           WORTH         1         1         2         1           WRIGHT         7         32         4         18	TEXAS	7	45	3	16	71
WARREN     17     44     5     8       WASHINGTON     11     68     17     16     1       WAYNE     5     19     4     9       WEBSTER     15     78     10     6     1       WORTH     1     1     2     1       WRIGHT     7     32     4     18						66
WASHINGTON     11     68     17     16     1       WAYNE     5     19     4     9       WEBSTER     15     78     10     6     1       WORTH     1     1     2     1       WRIGHT     7     32     4     18			44			74
WAYNE         5         19         4         9           WEBSTER         15         78         10         6         1           WORTH         1         1         2         1           WRIGHT         7         32         4         18						112
WEBSTER         15         78         10         6         1           WORTH         1         1         2         1           WRIGHT         7         32         4         18						37
WORTH         1         1         2         1           WRIGHT         7         32         4         18						109
WRIGHT 7 32 4 18						5
						61
NOT AVAILABLE 71 304 12 22 4	NOT AVAILABLE	71		12	22	409

### TABLE 13 MAGI APPLICATIONS APRIL 2022

STATEWIDE		DECEIVED	APPROVED	DEJECTED	DBOCESSED	WITHDRAWN
ADAIR ADAIR ADAIR ADAIR ADDEW ALL ATCHISON AITHUR ATCHISON AITHUR ATCHISON AITHUR ATCHISON AITHUR ALL ATCHISON AITHUR AITHUR AITHUR ALL ATCHISON AITHUR AITH	STATEMIDE	RECEIVED	_	REJECTED	PROCESSED	
ANDREW  23 15 4 19 12 ATCHISON  11 1 10 3 12 6 AUDRAIN  65 47 7 7 54 20 BARRY  97 54 8 62 32 BARRY  97 54 8 62 32 BARRY  98 52 12 5 66 111 BATES  41 25 3 28 111 BENTON  55 33 11 44 27 BOUINGER  25 15 6 21 14 BOONE  BUCHANAN  265 133 28 111 BUTLER  154 87 15 6 21 14 BOONE  BUCHANAN  265 133 28 161 BUCHANAN  266 2 10 72 39 CALDWELL  33 14 4 18 9 GALLAWAY  86 62 10 72 31 CAMDEN  27 31 CAMDEN  28 96 29 125 49 CARROLL  28 99 14 13 5 CARROLL  28 99 4 13 5 CARROLL  28 99 14 13 5 CARROLL  28 99 4 13 5 CARROLL  28 99 14 13 5 CARROLL  28 99 14 13 5 CARROLL  28 99 14 13 5 CARROLL  28 99 15 15 99 CEDAR  62 18 5 22 15 CHARITON  14 10 0 0 10 7 CHRISTIAN  291 143 40 183 366 CLARK  8 3 5 8 5 CLARY  566 326 106 432 188 CLARK  8 3 5 8 5 CLARY  566 326 106 432 188 CLARK  8 3 5 8 5 CLARY  566 326 106 432 188 CLARY  57 35 111 COLE  161 62 98 13 111 161 162 COPER  33 18 5 23 100 CRAWFORD  84 35 14 49 27  30 DALLAS  64 21 5 26 16  30 AUDININ  192 17 99 33  100  100 17 7 100 31 17 9 5 12 3  100  100 10 7 7 11 99 33  100 100 10 7 7 100 10 10 17 7 100 10 10 17 7 100 10 10 17 7 100 10 10 17 7 100 10 10 17 7 100 10 10 17 7 100 10 10 17 7 100 10 10 17 7 100 10 10 17 7 100 10 10 17 7 100 10 10 17 7 100 10 10 17 7 10 10 10 10 10 10 10 10 10 10 10 10 10 1	-	-	-	•		•
AICHISON ALDRAIN 65 47 7 54 20 BARRON 65 47 7 54 20 BARRON 85 21 5 26 11 BARTON 85 21 5 26 11 BENTON 85 33 11 44 27 BOOLINGER 25 15 6 21 144 BOONE 80CH 80CH 80CH 80CH 80CH 80CH 80CH 80CH						
AUDRAIN  AUDRAIN  BARRY  97  54  8 62  32  ABARTON  35  21  5 6 111  AUTRAIN  BATES  41  25  3 28  111  44  27  BOLLINGER  25  BUCHANAN  265  BUCHANAN  266  CALLAWAY  86  CC2  10  72  31  CAMDEN  CALLAWAY  86  CC2  10  72  31  CARBOLL  CARBOLL  23  94  413  55  CARROLL  23  94  413  55  CARROLL  23  94  413  55  CARROLL  23  94  412  55  CARROLL  23  95  41  17  11  CASS  223  116  34  150  389  CEDAR  662  100  77  11  11  CASS  223  116  34  150  389  CEDAR  662  100  101  76  CHARITION  14  100  010  77  CHRISTIAN  231  143  40  183  86  CLARK  81  31  53  54  CLARK  81  31  55  81  55  CLAY  566  326  106  432  118  CLARK  81  31  51  61  COLE  162  98  133  111  61  COLOPER  333  181  523  100  CRAWFORD  84  35  141  49  27  DAVIESS  222  111  41  151  61  60  COLOPER  33  BALLS  644  21  55  644  75  75  181  COLOPER  33  181  51  182  CRAWFORD  84  35  141  49  27  DAVIESS  222  111  41  151  61  COLOPER  33  31  31  75  51  CRAWFORD  84  35  51  54  54  34  34  35  54  44  47  75  56  37  57  57  57  57  57  57  57  57  57						
BARTY  BARTON  BOONE  BARTON  BOONE  BASE  BOONE  BASE  BOONE  BASE  BUCHANAN  BASE  BAS						
BARTON						
BATES						
BENTON 55 33 11 44 27 BOLLINGER 25 15 6 21 144 BOLLINGER 25 15 6 21 144 BOLLINGER 25 15 6 21 144 BOLLINGER 454 345 81 426 125 BUCHANAN 265 133 28 161 62 28 BUCHANAN 265 133 28 161 62 28 BUCHANAN 86 67 15 102 39 CALDWELL 33 14 4 4 18 99 CALLOWELL 33 14 4 1 18 99 CALLOWELL 33 10 6 43 CAPE GIRARDEAU 198 96 29 125 49 CARROLL 23 9 4 13 55 CARTER 17 13 4 17 11 3 1 7 11 5 10 0 89 CEDAR 62 116 34 150 0 89 CEDAR 62 118 5 23 116 34 150 88 CEDAR 62 118 5 23 155 CHARITON 14 10 0 0 10 77 CHRISTIAN 231 143 40 183 86 CLARK 8 3 3 5 8 5 CLAY 566 326 106 432 188 CLINTON 32 28 7 35 11 COLE 162 98 13 111 61 COOPER 33 18 5 23 111 61 COOPER 33 18 5 23 111 61 COOPER 33 18 5 23 110 CRAWFORD 84 35 14 49 27 DALLAS 64 21 5 26 99 DE KALB 24 10 3 13 7 5 12 37 DALLAS 64 21 1 5 26 99 DE KALB 24 10 3 13 7 5 12 37 DALLAS 64 21 1 4 15 99 DE KALB 24 10 3 3 13 17 DOUGLAS 48 24 10 3 13 7 5 12 3 10 DUNKIN 133 52 11 47 69 33 14 69 DUNKIN 133 52 11 7 6 9 33 DALLAS 64 21 5 6 9 9 DEKALB 24 10 3 13 7 6 9 33 DALLAS 64 21 1 2 36 19 DUNKIN 133 52 17 6 9 33 DALLAS 64 21 1 2 36 19 DUNKIN 133 52 17 6 9 33 DALLAS 64 21 1 3 6 19 DUNKIN 133 52 17 6 9 33 DALLAS 64 21 1 3 6 19 DUNKIN 133 52 17 6 9 33 DALLAS 64 21 1 2 36 19 DUNKIN 133 52 17 6 9 33 DALLAS 64 21 1 2 36 19 DUNKIN 133 52 17 6 9 33 DALLAS 64 21 1 2 36 19 DUNKIN 133 52 17 6 9 33 DALLAS 64 21 1 2 36 19 DUNKIN 133 52 17 6 9 33 DALLAS 65 11 7 6 9 33 DALLAS 65 12 1 12 33 4 4 1 1 7 5 5 1 1 1 1 1 1 1 1 1 1 1 1 1 1 1						
BOLINGER  SOONE  454  345  BUCHANAN  265  133  28  161  62  BUCHANAN  265  133  28  161  62  BUTLER  154  87  15  102  39  CALDWELL  33  144  418  99  CALLWAY  86  66  62  10  72  31  CAMBEN  CALLWAY  86  66  62  10  72  31  CARTER  17  183  29  41  13  55  CARF GIRARDEAU  128  39  41  117  133  41  71  113  41  71  113  41  71  113  41  71  113  41  71  113  41  170  171  183  41  170  171  183  41  170  171  183  41  170  171  183  41  170  183  55  CARTER  171  133  41  170  171  133  41  170  171  171  173  40  170  170  170  170  170  170  170						
BOONE						
BUCHANAN    265	BOLLINGER		15	6	21	
BUTIER					426	
CALDWELL 33 14 4 18 9 9 1 1 18 9 9 1 1 1 18 19 1 1 1 18 19 1 1 18 19 1 1 18 19 1 1 18 19 1 1 18 19 1 1 18 19 1 1 18 19 1 1 18 19 1 1 18 19 1 1 18 19 1 1 1 1	BUCHANAN	265	133	28	161	62
CALLAWAY	BUTLER	154	87	15	102	39
CAMDEN  CAPE GIRARDEAU  198  96  29  115  43  CAPE GIRARDEAU  1198  96  29  115  43  55  CARROLL  23  9  4  13  5  CARROLL  CARROLL  23  9  4  13  5  CARROLL  CARROLL  CARROLL  23  9  4  13  5  CARROLL  CARROLL  CARROLL  CARROLL  23  116  34  177  111  CASS  CEDAR  62  118  5  23  116  CHARITON  14  10  0  10  0  10  7  CHARITIAN  231  143  40  1183  86  CLARK  8  3  5  8  5  CLARK  8  3  5  8  5  CLAY  566  326  106  432  118  6  CLAY  566  326  106  432  118  6  CLAY  566  326  106  432  118  6  CLOPE  162  98  13  111  61  COOPER  33  18  5  23  110  CRAWFORD  84  35  14  49  27  DADE  31  31  7  5  12  30  DALLAS  644  21  55  22  11  41  15  99  DAVIESS  22  11  41  41  54  56  69  33  FRANKLIN  1298  120  68  130  141  151  99  DE KALB  24  10  33  31  37  5  48  34  34  34  35  FRANKLIN  1298  120  68  69  130  141  151  99  DENT  70  43  55  48  34  34  34  DOUGLAS  48  24  12  36  19  DUNKLIN  113  66  117  75  5  GREENE  966  560  122  682  306  GRAUROY  23  17  49  31  40  32  33  44  47  48  34  49  40  35  40  40  40  40  40  40  40  40  40  4	CALDWELL	33	14	4	18	9
CAPE GIRARDEAU 198 96 29 125 49  CARROLL 23 9 4 13 55  CARTER 177 13 4 177 11  CASS 223 116 34 150 89  CEDAR 62 18 5 23 155  CEDAR 62 18 5 23 155  CEDAR 62 18 5 23 155  CHARITON 14 10 0 10 77  CHRISTIAN 231 143 40 183 86  CLARK 8 8 3 5 5 8 5 5  CLAY 566 326 106 432 188  CLINTON 32 28 7 35 111 151  COJE 162 98 13 111 61  COOPER 33 18 5 23 101 161  COOPER 33 18 5 23 100  CRAWFORD 84 35 14 49 27  DADE 31 7 5 5 12 3  DALLAS 64 21 5 5 26 99  DAVIESS 22 11 4 15 5 26 99  DAVIESS 22 11 4 15 5 6 99  DAVIESS 22 11 4 15 9 6 99  DAVIESS 22 11 4 15 9 6 99  DEK KALB 24 10 3 13 7 7 5 12 36 199  DENT 70 43 5 48 34 34  DOUGLAS 48 24 10 3 13 7 7 5 12 36 199  DINKLIN 123 52 77 6 9 33  FRANKLIN 298 126 38 164 82  GASCONADE 36 21 12 2 36 194  GREENE 966 560 122 662 366  GRUNDY 23 17 2 19 7 7 5 14 34 4 15 15 16 16 16 16 16 16 16 16 16 16 16 16 16	CALLAWAY	86	62	10	72	31
CARROLL  23 9 4 13 5  CARTER  17 13 4 17 11  18 4 17 11  19 34 150  89  CEDAR  62 18 5 23 15  CHARITON  14 10 0 10 70  10 77  CHARISTIAN  231 143 40 183 86  CLARK 8 8 3 5 8 5 5  CLAY 566 326 106 432 188  CLAY 566 326 106 432 111 61  COLE 162 98 13 111 61  COOPER 33 18 5 23 10  CRAWFORD 84 35 14 49 27  DADE 31 7 5 12 3  DALLAS 64 21 5 26 99  DALLAS 64 21 5 26 99  DE KALB 24 10 3 13 7 5 12 9  DE KALB 24 10 3 13 7 7  DENT 70 43 5 48 34  DUNKIN 123 52 17 69 33  FRANKLIN 124 15 5 66  GRUNDY 23 17 2 19 7  HARRISON 24 9 5 14 3 3 4  GENTRY 13 6 1 7 7 5 14 3 3  GENTRY 13 6 1 7 7 5 14 3  GENTRY 13 6 1 7 7 5 14 3  GENTRY 13 6 1 7 7 5 14 3  CHARTON 24 9 5 14 3 3  HENRY 14 46 7 5 3 32  HICKORY 36 17 3 20 2 2  HOLT 9 7 7 5 14 3 3  JACKSON 24 9 5 14 3 3  JACKSON 14 15 8 9 38 127 51  RONN 24 14 1 15 13 13  JACKSON 128 57 122 79 28  KNOX 15 8 0 18 1 11  LACLEDE 123 49 14 63 40 22  LAWRENCE 110 66 19 85 27  LINN 135 18 4 22 144  LINN 135 18 4 22 144  LINN 135 18 4 4 22 144  LINN 135 18 18 4 22 144  LINN 130 122 3 3 25 11	CAMDEN	121	83	23	106	43
CARTER 17 13 4 17 11 13	CAPE GIRARDEAU	198	96	29	125	49
CASS   223	CARROLL	23	9	4	13	5
CEDAR         62         18         5         23         15           CHARITON         14         10         0         10         7           CHRISTIAN         231         143         40         183         86           CLARK         8         3         5         8         5           CLAY         566         326         106         432         188           CLAY         566         326         106         432         188           CLAY         566         326         106         432         188           CLOTE         162         98         13         111         61           COOPER         33         18         5         23         10           COOPER         31         7         5         12         3         10           CRAWFORD         84         35         14         49         27           DAVIESS         5         12         3         10         3         13         7         9         9           EK ALB         24         10         3         13         7         7         9         33         13         7	CARTER	17	13	4	17	11
CHARITON         14         10         0         10         7           CHRISTIAN         231         143         40         183         86           CLARY         566         326         106         432         188           CLAY         566         326         106         432         188           CLINTON         32         28         7         35         11           COLE         162         98         13         111         61           COOPER         33         18         5         23         10           CRAWFORD         84         35         14         49         27           DADE         31         7         5         12         3           DAVIESS         22         11         4         15         9           DEK KALB         24         10         3         13         7           DENT         70         43         5         48         34           DOUGLAS         48         24         12         36         19           DUNKLIN         123         52         17         69         33           FRANKLIN	CASS	223	116	34	150	89
CHARITON         14         10         0         10         7           CHRISTIAN         231         143         40         183         86           CLARY         566         326         106         432         188           CLAY         566         326         106         432         188           CLINTON         32         28         7         35         11           COLE         162         98         13         111         61           COOPER         33         18         5         23         10           CRAWFORD         84         35         14         49         27           DADE         31         7         5         12         3           DAVIESS         22         11         4         15         9           DEK KALB         24         10         3         13         7           DENT         70         43         5         48         34           DOUGLAS         48         24         12         36         19           DUNKLIN         123         52         17         69         33           FRANKLIN	CEDAR	62	18	5	23	15
CLARK         8         3         5         8         5           CLAY         566         326         106         432         188           CLINTON         32         28         7         35         111           COLE         162         98         13         111         61           COOPER         33         18         5         23         10           CRAWFORD         84         35         14         49         27           DADE         31         7         5         12         3           DADE         31         7         5         12         3           DAVIESS         22         11         4         15         9           DENT         70         43         5         48         34           DOUNKLIN         123         52         17         69         33           FRANKLIN         298         126         38         164         82           GASCONADE         36         21         12         33         4           GERITRY         13         6         1         7         5           GREENE         966 </td <td>CHARITON</td> <td>14</td> <td>10</td> <td>0</td> <td>10</td> <td>7</td>	CHARITON	14	10	0	10	7
CLARK         8         3         5         8         5           CLAY         566         326         106         432         188           CLINTON         32         28         7         35         111           COLE         162         98         13         111         61           COOPER         33         18         5         23         10           CRAWFORD         84         35         14         49         27           DADE         31         7         5         12         3           DADE         31         7         5         12         3           DAVIESS         22         11         4         15         9           DENT         70         43         5         48         34           DOUNKLIN         123         52         17         69         33           FRANKLIN         298         126         38         164         82           GASCONADE         36         21         12         33         4           GERITRY         13         6         1         7         5           GREENE         966 </td <td>CHRISTIAN</td> <td>231</td> <td>143</td> <td>40</td> <td>183</td> <td>86</td>	CHRISTIAN	231	143	40	183	86
CLAY         566         326         106         432         188           CLINTON         32         28         7         35         11           COUE         162         98         13         111         61           COOPER         33         18         5         23         10           CRAWFORD         84         35         14         49         27           DADE         31         7         5         12         3           DALLAS         64         21         5         26         9           DAVIESS         22         11         4         15         9           DE KALB         24         10         3         13         7           DENT         70         43         5         48         34           DOUGLAS         48         24         12         36         19           DUNKLIN         123         52         17         69         33           FRANKLIN         298         126         38         164         82           GASCONADE         36         21         12         33         4           GENTRY						
CLINTON         32         28         7         35         11           COLE         162         98         13         111         61           COOPER         33         18         5         23         10           CRAWFORD         84         35         14         49         27           DADE         31         7         5         12         3           DALLAS         64         21         5         26         99           DEWYESS         22         11         4         15         99           DE KALB         24         10         3         13         7           DENT         70         43         5         48         34           DOUGLAS         48         24         12         36         19           DUNKLIN         123         52         17         69         33           FRANKLIN         298         126         38         164         82           GASCONADE         36         21         12         33         4           GENTRY         13         6         1         7         5           GREENE						
COLE         162         98         13         111         61           COOPER         33         18         5         23         10           CRAWFORD         84         35         14         49         27           DADE         31         7         5         12         3           DALIAS         64         21         5         26         99           DAVIESS         22         111         4         15         99           DAVIESS         22         111         4         15         99           DENT         70         43         5         48         34           DOUGLAS         48         24         12         36         19           DUNKIN         123         52         17         69         33           FRANKLIN         298         126         38         164         88           GASCONADE         36         21         12         33         4           GENTRY         13         6         1         7         5           GREENE         966         560         122         682         36           GRUTY						
COOPER         33         18         5         23         10           CRAWFORD         84         35         14         49         27           DADE         31         7         5         12         3           DALLAS         64         21         5         26         9           DAVIESS         22         11         4         15         9           DE KAIB         24         10         3         13         7           DENT         70         43         5         48         34           DOUGLAS         48         24         12         36         19           DUNKLIN         123         52         17         69         33           FRANKLIN         298         126         38         164         82           GASCONADE         36         21         12         33         4           GERENE         966         560         122         682         36           GRUNDY         23         17         2         19         7           HARRISON         24         9         5         14         3         32           H						
CRAWFORD         84         35         14         49         27           DADE         31         7         5         12         3           DALLAS         64         21         5         26         9           DAVIESS         22         111         4         15         9           DE KALB         24         10         3         13         7           DENT         70         43         5         48         34           DUNKLIN         123         52         17         69         33           FRANKLIN         298         126         38         164         82           GASCONADE         36         21         12         33         4           GENTRY         13         6         1         7         5           GREENE         966         560         122         682         306           GRUNDY         23         17         2         19         7           HARRISON         24         9         5         14         3           HENRY         74         46         7         53         32           HOUT         9 </td <td></td> <td></td> <td></td> <td></td> <td></td> <td></td>						
DADE         31         7         5         12         3           DALIAS         64         21         5         26         9           DAVIESS         22         111         4         15         9           DE KALB         24         100         3         13         7           DENT         70         43         5         48         34           DOUGLAS         48         24         12         36         19           DUNKLIN         113         52         17         69         33           FRANKLIN         298         126         38         164         82           GASCONADE         36         21         12         33         4           GENTRY         13         6         1         7         5           GREENE         966         560         122         682         306           GRUNDY         23         17         2         19         7           HARRISON         24         9         5         14         3           HICKORY         36         17         3         20         2           HOLT         9<			_		-	
DALIAS         64         21         5         26         9           DAVIESS         22         11         4         15         9           DE KALB         24         10         3         13         7           DENT         70         43         5         48         34           DOUGLAS         48         24         12         36         19           DUNKIIN         123         52         17         69         33           FRANKLIN         298         126         38         164         82           GASCONADE         36         21         12         33         4           GENTRY         13         6         1         7         5           GREENE         966         560         122         682         306           GRUNDY         23         17         2         19         7           HARRISON         24         9         5         14         3           HENRY         74         46         7         53         32           HICKORY         36         17         3         20         2           HOUT         9		_				
DAVIESS         22         11         4         15         9           DE KALB         24         10         3         13         7           DENT         70         43         5         48         34           DOUGLAS         48         24         12         36         19           DUNKLIN         123         52         17         69         33           FRANKLIN         298         126         38         164         82           GASCONADE         36         21         12         33         4           GENTRY         13         6         1         7         5           GREENE         966         560         122         682         306           GRUNDY         23         17         2         19         7           HARRISON         24         9         5         14         3           HENRY         74         46         7         53         32           HICKORY         36         17         3         20         2           HOWARD         18         10         2         12         6           HOWELL <td< td=""><td></td><td></td><td></td><td></td><td></td><td></td></td<>						
DE KALB         24         10         3         13         7           DENT         70         43         5         48         34           DOUGLAS         48         24         12         36         19           DUNKLIN         123         52         17         69         33           FRANKLIN         298         126         38         164         82           GASCONADE         36         21         12         33         4           GENTRY         13         6         1         7         5           GREENE         966         560         122         682         306           GRUNDY         23         17         2         19         7           HARRISON         24         9         5         14         3           HENRY         74         46         7         53         32           HICKORY         36         17         3         20         2           HOWELL         157         89         38         127         51           IRON         24         14         1         15         13           JASPER         <						
DENT         70         43         5         48         34           DOUGLAS         48         24         12         36         19           DUNKIN         123         52         17         69         33           FRANKLIN         298         126         38         164         82           GASCONADE         36         21         12         33         4           GENTRY         13         6         1         7         5           GREENE         966         560         122         682         306           GRUNDY         23         17         2         19         7           HERRY         74         46         7         53         33           HENRY         74         46         7         53         32           HICKORY         36         17         3         20         2           HOUT         9         7         2         9         0           HOWELL         157         89         38         127         51           IRON         24         14         1         15         13           JACKSON         2,48						
DOUGLAS         48         24         12         36         19           DUNKLIN         123         52         17         69         33           FRANKLIN         298         126         38         164         82           GASCONADE         36         21         12         33         4           GENTRY         13         6         11         7         5           GREENE         966         560         122         682         306           GRUNDY         23         17         2         19         7           HARRISON         24         9         5         14         3           HENRY         74         46         7         53         32           HICKORY         36         17         3         20         2           HOUT         9         7         2         9         0           HOWARD         18         10         2         12         6           HOWELL         157         89         38         127         51           IRON         2,481         1,611         355         1,966         853           JASPER						
DUNKLIN         123         52         17         69         33           FRANKLIN         298         126         38         164         82           GASCONADE         36         21         12         33         4           GENTRY         13         6         1         7         5           GREENE         966         560         122         682         306           GRUNDY         23         17         2         19         7           HARRISON         24         9         5         14         3           HENRY         74         46         7         53         32           HICKORY         36         17         3         20         2           HOUT         9         7         2         9         0           HOWARD         18         10         2         12         6           HOWELL         157         89         38         127         51           IRON         24         14         1         15         13           JACKSON         2,481         1,611         355         1,966         853           JASPER						
FRANKLIN         298         126         38         164         82           GASCONADE         36         21         12         33         4           GENTRY         13         6         1         7         5           GREENE         966         560         122         682         306           GRUNDY         23         17         2         19         7           HARRISON         24         9         5         14         3           HENRY         74         46         7         53         32           HICKORY         36         17         3         20         2           HOLT         9         7         2         9         0           HOWARD         18         10         2         12         6           HOWELL         157         89         38         127         51           IRON         24         14         1         15         13           JACKSON         2,481         1,611         355         1,966         853           JASPER         410         184         52         236         120           JEFFERSON <td></td> <td>_</td> <td></td> <td></td> <td></td> <td></td>		_				
GASCONADE 36 21 12 33 44 GENTRY 13 6 1 7 7 55 GREENE 966 560 122 682 306 GRUNDY 23 17 2 19 7 HARRISON 24 9 5 14 3 HENRY 74 46 7 53 32 HICKORY 36 17 3 20 9 0 HOWARD 18 10 2 12 68 HOWELL 157 89 38 127 51 IRON 24 14 14 1 15 13 JACKSON 2,481 1,611 355 1,966 853 JASPER 410 184 52 236 120 JEFFERSON 448 337 93 430 234 JOHNSON 128 57 22 79 28 KNOX 15 8 0 8 0 8 11 LACLEDE 123 49 14 63 40 LAFAYETTE 82 51 19 70 21 LAWRINGE 132 75 14 89 57 LEWIS 22 14 6 20 77 LINCOLN 132 75 14 89 57 LINCOLN 132 75 14 89 70 21 LINCOLN 132 75 14 6 20 77 LINCOLN 132 75 14 89 70 21 LINCOLN 132 75 14 89 70 21 LINNON 35 18 4 6 20 77 LININGSTON 52 20 8 28 28 23 MACON 55 20 20 8 28 28 23						
GENTRY         13         6         1         7         5           GREENE         966         560         122         682         306           GRUNDY         23         17         2         19         7           HARRISON         24         9         5         14         3           HENRY         74         46         7         53         32           HICKORY         36         17         3         20         2           HOLT         9         7         2         9         0           HOWARD         18         10         2         12         6           HOWELL         157         89         38         127         51           IRON         24         14         1         15         13           JACKSON         2,481         1,611         355         1,966         853           JASPER         410         184         52         236         120           JEFFERSON         448         337         93         430         234           JOHNSON         128         57         22         79         28           KNOX						
GREENE         966         560         122         682         306           GRUNDY         23         17         2         19         7           HARRISON         24         9         5         14         3           HENRY         74         46         7         53         32           HICKORY         36         17         3         20         2           HOLT         9         7         2         9         0           HOWARD         18         10         2         12         6           HOWELL         157         89         38         127         51           IRON         24         14         1         15         13           JACKSON         2,481         1,611         355         1,966         853           JASPER         410         184         52         236         120           JEFFERSON         448         337         93         430         234           JOHNSON         128         57         22         79         28           KNOX         15         8         0         8         1           LACLEDE						
GRUNDY         23         17         2         19         7           HARRISON         24         9         5         14         3           HENRY         74         46         7         53         32           HICKORY         36         17         3         20         2           HOLT         9         7         2         9         0           HOWARD         18         10         2         12         6           HOWELL         157         89         38         127         51           IRON         24         14         1         15         13           JACKSON         2,481         1,611         355         1,966         853           JASPER         410         184         52         236         120           JEFFRSON         448         337         93         430         234           JOHNSON         128         57         22         79         28           KNOX         15         8         0         8         1           LACLEDE         123         49         14         63         40           LAFAYETTE						
HARRISON         24         9         5         14         3           HENRY         74         46         7         53         32           HICKORY         36         17         3         20         2           HOLT         9         7         2         9         0           HOWARD         18         10         2         12         6           HOWELL         157         89         38         127         51           IRON         24         14         1         15         13           JACKSON         2,481         1,611         355         1,966         853           JASPER         410         184         52         236         120           JEFFERSON         448         337         93         430         234           JOHNSON         128         57         22         79         28           KNOX         15         8         0         8         1           LACLEDE         123         49         14         63         40           LAFAYETTE         82         51         19         70         21           LEWIS						
HENRY         74         46         7         53         32           HICKORY         36         17         3         20         2           HOLT         9         7         2         9         0           HOWARD         18         10         2         12         6           HOWELL         157         89         38         127         51           IRON         24         14         1         15         13           JACKSON         2,481         1,611         355         1,966         853           JASPER         410         184         52         236         120           JEFFERSON         448         337         93         430         234           JOHNSON         128         57         22         79         28           KNOX         15         8         0         8         1           LACLEDE         123         49         14         63         40           LAFAYETTE         82         51         19         70         21           LAWRENCE         110         66         19         85         27           LINOLIN						
HICKORY         36         17         3         20         2           HOLT         9         7         2         9         0           HOWARD         18         10         2         12         6           HOWELL         157         89         38         127         51           IRON         24         14         1         15         13           JACKSON         2,481         1,611         355         1,966         853           JASPER         410         184         52         236         120           JEFFERSON         448         337         93         430         234           JOHNSON         128         57         22         79         28           KNOX         15         8         0         8         1           LACLEDE         123         49         14         63         40           LAFAYETTE         82         51         19         70         21           LAWRENCE         110         66         19         85         27           LINOLN         132         75         14         89         57           LINN						
HOLT         9         7         2         9         0           HOWARD         18         10         2         12         6           HOWELL         157         89         38         127         51           IRON         24         14         1         15         13           JACKSON         2,481         1,611         355         1,966         853           JASPER         410         184         52         236         120           JEFFERSON         448         337         93         430         234           JOHNSON         128         57         22         79         28           KNOX         15         8         0         8         1           LACLEDE         123         49         14         63         40           LAFAYETTE         82         51         19         70         21           LAWRENCE         110         66         19         85         27           LINOLN         132         75         14         89         57           LINN         35         18         4         22         14           LIVING						
HOWARD         18         10         2         12         6           HOWELL         157         89         38         127         51           IRON         24         14         1         15         13           JACKSON         2,481         1,611         355         1,966         853           JASPER         410         184         52         236         120           JEFFERSON         448         337         93         430         234           JOHNSON         128         57         22         79         28           KNOX         15         8         0         8         1           LACLEDE         123         49         14         63         40           LAFAYETTE         82         51         19         70         21           LAWRENCE         110         66         19         85         27           LEWIS         22         14         6         20         7           LINCOLN         132         75         14         89         57           LINN         35         18         4         22         14           L						
HOWELL         157         89         38         127         51           IRON         24         14         1         15         13           JACKSON         2,481         1,611         355         1,966         853           JASPER         410         184         52         236         120           JEFFERSON         448         337         93         430         234           JOHNSON         128         57         22         79         28           KNOX         15         8         0         8         1           LACLEDE         123         49         14         63         40           LAFAYETTE         82         51         19         70         21           LAWRENCE         110         66         19         85         27           LEWIS         22         14         6         20         7           LINCOLN         132         75         14         89         57           LINN         35         18         4         22         14           LIVINGSTON         52         20         8         28         23						
IRON         24         14         1         15         13           JACKSON         2,481         1,611         355         1,966         853           JASPER         410         184         52         236         120           JEFFERSON         448         337         93         430         234           JOHNSON         128         57         22         79         28           KNOX         15         8         0         8         1           LACLEDE         123         49         14         63         40           LAFAYETTE         82         51         19         70         21           LAWRENCE         110         66         19         85         27           LEWIS         22         14         6         20         7           LINCOLN         132         75         14         89         57           LINN         35         18         4         22         14           LIVINGSTON         52         20         8         28         23           MACON         31         22         3         25         11						
JACKSON         2,481         1,611         355         1,966         853           JASPER         410         184         52         236         120           JEFFERSON         448         337         93         430         234           JOHNSON         128         57         22         79         28           KNOX         15         8         0         8         1           LACLEDE         123         49         14         63         40           LAFAYETTE         82         51         19         70         21           LAWRENCE         110         66         19         85         27           LEWIS         22         14         6         20         7           LINCOLN         132         75         14         89         57           LINN         35         18         4         22         14           LIVINGSTON         52         20         8         28         28           MACON         31         22         3         25         11						
JASPER         410         184         52         236         120           JEFFERSON         448         337         93         430         234           JOHNSON         128         57         22         79         28           KNOX         15         8         0         8         1           LACLEDE         123         49         14         63         40           LAFAYETTE         82         51         19         70         21           LAWRENCE         110         66         19         85         27           LEWIS         22         14         6         20         7           LINCOLN         132         75         14         89         57           LINN         35         18         4         22         14           LIVINGSTON         52         20         8         28         28           MACON         31         22         3         25         11	IRON	24	14	1	15	13
JEFFERSON         448         337         93         430         234           JOHNSON         128         57         22         79         28           KNOX         15         8         0         8         1           LACLEDE         123         49         14         63         40           LAFAYETTE         82         51         19         70         21           LAWRENCE         110         66         19         85         27           LEWIS         22         14         6         20         7           LINCOLN         132         75         14         89         57           LINN         35         18         4         22         14           LIVINGSTON         52         20         8         28         23           MACON         31         22         3         25         11	JACKSON	2,481	1,611	355	1,966	853
JOHNSON         128         57         22         79         28           KNOX         15         8         0         8         1           LACLEDE         123         49         14         63         40           LAFAYETTE         82         51         19         70         21           LAWRENCE         110         66         19         85         27           LEWIS         22         14         6         20         7           LINCOLN         132         75         14         89         57           LINN         35         18         4         22         14           LIVINGSTON         52         20         8         28         23           MACON         31         22         3         25         11	JASPER	410	184	52	236	120
KNOX         15         8         0         8         1           LACLEDE         123         49         14         63         40           LAFAYETTE         82         51         19         70         21           LAWRENCE         110         66         19         85         27           LEWIS         22         14         6         20         7           LINCOLN         132         75         14         89         57           LINN         35         18         4         22         14           LIVINGSTON         52         20         8         28         23           MACON         31         22         3         25         11	JEFFERSON	448	337	93	430	234
LACLEDE       123       49       14       63       40         LAFAYETTE       82       51       19       70       21         LAWRENCE       110       66       19       85       27         LEWIS       22       14       6       20       7         LINCOLN       132       75       14       89       57         LINN       35       18       4       22       14         LIVINGSTON       52       20       8       28       23         MACON       31       22       3       25       11	JOHNSON	128	57	22	79	28
LAFAYETTE         82         51         19         70         21           LAWRENCE         110         66         19         85         27           LEWIS         22         14         6         20         7           LINCOLN         132         75         14         89         57           LINN         35         18         4         22         14           LIVINGSTON         52         20         8         28         23           MACON         31         22         3         25         11	KNOX	15	8	0	8	1
LAWRENCE       110       66       19       85       27         LEWIS       22       14       6       20       7         LINCOLN       132       75       14       89       57         LINN       35       18       4       22       14         LIVINGSTON       52       20       8       28       23         MACON       31       22       3       25       11	LACLEDE	123	49	14	63	40
LAWRENCE       110       66       19       85       27         LEWIS       22       14       6       20       7         LINCOLN       132       75       14       89       57         LINN       35       18       4       22       14         LIVINGSTON       52       20       8       28       23         MACON       31       22       3       25       11	LAFAYETTE	82	51	19	70	21
LEWIS     22     14     6     20     7       LINCOLN     132     75     14     89     57       LINN     35     18     4     22     14       LIVINGSTON     52     20     8     28     23       MACON     31     22     3     25     11						
LINCOLN     132     75     14     89     57       LINN     35     18     4     22     14       LIVINGSTON     52     20     8     28     23       MACON     31     22     3     25     11						
LINN     35     18     4     22     14       LIVINGSTON     52     20     8     28     23       MACON     31     22     3     25     11						
LIVINGSTON         52         20         8         28         23           MACON         31         22         3         25         11						
MACON 31 22 3 25 11						
	MADISON	50	17	5	22	5

### TABLE 13 MAGI APPLICATIONS APRIL 2022

	RECEIVED	APPROVED	REJECTED	PROCESSED	WITHDRAWN
MARIES	25	14	4	18	8
MARION	86	58	13	71	26
MCDONALD	75	38	8	46	17
MERCER	8	6	0	6	2
MILLER	80	43	9	52	28
MISSISSIPPI	54	22	4	26	12
MONITEAU	33	17	3	20	9
MONROE	12	15	1	16	7
MONTGOMERY	31	19	2	21	10
MORGAN	67	33	10	43	24
NEW MADRID	66	20	4	24	15
NEWTON	172	96	25	121	57
NODAWAY	39	17	7	24	11
OREGON	40	17	4	15	18
OSAGE	8	10	3	13	5
OZARK	46	20	9	29	11
PEMISCOT	84	23	6	29	15
PERRY	33	21	7	28	14
PETTIS	143	78	21	99	44
PHELPS	165	98	14	112	47
PIKE	41	30	4	34	18
PLATTE	194	157	41	198	72
POLK	80	44	10	54	27
PULASKI	142	58	18	76	39
PUTNAM	8	10	3	13	9
RALLS	23	10	2	12	7
RANDOLPH	80	38	8	46	30
RAY	65	40	5	45	15
REYNOLDS	27	11	3	14	2
RIPLEY	40	17	0	17	13
SALINE	76	32	4	36	26
SCHUYLER	8	6	0	6	1
SCOTLAND	10	7	1	8	2
SCOTT	116	44	13	57	38
SHANNON	31	19	5	24	10
SHELBY	22	19	2	21	7
ST CHARLES	588	451	134	585	240
ST CLAIR	25	21	6	27	13
ST FRANCOIS	202	115	29	144	77
ST LOUIS CITY	1,487	1,164	186	1,350	474
ST LOUIS COUNTY	2,636	2,080	449	2,529	1,052
STE GENEVIEVE	37	26	7	33	15
STODDARD	75	28	8	36	15
STONE	102	69	22	91	37
SULLIVAN	15	7	2	9	4
TANEY	280	128	44	172	80
TEXAS	71	31	13	44	18
VERNON	66	38	11	49	29
WARREN	74	51	9	60	23
WASHINGTON	112	25	9	34	20
WAYNE	37	23	8	31	9
WEBSTER	109	52	18	70	36
WORTH	5	1	0	1	30
WRIGHT	61	33	6	39	18
NOT AVAILABLE	409	13	77	90	58
INOT AVAILABLE	409	15	//	90	56

### TABLE 14 NON-MAGI APPLICATIONS APRIL 2022

	RECEIVED	APPROVED	REJECTED	PROCESSED
STATEWIDE	6,187	2,401	4,299	6,700
ADAIR	18	10	17	27
ANDREW	17	8	7	15
ATCHISON	13	5	5	10
AUDRAIN	33	13	20	33
BARRY	46	21	28	49
BARTON	8	9	13	22
BATES	19	11	9	20
BENTON	24	16	15	31
BOLLINGER	17	8	14	22
BOONE	135	49	109	158
BUCHANAN	99	41	73	114
BUTLER	68	36	34	70
CALDWELL	12	30	0	3
CALLAWAY	38	17	22	39
CAMDEN	40	19	36	55
CAPE GIRARDEAU	74	32	52	84
CARROLL	10	7	8	
	_			15
CASS	7	2	7	9
CASS	81	30	54	84
CHARITON	17	6	10	16
CHARITON	7	0	9	9
CHRISTIAN	65	21	49	70
CLARK	9	1	7	8
CLAY	168	44	142	186
CLINTON	18	10	9	19
COLE	50	29	29	58
COOPER	19	4	9	13
CRAWFORD	33	15	21	36
DADE	8	6	9	15
DALLAS	22	7	20	27
DAVIESS	12	7	3	10
DE KALB	13	8	2	10
DENT	33	13	23	36
DOUGLAS	22	8	9	17
DUNKLIN	37	29	28	57
FRANKLIN	87	33	58	91
GASCONADE	22	15	8	23
GENTRY	4	4	5	9
GREENE	293	109	195	304
GRUNDY	12	3	5	8
HARRISON	14	3	4	7
HENRY	22	10	10	20
HICKORY	21	6	6	12
HOLT	2	4	3	7
HOWARD	6	3	5	8
HOWELL	62	27	41	68
IRON	11	7	6	13
JACKSON	839	282	571	853
JASPER	133	67	108	175
JEFFERSON	203	54	136	190
JOHNSON	33	24	20	44
KNOX	3	2	4	6
LACLEDE	61	26	31	57
LAFAYETTE	35	11	25	36
LAWRENCE	43	18	44	62
LEWIS	11	4	6	10
LINCOLN	46	28	34	62
LINN	12	5	8	13
	21	11	6	17
TIVINGSTON				
LIVINGSTON MACON	14	6	9	15

## TABLE 14 NON-MAGI APPLICATIONS APRIL 2022

	RECEIVED	APPROVED	REJECTED	PROCESSED
MARIES	7	3	6	9
MARION	35	25	21	46
MCDONALD	32	18	23	41
MERCER	5	0	3	3
MILLER	30	9	32	41
MISSISSIPPI	22	11	7	18
MONITEAU	6	3	9	12
MONROE	11	2	5	7
MONTGOMERY	10	4	6	10
MORGAN	39	13	15	28
NEW MADRID	18	6	12	18
NEWTON	68	41	51	92
	21		15	25
NODAWAY	16	10	11	25 17
OREGON		6		
OSAGE	9	2	6	8
OZARK	23	11	14	25
PEMISCOT	18	13	21	34
PERRY	16	8	8	16
PETTIS	49	24	41	65
PHELPS	66	18	36	54
PIKE	17	2	9	11
PLATTE	72	20	51	71
POLK	43	13	14	27
PULASKI	39	11	36	47
PUTNAM	3	5	2	7
RALLS	13	2	5	7
RANDOLPH	39	10	29	39
RAY	14	7	14	21
REYNOLDS	4	0	6	6
RIPLEY	25	10	12	22
SALINE	24	11	25	36
SCHUYLER	2	1	2	3
SCOTLAND	4	4	1	5
SCOTT	57	33	34	67
SHANNON	18	6	10	16
SHELBY	12	3	8	11
ST CHARLES	223	77	176	253
ST CLAIR	13	7	19	26
ST FRANCOIS	114	53	62	115
ST LOUIS CITY	356	128	223	351
ST LOUIS COUNTY	851	289	676	965
STE GENEVIEVE	23	10	20	30
STODDARD	24	17	20	37
STONE	52	20	27	47
SULLIVAN	11	5	3	8
TANEY	98	41	67	108
TEXAS	33	15	16	31
VERNON	28	6	15	21
WARREN	29	13	16	29
WASHINGTON	41	17	33	50
WAYNE	13	4	13	17
WEBSTER	47	16	31	47
	3	0	1	
WORTH WRIGHT		5	16	1
	18			21
NOT AVAILABLE	2	0	0	0

### TABLE 15 MAGI FAMILIES APRIL 2022

	NON-CHIP CHILD AND PARENT FAMILIES	NON-CHIP CHILD ONLY FAMILIES	CHIP FAMILIES	CHIP/NON-CHIP CHILD AND PARENT FAMILIES	CHIP/NON-CHIP CHILD ONLY FAMILIES	TOTAL FAMILIES
STATEWIDE	106,238	194,882	15,860	331	1,106	318,417
ADAIR	379	796	82	0	6	1,263
ANDREW	178	390	40	0	3	611
ATCHISON	61	148	19	1	1	230
AUDRAIN	509	917	67	3	6	1,502
BARRY	712	1,623	102	0	9	2.446
BARTON	254	508	31	0	4	797
BATES	277	558	41	1	1	878
BENTON	346	687	57	3	3	1,096
_						,
BOLLINGER	242	497	40	2	2	783
BOONE	2,441	4,506	394	11	24	7,376
BUCHANAN	1,858	3,280	209	4	21	5,372
BUTLER	1,254	2,144	157	2	10	3,567
CALDWELL	151	247	24	2	1	425
CALLAWAY	725	1,332	106	5	15	2,183
CAMDEN	706	1,527	157	0	9	2,399
CAPE GIRARDEAU	1,252	2,427	230	4	17	3,930
CARROLL	137	302	29	3	2	473
CARTER	153	325	17	0	2	497
CASS	1,402	2,769	334	8	34	4,547
CEDAR	315	573	46	1	5	940
CHARITON	109	196	26	0	2	333
CHRISTIAN	1,314	3,009	418	8	33	4,782
CLARK	123	229	27	0	1	380
CLAY	3,194	5,848	569	16	56	9,683
CLINTON	311	502	47	2	5	867
COLE	1,207	2,211	172	2	6	3,598
COOPER	234	602	44	2	3	885
CRAWFORD	560	969	90	1	4	1,624
DADE	125	285	28	0	2	440
DALLAS	349	657	72	0	5	1,083
DAVIESS	114	295	39	1	2	451
DE KALB	117	248	31	1	4	401
DENT	365	676	60	2	8	1,111
DOUGLAS	315	559	51	1	2	928
DUNKLIN	1,052	1,578	94	1	7	2,732
FRANKLIN	1,643	2,976	243	7	15	4,884
GASCONADE	201	447	62	1	7	718
GENTRY	91	232	25	1	2	351
GREENE	5,183	9,657	872	20	50	15,782
GRUNDY	183	366	26	0	2	577
	140	333	24	_	3	500
HARRISON					6	
HENRY	489 179	846 329	80 23		3	1,425
HICKORY						534
HOLT	52	133	12	1	0	198
HOWARD	132	324	35		2	495
HOWELL	1,046	1,951	176		11	3,185
IRON	263	430	29		2	725
JACKSON	14,822	24,930	1,771	43	133	41,699
JASPER	2,559	5,634	343	10	31	8,577
JEFFERSON	3,546	5,828	548		27	9,977
JOHNSON	683	1,246	111	1	10	2,051
KNOX	59	146	16		0	222
LACLEDE	842	1,616	151	3	7	2,619
LAFAYETTE	567	1,032	104		14	1,719
LAWRENCE	787	1,684	107	4	12	2,594
LEWIS	151	282	33	1	1	468
LINCOLN	1,059	1,710	184	5	13	2,971
LINN	232	463	35	1	4	735
LIVINGSTON	258	480	40	0	0	778
MACON	262	590	66	1	5	924
MADISON	260	549	52		4	866

#### TABLE 15 MAGI FAMILIES APRIL 2022

	NON-CHIP CHILD	NON-CHIP		CHIP/NON-CHIP	CHIP/NON-CHIP	
	AND PARENT	CHILD ONLY	CHIP	CHILD AND	CHILD ONLY	TOTAL
	FAMILIES	FAMILIES	FAMILIES	PARENT FAMILIES	FAMILIES	FAMILIES
MARIES	129	246	27	1	5	408
MARION	549	1,076	93	0	6	1,724
MCDONALD	578	1,225	48	1	2	1,854
MERCER	51	75	19	0	1	146
MILLER	527	1,084	101	1	14	1,727
MISSISSIPPI	355	585	48	0	3	991
MONITEAU	200	520	63	1	3	787
MONROE	153	285	35	0	1	474
MONTGOMERY	199	362	39	1	4	605
MORGAN	434	791	104	2	6	1,337
NEW MADRID	426	714	47	0	1	1,188
NEWTON	1,167	2,487	190	3	16	3,863
NODAWAY	198	402	53	3	4	660
OREGON	264	543	52	1	3	863
OSAGE	106	256	29	0	2	393
OZARK	214	431	33	0	1	679
PEMISCOT	616	898	50	1	3	1,568
PERRY	268	584	55	2	2	911
PETTIS	858	2,038	149	3	10	3,058
PHELPS	808	1,535	131	0	13	2,487
PIKE	316	626	40	0	6	988
PLATTE	1,041	2,006	208	4	20	3,279
POLK	589	1,192	104	0	8	1,893
PULASKI	778	1,380	101	1	4	2,264
PUTNAM	62	163	18	0	1	244
RALLS	142	270	24	0	3	439
RANDOLPH	525	934	64	4	5	1,532
RAY	415	710	50	3	6	1,184
REYNOLDS	156	285	18	0	1	460
RIPLEY	377	680	62	1	5	1,125
SALINE	450	892	55	0	6	1,403
SCHUYLER	48	126	21	0	1	196
SCOTLAND	61	146	23	1	2	233
SCOTT	1,001	1,812	121	2	13	2,949
SHANNON	187	414	31	0	3	635
SHELBY	125	244	27	0	0	396
ST CHARLES	3,240	6,364	695	13	39	10,351
ST CLAIR	185	355	19	3	3	565
ST FRANCOIS	1,471	2,514	202	0	17	4,204
ST LOUIS CITY	7,239	11,563	474	8	22	19,306
ST LOUIS COUNTY	14,770	26,083	1,876	31	92	42,852
STE GENEVIEVE	269	429	41		1	740
STODDARD	637	1,223	146		5	2,015
STONE	542	1,033	113		5	1,694
SULLIVAN	115	255	27	0	0	397
TANEY	1,168	2,497	239		8	3,913
TEXAS	519	952	73		6	
VERNON	422	822	73		5	1,551 1,324
WARREN	628	1,063	102	0	15	1,324
WASHINGTON	606	1,046	64		4	1,720
WAYNE	297	548	28		4	877
WEBSTER	694	1,481	151	5	7	2,338
WORTH	25	57	4		2	88
WRIGHT	503	941	81	1 0	8	1,534 10

#### TABLE 16 MAGI CHILDREN APRIL 2022

	NON CHIP	CHIP	CHIP				SHOW ME	PE	TOTAL
	POVERTY	NON-PREMIUM	PREMIUM	MHF	TMH	NEWBORNS	HEALTHY BABIES	FOR KIDS	CHILDREN
STATEWIDE	343,952	478	28,882	215,864	174	91,850	5,041	275	686,516
ADAIR	1,390	2	153	737	0	411	30	0	2,723
ANDREW	709	1	69	351	0	173	12	0	1,315
ATCHISON	284	0	34	113	0	42	3	0	476
AUDRAIN	1,666	7	123	928	1	423	25	2	3,175
BARRY	3,162	4	182	1,476	0	667	41	4	5,536
BARTON	958	1	55	510	0	228	8	1	1,761
BATES	1,037	4	72	507	0	256	6	5	1,887
BENTON	1,263	0	112	650	1	273	4	1	2,304
BOLLINGER	914	1	65	520	0	234	3	0	1,737
BOONE	7,887	10	713	4,999	3	2,087	143	9	15,851
BUCHANAN	5,486	4	381	3,925	2	1,679	109	8	11,594
BUTLER	3,531	4	278	2,389	7	1,197	20	0	7,426
CALDWELL	512	0	50	290	0	143	3	0	998
CALLAWAY	2,417	2	197	1,377	1	648	12	0	4,654
CAMDEN	2,719	3	286	1,270	2	588	28	4	4,900
CAPE GIRARDEAU	4,226	5	399	2,546	1	1,170	67	0	8,414
CARROLL	503	0	58	248	0	118	1	1	929
CARTER	579	2	30	302	0	176	3	0	1,092
CASS	4,997	12	652	2,725	3	1,123	74	6	9,592
CEDAR	1,176	0	91	584	2	315	2	2	2,172
CHARITON	386	0	41	184	0	94	0	0	705
CHRISTIAN	5,893	8	843	2,409	3	1,360	66	6	10,588
CLARK	422	3	45	226	2	97	2	0	797
CLAY	10,358	12	1,098	6,309	1	2,688	192	13	20,671
CLINTON	975	0	96	591	1	255	5	0	1,923
COLE	3,877	7	306	2,524	2	970	51 9	3	7,740
COOPER	1,084	1	76	493		258	_	0	1,923
CRAWFORD	1,778	1 1	161 50	980 252	1 1	460	8	2 0	3,391
DADE DALLAS	543 1,220	0	146	670	2	112 317	11	1	965
DALLAS		0		244	0	147	7	1	2,367
DE KALB	603	0	86 59	227	0	100	2	0	1,088 828
DENT	1,271	4	118	724	0	282	6	1	2,406
DOUGLAS	1,032	0	104	658	1	259	8	2	2,400
DUNKLIN	2,646	2	175	2,395	1	826	28	0	6,073
FRANKLIN	5,336	2	444	2,974	2	1,436	37	7	10,238
GASCONADE	792	6	109	401	0	188	4	2	1,502
GENTRY	445	0	53	188	0	101	0	0	787
GREENE	17,150	24	1,544	9,762	6	5,366	280	25	34,157
GRUNDY	676	<b>-</b>	40	357	0	161	3	1	1,239
HARRISON	622	+	47	295	0	117	6	0	1,088
HENRY	1,557		150	839	0	439	12	7	3,005
HICKORY	584	<del>                                     </del>	46	322	0	148	2	1	1,103
HOLT	239		19	107	0	48	2	2	417
HOWARD	668	0	74	226	0	138	3	0	1,109
HOWELL	3,783	2	333	2,068	0	966	23	0	7,175
IRON	765		43	448	0	204	4	0	1,468
JACKSON	43,262	75	3,142	33,482	19	11,599	1,136	49	92,764
JASPER	9,913	l -	650	5,452	3	2,405	232	8	18,667
JEFFERSON	10,169	+	986	6,102	6	2,845	61	0	20,177
JOHNSON	2,230	t	225	1,233	4	627	22	9	4,352
KNOX	281		33	101	0	57	3	0	475
LACLEDE	3,041	4	281	1,588	3	861	28	6	5,812
LAFAYETTE	1,858	2	207	1,097	1	475	17	1	3,658
LAWRENCE	3,261		214	1,634	3	812	50	1	5,978
LEWIS	497		56	319	0	107	5	1	987
LINCOLN	3,109		367	1,928	2	809	31	0	6,251
LINN	791	0	72	437	0	228	4	0	1,532
LIVINGSTON	858		83	438	0	261	0	0	1,640
MACON	1,118		126	485	0	278	7	0	2,016
MADISON	1,002	<del> </del>	88	493	1	253	5	0	1,842

#### TABLE 16 MAGI CHILDREN APRIL 2022

No.   Powerty   No.   Power   No.   Power   No.   No		NON CHIP	CHIP	CHIP				SHOW ME	PE	TOTAL
MARISS   458   4   47   233   1   114   0   0   857   MARISON   1.942   1   176   1.036   2   517   20   1   3.056   MCDONALD   2.354   5   88   1.215   1   484   57   13   4.214   MRCRER   152   0   33   96   0   31   0   0   0   32   MILLER   1.991   0   204   987   0   503   20   0   2.370   MILLER   1.991   0   204   987   0   503   20   0   2.370   MILLER   1.931   0   776   2   200   112   0   1.728   MONROCE   1.030   5   113   376   2   200   112   0   1.728   MONROCE   521   0   770   257   2   1444   6   0   1.000   MONTEGMENY   659   3   86   391   0   179   2   0   1.200   MORIGAN   1.536   4   205   825   1   358   16   0   2.945   WEWTOON   4.580   2   386   2.312   3   1.089   102   7   8.461   WORDOWAY   783   2   114   340   0   208   7   0   1.436   WEWTOON   4.980   2   385   548   0   2224   9   0   1.838   WORNOCE   449   2   53   223   2   114   5   0   8.48   WORNOCH   4.99   0   18   1.375   3   457   5   0   3.476   WERRISCON   989   3   85   548   0   2224   9   0   1.858   WORNOCH   1.549   0   18   1.375   3   457   5   0   3.476   WERRISCON   1.549   0   18   1.375   3   457   5   0   3.476   WERRISCON   1.549   0   18   1.375   3   457   5   0   3.476   WERRISCON   1.549   0   18   1.375   3   457   5   0   3.476   WERRISCON   1.549   0   18   1.375   3   457   5   0   3.476   WERRISCON   1.549   0   18   1.375   3   457   5   0   3.476   WERRISCON   1.549   0   18   1.375   3   457   5   0   3.476   WERRISCON   2.549   2   236   1.666   0   695   48   5   5,101   WERRISCON   2.549   2   236   1.666   0   695   48   5   5,101   WERRISCON   2.749   2   236   1.144   1   698   12   1   4.248   WERTISCON   2.749   2   236   1.146   0   695   48   5   5,101   WERTISCON   3.749   3   3   457   5   0   3.476   WERTISCON   3.749   3   3   457			_	_	MHF	тмн	NEWBORNS			
MCDONALD  2,354  5	MARIES			_						857
MCDONALD  2.354  MCSCRE  152  0  33  96  0  31  0  0  320  MILLER  1.991  0  204  987  0  593  0  20  0  3,705  MINESSSIPPI  983  0  784  0  299  10  0  200  11  0  201  MONTEAL  1,030  5  113  376  2  200  11  1,030  5  113  376  2  2  200  11  1,030  11  1,030  5  113  376  2  2  200  11  1,030  11  1,030  5  113  376  2  2  200  11  1,030  11  1,030  11  1,030  11  10  10  10  MONTEGAL  1,030  1,030  10  10  10  10  MONTEGAL  1,030  1,130  MONTEGAL  1,130  1,130  1,144  1,140	MARION	-	1	176				20	1	3,695
MERCER 152 0 331 99 0 31 0 0 31.  MILLER 1.991 0 204 987 0 503 20 0 3.70  MISSSSEPP 963 0 78 754 0 299 10 0 0 2.20  MISSSSEPP 963 0 78 754 0 299 10 0 0 2.20  MISSSSEPP 100 5 113 376 2 200 12 0 1.20  MONTEGU 1.1030 5 113 376 2 200 112 0 1.20  MONTEGU 521 0 70 257 2 144 6 6 0 1.000  MONTEGU 521 0 70 257 2 144 6 6 0 1.000  MORGAN 1.536 4 205 855 1 3388 16 0 2.495  MORMOR 1.156 2 73 902 1 345 3 0 2.492  NEW MARCHO 1.166 2 73 902 1 345 3 0 2.492  NEW MARCHO 1.166 2 73 902 1 345 3 0 2.492  NODAWAY 783 2 114 340 0 208 7 0 1.456  NOGROON 989 3 85 548 0 224 9 0 1.856  OSAGE 449 2 53 223 2 114 5 0 8.88  OSAGE 449 2 53 223 2 114 5 0 8.88  OSAGE 449 1 1.42 3 0 1.414  PERMISCOT 1.549 0 81 1.375 3 457 5 0 3.470  PETRIS 3.836 8 20 2.007 0 961 88 1 1.375  PETRIS 3.836 8 20 2.007 0 961 88 1 7.788  PETRIS 3.836 8 20 2.007 0 961 88 1 7.788  PETRIS 3.836 8 20 2.007 0 961 88 1 7.788  PETRIS 3.836 8 20 2.007 0 961 88 1 7.788  PETRIS 3.840 7 7 363 2.077  PULLER 1.123 0 81 637 1 279 12 0 0.233  PETRIS 3.840 7 7 363 2.007 1 856 6 1 3 5.788  PULLAKI 2.286 3 211 1.183 0 5 0 12 1 1 2 1 1 4 2 3 0 1 1.444  PULLAKI 2.286 3 211 1.183 0 5 0 1 2 2 3 1 1 1 2 1 1 4 2 3 0 1 1.444  PULLAKI 2.286 3 211 1.183 0 5 0 1 2 2 3 1 1 1 2 1 1 4 2 3 0 1 1 4 2 3 0 1 1 4 3 4 3 4 3 4 3 4 3 4 3 4 3 4 3 4 3	MCDONALD	· · · · · ·	5	85	1,215	1	484	57	13	4,214
MISSISSIPPI 963 0 78 754 0 299 10 0 2.2,00 MISSISSIPPI 20 0 1.3,20 MISSISSIPPI 20 MISSISSIPPI 20 0 1.3,20 MISSISSIPPI 20 MISSISSIPPI 20 0 1.3,20 MISSISSIPPI 20 MISSISSIPPI	MERCER	· ·	0	33	96	0	31	0	0	312
MONITEAU 1.030 5 1.13 376 2 200 12 0 1.238 MONITEAU 521 0 70 257 2 144 6 0 1.000 MONTGOMERY 659 3 86 391 0 1.79 2 0 1.328 MORGAAN 1,536 4 205 825 1 338 16 0 2.945 NEWTON 4,580 2 386 2,312 3 1.009 102 7 8,481 NODAWAY 783 2 114 300 0 208 7 0 1.486 NEWTON 4,580 2 386 2,312 3 1.009 102 7 8,481 NODAWAY 783 2 114 300 0 208 7 0 1.486 NEGON 989 3 85 548 0 224 9 0 1.858 NEWTON 4,590 0 6 1.428 1 142 3 0 0 1.858 NEWTON 4,590 0 81 1.375 NOSAGE 449 2 53 223 22 114 5 0 0 848 NOZARK 779 0 6 1.428 1 142 3 0 1.447 PERMISCOT 1,549 0 81 1.375 NOSAGE 5 1.3838 8 200 2,007 0 961 88 1 1.748 PERMISCOT 1,549 0 181 1.375 NOSAGE 1,222 0 103 525 0 253 15 0 1.923 PERTIS 3,836 8 200 2,007 0 961 88 1 1.742 PERTIS 3,836 8 200 2,007 0 961 88 1 1.742 PHELPS 2,649 2 236 1.466 0 695 48 5 5 5.01 PIRE 1,123 0 81 6,577 1 279 12 0 2.238 PLATTE 3,407 7 363 2,207 1 856 61 3 6,725 PLATTE 3,407 7 363 2,207 1 856 61 3 6,725 PLATTE 3,407 7 363 2,207 1 856 61 3 6,725 PLATTE 3,407 7 363 2,007 1 1 856 61 3 6,725 PLATTE 3,407 7 363 2,007 1 1 856 61 3 6,725 PLATTE 3,407 7 363 2,007 1 1 856 61 3 6,725 PLATTE 3,407 7 363 2,007 1 1 856 61 3 6,725 PLATTE 3,407 7 363 2,007 1 1 856 61 3 6,725 PLATTE 3,407 7 363 2,007 1 1 856 61 3 6,725 PLATTE 3,407 7 363 2,007 1 1 856 61 3 6,725 PLATTE 3,407 7 363 2,007 1 1 856 61 3 6,725 PLATTE 3,407 7 363 2,007 0 961 88 1 1 7,138 PLATTE 3,407 7 363 2,007 0 961 8 8 1 1 7,138 PLATTE 3,407 7 363 2,007 0 961 8 8 1 1 7,138 PLATTE 3,407 7 363 2,007 0 961 8 8 1 1 7,138 PLATTE 3,407 7 363 2,007 0 961 8 8 1 1 1 1 1 1 1 1 1 1 1 1 1 1 1 1 1	MILLER	1,991	0	204	987	0	503	20	0	3,705
MONROCE 521 0 70 257 2 144 6 0 0 1,000 MONROCE 559 3 96 391 0 179 2 0 1,320 MORGAN 1,536 4 205 825 1 358 16 0 2,945 NEW MADRID 1,166 2 73 902 1 345 3 0 2,492 NEW MADRID 1,166 2 73 902 1 345 3 0 2,492 NEW MADRID 1,166 2 73 902 1 345 3 0 2,492 NEW MADRID 1,166 2 73 902 1 345 3 0 2,492 NEW MADRID 1,166 2 73 902 1 345 3 0 2,492 NEW MADRID 1,166 2 73 902 1 345 3 0 2,492 NEW MADRID 1,166 2 73 8,481 NODAWAY 783 2 1114 340 0 208 7 0 1,454 9 0 1,455 0 3,455 0	MISSISSIPPI	963	0	78	754	0	299	10	0	2,104
MONTGOMERY 659 3 86 391 0 179 2 0 1.320 MORTGOMERY 1,536 4 205 825 1 358 16 0 2.945 NEW MADRID 1,166 2 73 902 1 345 36 16 0 2.945 NEWTON 4,580 2 336 2,312 3 1,089 102 7 8,481 NEWTON 4,580 2 336 2,312 3 1,089 102 7 8,481 OREGON 989 3 85 548 0 224 9 0 1,454 OREGON 989 3 85 548 0 224 9 10 1,858 OREGON 989 3 85 548 0 224 9 10 1,858 ORAGE 449 2 53 223 2 114 5 5 0 8,88 OZARK 779 0 6 61 426 1 142 3 0 1,414 OZARK 779 0 81 1,375 3 457 5 5 0 3,470 PERMISCOT 1,549 0 81 1,375 3 457 5 5 0 3,470 PERMISCOT 1,549 0 81 1,375 3 457 5 5 0 3,470 PERMISCOT 1,549 0 81 1,375 3 457 5 5 0 3,470 PERMISCOT 1,549 0 81 1,375 3 457 5 5 0 3,470 PERMISCOT 1,549 0 81 1,375 3 457 5 5 0 2,233 15 0 1,923 PETTIS 3,3836 8 280 2,007 0 961 88 1 7,748 1 1,923 PETTIS 3,3836 8 280 2,007 0 961 88 1 7,748 1 1,923 PERMISCOT 1,549 1 2 236 1,466 0 665 48 5 5,101 PIRE 1,123 0 81 637 1 279 12 0 2,333 PILLATE 3,407 7 3 33 2,027 1 856 61 3 6,725 POLK 2,286 3 211 1,183 0 540 12 1 4,424 PUINAM 308 0 35 124 0 76 0 9 944 PUINAM 308 0 35 124 0 76 0 9 944 PUINAM 308 0 35 124 0 76 0 9 944 PUINAM 308 0 35 124 0 76 0 9 944 PUINAM 308 0 35 124 0 76 0 9 944 RANDOLPH 1,640 0 129 998 0 467 8 8 0 3,242 RAY 1,118 3 100 717 1 335 9 0 0 2,333 PERVICE 1,105 6 9 2 907 0 343 19 0 2,982 SCHUYLER 249 0 33 82 227 2,070 2 953 20 0 0,535 PUINER 1,615 6 9 2 907 0 343 19 0 2,982 SCHUYLER 249 0 33 82 0 55 5 0 424 PUINAM 43,959 58 3,161 31,08 29 11,214 1 1,23 3 1 1,23 3 1 1,23 3 1 1,24 3 1	MONITEAU	1,030	5	113	376	2	200	12	0	1,738
MORGAN   1,536   4   205   825   1   358   16   0   2,945   18   16   0   2,945   18   16   0   2,945   18   18   19   19   19   19   19   19	MONROE	521	0	70	257	2	144	6	0	1,000
NEW MADRID  1.166  2 73 902 1 345 3 0 2.492  NEWTON  4.580 2 386 2.312 3 1,089 102 7 8,481  NODAWAY  783 2 114 340 0 208 7 0 1,454  OREGON  989 3 85 548 0 224 9 0 1,858  ORAGE  449 2 53 223 2 114 5 0 244 9 0 1,858  OZARK  779 0 61 426 1 142 3 0 1,858  OZARK  779 0 61 426 1 142 3 0 1,446  OZARK  779 0 61 426 1 142 3 0 1,446  OZARK  779 0 103 525 0 253 15 0 1,927  PERRY 1,027 0 103 525 0 253 15 0 1,928  PETIS 3,836 8 280 2,007 0 961 88 1 7,788  PHELPS 2,649 2 2 236 1,466 0 665 48 5 5,101  PIKE 1,123 0 81 637 1 279 12 0 2,133  PIKE 1,123 0 81 637 1 279 12 0 2,133  POLIK 2,286 3 211 1,183 0 540 12 1 4,286  PULNAKI 2,286 3 211 1,183 0 540 12 1 4,284  PULNAM 308 0 35 124 0 76 0 9 941  RANDOLPH 1,640 0 129 998 0 467 8 0 0 3,242  RAY 1,218 3 100 777 1 335 9 0 2,388  RAY 1,218 3 100 777 1 335 9 0 2,388  REVIOLIS 525 0 3 3 47 281 1 1 128 9 0 94  RANDOLPH 1,640 0 129 998 0 467 8 0 0 3,242  SCHUNLER 249 0 33 227 2,070 2 953 20 0 0 0 941  RANDOLPH 1,640 0 129 998 0 467 8 0 0 3,242  SCHUNLER 249 0 33 82 9 1 150 3 0 0 0 0 0 0 0 0 0 0 0 0 0 0 0 0 0 0	MONTGOMERY	659	3	86	391	0	179	2	0	1,320
NEWTON 4,580 2 386 2,312 3 1,089 102 7, 8,481 NODAWAY 783 2 114 340 0 208 7, 0 1,454 OREGON 989 3 8 85 548 0 224 9 0 1,858 OSAGE 449 2 53 223 2 114 5 0 848 OSAGE 449 2 53 223 2 114 5 0 848 OSAGE 449 2 5 53 223 2 114 5 0 0 848 OSAGE 449 2 5 53 223 2 114 5 0 848 OSAGE 449 0 8 11,375 3 457 5 0 3,470 PERRY 1,027 0 103 525 0 253 15 0 1,923 PERRY 1,027 0 103 525 0 253 15 0 1,923 PERRY 1,027 0 103 525 0 6 61 88 1 7,181 PHELPS 2,649 2 236 1,466 0 695 48 5 1,7181 PHELPS 2,649 2 236 1,666 0 695 48 5 5,101 PHELPS 2,649 2 236 1,666 0 695 48 5 5,101 PLATE 3,407 7 363 2,027 1 856 61 3 6,725 POLK 2,286 3 211 1,183 0 81 637 1 279 12 0 2,133 PLATTE 3,407 7 363 2,027 1 856 61 3 6,725 PULAKK 2,286 3 211 1,183 0 840 12 1 4,236 PULAKK 2,412 2 175 1,543 1 698 12 1 1 4,834 PULTAM 308 0 35 124 0 76 0 0 548 RALLS 4472 3 47 2281 1 128 9 0 9 941 RANDOLPH 1,640 0 129 998 0 467 8 0 3,242 RANY 1,218 3 100 717 1 335 9 0 0 3,348 REYNOLDS 525 0 38 1217 700 124 1 1,000 13 1 1 1,000 13 1 1 1,000 13 1 1 1,000 13 1 1 1,000 13 1 1 1,000 13 1 1,000 13 1 1 1 1,000 13 1 1 1,000 13 1 1 1,000 13 1 1 1,000 13 1 1 1,000 13 1 1 1,000 13 1 1 1,000 13 1 1 1,000 13 1 1 1 1,000 13 1 1 1 1,000 13 1 1 1 1,000 13 1 1 1 1,000 13 1 1 1 1,000 13 1 1 1 1,000 13 1 1 1 1,000 13 1 1 1 1,000 13 1 1 1 1,000 13 1 1 1 1,000 13 1 1 1 1,000 13 1 1 1 1,000 13 1 1 1 1,000 13 1 1 1 1 1 1 1 1 1 1 1 1 1 1 1 1 1	MORGAN	1,536	4	205	825	1	358	16	0	2,945
NODAWAY 783 2 1114 340 0 208 7 0 1.454 OREGON 989 3 85 548 0 224 9 0 1.858 OSAGE 449 2 553 223 2 1114 5 0 848 OZARK 779 0 61 428 1 142 3 0 1.414 PRIMISCOT 1.549 0 81 1.375 3 457 5 0 3.470 PERRY 1.027 0 103 5525 0 253 15 0 19.33 PERTS 3.836 8 280 2.007 0 961 88 1 7.181 PHELPS 2.649 2 236 1.466 0 695 48 5 5.101 PIKE 1.123 0 81 637 1 279 12 0 2.333 PLIATE 3.407 7 363 2.0027 1 856 61 3 6.728 PULASKI 2.241 2 175 1.543 1 668 12 1 4.289 PULASKI 2.412 2 175 1.543 1 668 12 1 4.289 PULASKI 2.412 2 175 1.543 1 668 12 1 4.289 PUTNAM 308 0 35 124 0 76 0 0 547 RANDOUPH 1.640 0 129 998 0 467 8 0 3.248 RANDOUPH 1.640 0 129 998 0 467 8 0 3.248 RAY 1.218 3 100 717 1 335 9 0 2.383 REVNOLDS 555 0 38 298 1 1 150 3 0 1.015 RIPELY 1.208 1 117 708 0 324 6 0 0 2.364 SALINE 1.615 6 92 907 0 343 19 0 2.982 SCHUYLER 249 0 33 82 2 0 55 5 0 3.34 1 1 0 0 2.364 SALINE 1.615 6 92 907 0 343 19 0 2.982 SCHUYLER 249 0 33 82 2 0 55 5 0 424 SCHUYLER 249 0 33 82 2 0 55 5 0 425 STICHARLES 1.0886 28 1.231 6,116 2 2.491 197 3 2.952 SHANNON 770 0 52 418 0 172 2 0 1.434 SCHUYLER 249 0 33 82 0 55 5 0 425 STICHARLES 1.0886 28 1.231 6,116 2 2.491 197 3 2.952 STICHARLES 1.0886 28 1.231 6,116 2 2.491 197 3 2.952 STICHARLES 1.0886 28 1.231 6,116 2 2.491 197 3 2.952 STICHARLES 1.0886 28 1.231 6,116 2 2.491 197 3 2.952 STICHARLES 1.0886 28 1.231 6,116 2 2.491 197 3 2.952 STICHARLES 1.0886 28 1.231 6,116 2 2.491 197 3 2.952 STICHARLES 1.0886 28 1.231 6,116 2 2.491 197 3 2.952 STICHARLES 1.0886 28 1.231 6,116 2 2.491 197 3 2.952 STICHARLES 1.0886 28 1.231 6,116 2 2.491 197 3 3.953 STICHARLES 1.0886 28 1.231 6,116 2 2.491 197 3 3.383 STICHOLOS 4.754 4 433 2.755 2 2.491 197 7 3 3.383 STICHARLES 1.0886 28 1.231 6,116 2 2.491 197 7 3 2.955 STICHARLES 1.0886 28 1.231 6,116 2 2.491 197 7 3 2.955 STICHARLES 1.0886 28 1.231 6,116 2 2.491 197 7 3 3.383 STICHARLES 1.0886 28 1.231 6,116 2 2.491 197 7 3 3.383 STICHARLES 1.0886 28 1.231 6,116 2 2.491 197 7 3 3.383 STICHARLES 1.0886 28 1.231 6,116 2 2.491 197 7 3 3.383 STICHARLES 1.0886 28 1.231 6,116 2 2.491 197 7 3 3.383 STIC	NEW MADRID	1,166	2	73	902	1	345	3	0	2,492
OREGON         989         3         85         548         0         224         9         0         1,858           OSAGE         449         2         53         223         2         114         5         0         848           OZARK         779         0         61         428         1         142         3         0         1,418           PERMY         1,027         0         61         428         1         142         3         0         3,470           PERRY         1,027         0         61         428         1         142         3         0         1,347           PERITS         3,836         8         280         2,007         0         961         88         1         7,181           PHEEP         2,649         2         236         1,666         0         695         48         5         5101           PICK         1,123         0         81         637         1         279         12         0         2,133           PLATTE         3,407         7         363         2,027         1         856         61         3         6,725	NEWTON	4,580	2	386	2,312	3	1,089	102	7	8,481
OSAGE	NODAWAY	783	2	114	340	0	208	7	0	1,454
OZARK         779         0         61         428         1         142         3         0         1,414           PEMISCOT         1,549         0         81         1,375         3         457         5         0         3,470           PERRY         1,027         0         103         525         0         253         15         0         1,923           PETTIS         3,836         8         280         2,007         0         961         88         1         7,181           PHEEP         2,649         2         236         1,466         0         695         48         5         5,101           PIKE         1,123         0         81         637         1         279         12         0         2,133           PLATTE         3,407         7         363         2,027         1         886         61         3         62,13           PULAKI         2,286         3         211         1,183         0         60         12         4,844           PULTAKIM         308         0         35         124         0         76         0         0         543	OREGON	989	3	85	548	0	224	9	0	1,858
PEMISCOT 1,549 0 81 1,375 3 457 5 0 3,470 PERRYY 1,027 0 103 525 0 253 15 0 1,923 PETITIS 3,836 8 280 2,007 0 961 88 1 7,181 PHELEPS 2,649 2 2 236 1,466 0 695 48 5 5,101 PIKE 1,123 0 81 637 1 279 12 0 2,133 PLATTE 3,407 7 363 2,027 1 856 61 3 6,725 POLK 2,286 3 211 1,183 0 540 12 1 4,236 PULASKI 2,412 2 175 1,543 1 698 12 1 4,844 PUTNAM 308 0 35 124 0 76 0 0 543 RALLS 472 3 47 281 1 128 9 0 0 941 RANDOLPH 1,640 0 129 998 0 467 8 0 3,242 RAY 1,218 3 100 717 1 335 9 0 2,338 REVINOLOS 525 0 38 298 1 1550 3 0 1,015 RIPLEY 1,208 1 117 708 0 324 6 0 2,344 SALINE 1,615 6 92 907 0 343 19 0 2,982 SCHUYLER 249 0 33 82 29 1 150 3 0 1,015 RIPLEY 1,208 1 147 708 0 324 6 0 2,344 SCOTIAND 265 1 46 112 0 41 1 1 0 466 SCOTT 3,082 3 227 2,070 2 953 20 0 6,357 SHANNON 770 0 52 418 0 172 2 953 SHANNON 770 0 52 418 0 172 2 953 SHANNON 770 0 52 418 0 172 2 0 1,414 STELEPS 2,09 3 48 344 1 134 3 1 134 3 1 1,198 ST CHARLES 10,886 28 1,231 6,116 2 2,491 197 3 20,954 ST CHARLES 10,886 28 1,231 6,116 2 2,491 197 3 20,954 ST CHARLES 10,886 28 1,231 6,116 2 2,491 197 3 20,954 ST CLOURS COUNTY 43,999 5 8 3,161 31,08 29 12,145 642 5 9,407 ST EGENEVIEVE 832 0 69 472 1 213 6 0 1,595 ST COUNTY 19,123 16 760 16,270 10 5,590 330 5 24,246 ST CHARLES 10,886 28 1,231 6,116 2 2,491 197 3 20,954 ST COUNTY 43,999 58 3,161 31,08 29 12,145 642 5 9,407 ST EGENEVIEVE 832 0 69 472 1 213 6 0 0 1,593 ST COUNTY 43,999 58 3,161 31,08 29 12,145 642 5 9,407 ST EGENEVIEVE 832 0 69 472 1 213 6 0 0 1,593 ST LOUIS COUNTY 43,999 58 3,161 31,08 29 12,145 642 5 9,407 ST EGENEVIEVE 832 0 69 472 1 213 6 0 0 1,593 ST LOUIS COUNTY 43,999 58 3,161 31,001 0 452 7 3 3 3,389 WASHINGTON 1,767 7 121 1,201 1 526 7 0 3,338 WASHINGTON 1,767 7 121 1,201 1 526 7 0 0 3,338 WASHINGTON 1,767 7 121 1,201 1 526 7 0 0 3,338 WASHINGTON 1,767 7 121 1,201 1 526 7 0 0 3,338 WASHINGTON 1,767 7 121 1,201 1 526 7 0 0 3,338 WASHINGTON 1,767 7 121 1,201 1 526 7 0 0 3,588 WASHINGTON 1,767 7 121 1,201 1 526 7 0 0 169 WEBSTER 2,908 11 199 1,290 10 763 21 6 5,298	OSAGE	449	2	53	223	2	114	5	0	848
PERRY 1,027 0 103 525 0 253 15 0 1,923 PETTIS 3,836 8 280 2,007 0 961 88 1 7,181 PHELPS 2,649 2 236 1,466 0 695 48 5 5,101 PIKE 1,123 0 81 637 1 279 12 0 2,133 PLATTE 3,407 7 7 363 2,027 1 856 61 3 6,725 POLK 2,286 3 211 1,183 0 540 12 1 4,236 PULASKI 2,412 2 175 1,543 1 698 12 1 4,844 PUTNAM 308 0 335 124 0 76 0 0 543 RALLS 472 3 47 281 1 128 9 0 94 RANDOLPH 1,640 0 129 998 0 467 8 0 3,242 RAY 1,218 3 100 717 1 3335 9 0 2,383 REYNOLDS 525 0 38 298 1 150 3 0 1,015 RIPLEY 1,208 1 117 708 0 324 6 0 2,364 SALINE 1,615 6 92 907 0 343 19 0 2,982 SCHUYLER 249 0 33 82 0 555 5 0 424 SCOTIAND 265 1 46 112 0 41 1 0 466 SCOTT 3,082 3 227 2,070 2 953 20 0 6,357 SHANDON 770 0 52 418 0 172 2 2 0 1,414 SHELEV 455 0 51 198 0 94 5 1 804 ST CHARLES 10,886 28 1,231 6,116 2 2,491 197 3 20,954 ST CHARLES 10,886 28 1,231 6,116 2 2,491 197 3 20,954 ST CHARLES 10,886 28 1,231 6,116 2 2,491 197 3 20,954 ST CHARLES 1,999 7 211 960 2 489 15 1 1,193 ST FRANCOIS 4,274 4 343 2,755 2 1,293 37 0 8,708 ST CHOYLE 1,909 7 211 960 2 489 15 1 1,193 ST FRANCOIS 4,274 4 343 2,755 2 1,293 37 0 8,708 ST CHOYLE 1,123 16 760 16,270 10 5,950 330 5 42,464 ST CHARLES 10,886 28 1,231 6,116 2 2,491 197 3 20,954 ST CHARLES 10,896 28 1,231 6,116 2 2,491 197 3 20,954 ST CHARLES 10,896 28 1,231 6,116 2 2,491 197 3 20,954 ST CHARLES 10,896 28 1,231 6,116 2 2,491 197 3 20,954 ST CHARLES 10,896 28 1,231 6,116 2 2,491 197 3 20,954 ST CHARLES 10,896 28 1,231 6,116 2 2,491 197 3 20,954 ST CHARLES 10,896 28 1,231 6,116 2 2,491 197 3 30,954 ST CHARLES 10,896 28 1,231 6,116 2 2,491 197 3 30,954 ST CHARLES 10,499 7 211 960 2 489 15 4 3,597 ST CHARLES 10,499 7 211 960 2 489 15 4 3,597 SULLVAN 405 1 50 527 418 1 100 452 7 7 3 3,389 WASHINGTON 1,767 7 121 1,201 1 526 7 7 3 3,389 WASHINGTON 1,767 7 121 1,201 1 526 7 7 0 3,639 WASHINGTON 1,767 7 121 1,201 1 526 7 7 0 3,639 WASHINGTON 1,767 7 121 1,201 1 526 7 7 0 3,639 WARREN 1,595 9 198 1,258 2 429 40 3 3,838 WASHINGTON 1,767 7 121 1,201 1 526 7 7 0 3,639 WARREN 1,595 9 198 1,258 2 429 40 3 3,838 WASHINGTON 1,767 7 121 1,201	OZARK	779	0	61	428	1	142	3	0	1,414
PETTIS 3,836 8 280 2,007 0 961 88 1 7,181 PHELPS 2,649 2 2 336 1,466 0 695 48 5 5,101 PHEL 1,123 0 81 637 1 279 12 0 2,133 PLATTE 3,407 7 363 2,027 1 856 61 3 6,725 POLK 2,286 3 211 1,183 0 540 12 1 4,236 PULASKI 2,412 2 175 1,543 1 698 12 1 4,844 PUTNAM 308 0 35 112 0 76 0 0 543 RAILS 472 3 47 281 1 128 9 0 991 RANDOLPH 1,640 0 129 998 0 467 8 0 3,242 RAY 1,218 3 100 717 1 335 9 0 2,383 REYNOLDS 525 0 38 298 1 150 3 0 1,015 RIPLEY 1,208 1 117 708 0 324 6 0 0 2,364 SALINE 1,615 6 92 907 0 343 19 0 2,982 SCHUYLER 249 0 33 82 0 55 5 0 0 424 SCOTLAND 265 1 46 112 0 411 1 1 0 466 SCOTT 3,082 3 227 2,070 2 953 20 0 6,357 SHANNON 770 0 52 418 0 172 2 0 1,414 SHELBY 455 0 51 198 0 294 1 197 3 20 0 6,357 SHANNON 770 0 52 418 0 172 2 0 1,414 SHELBY 455 0 51 198 0 172 2 0 1,414 SHELBY 455 0 51 198 0 94 15 1 80 ST CHARLES 10,886 28 1,231 6,116 2 2,491 197 3 20,954 ST CLAIR 659 3 48 344 1 134 3 1 1,193 ST FRANCIS 4774 4 343 2,755 2 1,293 37 0 8,708 ST CLAIR 659 3 48 344 1 134 3 1 1,193 ST FRANCIS 4774 4 343 2,755 2 1,293 37 0 8,708 ST CLAIR 659 3 48 344 1 134 3 1 1,193 ST FRANCIS 4,774 4 343 3,755 2 1,293 37 0 8,708 ST CLAIR 659 3 48 344 1 134 3 1 1,193 ST FRANCIS 4,774 4 343 2,755 2 1,293 37 0 8,708 ST CLAIR 659 3 48 344 1 134 3 1 1,193 ST FRANCIS 4,774 4 343 2,755 2 1,293 37 0 8,708 ST CLAIR 659 3 48 344 1 134 3 1 1,193 ST FRANCIS 4,774 4 343 2,755 2 1,293 37 0 8,708 ST CLAIR 659 3 48 344 1 134 3 1 1,193 ST FRANCIS 4,774 4 343 2,755 2 1,293 37 0 8,708 ST CLAIR 659 3 48 344 1 134 3 1 1,193 ST FRANCIS 4,774 4 343 2,755 2 1,293 37 0 8,708 ST CLAIR 659 3 48 344 1 134 3 1 1,193 ST FRANCIS 4,774 4 343 2,755 2 1,293 37 0 8,708 ST CLAIR 659 3 48 344 1 134 3 1 1,193 ST FRANCIS 4,774 4 343 2,755 2 1,293 37 0 8,708 ST CLAIR 659 3 48 344 1 134 3 1 1,193 ST FRANCIS 4,774 4 343 2,755 2 1,293 37 0 8,708 ST CLAIR 659 3 48 344 1 134 3 1 1,193 ST FRANCIS 4,774 4 343 2,755 2 2,290 2 58 6 0 0 1,593 ST ST CLAIR 659 3 48 344 1 134 3 1 1,193 ST FRANCIS 4,774 4 3 343 2,755 2 2,290 3 117 15 1 189 ST CLAIR 659 3 3 48 344 1 134 3 1 1,193 ST FRANCI	PEMISCOT	1,549	0	81	1,375	3	457	5	0	3,470
PHELPS	PERRY	1,027	0	103	525	0	253	15	0	1,923
PIKE 1,123 0 81 637 1 279 12 0 2,133 PLATTE 3,407 7 363 2,027 1 856 61 3 6,725 POLK 2,286 3 211 1,183 0 540 12 1 4,236 PULASKI 2,412 2 175 1,543 1 698 12 1 4,844 PULASKI 308 0 35 124 0 76 0 543 RALLS 472 3 47 281 1 128 9 0 941 RANDOLPH 1,640 0 129 998 0 467 8 0 3,242 RAY 1,218 3 100 717 1 335 9 0 2,383 REYNOLDS 525 0 38 298 1 150 3 0 1,015 RIPLEY 1,208 1 117 708 0 324 6 0 2,364 SALINE 1,615 6 92 997 0 333 82 0 55 5 0 424 SCOTLAND 265 1 46 112 0 41 1 1 0 466 SCOTLAND 265 1 46 112 0 41 1 1 0 466 SCOTT 3,082 3 227 2,070 2 953 20 0 6,357 SHANNON 770 0 52 418 0 172 2 0 1,414 SHELBY 455 0 51 198 0 74 5 1 1 14 1 1 1 1 1 1 1 1 1 1 1 1 1 1 1	PETTIS	3,836	8	280	2,007	0	961	88	1	7,181
PLATTE 3,407 7 363 2,027 1 856 61 3 6,725 POLK 2,286 3 211 1,183 0 540 12 1 4,236 PULASKI 2,412 2 175 1,543 1 698 12 1 4,236 PULASKI 2,412 2 175 1,543 1 698 12 1 4,236 PULASKI 308 0 35 124 0 76 0 0 543 RALLS 472 3 47 281 1 128 9 0 941 RANDOLPH 1,640 0 129 998 0 467 8 0 3,242 RAY 1,218 3 100 717 1 335 9 0 2,383 REYNOLDS 525 0 38 298 1 150 3 0 1,015 RIPLEY 1,208 1 117 708 0 324 6 0 2,364 RALLS 1,615 6 92 907 0 343 19 0 2,982 SCHUYLER 249 0 33 82 0 55 5 0 424 SCOTLAND 265 1 46 112 0 41 1 1 0 466 SCOTT 3,082 3 227 2,070 2 953 20 0 6,357 SHANNON 770 0 52 418 0 172 2 0 1,444 ST CHARLES 10,886 28 1,231 6,116 2 2,491 197 3 20,954 ST CLAIR 659 3 48 344 1 134 3 1 1,193 ST FRANCOLS 4,274 4 343 2,755 2 1,293 37 0 8,708 ST LOUIS CITY 19,123 16 760 16,270 10 5,950 330 5 42,464 ST CLAIR 659 3 48 344 1 134 3 1 1,193 ST FRANCOLS 4,274 4 343 2,755 2 1,293 37 0 8,708 ST LOUIS CITY 19,123 16 760 16,270 10 5,950 330 5 42,464 ST CLAIR 659 3 1 48 344 1 134 3 1 1,193 ST FRANCOLS 4,274 4 343 2,755 2 1,293 37 0 8,708 ST LOUIS CITY 19,123 16 760 16,270 10 5,950 330 5 42,464 ST CLAIR 659 3 1 48 344 1 134 3 1 1,193 ST FRANCOLS 4,274 4 343 2,755 2 1,293 37 0 8,708 ST LOUIS CITY 19,123 16 760 16,270 10 5,950 330 5 42,464 ST CLAIR 659 1 3 48 344 1 134 3 1 1,193 ST FRANCOLS 4,274 4 343 2,755 2 1,293 37 0 8,708 ST LOUIS CITY 19,123 16 760 16,270 10 5,950 330 5 42,464 ST CLAIR 659 1 3 48 344 1 134 3 1 1,193 ST FRANCOLS 4,274 4 343 2,755 2 1,293 37 0 8,708 ST LOUIS COUNTY 43,959 58 3,161 31,408 29 12,145 642 5 9,404 ST CLAIR 659 1 3 48 344 1 134 6 1 1 1 1 1 1 1 1 1 1 1 1 1 1 1 1 1 1	PHELPS	2,649	2	236	1,466	0	695	48	5	5,101
POLK	PIKE	1,123	0	81	637	1	279	12	0	2,133
PULASKI 2,412 2 175 1,543 1 698 12 1 4,844 PUTNAM 308 0 35 124 0 76 0 0 543 RAILS 472 3 47 281 1 128 9 0 941 RANDOLPH 1,640 0 129 998 0 467 8 0 3,242 RAY 1,218 3 100 717 1 335 9 0 2,383 REYNOLDS 525 0 38 298 1 150 3 0 1,015 RIPLEY 1,208 1 1117 708 0 324 6 0 2,364 SALINE 1,615 6 92 907 0 343 19 0 2,982 SCHUYLER 249 0 33 82 2 0 55 5 5 0 424 SCOTLAND 265 1 46 112 0 41 1 0 466 SCOTT 3,082 3 227 2,070 2 953 20 0 6,357 SHANNON 770 0 52 418 0 172 2 0 1,414 SHELBY 455 0 51 198 0 94 5 1 804 ST CHARLES 10,886 28 1,231 6,116 2 2,491 197 3 20,954 ST CLAIR 659 3 48 344 1 134 3 1 1,193 ST FRANCOIS 4,274 4 343 2,755 2 1,293 37 0 8,708 ST LOUIS COUNTY 19,123 16 760 16,270 10 5,950 330 5 42,464 ST CHARLES 10,886 28 3,161 31,408 29 12,145 642 5 91,407 STE GENEVIEVE 832 0 69 472 1 213 66 0 1,593 STODARD 2,132 1 252 1,214 1 619 29 0 4,248 STONE 1,909 7 211 960 2 489 15 4 3,597 STULIVAN 405 1 50 287 3 117 15 1 87 STODARD 2,132 1 252 1,214 1 619 29 0 4,248 SULLIVAN 405 1 50 287 3 117 15 1 87 STONE 1,909 9 188 1,258 2 429 40 3 3,898 WASHINGTON 1,767 7 121 1,201 1 526 7 7 0 3,630 WASHIER 2,908 11 299 1,290 0 763 21 65 5,298 WASHINGTON 1,767 7 121 1,201 1 526 7 7 0 3,630 WASHIER 2,908 11 299 1,290 0 763 21 687 WRIGHT 1,852 2 162 1,062 1 487 13 2 3,581	PLATTE	3,407	7	363	2,027	1	856	61	3	6,725
PUTNAM 308 0 35 124 0 76 0 0 543 RALLS 472 3 47 281 1 128 9 0 941 RANDOLPH 1,640 0 129 998 0 467 8 0 3,242 RAY 1,218 3 100 717 1 3335 9 0 2,383 REYNOLDS 525 0 38 298 1 150 3 0 1,015 RIPLEY 1,208 1 1 117 708 0 324 6 0 0 2,364 SALINE 1,615 6 92 907 0 343 19 0 2,982 SCHUYLER 249 0 333 822 0 55 5 5 0 424 SCOTIAND 265 1 46 112 0 41 1 0 466 SCOTT 3,082 3 227,070 2 953 20 0 6,357 SHANNON 770 0 52 418 0 172 2 0 1,414 SHELBY 455 0 51 198 0 94 5 1 804 ST CHARLES 10,886 28 1,231 6,116 2 2,491 197 3 20,954 ST CLAIR 659 3 48 344 1 134 3 1 1,193 ST FRANCOIS 4,274 4 343 2,755 2 1,293 37 0 8,708 ST LOUIS CITY 19,123 16 760 16,270 10 5,950 330 5 42,464 ST LOUIS COUNTY 43,959 58 3,161 31,408 29 12,145 642 5 91,407 ST CEREVIEVE 832 0 69 472 1 213 6 0 1,593 STODARD 1,190 7 211 960 2 489 15 4 8,759 STODARD 1,190 7 211 960 1 410 7 18 87 STODARD 1,190 7 211 960 1 410 7 18 87 ST CHANCY 4,457 6 418 2,069 1 1,110 78 7 3,389 VERNON 1,532 1 157 818 1 409 11 10 78 8,748 ST CEXAS 1,772 1 143 1,011 0 452 7 3 3,389 VERNON 1,532 1 157 818 1 409 11 10 78 8,748 VERNON 1,532 1 157 818 1 409 11 10 78 8,748 VERNON 1,532 1 1 157 818 1 409 11 10 2,939 WASHINGTON 1,767 7 121 1,201 1 526 7 0 3,338 WASHINGTON 1,767 7 121 1,201 1 526 7 0 3,338 WASHINGTON 1,767 7 121 1,201 1 526 7 0 3,338 WASHINGTON 1,767 7 121 1,201 1 526 7 0 3,338 WASHINGTON 1,767 7 121 1,201 1 526 7 0 3,338 WASHINGTON 1,767 7 121 1,201 1 526 7 0 3,338 WASHINGTON 1,767 7 121 1,201 1 526 7 0 3,338 WASHINGTON 1,767 7 121 1,201 1 526 7 0 3,338 WASHINGTON 1,767 7 121 1,201 1 526 7 0 3,338 WASHINGTON 1,767 9 128 1,299 1,290 0 763 21 6 5,298 WROSTH 9,98 11 2,99 1,290 0 763 21 6 6 5,298 WROSTH 9,98 11 2,99 1,290 0 763 21 6 6 5,298 WROSTH 9,98 11 2,99 1,290 0 763 21 6 6 5,298 WROSTH 9,98 11 2,98 1,290 0 763 21 6 6 5,298 WROSTH 9,98 11 2,98 1,290 0 763 21 6 6 5,298 WROSTH 9,98 11 2,98 1,290 0 763 21 6 6 5,298	POLK	2,286	3	211	1,183	0	540	12	1	4,236
RALLS 472 3 47 281 1 128 9 0 941 RANDOLPH 1,640 0 129 998 0 467 8 0 3,242 RAY 1,218 3 100 717 1 335 9 0 2,383 REYNOLDS 525 0 38 298 1 150 3 0 1,015 RIPLEY 1,208 1 117 708 0 324 6 0 2,364 SALINE 1,615 6 92 907 0 343 19 0 2,982 SCHUYLER 249 0 33 82 0 55 5 0 424 SCOTLAND 265 1 46 112 0 41 1 0 0 465 SCOTT 3,082 3 227 2,070 2 953 20 0 6,357 SHANNON 770 0 52 418 0 172 2 0 1,414 SHELBY 455 0 51 198 0 94 5 1 804 ST CHARLES 10,886 28 1,231 6,116 2 2,491 197 3 20,954 ST CLAIR 659 3 48 344 1 134 3 1 1,193 ST FRANCOIS 4,274 4 343 2,275 2 1,293 37 0 8,708 ST ILOUIS CITY 19,123 16 760 16,270 10 5,950 330 5 42,464 ST CLOUIS COUNTY 43,959 58 3,161 31,408 29 12,145 642 5 91,407 STE GENEVIEVE 832 0 6 9 472 1 213 6 0 1,593 STODARD 2,312 1 252 1,214 1 619 29 0 4,248 STONE 1,909 7 211 960 2 489 15 4 3,597 SULLIVAN 405 1 50 287 STUNIS (1772 1 143 1,011 0 452 7 3 3,389 WARREN 1,959 9 198 13,781 1,791 15 1 879 TANNEY 1,772 1 143 1,011 0 452 7 3 3,389 WASHIGHT 1,852 2 162 1,062 1 487 113 2 3,581 WRIGHT 1,852 2 162 1,062 1 487 113 2 3,581 WRIGHT 1,852 2 162 1,062 1 487 113 2 3,581	PULASKI	2,412	2	175	1,543	1	698	12	1	4,844
RANDOLPH 1,640 0 129 998 0 467 8 0 3,242 RAY 1,218 3 100 717 1 335 9 0 2,383 REYNOLDS 525 0 38 298 1 150 3 0 1,015 RIPLEY 1,208 1 117 708 0 324 6 0 2,364 SALINE 1,615 6 92 907 0 343 19 0 2,982 SCHUYLER 249 0 33 82 0 55 5 5 0 424 SCOTLAND 265 1 46 112 0 41 1 0 466 SCOTT 3,082 3 227 2,070 2 953 20 0 6,357 SHANNON 770 0 52 418 0 172 2 0 1,414 STECHARLES 10,886 28 1,231 6,116 2 2,491 197 3 20,954 ST CLAIR 659 3 48 344 1 134 3 1 1,193 ST FRANCOIS 4,274 4 343 2,755 2 1,293 37 0 8,708 ST LOUIS COUNTY 43,959 58 3,161 31,408 29 12,145 642 5 91,407 STE GENEVIEVE 832 0 69 472 1 213 6 0 1,593 STODDARD 2,132 1 252 1,214 1 619 29 0 4,248 STONE 1,909 7 211 960 2 489 15 4 3,597 SULLIVAN 405 1 50 287 ST LANY 4 457 6 418 2,069 1 1,110 78 7 7 8,146 ST CLAIRY 4,457 6 418 2,069 1 1,110 78 7 7 8,146 STONE 1,909 7 121 960 2 489 15 4 3,597 SULLIVAN 405 1 50 287 31 1,101 0 452 7 3 3,389 VERNON 1,532 1 157 818 1 409 117 15 1 879 SULLIVAN 405 1 50 287 31 1,101 0 452 7 3 3,389 VERNON 1,532 1 157 818 1 409 11 100 78 7 8,146 STEAS 1,772 1 143 1,011 0 452 7 3 3,389 VERNON 1,532 1 157 818 1 409 11 10 2,939 WARREN 1,959 9 198 1,250 0 763 21 6 7 0 3,630 WASHIGHT 1,852 2 162 1,062 1 487 13 2 3,581 WORTH 95 0 0 8 39 0 27 0 0 0 169 WRIGHT 1,852 2 162 1,062 1 487 13 2 3,581	PUTNAM	308	0	35	124	0	76	0	0	543
RAY 1,218 3 100 717 1 335 9 0 2,383 REYNOLDS 525 0 38 298 1 150 3 0 1,015 REYNOLDS 525 0 38 298 1 150 3 0 1,015 REYNOLDS 1,615 6 92 907 0 324 6 0 0 2,364 SALINE 1,615 6 92 907 0 343 19 0 2,982 SCHUYLER 249 0 33 82 0 55 5 0 424 SCOTLAND 265 1 46 112 0 41 1 0 466 SCOTT 3,082 3 227 2,070 2 953 20 0 6,357 SHANNON 770 0 52 418 0 172 2 0 1,414 SHELBY 455 0 51 198 0 94 5 1 804 ST CHARLES 10,866 28 1,231 6,116 2 2,491 197 3 20,954 ST CLAIR 659 3 48 344 1 134 3 1 1,193 ST FRANCOIS 4,274 4 343 2,755 2 1,293 37 0 8,708 ST LOUIS CITY 19,123 16 760 16,270 10 5,950 330 5 42,464 ST CLOUIS COUNTY 43,959 58 3,161 31,408 29 12,145 642 5 91,407 STE GENEVIEVE 832 0 69 472 1 213 6 0 1,593 STODDARD 2,132 1 252 1,214 1 619 29 0 4,248 STOME 1,909 7 211 960 2 489 15 4 3,597 STANEY 4,457 6 418 2,069 1 1,110 78 7 8,146 TEXAS 1,772 1 143 1,011 0 452 7 3 3,389 WARSHNOTON 1,552 1 157 818 1 409 11 10 2,939 WARSHNOTON 1,552 1 157 818 1 409 11 10 2,939 WARSHNOTON 1,552 1 1,251 1,201 1 526 7 0 3,630 WAYNE 1,023 2 49 572 0 258 6 0 1,910 WRIGHT 1,852 2 162 1,062 1 487 13 2 3,581	RALLS	472	3	47	281	1	128	9	0	941
REYNOLDS 525 0 38 298 1 150 3 0 1,015 RIPLEY 1,208 1 1117 708 0 324 6 0 0,2364 SALINE 1,615 6 92 907 0 343 19 0 2,982 SCHUYLER 249 0 33 82 0 55 5 0 424 SCOTLAND 265 1 46 112 0 41 1 1 0 466 SCOTT 3,082 3 227 2,070 2 953 20 0 6,357 SHANNON 770 0 52 418 0 172 2 0 0 1,414 SHELBY 455 0 51 198 0 94 5 1 804 ST CHARLES 10,886 28 1,231 6,116 2 2,491 197 3 20,954 ST CLAIR 659 3 48 344 1 134 3 1 1,193 ST FRANCOIS 4,274 4 343 2,755 2 1,293 37 0 8,708 ST LOUIS CITY 19,123 16 760 16,270 10 5,950 330 5 42,464 ST CLOUIS COUNTY 39,959 58 3,161 31,408 29 12,145 642 5 91,407 STE GENEVIEVE 832 0 69 472 1 213 6 0 0 1,593 STODARD 2,132 1 252 1,214 1 619 29 0 4,248 STONE 1,909 7 211 960 2 489 15 4 3,597 STANEY 4,457 6 418 2,069 1 1,110 78 7 3 3,389 WASHINAN 1,552 2 49 572 0 258 6 0 1,910 WRIGHT 1,852 2 162 1,062 1 487 13 2 3,581 WRIGHT 1,852 2 162 1,062 1 487 13 2 3,581	RANDOLPH	1,640	0	129	998	0	467	8	0	3,242
RIPLEY 1,208 1 1117 708 0 324 6 0 2,364 SALINE 1,615 6 92 907 0 343 19 0 2,982 SCHUYLER 249 0 33 82 0 55 5 0 424 SCOTLAND 265 1 46 112 0 41 1 0 466 SCOTT 3,082 3 227 2,070 2 953 20 0 6,357 SHANNON 770 0 52 418 0 172 2 0 1,414 STELBY 455 0 51 198 0 94 5 1 804 ST CHARLES 10,886 28 1,231 6,116 2 2,491 197 3 20,954 ST CLAIR 659 3 48 344 1 134 3 1 1,193 ST FRANCOIS 4,274 4 343 2,755 2 1,293 37 0 8,708 ST LOUIS CITY 19,123 16 760 16,270 10 5,950 330 5 42,464 ST LOUIS COUNTY 43,959 58 3,161 31,408 29 12,145 642 5 91,407 STE GENEVIEVE 832 0 69 472 1 213 6 0 0 1,593 STODDARD 2,132 1 252 1,214 1 619 29 0 4,248 STONE 1,909 7 211 960 2 489 15 4 3,597 SULLIVAN 405 1 50 287 3 117 15 1 879 SULLIVAN 405 1 50 287 3 117 15 1 879 SULLIVAN 405 1 50 287 3 117 15 1 879 SULLIVAN 405 1 50 287 3 117 15 1 879 SULLIVAN 1,532 1 157 818 1 409 11 10 2,939 WASHINGTON 1,767 7 121 1,201 1 526 7 0 3,630 WASHINGTON 1,767 7 121 1,201 1 526 7 0 3,630 WASHINGTON 1,767 7 121 1,201 1 526 7 0 3,630 WASHINGTON 1,767 7 121 1,201 1 526 7 0 3,630 WASHINGTON 1,767 7 121 1,201 1 526 7 0 3,630 WASHINGTON 1,767 7 121 1,201 1 526 7 0 3,630 WASHINGTON 1,767 7 121 1,201 1 526 7 0 3,630 WASHINGTON 1,767 7 121 1,201 1 526 7 0 3,630 WASHINGTON 1,767 7 121 1,201 1 526 7 0 3,630 WASHINGTON 1,767 7 121 1,201 1 526 7 0 3,630 WASHINGTON 1,767 7 121 1,201 1 526 7 0 3,630 WASHINGTON 1,767 7 121 1,201 1 526 7 0 3,630 WASHINGTON 1,852 2 162 1,062 1 487 13 2 3,581	RAY	1,218	3	100	717	1	335	9	0	2,383
SALINE 1,615 6 92 907 0 343 19 0 2,982 SCHUYLER 249 0 33 82 0 55 5 0 424 SCOTLAND 265 1 46 112 0 41 1 0 466 SCOTLAND 770 0 52 418 0 172 2 0 1,414 SHELBY 455 0 51 198 0 94 5 1 804 ST CHARLES 10,886 28 1,231 6,116 2 2,491 197 3 20,954 ST LOUIS CITY 19,123 16 760 16,270 10 5,950 330 5 42,464 ST LOUIS COUNTY 43,959 58 3,161 31,408 29 12,145 642 5 91,407 ST GENEVIEVE 832 0 69 472 1 213 6 0 1,593 ST CODARD 2,132 1 252 1,214 1 619 29 0 4,248 ST CODARD 2,132 1 252 1,214 1 619 29 0 4,248 ST CODARD 3,163 1,772 1 143 1,011 0 452 7 3 3,389 WASHINGTON 1,767 7 121 1,201 1 526 7 0 3,630 WARREN 1,959 9 198 1,258 2 429 40 3 3,889 WASHINGTON 1,767 7 121 1,201 1 526 7 0 0 1,990 WARREN 1,959 9 0 8 39 10 27 0 0 1,990 WARREN 1,959 9 10 8 39 10 27 0 0 1,593 WASHINGTON 1,767 7 121 1,201 1 526 7 0 3,630 WASHINGTON 1,767 7 121 1,201 1 526 7 0 0 1,593 WASHINGTON 1,767 7 121 1,201 1 526 7 0 3,630 WASHINGTON 1,767 7 121 1,201 1 526 7 0 0 1,593 WASHINGTON 1,767 7 121 1,201 1 526 7 0 0 1,593 WASHINGTON 1,767 7 121 1,201 1 526 7 0 3,630 WASHINGTON 1,767 7 121 1,201 1 526 7 0 3,630 WASHINGTON 1,767 7 121 1,201 1 526 7 0 3,630 WASHINGTON 1,767 7 121 1,201 1 526 7 0 3,630 WASHINGTON 1,767 7 121 1,201 1 526 7 0 3,630 WASHINGTON 1,767 7 121 1,201 1 526 7 0 3,630 WASHINGTON 1,767 7 121 1,201 1 526 7 0 3,630 WASHINGTON 1,767 7 121 1,201 1 526 7 0 0 1,593 WASHINGTON 1,767 7 121 1,201 1 526 7 0 0 1,593 WASHINGTON 1,767 7 121 1,201 1 526 7 0 0 1,593 WASHINGTON 1,767 7 121 1,201 1 526 7 0 0 0 1,593 WASHINGTON 1,767 7 121 1,201 1 526 7 0 0 0 1,593 WASHINGTON 1,767 7 121 1,201 1 526 7 0 0 0 1,593 WASHINGTON 1,767 7 121 1,201 1 526 7 0 0 0 1,593 WASHINGTON 1,767 7 121 1,201 1 526 7 0 0 0 1,593 WASHINGTON 1,767 7 121 1,201 1 526 7 0 0 0 1,593 WASHINGTON 1,767 7 121 1,201 1 526 7 0 0 0 1,593 WASHINGTON 1,767 7 121 1,201 1 1 526 7 0 0 0 1,593 WASHINGTON 1,767 7 121 1,201 1 1 526 7 0 0 0 1,593 WASHINGTON 1,767 7 121 1,201 1 1 526 7 0 0 0 1,593 WASHINGTON 1,552 2 1 1 157 818 3 0 0 27 0 0 0 1,593 WASHINGTON 1,552 2 1 1 157 818 3 1 4 409 1 1 1 10 10 10 10 10 10 1	REYNOLDS	525	0	38	298	1	150	3	0	1,015
SCHUYLER 249 0 33 82 0 55 5 0 424 SCOTLAND 265 1 46 112 0 41 1 0 466 SCOTT 3,082 3 277 2,070 2 953 20 0 6,357 SHANNON 770 0 52 418 0 172 2 0 1,414 SHELBY 455 0 51 198 0 94 5 1 804 ST CHARLES 10,886 28 1,231 6,116 2 2,491 197 3 20,954 ST CLAIR 659 3 48 344 1 134 3 1 1,193 ST FRANCOIS 4,274 4 343 2,755 2 1,293 37 0 8,708 ST LOUIS CITY 19,123 16 760 16,270 10 5,950 330 5 42,464 ST LOUIS COUNTY 43,959 58 3,161 31,408 29 12,145 642 5 91,407 STE GENEVIEVE 832 0 69 472 1 213 6 0 0 1,593 STODDARD 2,132 1 252 1,214 1 619 29 0 4,248 ST CLAIR 4,57 6 418 2,069 1 1,110 78 7 8,146 TEXAS 1,772 1 143 1,011 0 452 7 3 3,389 WASHINGTON 1,767 7 121 1,201 1 526 7 0 3,389 WASHINGTON 1,767 7 121 1,201 1 526 7 0 3,389 WASHINGTON 1,767 7 121 1,201 1 526 7 0 0 3,389 WASHINGTON 1,767 7 121 1,201 1 526 7 0 0 1,593 WARREN 1,959 9 198 1,258 2 429 440 3 3,389 WASHINGTON 1,767 7 121 1,201 1 526 7 0 3,389 WASHINGTON 1,767 7 121 1,201 1 526 7 0 3,389 WASHINGTON 1,767 7 121 1,201 1 526 7 0 3,389 WASHINGTON 1,767 7 121 1,201 1 526 7 0 3,389 WASHINGTON 1,767 7 121 1,201 1 526 7 0 3,389 WASHINGTON 1,767 7 121 1,201 1 526 7 0 3,389 WASHINGTON 1,767 7 121 1,201 1 526 7 0 3,389 WASHINGTON 1,767 7 121 1,201 1 526 7 0 3,389 WASHINGTON 1,767 7 121 1,201 1 526 7 0 3,389 WASHINGTON 1,767 7 121 1,201 1 526 7 0 3,389 WASHINGTON 1,767 7 121 1,201 1 526 7 0 3,389 WASHINGTON 1,767 7 121 1,201 1 526 7 0 3,389 WASHINGTON 1,767 7 121 1,201 1 526 7 0 3,389 WASHINGTON 1,767 7 121 1,201 1 526 7 0 0 3,630 WASHINGTON 1,767 7 121 1,201 1 526 7 0 0 3,630 WASHINGTON 1,767 7 121 1,201 1 526 7 0 0 5,528 6 0 0 1,910 WASHINGTON 1,767 7 121 1,201 1 526 7 0 0 3,630 WASHINGTON 1,767 7 121 1,201 1 526 7 0 0 3,630 WASHINGTON 1,767 7 121 1,201 1 526 7 0 0 5,528 6 0 0 1,910 WASHINGTON 1,767 7 121 1,201 1 526 7 0 0 5,528 6 0 0 1,910 WASHINGTON 1,767 7 122 1,201 1 526 7 0 0 5,528 6 0 0 1,910 WASHINGTON 1,767 7 122 1,201 1 526 7 0 0 5,528 6 0 0 1,910 WASHINGTON 1,767 7 122 1,201 1 526 7 0 0 5,528 6 0 0 1,910 WASHINGTON 1,767 7 122 1,201 1 526 7 0 0 5,528 6 0 0 1,910 WASHINGTON 1,767 7	RIPLEY	1,208	1	117	708	0	324	6	0	2,364
SCOTLAND 265 1 466 112 0 41 1 0 466 SCOTT 3,082 3 227 2,070 2 953 20 0 6,357 SHANNON 770 0 52 418 0 172 2 0 1,414 STENDAM 770 0 52 418 0 172 2 0 1,414 STENDAM 770 0 51 198 0 94 5 1 804 STENDAM 770 1 1 1 1 1 1 1 1 1 1 1 1 1 1 1 1 1 1	SALINE	1,615	6	92	907	0	343	19	0	2,982
SCOTT 3,082 3 227 2,070 2 953 20 0 6,357 SHANNON 770 0 52 418 0 172 2 0 1,414 SHELBY 455 0 51 198 0 94 5 1 804 ST CHARLES 10,886 28 1,231 6,116 2 2,491 197 3 20,954 ST CLAIR 659 3 48 344 1 134 3 1 1,193 ST FRANCOIS 4,274 4 343 2,755 2 1,293 37 0 8,708 ST LOUIS CITY 19,123 16 760 16,270 10 5,950 330 5 42,464 ST LOUIS COUNTY 43,959 58 3,161 31,408 29 12,145 642 5 91,407 STE GENEVIEVE 832 0 69 472 1 213 6 0 1,593 STODARD 2,132 1 252 1,214 1 619 29 0 4,248 STONE 1,909 7 211 960 2 489 15 4 3,597 STONE 1,909 7 211 960 2 489 15 4 3,597 STANEY 4,457 6 418 2,069 1 1,110 78 7 8,146 TEXAS 1,772 1 143 1,011 0 452 7 3 3,389 VERNON 1,532 1 157 818 1 409 11 10 2,939 WARSHINGTON 1,767 7 121 1,201 1 526 7 0 3,630 WASHINGTON 1,767 7 121 1,201 1 526 7 0 3,630 WASHINGTON 1,767 7 121 1,201 1 526 7 0 3,630 WASHINGTON 1,767 7 121 1,201 1 526 7 0 3,630 WASHINGTON 1,767 7 121 1,201 1 526 7 0 3,630 WASHINGTON 1,767 7 121 1,201 1 526 7 0 3,630 WASHINGTON 1,767 7 121 1,201 1 526 7 0 3,630 WASHINGTON 1,767 7 121 1,201 1 526 7 0 3,630 WASHINGTON 1,767 7 121 1,201 1 526 7 0 3,630 WASHINGTON 1,767 7 121 1,201 1 526 7 0 3,630 WASHINGTON 1,767 7 121 1,201 1 526 7 0 3,630 WASHINGTON 1,767 7 121 1,201 1 526 7 0 3,630 WASHINGTON 1,767 7 121 1,201 1 526 7 0 3,630 WASHINGTON 1,767 7 121 1,201 1 526 7 0 3,630 WASHINGTON 1,767 7 121 1,201 1 526 7 0 3,630 WASHINGTON 1,767 7 121 1,201 1 526 7 0 3,630 WASHINGTON 1,767 7 121 1,201 1 526 7 0 3,630 WASHINGTON 1,767 7 121 1,201 1 526 7 0 5,598 WASHINGTON 1,767 7 121 1,201 1 526 7 0 0 0 169 WRIGHT 1,852 2 162 1,062 1 487 487 13 2 3,581	SCHUYLER	249	0	33	82	0	55	5	0	424
SHANNON         770         0         52         418         0         172         2         0         1,414           SHELBY         455         0         51         198         0         94         5         1         804           ST CLAIR         659         3         48         344         1         134         3         1         1,193           ST FRANCOIS         4,274         4         343         2,755         2         1,293         37         0         8,708           ST LOUIS CITY         19,123         16         760         16,270         10         5,950         330         5         42,464           ST LOUIS COUNTY         43,959         58         3,161         31,408         29         12,145         642         5         91,407           STE GENEVIEVE         832         0         69         472         1         213         6         0         1,593           STODDARD         2,132         1         252         1,214         1         619         29         0         4,248           STONE         1,909         7         211         960         2         489         1	SCOTLAND	265	1	46	112	0	41	1	0	466
SHELBY         455         0         51         198         0         94         5         1         804           ST CHARLES         10,886         28         1,231         6,116         2         2,491         197         3         20,954           ST CLAIR         659         3         48         344         1         134         3         1         1,193           ST FRANCOIS         4,274         4         343         2,755         2         1,293         37         0         8,708           ST LOUIS CITY         19,123         16         760         16,270         10         5,950         330         5         42,464           ST LOUIS COUNTY         43,959         58         3,161         31,408         29         12,145         642         5         91,407           STE GENEVIEVE         832         0         69         472         1         213         6         0         1,593           STODDARD         2,132         1         252         1,214         1         619         29         0         4,248           STONE         1,909         7         211         960         2         489 </td <td>SCOTT</td> <td>3,082</td> <td>3</td> <td>227</td> <td>2,070</td> <td>2</td> <td>953</td> <td>20</td> <td>0</td> <td>6,357</td>	SCOTT	3,082	3	227	2,070	2	953	20	0	6,357
ST CHARLES         10,886         28         1,231         6,116         2         2,491         197         3         20,954           ST CLAIR         659         3         48         344         1         134         3         1         1,193           ST FRANCOIS         4,274         4         343         2,755         2         1,293         37         0         8,708           ST LOUIS CITY         19,123         16         760         16,270         10         5,950         330         5         42,464           ST LOUIS CITY         19,123         16         760         16,270         10         5,950         330         5         42,464           ST LOUIS CITY         19,123         16         760         16,270         10         5,950         330         5         42,464           ST LOUIS CITY         19,123         16         760         16,270         10         5,950         330         5         42,464           ST LOUIS CITY         19,123         1         252         1,214         1         619         42         5         9,407         3         13,408         29         12,145         6         0 <td>SHANNON</td> <td>770</td> <td>0</td> <td>52</td> <td>418</td> <td>0</td> <td>172</td> <td>2</td> <td>0</td> <td>1,414</td>	SHANNON	770	0	52	418	0	172	2	0	1,414
ST CLAIR 659 3 48 344 1 134 3 1 1,193 ST FRANCOIS 4,274 4 343 2,755 2 1,293 37 0 8,708 ST LOUIS CITY 19,123 16 760 16,270 10 5,950 330 5 42,464 ST LOUIS COUNTY 43,959 58 3,161 31,408 29 12,145 642 5 91,407 STE GENEVIEVE 832 0 69 472 1 213 6 0 1,593 STODDARD 2,132 1 252 1,214 1 619 29 0 4,248 STONE 1,909 7 211 960 2 489 15 4 3,597 SULLIVAN 405 1 50 287 3 117 15 1 879 TANEY 4,457 6 418 2,069 1 1,110 78 7 8,146 TEXAS 1,772 1 143 1,011 0 452 7 3 3,389 VERNON 1,532 1 157 818 1 409 11 10 2,939 WARREN 1,959 9 198 1,258 2 429 40 3 3,898 WASHINGTON 1,767 7 121 1,201 1 526 7 0 3,630 WAYNE 1,023 2 49 572 0 258 6 0 1,910 WEBSTER 2,908 11 299 1,290 0 763 21 6 5,298 WORTH 95 0 8 39 0 27 0 0 169 WRIGHT 1,852 2 162 1,062 1 487 13 2 3,581	SHELBY	455	0	51	198	0	94	5	1	804
ST FRANCOIS	ST CHARLES	10,886	28	1,231	6,116	2	2,491	197	3	20,954
ST LOUIS CITY 19,123 16 760 16,270 10 5,950 330 5 42,464 5T LOUIS COUNTY 43,959 58 3,161 31,408 29 12,145 642 5 91,407 STE GENEVIEVE 832 0 69 472 1 213 6 0 1,593 STODDARD 2,132 1 252 1,214 1 619 29 0 4,248 STONE 1,909 7 211 960 2 489 15 4 3,597 SULLIVAN 405 1 50 287 3 117 15 1 879 TANEY 4,457 6 418 2,069 1 1,110 78 7 8,146 TEXAS 1,772 1 143 1,011 0 452 7 3 3,389 WERNON 1,532 1 157 818 1 409 11 10 2,939 WARREN 1,959 9 198 1,258 2 429 40 3 3,898 WASHINGTON 1,767 7 121 1,201 1 526 7 0 3,630 WAYNE 1,023 2 49 572 0 258 6 0 1,910 WEBSTER 2,908 11 299 1,290 0 763 21 6 5,298 WORTH 95 0 8 39 0 27 0 0 169 WRIGHT 1,852 2 162 1,062 1 487 13 2 3,581	ST CLAIR	659	3	48	344	1	134	3	1	1,193
ST LOUIS COUNTY	ST FRANCOIS	4,274	4	343	2,755	2	1,293	37	0	8,708
STE GENEVIEVE 832 0 69 472 1 213 6 0 1,593 STODDARD 2,132 1 252 1,214 1 619 29 0 4,248 STONE 1,909 7 211 960 2 489 15 4 3,597 SULLIVAN 405 1 50 287 3 117 15 1 879 TANEY 4,457 6 418 2,069 1 1,110 78 7 8,146 TEXAS 1,772 1 143 1,011 0 452 7 3 3,389 WERNON 1,532 1 157 818 1 409 11 10 2,939 WARREN 1,959 9 198 1,258 2 429 40 3 3,898 WASHINGTON 1,767 7 121 1,201 1 526 7 0 3,630 WAYNE 1,023 2 49 572 0 258 6 0 1,910 WEBSTER 2,908 11 299 1,290 0 763 21 6 5,298 WORTH 95 0 8 39 0 27 0 0 169 WRIGHT 1,852 2 162 1,062 1 487 13 2 3,581	ST LOUIS CITY	19,123	16	760	16,270	10	5,950	330	5	42,464
STODDARD         2,132         1         252         1,214         1         619         29         0         4,248           STONE         1,909         7         211         960         2         489         15         4         3,597           SULLIVAN         405         1         50         287         3         117         15         1         879           TANEY         4,457         6         418         2,069         1         1,110         78         7         8,146           TEXAS         1,772         1         143         1,011         0         452         7         3         3,389           VERNON         1,532         1         157         818         1         409         11         10         2,939           WARREN         1,959         9         198         1,258         2         429         40         3         3,898           WASHINGTON         1,767         7         121         1,201         1         526         7         0         3,630           WAYNE         1,023         2         49         572         0         258         6         0	ST LOUIS COUNTY	43,959	58	3,161	31,408	29	12,145	642	5	91,407
STODDARD         2,132         1         252         1,214         1         619         29         0         4,248           STONE         1,909         7         211         960         2         489         15         4         3,597           SULLIVAN         405         1         50         287         3         117         15         1         879           TANEY         4,457         6         418         2,069         1         1,110         78         7         8,146           TEXAS         1,772         1         143         1,011         0         452         7         3         3,389           VERNON         1,532         1         157         818         1         409         11         10         2,939           WARREN         1,959         9         198         1,258         2         429         40         3         3,898           WASHINGTON         1,767         7         121         1,201         1         526         7         0         3,630           WAYNE         1,023         2         49         572         0         258         6         0	STE GENEVIEVE	832	0	69	472	1	213	6	0	1,593
SULLIVAN         405         1         50         287         3         117         15         1         879           TANEY         4,457         6         418         2,069         1         1,110         78         7         8,146           TEXAS         1,772         1         143         1,011         0         452         7         3         3,389           VERNON         1,532         1         157         818         1         409         11         10         2,939           WARREN         1,959         9         198         1,258         2         429         40         3         3,898           WASHINGTON         1,767         7         121         1,201         1         526         7         0         3,630           WAYNE         1,023         2         49         572         0         258         6         0         1,910           WEBSTER         2,908         11         299         1,290         0         763         21         6         5,298           WORTH         95         0         8         39         0         27         0         0         169<	STODDARD	2,132	1	252	1,214	1	619	29	0	4,248
TANEY 4,457 6 418 2,069 1 1,110 78 7 8,146 TEXAS 1,772 1 143 1,011 0 452 7 3 3,389 VERNON 1,532 1 157 818 1 409 11 10 2,939 WARREN 1,959 9 198 1,258 2 429 40 3 3,898 WASHINGTON 1,767 7 121 1,201 1 526 7 0 3,630 WAYNE 1,023 2 49 572 0 258 6 0 1,910 WEBSTER 2,908 11 299 1,290 0 763 21 6 5,298 WORTH 95 0 8 39 0 27 0 0 169 WRIGHT 1,852 2 162 1,062 1 487 13 2 3,581	STONE	1,909	7	211	960	2	489	15	4	3,597
TEXAS 1,772 1 143 1,011 0 452 7 3 3,389 VERNON 1,532 1 157 818 1 409 11 10 2,939 WARREN 1,959 9 198 1,258 2 429 40 3 3,898 WASHINGTON 1,767 7 121 1,201 1 526 7 0 3,630 WAYNE 1,023 2 49 572 0 258 6 0 1,910 WEBSTER 2,908 11 299 1,290 0 763 21 6 5,298 WORTH 95 0 8 39 0 27 0 0 169 WRIGHT 1,852 2 162 1,062 1 487 13 2 3,581	SULLIVAN	405	1	50	287	3	117	15	1	879
VERNON         1,532         1         157         818         1         409         11         10         2,939           WARREN         1,959         9         198         1,258         2         429         40         3         3,898           WASHINGTON         1,767         7         121         1,201         1         526         7         0         3,630           WAYNE         1,023         2         49         572         0         258         6         0         1,910           WEBSTER         2,908         11         299         1,290         0         763         21         6         5,298           WORTH         95         0         8         39         0         27         0         0         169           WRIGHT         1,852         2         162         1,062         1         487         13         2         3,581	TANEY	4,457	6	418	2,069	1	1,110	78	7	8,146
VERNON         1,532         1         157         818         1         409         11         10         2,939           WARREN         1,959         9         198         1,258         2         429         40         3         3,898           WASHINGTON         1,767         7         121         1,201         1         526         7         0         3,630           WAYNE         1,023         2         49         572         0         258         6         0         1,910           WEBSTER         2,908         11         299         1,290         0         763         21         6         5,298           WORTH         95         0         8         39         0         27         0         0         169           WRIGHT         1,852         2         162         1,062         1         487         13         2         3,581	TEXAS	1,772	1	143	1,011	0	452	7	3	3,389
WARREN       1,959       9       198       1,258       2       429       40       3       3,898         WASHINGTON       1,767       7       121       1,201       1       526       7       0       3,630         WAYNE       1,023       2       49       572       0       258       6       0       1,910         WEBSTER       2,908       11       299       1,290       0       763       21       6       5,298         WORTH       95       0       8       39       0       27       0       0       169         WRIGHT       1,852       2       162       1,062       1       487       13       2       3,581	VERNON	+	1		-	1	409	11	10	2,939
WASHINGTON     1,767     7     121     1,201     1     526     7     0     3,630       WAYNE     1,023     2     49     572     0     258     6     0     1,910       WEBSTER     2,908     11     299     1,290     0     763     21     6     5,298       WORTH     95     0     8     39     0     27     0     0     169       WRIGHT     1,852     2     162     1,062     1     487     13     2     3,581	WARREN						429		3	3,898
WAYNE     1,023     2     49     572     0     258     6     0     1,910       WEBSTER     2,908     11     299     1,290     0     763     21     6     5,298       WORTH     95     0     8     39     0     27     0     0     169       WRIGHT     1,852     2     162     1,062     1     487     13     2     3,581	WASHINGTON	+		121			526	7	0	3,630
WEBSTER         2,908         11         299         1,290         0         763         21         6         5,298           WORTH         95         0         8         39         0         27         0         0         169           WRIGHT         1,852         2         162         1,062         1         487         13         2         3,581	WAYNE	+						6	0	1,910
WORTH         95         0         8         39         0         27         0         0         169           WRIGHT         1,852         2         162         1,062         1         487         13         2         3,581	WEBSTER	2,908	11	299	1,290	0	763	21	6	5,298
WRIGHT 1,852 2 162 1,062 1 487 13 2 3,581	WORTH									169
	WRIGHT									3,581
	NOT AVAILABLE			0	10	0	5			24

### TABLE 17 MAGI PARENTS/ADULTS APRIL 2022

	MHF	ТМН	MPW	EXTENDED WOMEN'S HEALTH	UNINSURED WOMEN'S HEALTH	ADULT EXPANSION	TOTAL PARENTS/ ADULTS
STATEWIDE	115,000	12	73,200	4,922	9,244	172,110	374,488
ADAIR	431	0	335	20	28	685	1,499
ANDREW	184	0	137	9	19	331	680
ATCHISON	61	0	45	4	7	101	218
AUDRAIN	596	0	371	35	62	788	1,852
BARRY	820	0	533	35	62	1,285	2,735
BARTON	270	0	172	6	26	409	883
BATES	313	0	194	15	20	458	
				_			1,002
BENTON	395	0	201	14	29	627	1,266
BOLLINGER	275	0	173	19	24	431	922
BOONE	2,632	1	1,697	148	264	4,195	8,937
BUCHANAN	2,014	1	1,336	96	177	2,529	6,153
BUTLER	1,352	0	895	47	97	1,874	4,265
CALDWELL	184	0	115	6	10	230	545
CALLAWAY	803	0	499	33	68	1,191	2,594
CAMDEN	785	0	483	29	57	1,322	2,676
CAPE GIRARDEAU	1,328	0	929	59	103	2,122	4,541
CARROLL	154	0	103	5	11	239	512
CARTER	169	0	139	8	15	300	631
CASS	1,512	0	922	68	137	2,181	4,820
CEDAR	362	0	253	10	22	559	1,206
CHARITON	116	0	67	4	6	169	362
CHRISTIAN	1,480	0	1,101	80	136	2,385	5,182
CLARK	133	0	83	6	7	183	412
CLAY	3,417	0	2,304	143	244	4,827	10,935
CLINTON	336	0	206	20	22	424	1,008
COLE	1,260	0	859	56	132	1,786	4,093
COOPER	256	0	219	10	22	436	943
CRAWFORD	618	0	360	31	36	898	1,943
DADE	138	0	80	6	12	226	462
DALLAS	394	0	239	17	22	534	1,206
DAVIESS	130	0	99	10	13	249	501
DE KALB	125	0	88	7	10	198	428
DENT	418	0	224	9	22	630	1,303
DOUGLAS	361	0	225	14	27	460	1,087
DUNKLIN	1,121	0	621	39	70	1,379	3,230
FRANKLIN	1,788	0	1,053	65	144	2,632	5,682
GASCONADE	224	0	153	9	15	408	809
GENTRY	96	0	74	8	9	161	348
GREENE	5,647	1	4,413	294	473	9,144	19,972
	204	0	124	6	16	313	663
GRUNDY			94				
HARRISON	153 522	0		7	10 43	238 772	502 1,676
HENRY HICKORY			318	21	43		
	205	0	111	7		329	661
HOLT	55	0	46	2	5	107	215
HOWARD	143	0	127	6	20	258	554
HOWELL	1,194	0	761	62	83	1,801	3,901
IRON	298	0	156	12	18	391	875
JACKSON	15,792	3	9,115	599	1,129	22,432	49,070
JASPER	2,773	0	1,873	119	232	4,063	9,060
JEFFERSON	3,840	0	2,227	141	275	5,315	11,798
JOHNSON	750	0	469	32	54	1,039	2,344
KNOX	67	0	43	2	6	114	232
LACLEDE	940	0	666	49	54	1,349	3,058
LAFAYETTE	613	0	353	29	34	848	1,877
LAWRENCE	889	0	666	35	80	1,371	3,041
LEWIS	167	0	83	6	12	221	489
LINCOLN	1,149	0	632	41	85	1,354	3,261
LINN	261	0	180	13	24	408	886
LIVINGSTON	289	0	221	18	27	428	983
MACON	276	0	241	17	21	477	1,032
MADISON	300	0	218	9	20	457	1,004

### TABLE 17 MAGI PARENTS/ADULTS APRIL 2022

MARIES MARION MCDONALD	MHF 148	тмн		EXTENDED WOMEN'S	UNINSURED WOMEN'S	ADULT	TOTAL PARENTS/
MARION MCDONALD		ТМН					
MARION MCDONALD	148		MPW	HEALTH	HEALTH	EXPANSION	ADULTS
MCDONALD		0	90	6	8	234	486
MCDONALD	596	0	407	31	65	981	2,080
	653	0	390	23	45	803	1,914
MERCER	57	0	31	4	2	97	191
MILLER	572	0	402	32	50	946	2,002
MISSISSIPPI	373	0	222	19	23	523	1,160
MONITEAU	221	0	164	18	24	388	815
MONROE	169	0	115	10	13	241	548
MONTGOMERY	210	0	113	14	16	334	687
MORGAN	504	0	288	22	28	746	1,588
NEW MADRID	468	0	279	26	29	568	1,370
NEWTON	1,336	0	809	67	108	1,914	4,234
NODAWAY	213	0	168	15	26	355	777
OREGON	300	0	184	17	24	444	969
OSAGE	122	0	91	6	12	188	419
OZARK	257	0	133	10	22	374	796
PEMISCOT	654	0	369	27	37	800	1,887
PERRY	293	0	200	8	24	434	959
PETTIS	924	0	740	45	82	1,426	3,217
PHELPS	892	0	556	39	73	1,552	3,112
PIKE	365	0	210	15	31	484	1,105
PLATTE	1,146	2	761	55	86	1,511	3,561
POLK	677	0	414	29	49	1,067	2,236
PULASKI	846	0	585	37	64	1,231	2,763
PUTNAM	71	0	72	5	5	152	305
RALLS	158	0	108	4	13	242	525
RANDOLPH	576	0	380	25	59	896	1,936
RAY	445	0	270	18	19	596	1,348
REYNOLDS	179	0	111	7	8	294	599
RIPLEY	434	0	247	24	29	599	1,333
SALINE	500	0	272	20	40	607	1,439
SCHUYLER	56	0	45	4	10	125	240
SCOTLAND	66	0	38	3	8	107	222
SCOTT	1,052	0	766	38	100	1,490	3,446
SHANNON	220	0	132	9	17	342	720
SHELBY	137	0	77	5	10	186	415
ST CHARLES	3,485	0	2,069	175	300	5,224	11,253
ST CLAIR	214	1	102	11	17	363	708
ST FRANCOIS	1,649	0	998	53	129	2,302	5,131
ST LOUIS CITY	7,454	1	4,637	253	703	12,643	25,691
ST LOUIS COUNTY	15,578	2	9,658	613	1,415	24,528	51,794
STE GENEVIEVE	286	0	166	15	25	415	907
STODDARD	704	0	489	38	63	960	2,254
STONE	604	0	423	28	36	987	2,078
SULLIVAN	128	0	93	6	6	178	411
TANEY	1,287	0	952	76	92	2,218	4,625
TEXAS	599	0	367	26	34	870	1,896
VERNON	467	0	340	17	34	665	1,523
WARREN	672	0	357	21	45	966	2,061
WASHINGTON	685	0	410	18	43	917	2,001
WAYNE	336	0	192	16	27	475	1,046
WEBSTER	794	0	572	63	59	1,179	2,667
WORTH	31	0	22	2	0	1,179	2,667
	555	0	389	27		801	
WRIGHT NOT AVAILABLE	4	0	389	0	38 0	11	1,810 16

#### TABLE 18 NON-MAGI AGED, BLIND AND DISABLED APRIL 2022

	SSI-SP,		NON-		TICKET TO		TOTAL
	SP ONLY	BP, SAB	SPENDDOWN	SPENDDOWN	WORK	NC, VENDOR	PERSONS
STATEWIDE	21	3,597	179,744	31,017	2,168	40,932	257,479
ADAIR	1	17	835	167	22	138	1,180
ANDREW	0	4	261	61	0	68	394
ATCHISON	0	2	124	43	5	43	217
AUDRAIN	0	18	919	205	9	154	1,305
BARRY	0	21	1,339	205	8	200	1,773
BARTON	0	3	406	79	5	141	634
BATES	0	12	527	134	6	118	797
BENTON	0	16	881	159	5	209	1,270
BOLLINGER	0	4	504	108	4	202	822
BOONE	0	65	4,091	791	95	531	5,573
BUCHANAN	0	49	3,433	584	44	608	4,718
BUTLER	1	42	2,680	442	20	589	3,774
CALDWELL	0	4	197	41	2	72	316
CALLAWAY	1	15	1,143	235	15	215	1,624
CAMDEN	0	14	1,107	250	17	174	1,562
CAPE GIRARDEAU	0	49	2,141	370	29	681	3,270
CARROLL	0	5	281	70	1	68	425
CARTER	0	1	376	73	7	79	536
CASS	0	40	1,728	350	22	493	2,633
CEDAR	0	6	624	116	6	162	914
CHARITON	0	5	192	40	1	150	388
CHRISTIAN	0	<u>26</u>	1,567 161	235 39	14 1	402 48	2,244 255
CLARK CLAY	0	114	3,774	810	68	741	5,507
CLINTON	0	114	358	74	9	163	617
COLE	0	44	1,907	339	42	356	2,688
COOPER	0	9	491	124	9	141	774
CRAWFORD	0	24	1,020	189	5	287	1,525
DADE	0	4	265	53	1	57	380
DALLAS	0	16	729	124	3	153	1,025
DAVIESS	0	4	230	36	3	39	312
DE KALB	0	4	269	55	5	122	455
DENT	0	10	812	147	9	156	1,134
DOUGLAS	1	4	557	100	3	100	765
DUNKLIN	1	33	2,301	285	12	668	3,300
FRANKLIN	0	44	2,393	506	33	557	3,533
GASCONADE	0	10	398	76	9	134	627
GENTRY	0	4	162	68	8	35	277
GREENE	1	204	9,449	1,403	129	1,740	12,926
GRUNDY	0	6	396	83	9	144	638
HARRISON	1	5	336	89	5	70	506
HENRY	0	12	1,070	158	14	184	1,438
HICKORY	0	4	386	65	4	55	514
HOLT	0	2	113	22	2	46	185
HOWARD	0	4	295	65	7	51	422
HOWELL	0	22	2,123	291	14	475	2,925
IRON	1	11	607	88	3	309	1,019
JACKSON	2	551	20,983	3,402	224	3,979	29,141
JASPER	0	67	4,539	835	35	751	6,227
JEFFERSON	0	86	4,331	910	44	1,145	6,516
JOHNSON	0	23	957	176	11	231	1,398
KNOX	0	3	111	24	0	71	209
LACLEDE	0	30	1,447	234	13	206	1,930
LANAPENCE	0	16	887	184	14	428	1,529
LAWRENCE	0	18	1,369	257	4	235	1,883
LEWIS	0	5	271	63	4	96	439
LINCOLN	1	22	1,318	278	21	402	2,042
LINN	0	3	484	92	7	142	728
LIVINGSTON	0	9	570	76	13	253	921
MACON	0	15	424	119	12	134	704
MADISON	0	13	593	131	4	268	1,009

#### TABLE 18 NON-MAGI AGED, BLIND AND DISABLED APRIL 2022

	SSI-SP,		NON-		TICKET TO		TOTAL
	SP ONLY	BP, SAB	SPENDDOWN	SPENDDOWN	WORK	NC, VENDOR	PERSONS
MARIES	1	5	219	48	1	67	341
MARION	0	14	1,259	227	24	531	2,055
MCDONALD	0	5	723	135	0	80	943
MERCER	0	0	99	20	2	32	153
MILLER	0	16	916	203	15	201	1,351
MISSISSIPPI	0	12	808	125	5	171	1,121
MONITEAU	0	2	341	67	0	68	478
MONROE	1	6	232	91	2	98	430
MONTGOMERY	0	11	384	92	0	125	612
MORGAN	0	11	922	167	12	140	1,252
NEW MADRID	1	16	921	149	1	294	1,382
NEWTON	0	29	1,727	337	20	403	2,516
NODAWAY	0	10	435	104	10	108	667
OREGON	0	5	797	101	2	117	1,022
OSAGE	0	13	215	43	5	68	344
OZARK	0	3	473	56	0	236	768
PEMISCOT	0	16	1,295	142	11	316	1,780
PERRY	0	7	492	140	18	144	801
PETTIS	0	27	1,607	321	24	629	2,608
PHELPS	0	24	1,696	310	27	367	2,424
PIKE	0	16	616	142	3	145	922
PLATTE	0	27	1,014	179	34	296	1,550
POLK	1	12	1,198	211	14	351	1,787
PULASKI	0	15	1,216	194	12	128	1,565
PUTNAM	0	6	140	45	1	49	241
RALLS	0	5	258	73	3	82	421
RANDOLPH	0	12	1,043	204	11	379	1,649
RAY	0	9	516	126	10	118	779
REYNOLDS	0	4	416	72	7	89	588
RIPLEY	0	10	928	150	2	200	1,290
SALINE	0	11	841	167	7	222	1,248
SCHUYLER	0	0	144	33	1	29	207
SCOTLAND	0	3	95	19	2	8	127
SCOTT	0	36	2,062	334	26	602	3,060
SHANNON	0	6	517	78	6	93	700
SHELBY	0	3	189	46	5	67	310
ST CHARLES	0	96	4,242	951	131	881	6,301
ST CLAIR	0	12	439	85	5	71	612
ST FRANCOIS	1	71	3,209	527	28	1,082	4,918
ST LOUIS CITY	2	308	17,233	2,036	138	2,981	22,698
ST LOUIS COUNTY	1	607	21,670	3,609	297	5,783	31,967
STE GENEVIEVE	0	5	411	104	6	175	701
STODDARD	0	25	1,469	275	9	404	2,182
STONE	0	5	802	123	4	88	1,022
SULLIVAN	0	2	225	45	5	116	393
TANEY	0	37	1,841	245	18	302	2,443
TEXAS	0	12	1,023	190	4	192	1,421
VERNON	0	15	948	167	10	217	1,357
WARREN	0	24	820	155	12	99	1,110
WASHINGTON	0	29	1,449	248	9	263	1,998
WAYNE	1	17	823	149	2	135	1,127
WEBSTER	0	21	1,082	168	5	253	1,529
WORTH	0	0	48	20	4	18	90
WRIGHT	1	12	990		8	148	1,296
	0	0	24		0		
NOT AVAILABLE	1 0	U	24	4	U	2	30

### TABLE 19 QUALIFIED MEDICARE BENEFICIARY, SPECIFIED LOW-INCOME MEDICARE BENEFICIARY APRIL 2022

	ONAR ONLY	QMB AND MHABD	TOTAL	CLAAD CAULY	SLMB AND	TOTAL
STATEWIDE	QMB ONLY		QMB PERSONS	SLMB ONLY 22.867	MHABD 16 365	SLMB PERSONS 39.132
ADAIR	<b>13,376</b>	<b>97,176</b> 500	<b>110,552</b> 559	<b>22,867</b> 85	<b>16,265</b> 65	150
ANDREW	25	148	173	51	32	83
ATCHISON	9	80	89	34	27	61
AUDRAIN	67	478	545	94	98	192
BARRY	130	715	845	253	99	352
BARTON	46	257	303	93	30	123
BATES	61	308	369	101	52	153
BENTON	88	541	629	164	73	237
BOLLINGER	34	343	377	64	54	118
BOONE	249	1,902	2,151	361	336	697
BUCHANAN	277	1,649	1,926	351	289	640
BUTLER	145	1,555	1,700	267	261	528
CALDWELL	33	119	152	44	20	64
CALLAWAY	188	614	802	159	89	248
CAMDEN	102	542	644	159	101	260
CAPE GIRARDEAU	141	1,301	1,442	273	247	520
CARROLL	21	180	201	42	25	67
CARTER	21	240	261	49	43	92
CASS	148	887	1,035	262	189	451
CEDAR	77	358	435	89	74	163
CHARITON	16	158	174	25	25	50
CHRISTIAN	131	875	1,006	291	144	435
CLARK	14	106	120	28	20	48
CLAY	304	1,836	2,140	513	368	881
CLINTON	38	198	236	53	49	102
COLE	143	958	1,101	202	194	396
COOPER	27	279	306	75	77	152
CRAWFORD	82	606	688	166	113	279
DADE	35	143	178	65	37	102
DALLAS	86	425	511	129	56	185
DAVIESS	14	125	139	52	18	70
DE KALB	27	210	237	54	35	89
DENT	36	460	496	83	69	152
DOUGLAS	70	342	412	115	41	156
DUNKLIN	126	1,378	1,504	215	217	432
FRANKLIN	205	1,325	1,530	453	229	682
GASCONADE	28	227	255	57	44	101
GENTRY	19	105	124	30	28	58
GREENE	718	4,757	5,475	1,301	707	2,008
GRUNDY	31	245	276	50	45	95
HARRISON	41	199	240	40	54	94
HENRY	71	572	643	145	81	226
HICKORY	59	207	266	89	32	121
HOLT	6	66	72	19		37
HOWARD	24	185	209	39	23	62
HOWELL	238	1,304	1,542	388	178	566
IRON	33	400	433	73		121
JACKSON	1,443	10,096	11,539	2,517	1,634	4,151
JASPER	405	2,418	2,823	595	401	996
JEFFERSON	396	2,291	2,687	676		1,119
JOHNSON	63	465	528	125	95	220
KNOX	13	79	92	17	24	41
LACLEDE	138	781	919	244		369
LAFAYETTE	53	556	609	134		264
LAWRENCE	146	772	918	243	92	335
LEWIS	26	160	186	34	27	61
LINCOLN	122	725	847	203		331
LINN	43	274	317	66		123
LIVINGSTON	33	347	380	57	53	110
MACON	30	256	286	52		115
MADISON	33	386	419	81	86	167

TABLE 19
QUALIFIED MEDICARE BENEFICIARY, SPECIFIED LOW-INCOME MEDICARE BENEFICIARY
APRIL 2022

		QMB AND	TOTAL		SLMB AND	TOTAL
	QMB ONLY	MHABD	QMB PERSONS	SLMB ONLY	MHABD	SLMB PERSONS
MARIES	25	140	165	46	25	71
MARION	49	790	839	115	123	238
MCDONALD	86	353	439	117	60	177
MERCER	11	53	64	10	13	23
MILLER	74	506	580	151	106	257
MISSISSIPPI	38	488	526	76	84	160
MONITEAU	25	164	189	48	45	93
MONROE	26	167	193	28	40	68
MONTGOMERY	29	232	261	58	49	107
MORGAN	74	526	600	136	84	220
NEW MADRID	44	598	642	76	98	174
NEWTON	177	944	1,121	302	182	484
NODAWAY	67	243	310	60	54	114
OREGON	55	494	549	101	40	141
OSAGE	13	136	149	30	28	58
OZARK	50	312	362	81	44	125
PEMISCOT	57	786	843	115	111	226
PERRY	28	304	332	51	69	120
PETTIS	129	1,066	1,195	191	160	351
PHELPS	113	930	1,043	187	166	353
PIKE	51	380	431	83	80	163
PLATTE	77	480	557	137	110	247
POLK	96	717	813	190	119	309
PULASKI	81	552	633	141	78	219
PUTNAM	13	95	108	22	26	48
RALLS	17	162	179	24	30	54
RANDOLPH	75	671	746	109	114	223
RAY	36	268	304	85	60	145
REYNOLDS	26	246	272	38	48	86
RIPLEY	47	529	576	97	112	209
SALINE	46	476	522	96	73	169
SCHUYLER	7	101	108	23	8	31
SCOTLAND	6	54	60	15	10	25
SCOTT	135	1,213	1,348	235	249	484
SHANNON	33	342	375	65	40	105
SHELBY	15	118	133	23	25	48
ST CHARLES	340	1,982	2,322	574	416	990
ST CLAIR	37	238	275	51	47	98
ST FRANCOIS	270	1,851	2,121	402	305	707
ST LOUIS CITY	872	8,909	9,781	1,319	1,143	2,462
ST LOUIS COUNTY	1,375	11,767	13,142	2,412	1,972	4,384
STE GENEVIEVE	31	261	292			119
STODDARD	103	933	1,036		173	355
STONE	88	434	522	210	52	262
SULLIVAN	17	175	192			72
TANEY	190	1,023	1,213	363	139	502
TEXAS	118	584	702	169	118	287
VERNON	79	532	611	121	104	225
WARREN	44	418	462	111	69	180
WASHINGTON	85	737	822	167	109	276
WAYNE	58	482	540		84	175
WEBSTER	135	597	732	258		332
WORTH	9	36	45	13	14	27
WRIGHT	107	559	666		71	248
NOT AVAILABLE	0	8	8			5
INO I AVAILABLE	U	٥	0	٥ ع		)

Figure 5
MO HealthNet Recipients

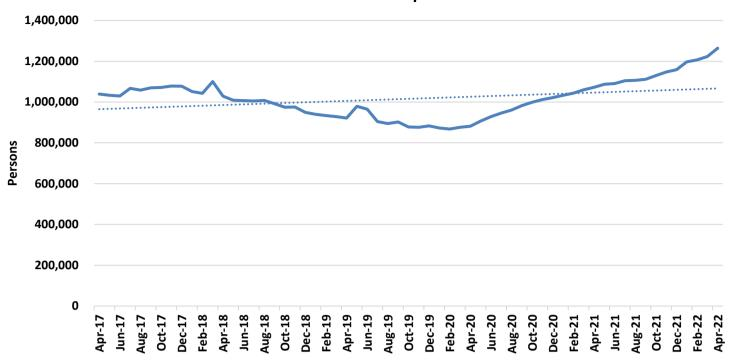


Figure 6
MO HealthNet Payments

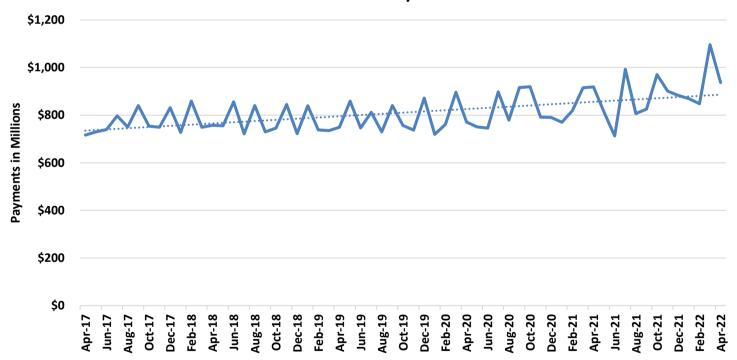
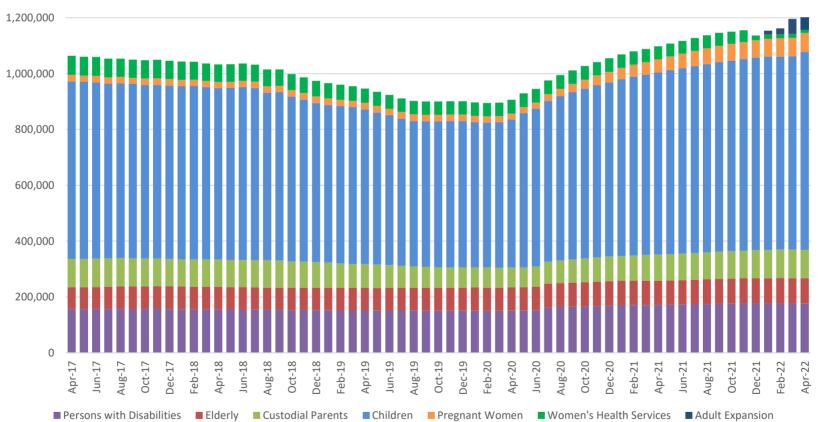


TABLE 20
MO HEALTHNET PERSONS ELIGIBLE AT MONTH END
APRIL 30, 2022

					CHANGE FROM	CHANGE FROM	CHANGE FROM
	APR-30-2022	MAR-31-2022	FEB-28-2022	APR-30-2021	LAST MONTH	2 MONTHS AGO	LAST YEAR
PERSONS WITH DISABILITIES	175,466	175,341	175,817	172,792	0.1%	-0.2%	1.5%
ELDERLY	91,180	90,906	90,770	89,295	0.3%	0.5%	2.1%
CUSTODIAL PARENTS	99,594	105,128	102,161	92,564	-5.3%	-2.5%	7.6%
CHILDREN	686,484	708,263	691,945	661,511	-3.1%	-0.8%	3.8%
PREGNANT WOMEN	34,320	71,395	68,651	54,898	-51.9%	-50.0%	-37.5%
ADULT EXPANSION	169,785	83,686	70,909	N/A	N/A	N/A	N/A
TOTAL	1,256,829	1,234,719	1,200,253	1,071,060	1.8%	4.7%	17.3%
WOMEN'S HEALTH SERVICES (WHS)	12,522	13,670	14,298	46,401	-8.4%	-12.4%	-73.0%
TOTAL+WHS	1,269,351	1,248,389	1,214,551	1,117,461	1.7%	2.8%	8.7%

Note: Eligible persons who did not meet spenddown or who did not pay a premium are not included.

Figure 7
MO HealthNet Persons Eligible at Month End



#### **TARIF 21 MO HEALTHNET RECIPIENTS AND PAYMENTS - GRAND TOTAL APRIL 2022**

**CAPITATION: 969.176** 

**ELIGIBILITY CATEGORY: ALL CATEGORIES** NUMBER OF ELIGIBLES ENROLLED ON 04/30/22: 1,256,829

COST PER UNITS OF UNITS PER COST PER **EXPENDITURES** RECIPIENTS RECIPIENT SERVICE RECIPIENT SERVICE **NURSING FACILITIES** \$90,816,761.63 20,945 \* \$4,335.96 145,900 7.0 \$622.46 HOSPITALS \$93,500,382.86 94,444 \* \$990.01 956,518 10.1 \$97.75 INPATIENT \$683.00 \$47,663,651.20 5,709 \$8,348.86 69,786 **OUTPATIENT** \$45,836,731.66 92,550 \$495.26 886,732 9.6 \$51.69 DENTAL SERVICES \$492,479.04 3,718 \* \$132.46 9,414 2.5 \$52.31 PHARMACY \$123,445,525.94 290,726 \* \$424.61 1,299,394 \$95.00 4.5 PART D - COPAYS \$232,690.66 42,776 \* \$0.77 \$5.44 304,062 7.1 PHYSICIAN RELATED \$35,649,742.94 155,040 \* \$229.94 1,498,751 9.7 \$23.79 **PHYSICIAN** \$252,136.79 2,685 \$93.91 5,448 2.0 \$46.28 CLINIC 105,036 1,287,442 \$18.42 \$23,721,065.20 \$225.84 **FAMILY PLANNING** \$1,485,277.09 17,456 \$85.09 17,959 1.0 \$82.70 X-RAY AND LAB \$1,967,382.51 18,139 \$108.46 82,530 4.6 \$23.84 NURSE PRACTITIONER \$11,608.70 213 \$54.50 413 1.9 \$28.11 **PODIATRY** \$297,979.82 5,204 \$57.26 9,774 1.9 \$30.49 CRNA SERVICES \$129.14 \$64.57 1.0 \$64.57 **RURAL HEALTH CLINICS** \$2,834,644.71 21,900 \$129.44 31,738 \$89.31 CASE MANAGEMENT \$5,965.38 \$91.78 1.0 \$89.04 65 67 FED QUALIFIED HEALTH CARE 17,881 \$257.34 49,594 \$4,601,411.85 \$92.78 PSYCHOLOGIST SERVICES \$472,141.75 4,314 \$109.44 13,784 3.2 \$34.25 IN-HOME SERVICES \$72,140,035.91 56,344 \* \$1,280.35 16,210,247 287.7 \$4.45 \$22.48 HOME HEALTH SERVICES \$301,607.03 486 \$620.59 13,414 27.6 ADULT DAY HEALTH CARE \$2.99 \$1,855,611.28 1,279 \$1,450.83 620,565 485.2 AGED AND DISABLED WAIVER \$4.77 \$5,607,421.68 10,503 \$533.89 1,175,785 PERSONAL CARE \$61,997,516.32 52,974 \$1,170.34 14,082,423 265.8 \$4.40 \$204,053.71 AIDS WAIVER \$45.90 51 \$4,001.05 4,446 87.2 PHYSICAL DISABLED WAIVER \$1,538,749.37 163 \$9,440.18 158,547 972.7 \$9.71 \$1,060.11 INDEPENDENT LIVING WAIVER \$627,582.44 \$4.06 592 154,625 261.2 **FAMILY CARE GIVING WAIVER** \$0.00 \$0.00 \$0.00 0.0 **BRAIN INJURY WAIVER** \$7,494.08 \$832.68 442 49.1 9 \$16.95 REHAB AND SPECIALTY SERVICES \$20,859,504.46 1,195,376 \* \$17.45 3,431,249 2.9 \$6.08 **AUDIOLOGY SERVICES** \$11,347.51 233 \$48.70 2.2 \$22.03 **OPTOMETRIC SERVICES** 13,545 \$374,296.04 5,660 \$66.13 2.4 \$27.63 **DURABLE MEDICAL EQUIPMENT** \$4,438,752.66 19,089 \$232.53 1,366,014 71.6 \$3.25 AMBULANCE SERVICES \$4,504,468.87 11,281 \$399.30 224,730 19.9 \$20.04 REHABILITATION CENTER \$125.60 \$14,820.61 118 2,275 19.3 \$6.51 HOSPICE \$7,071,720.91 1,655 \$4,272.94 51,134 30.9 \$138.30 NON-EMERGENCY TRANS 1,192,888 \$3.70 \$2.49 \$4,418,664.76 1,771,782 NON-PARTICIPATING PROV \$16.11 \$2,915.92 \$45.56 181 **COMPREHENSIVE DAY REHAB** \$0.00 \$0.00 \$0.00 0.0 DISEASE MANAGEMENT 1,073 \$22,517.18 294 \$76.59 3.7 \$20.99 **BUY-IN PREMIUMS** \$28,197,520.30 157,192 \*\* \$179.38 PART-A \$814,121.10 1,694 \$480.59 PART-B \$27,383,399.20 155,498 \$176.10 MENTAL HEALTH SERVICES \$152,975,261.42 61,097 \* \$2,503.81 4,933,898 80.8 \$31.00 PRIVATE HOME ICF/ID \$521,406.57 \$7,667.74 2,174 32.0 \$239.84 ID/DD WAIVER \$90,979,466.16 9,289 \$9,794.32 2,067,454 222.6 \$44.01 **PSYCH REHAB-PRIVATE** \$7,072,310.45 5,556 \$1,272.91 226,985 40.9 \$31.16 CSTAR - PRIVATE \$2,349,567.24 \$547.17 \$13.80 4,294 170,309 39.7 TARGETED CASE MANAGEMENT 744,899 \$6,437,862.49 17,386 \$370.29 42.8 \$8.64 **COMMUNITY SUPPORT WAIVER** \$5.67 \$8,927,060.14 3,677 \$2,427.81 1,575,638 428.5 CERT COMM BEHAV HLTH CLINC \$36,687,588.37 32,234 \$1,138.16 146,439 4.5 \$250.53 PRIVATE PSYCH CARE UNDER AGE 22 \$0.00 0 \$0.00 0.0 \$0.00 STATE INSTITUTIONS \$16,036,485.93 5,912 \* \$2,712.53 198,823 33.6 \$80.66 **ICF/INTELLECTUAL DISABILITIES** \$6,420,191.91 242 \$26,529.72 7,621 31.5 \$842.43 MENTAL HOSPITAL \$14,031.64 \$14,031.64 28 28.0 \$501.13 **PSYCH CARE UNDER AGE 22** 387 \$247.58 \$95,811.58 9 \$10,645.73 43.0 **PSYCH REHAB-PUBLIC** 0 0.0 \$0.00 **CSTAR - PUBLIC** \$0.00 \$0.00 0 \$0.00 0 0.0 TARGETED CASE MANAGEMENT \$1,269,345.60 4,438 \$286.02 146,915 33.1 \$8.64 FSD CASE MANAGEMENT \$8,237,105.20 1,285 \$6,410.20 43,872 34.1 \$187.75 **EPSDT SERVICES** \$9,692,626.45 \$418.36 1,380,395 59.6 \$7.02 23,168 \* **EPSDT SCREENINGS** \$1,141,411.91 966 \$1,181.59 94,641 98.0 \$12.06 **EPSDT REFERRAL SERVICES** \$8,551,214.54 22,623 \$377.99 1,285,754 56.8 \$6.65 **EPSDT TARGETED CASE MGMT** \$0.00 0 \$0.00 0 0.0 \$0.00 MANAGED CARE PREMIUMS \$292,547,803.89 969,176 \* \$301.85 TOTAL 1,264,047 \* \$740.94 \$936,586,821.43

<sup>&#</sup>x27;Unduplicated total. \*\* Recipients are not added to the total.

<sup>1)</sup> Total expenditures do not include \$110,653.96

<sup>2)</sup> The number of eligibles enrolled on the last day of the month is a point in time count of eligibles active on that date.

<sup>3)</sup> Capitation information provides the number of unduplicated individuals for which a claim was paid/adjusted during the month.

<sup>6)</sup> Managed Care enrollment includes both current and prior period enrollment paid in this month. Enrollment may appear higher than previous reports due to

DSS FSD/MHD Monthly Management Report prior period adjustments in the Managed Care rates.

#### **ELIGIBILITY CATEGORY: OLD AGE ASSISTANCE** NUMBER OF ELIGIBLES ENROLLED ON 04/30/22: 78,045

	EXPENDITURES	RECIPIENTS	COST PER RECIPIENT	UNITS OF SERVICE	UNITS PER RECIPIENT	COST PER SERVICE
NURSING FACILITIES	\$57,772,537.06	13,950 *	\$4,141.40	100,516	7.2	\$574.76
HOSPITALS	\$7,888,140.13	14,170 *	\$556.68	177,972	12.6	\$44.32
INPATIENT OUTPATIENT	\$3,145,728.72 \$4,742,411.41	372 14,027	\$8,456.26 \$338.09	6,017 171,955	16.2 12.3	\$522.81 \$27.58
301171112111	Ş+,/+Z,+11.+1	14,027	\$330.03	171,555	12.5	\$27.50
DENTAL SERVICES	\$95,532.05	828 *	\$115.38	1,435	1.7	\$66.57
PHARMACY	\$3,785,836.11	10,716 *	\$353.29	118,466	11.1	\$31.96
PART D - COPAYS	\$81,623.99	16,378 *	\$4.98	115,553	7.1	\$0.71
PHYSICIAN RELATED	\$5,182,890.68	33,673 *	\$153.92	319,476	9.5	\$16.22
PHYSICIAN	\$61,251.91	803	\$76.28	1,799	2.2	\$34.05
CLINIC FAMILY PLANNING	\$3,851,993.10	26,447	\$145.65	284,329	10.8	\$13.55
X-RAY AND LAB	\$170.64 \$266,369.36	3,284	\$42.66 \$81.11	14,652	1.0 4.5	\$42.66 \$18.18
NURSE PRACTITIONER	\$3,810.64	116	\$32.85	204	1.8	\$18.68
PODIATRY	\$76,695.02	2,113	\$36.30	3,699	1.8	\$20.73
CRNA SERVICES	\$94.87	1	\$94.87	1	1.0	\$94.87
RURAL HEALTH CLINICS	\$529,370.95	6,343	\$83.46	8,758	1.4	\$60.44
CASE MANAGEMENT	\$0.00	0	\$0.00	0	0.0	\$0.00
FED QUALIFIED HEALTH CARE	\$355,543.80	1,833	\$193.97	4,298	2.3	\$82.72
PSYCHOLOGIST SERVICES	\$37,590.39	789	\$47.64	1,732	2.2	\$21.70
IN-HOME SERVICES	\$29,301,846.60	22,511 *	\$1.301.67	6,388,708	283.8	\$4.59
HOME HEALTH SERVICES	\$24,303.91	49	\$496.00	879	17.9	\$27.65
ADULT DAY HEALTH CARE	\$259,324.82	154	\$1,683.93	53,174	345.3	\$4.88
AGED AND DISABLED WAIVER	\$5,293,303.24	9,813	\$539.42	1,101,207	112.2	\$4.81
PERSONAL CARE	\$23,663,873.92	21,030	\$1,125.24	5,225,007	248.5	\$4.53
AIDS WAIVER	\$30,428.03	8	\$3,803.50	376	47.0	\$80.93
PHYSICAL DISABLED WAIVER	\$0.00	0	\$0.00	0	0.0	\$0.00
INDEPENDENT LIVING WAIVER	\$30,612.68	17	\$1,800.75	8,065	474.4	\$3.80
FAMILY CARE GIVING WAIVER BRAIN INJURY WAIVER	\$0.00 \$0.00	0	\$0.00 \$0.00	0	0.0	\$0.00 \$0.00
						·
REHAB AND SPECIALTY SERVICES	\$8,305,063.26	79,336 *	\$104.68	723,210	9.1	\$11.48
AUDIOLOGY SERVICES  OPTOMETRIC SERVICES	\$5,241.74 \$94.048.67	78 1,621	\$67.20 \$58.02	155 3,116	2.0 1.9	\$33.82 \$30.18
DURABLE MEDICAL EQUIPMENT	\$635,576.40	5,559	\$114.33	440,951	79.3	\$1.44
AMBULANCE SERVICES	\$845,115.97	3,607	\$234.30	70,237	19.5	\$12.03
REHABILITATION CENTER	\$7,801.12	54	\$144.47	1,257	23.3	\$6.21
HOSPICE	\$5,357,930.24	1,317	\$4,068.28	40,300	30.6	\$132.95
NON-EMERGENCY TRANS	\$1,355,611.37	78,736	\$17.22	167,019	2.1	\$8.12
NON-PARTICIPATING PROV	\$1,030.26	27	\$38.16	46	1.7	\$22.40
COMPREHENSIVE DAY REHAB DISEASE MANAGEMENT	\$0.00 \$2.707.49	0 40	\$0.00 \$67.69	0 129	0.0 3.2	\$0.00 \$20.99
			·	123	3.2	<del>\$20.33</del>
PART-A	\$8,621,961.50 \$780,770.10	46,274 ** 1,626	\$186.32 \$480.18			
PART-B	\$7,841,191.40	44,648	\$175.62			
MENTAL HEALTH SERVICES	\$11,588,557.99	2,966 *	\$3,907.13	253,966	85.6	\$45.63
PRIVATE HOME ICF/ID	\$44,174.94	6	\$7,362.49	186	31.0	\$237.50
ID/DD WAIVER	\$8,711,269.79	860	\$10,129.38	152,994	177.9	\$56.94
PSYCH REHAB-PRIVATE	\$557,826.18	460	\$1,212.67	21,627	47.0	\$25.79
CSTAR - PRIVATE	\$53,316.40	150	\$355.44	3,977	26.5	\$13.41
TARGETED CASE MANAGEMENT	\$355,881.60	849	\$419.18	41,190	48.5	\$8.64
COMMUNITY SUPPORT WAIVER	\$149,880.88	56	\$2,676.44	27,093	483.8	\$5.53
CERT COMM BEHAV HLTH CLINC PRIVATE PSYCH CARE UNDER AGE 22	\$1,716,208.20 \$0.00	1,311	\$1,309.08 \$0.00	6,899	5.3	\$248.76 \$0.00
	Ţ5.65	, in the second	Ψ0.00	ŭ	0.0	·
STATE INSTITUTIONS	\$2,005,819.23	262 *	\$7,655.80	9,774	37.3	\$205.22
ICF/INTELLECTUAL DISABILITIES	\$1,926,443.27	78	\$24,697.99	2,183	28.0	\$882.48
MENTAL HOSPITAL	\$14,031.64	1 0	\$14,031.64	28	28.0	\$501.13
PSYCH CARE UNDER AGE 22 PSYCH REHAB-PUBLIC	\$0.00 \$0.00	0	\$0.00 \$0.00	0	0.0	\$0.00 \$0.00
CSTAR - PUBLIC	\$0.00	0	\$0.00	0	0.0	\$0.00
TARGETED CASE MANAGEMENT	\$65,344.32	183	\$357.07	7,563	41.3	\$8.64
FSD CASE MANAGEMENT	\$0.00	0	\$0.00	0	0.0	\$0.00
EPSDT SERVICES	\$100,269.13	406 *	\$246.97	7,346	18.1	\$13.65
EPSDT SCREENINGS	\$0.00	0	\$0.00	0	0.0	\$0.00
EPSDT REFERRAL SERVICES	\$100,269.13	406	\$246.97	7,346	18.1	\$13.65
EPSDT TARGETED CASE MGMT	\$0.00	0	\$0.00	0	0.0	\$0.00
MANAGED CARE PREMIUMS	\$0.00	0 *	\$0.00			
TOTAL		22.5=2.4	44.0:2.2			
TOTAL	\$134,730,077.73	83,576 *	\$1,612.07			

<sup>\*</sup> Unduplicated total.

\*\* Recipients are not added to the total.

#### **ELIGIBILITY CATEGORY: MO HEALTHNET FOR FAMILIES - ADULTS & CHILDREN** NUMBER OF ELIGIBLES ENROLLED ON 04/30/22: 299,167

	EXPENDITURES	RECIPIENTS	COST PER RECIPIENT	UNITS OF SERVICE	UNITS PER RECIPIENT	COST PER SERVICE
NURSING FACILITIES	\$152,395.54	23 *	\$6,625.89	191	8.3	\$797.88
HOSPITALS INPATIENT	\$4,122,116.25	10,428 *	\$395.29	54,601	5.2	\$75.50
OUTPATIENT	\$2,085,849.68 \$2,036,266.57	161 10,361	\$12,955.59 \$196.53	3,838 50,763	23.8 4.9	\$543.47 \$40.11
COTTATIENT	\$2,030,200.37	10,301	\$190.55	30,703	4.5	340.11
DENTAL SERVICES	\$10,912.47	56 *	\$194.87	239	4.3	\$45.66
PHARMACY	\$23,846,849.11	72,260 *	\$330.01	204,538	2.8	\$116.59
PART D - COPAYS	\$1,365.36	323 *	\$4.23	1,975	6.1	\$0.69
PHYSICIAN RELATED	\$1,256,213.65	8,732 *	\$143.86	38,478	4.4	\$32.65
PHYSICIAN	\$4,864.47	64	\$76.01	111	1.7	\$43.82
CLINIC	\$572,734.54	2,068	\$276.95	28,326	13.7	\$20.22
FAMILY PLANNING	\$377,248.66	4,823	\$78.22	4,786	1.0	\$78.82
X-RAY AND LAB	\$43,160.08	486	\$88.81	1,439	3.0	\$29.99
NURSE PRACTITIONER	\$128.31	2 18	\$64.16 \$187.57	2	1.0	\$64.16 \$91.25
PODIATRY  CRNA SERVICES	\$3,376.24 \$0.00	0	\$187.57	37 0	0.0	\$91.25
RURAL HEALTH CLINICS	\$54,303.01	311	\$174.61	438	1.4	\$123.98
CASE MANAGEMENT	\$30.00	1	\$30.00	1	1.0	\$30.00
FED QUALIFIED HEALTH CARE	\$195,040.42	1,499	\$130.11	3,224	2.2	\$60.50
PSYCHOLOGIST SERVICES	\$5,327.92	47	\$113.36	114	2.4	\$46.74
	4					
IN-HOME SERVICES	\$256,973.14	225 *	\$1,142.10	61,685	274.2	\$4.17
HOME HEALTH SERVICES	\$1,033.37	4	\$258.34	37	9.3	\$27.93
ADULT DAY HEALTH CARE AGED AND DISABLED WAIVER	\$961.36	1 1	\$961.36 \$31.05	394	394.0 5.0	\$2.44 \$6.21
PERSONAL CARE	\$31.05 \$254,443.83	215	\$1,183.46	61,090	284.1	\$4.17
AIDS WAIVER	\$0.00	0	\$0.00	01,090	0.0	\$0.00
PHYSICAL DISABLED WAIVER	\$0.00	0	\$0.00	0	0.0	\$0.00
INDEPENDENT LIVING WAIVER	\$503.53	3	\$167.84	159	53.0	\$3.17
FAMILY CARE GIVING WAIVER	\$0.00	0	\$0.00	0	0.0	\$0.00
BRAIN INJURY WAIVER	\$0.00	0	\$0.00	0	0.0	\$0.00
	4004 F00 C0	212 752 *	40.54	201.001	1.0	40.50
REHAB AND SPECIALTY SERVICES AUDIOLOGY SERVICES	\$201,599.60 \$64.17	312,762 *	\$0.64 \$16.04	391,384	1.3	\$0.52 \$12.83
OPTOMETRIC SERVICES	\$3,893.06	61	\$16.04	162	2.7	\$12.83
DURABLE MEDICAL EQUIPMENT	\$67,325.83	194	\$347.04	6,510	33.6	\$10.34
AMBULANCE SERVICES	\$90,016.31	130	\$692.43	3,227	24.8	\$27.89
REHABILITATION CENTER	\$391.55	1	\$391.55	59	59.0	\$6.64
HOSPICE	\$17,014.36	3	\$5,671.45	110	36.7	\$154.68
NON-EMERGENCY TRANS	\$22,894.32	312,738	\$0.07	381,311	1.2	\$0.06
NON-PARTICIPATING PROV	\$0.00	0	\$0.00	0	0.0	\$0.00
COMPREHENSIVE DAY REHAB	\$0.00	0	\$0.00	0	0.0	\$0.00
DISEASE MANAGEMENT	\$0.00	0	\$0.00	0	0.0	\$0.00
BUY-IN PREMIUMS	\$22,113.00	88 **	\$251.28			
PART-A PART-B	\$0.00 \$22,113.00	0 88	\$0.00 \$251.28			
MENTAL HEALTH SERVICES	\$6.185.920.32	7,390 *	\$837.07	158,016	21.4	\$39.15
PRIVATE HOME ICF/ID	\$0.00	0	\$0.00	0	0.0	\$0.00
ID/DD WAIVER	\$71,300.58	60	\$1,188.34	6,701	111.7	\$10.64
PSYCH REHAB-PRIVATE	\$508,378.73	549	\$926.01	11,455	20.9	\$44.38
CSTAR - PRIVATE	\$532,114.78	1,133	\$469.65	40,626	35.9	\$13.10
TARGETED CASE MANAGEMENT	\$306,668.07	1,188	\$258.14	35,406	29.8	\$8.66
COMMUNITY SUPPORT WAIVER	\$239,178.35	116	\$2,061.88	45,806	394.9	\$5.22
CERT COMM BEHAV HLTH CLINC PRIVATE PSYCH CARE UNDER AGE 22	\$4,528,279.81 \$0.00	4,624 0	\$979.30 \$0.00	18,022	3.9 0.0	\$251.26 \$0.00
THIVITET STOTE SINCE ON SERVINGE EE	\$0.00		\$0.00		0.0	\$0.00
STATE INSTITUTIONS	\$104,251.39	388 *	\$268.69	9,004	23.2	\$11.58
ICF/INTELLECTUAL DISABILITIES	\$0.00	0	\$0.00	0	0.0	\$0.00
MENTAL HOSPITAL	\$0.00	0	\$0.00	0	0.0	\$0.00
PSYCH CARE UNDER AGE 22	\$0.00	0	\$0.00	0	0.0	\$0.00
PSYCH REHAB-PUBLIC CSTAR - PUBLIC	\$0.00 \$0.00	0	\$0.00 \$0.00	0	0.0	\$0.00 \$0.00
TARGETED CASE MANAGEMENT	\$77,552.64	387	\$200.39	8,976	23.2	\$8.64
FSD CASE MANAGEMENT	\$26,698.75	1	\$26,698.75	28	28.0	\$953.53
EPSDT SERVICES	\$1,358,509.78	3,839 *	\$353.87	232,064	60.5	\$5.85
EPSDT SCREENINGS	\$1,358,509.78	3,839 * 196	\$353.87	232,064	152.1	\$5.85
EPSDT REFERRAL SERVICES	\$1,010,459.85	3,706	\$272.66	202,261	54.6	\$5.00
EPSDT TARGETED CASE MGMT	\$0.00	0	\$0.00	0	0.0	\$0.00
MANAGED CARE PREMIUMS	\$78,106,033.38	311,654 *	\$250.62			
			·			
TOTAL	\$115,625,252.99	317,388 *	\$364.30			

<sup>\*</sup> Unduplicated total.

\*\* Recipients are not added to the total.

### ELIGIBILITY CATEGORY: MO HEALTHNET FOR FAMILIES - ADULTS NUMBER OF ELIGIBLES ENROLLED ON 04/30/22: 94,369

NURSING FACILITIES	\$146,944.81	RECIPIENTS  22 *	\$6,679.31	SERVICE 190	RECIPIENT	SERVICE
			Q 0 1 0 1 0 E	130	8.6	\$773.39
LIOCDITALC	¢2.027.267.20	C 450 *	Ć427.74	42.000	6.5	¢67.22
HOSPITALS INPATIENT	\$2,827,367.38 \$1,248,875.53	6,459 * 115	\$437.74 \$10,859.79	42,000 3,034	6.5 26.4	\$67.32 \$411.63
OUTPATIENT	\$1,578,491.85	6,417	\$245.99	38,966	6.1	\$40.51
	Ţ = / C · C / · C = · C C	9,1=1	¥= .0.00	55,655		·
DENTAL SERVICES	\$5,567.39	28 *	\$198.84	101	3.6	\$55.12
PHARMACY	\$14,585,384.27	36,789 *	\$396.46	133,302	3.6	\$109.42
PART D - COPAYS	\$1,310.51	311 *	\$4.21	0	0.0	\$0.00
	91,310.31	311	·			·
PHYSICIAN RELATED	\$885,431.04	5,177 *	\$171.03	27,951	5.4	\$31.68
PHYSICIAN CLINIC	\$3,494.13	36	\$97.06	79	2.2 15.1	\$44.23 \$20.07
FAMILY PLANNING	\$427,522.12 \$227,938.81	1,413 2,560	\$302.56 \$89.04	21,298 2,621	1.0	\$20.07
X-RAY AND LAB	\$33,918.13	349	\$97.19	1,117	3.2	\$30.37
NURSE PRACTITIONER	\$128.31	2	\$64.16	2	1.0	\$64.16
PODIATRY	\$3,250.60	16	\$203.16	34	2.1	\$95.61
CRNA SERVICES	\$0.00	0	\$0.00	0	0.0	\$0.00
RURAL HEALTH CLINICS CASE MANAGEMENT	\$38,532.25 \$30.00	222	\$173.57 \$30.00	320	1.4 1.0	\$120.41 \$30.00
FED QUALIFIED HEALTH CARE	\$30.00	1,026	\$30.00	2,400	2.3	\$30.00 \$61.19
PSYCHOLOGIST SERVICES	\$3,750.31	28	\$133.94	79	2.8	\$47.47
IN-HOME SERVICES	\$254,807.35	221 *	\$1,152.97	61,300	277.4	\$4.16
HOME HEALTH SERVICES	\$556.43	2	\$278.22	27	13.5	\$20.61
ADULT DAY HEALTH CARE	\$961.36	1	\$961.36	394	394.0	\$2.44
AGED AND DISABLED WAIVER	\$31.05	1	\$31.05	5	5.0	\$6.21
PERSONAL CARE	\$252,754.98	213	\$1,186.64	60,715	285.0	\$4.16
AIDS WAIVER	\$0.00	0	\$0.00	0	0.0	\$0.00
PHYSICAL DISABLED WAIVER INDEPENDENT LIVING WAIVER	\$0.00 \$503.53	0 3	\$0.00 \$167.84	0 159	0.0 53.0	\$0.00 \$3.17
FAMILY CARE GIVING WAIVER	\$0.00	0	\$0.00	0	0.0	\$0.00
BRAIN INJURY WAIVER	\$0.00	0	\$0.00	0	0.0	\$0.00
REHAB AND SPECIALTY SERVICES	\$106,280.85	98,588 *	\$1.08	136,614	1.4	\$0.78
AUDIOLOGY SERVICES	\$22.45	36,388	\$22.45	130,014	1.0	\$22.45
OPTOMETRIC SERVICES	\$2,763.13	41	\$67.39	109	2.7	\$25.35
DURABLE MEDICAL EQUIPMENT	\$14,672.68	120	\$122.27	4,365	36.4	\$3.36
AMBULANCE SERVICES	\$65,267.73	103	\$633.67	2,294	22.3	\$28.45
REHABILITATION CENTER	\$0.00	0	\$0.00	0	0.0	\$0.00
HOSPICE NON-EMERGENCY TRANS	\$12,689.24 \$10.865.62	98,572	\$6,344.62 \$0.11	79 129,766	39.5 1.3	\$160.62 \$0.08
NON-PARTICIPATING PROV	\$10,863.02	98,372	\$0.00	0	0.0	\$0.00
COMPREHENSIVE DAY REHAB	\$0.00	0	\$0.00	0	0.0	\$0.00
DISEASE MANAGEMENT	\$0.00	0	\$0.00	0	0.0	\$0.00
BUY-IN PREMIUMS	\$22,113.00	88 **	\$251.28			
PART-A	\$0.00	0	\$0.00			
PART-B	\$22,113.00	88	\$251.28			
MENTAL HEALTH SERVICES	\$1,995,727.81	2,717 *	\$734.53	43,889	16.1	\$45.47
PRIVATE HOME ICF/ID	\$0.00	0	\$0.00	0	0.0	\$0.00
ID/DD WAIVER	\$0.00	0	\$0.00	0	0.0	\$0.00
PSYCH REHAB-PRIVATE CSTAR - PRIVATE	\$120,896.87 \$415,365.91	174 1,069	\$694.81 \$388.56	3,618 32,821	20.8 30.7	\$33.42 \$12.66
TARGETED CASE MANAGEMENT	\$7,513.41	30	\$250.45	854	28.5	\$8.80
COMMUNITY SUPPORT WAIVER	\$4,892.68	3	\$1,630.89	686	228.7	\$7.13
CERT COMM BEHAV HLTH CLINC	\$1,447,058.94	1,493	\$969.23	5,910	4.0	\$244.85
PRIVATE PSYCH CARE UNDER AGE 22	\$0.00	0	\$0.00	0	0.0	\$0.00
STATE INSTITUTIONS	\$3,481.92	12 *	\$290.16	403	33.6	\$8.64
ICF/INTELLECTUAL DISABILITIES	\$0.00	0	\$0.00	0	0.0	\$0.00
MENTAL HOSPITAL	\$0.00	0	\$0.00	0	0.0	\$0.00
PSYCH CARE UNDER AGE 22	\$0.00	0	\$0.00	0	0.0	\$0.00
PSYCH REHAB-PUBLIC CSTAR - PUBLIC	\$0.00 \$0.00	0	\$0.00 \$0.00	0	0.0	\$0.00 \$0.00
TARGETED CASE MANAGEMENT	\$3,481.92	12	\$290.16	403	33.6	\$0.00 \$8.64
FSD CASE MANAGEMENT	\$0.00	0	\$0.00	0	0.0	\$0.00
EPSDT SERVICES	\$9,207.61	31 *	\$297.02	51	1.6	\$180.54
EPSDT SCREENINGS	\$0.00	0	\$0.00	0	0.0	\$0.00
EPSDT REFERRAL SERVICES	\$9,207.61	31	\$297.02	51	1.6	\$180.54
EPSDT TARGETED CASE MGMT	\$0.00	0	\$0.00	0	0.0	\$0.00
LESUT TANGETED CASE MIGINIT						
MANAGED CARE PREMIUMS	\$35,963,104.19	98,267 *	\$365.97			

<sup>\*</sup> Unduplicated total.

<sup>\*\*</sup> Recipients are not added to the total.

 $<sup>\</sup>ensuremath{^{***}}$  MO HealthNet for Families activity for both parent and child are in the parent total.

### ELIGIBILITY CATEGORY: MO HEALTHNET FOR FAMILIES - CHILDREN NUMBER OF ELIGIBLES ENROLLED ON 04/30/22: 204,798

	EXPENDITURES	RECIPIENTS	COST PER RECIPIENT	UNITS OF SERVICE	UNITS PER RECIPIENT	COST PER SERVICE
NURSING FACILITIES	\$5,450.73	1 *	\$5,450,73	JERVICE 1	1.0	\$5,450.73
NONSING PACIENTES	\$3,430.73	1	\$5,450.75		1.0	\$3,430.7
HOSPITALS	\$1,294,748.87	3,969 *	\$326.22	12,601	3.2	\$102.75
INPATIENT	\$836,974.15	46	\$18,195.09	804	17.5	\$1,041.01
OUTPATIENT	\$457,774.72	3,944	\$116.07	11,797	3.0	\$38.80
DENTAL SERVICES	\$5,345.08	28 *	\$190.90	138	4.9	\$38.73
	\$5,5 T.5T.65		Ų 130.30	100		<del>, , , , , , , , , , , , , , , , , , , </del>
PHARMACY	\$9,261,464.84	35,471 *	\$261.10	71,236	2.0	\$130.01
PART D - COPAYS	\$54.85	12 *	\$4.57	0	0.0	\$0.00
DUVCICIANI DEL ATED	¢270.702.64	2 555 *	Ć404 20	10.527	2.0	ć2F 2
PHYSICIAN RELATED PHYSICIAN	\$370,782.61 \$1,370.34	3,555 * 28	\$104.30 \$48.94	10,527 32	3.0 1.1	\$35.22 \$42.82
CLINIC	\$1,570.34	655	\$221.70	7,028	10.7	\$20.66
FAMILY PLANNING	\$149,309.85	2,263	\$65.98	2,165	1.0	\$68.97
X-RAY AND LAB	\$9,241.95	137	\$67.46	322	2.4	\$28.70
NURSE PRACTITIONER	\$0.00	0	\$0.00	0	0.0	\$0.00
PODIATRY	\$125.64	2	\$62.82	3	1.5	\$41.88
CRNA SERVICES	\$0.00	0	\$0.00	0	0.0	\$0.00
RURAL HEALTH CLINICS	\$15,770.76	89	\$177.20	118	1.3	\$133.65
CASE MANAGEMENT	\$0.00	0	\$0.00	0	0.0	\$0.00
FED QUALIFIED HEALTH CARE	\$48,174.04	473	\$101.85	824	1.7	\$58.46
PSYCHOLOGIST SERVICES	\$1,577.61	19	\$83.03	35	1.8	\$45.07
IN-HOME SERVICES	\$2,165.79	4 *	\$541.45	385	96.3	\$5.63
HOME HEALTH SERVICES	\$476.94	2	\$238.47	10	5.0	\$47.69
ADULT DAY HEALTH CARE	\$0.00	0	\$0.00	0	0.0	\$0.00
AGED AND DISABLED WAIVER	\$0.00	0	\$0.00	0	0.0	\$0.00
PERSONAL CARE	\$1,688.85	2	\$844.43	375	187.5	\$4.50
AIDS WAIVER	\$0.00	0	\$0.00	0	0.0	\$0.00
PHYSICAL DISABLED WAIVER	\$0.00	0	\$0.00	0	0.0	\$0.00
INDEPENDENT LIVING WAIVER	\$0.00	0	\$0.00	0	0.0	\$0.00
FAMILY CARE GIVING WAIVER	\$0.00	0	\$0.00	0	0.0	\$0.00
BRAIN INJURY WAIVER	\$0.00	0	\$0.00	0	0.0	\$0.00
REHAB AND SPECIALTY SERVICES	\$95,318.75	214,174 *	\$0.45	254,770	1.2	\$0.37
AUDIOLOGY SERVICES	\$41.72	3	\$13.91	4	1.3	\$10.43
OPTOMETRIC SERVICES	\$1,129.93	20	\$56.50	53	2.7	\$21.32
DURABLE MEDICAL EQUIPMENT	\$52,653.15	74	\$711.53	2,145	29.0	\$24.55
AMBULANCE SERVICES	\$24,748.58	27	\$916.61	933	34.6	\$26.53
REHABILITATION CENTER	\$391.55	1	\$391.55	59	59.0	\$6.64
HOSPICE	\$4,325.12	1	\$4,325.12	31	31.0	\$139.52
NON-EMERGENCY TRANS	\$12,028.70	214,166	\$0.06	251,545	1.2	\$0.05
NON-PARTICIPATING PROV	\$0.00	0	\$0.00	0	0.0	\$0.00
COMPREHENSIVE DAY REHAB	\$0.00	0	\$0.00	0	0.0	\$0.00
DISEASE MANAGEMENT	\$0.00	0	\$0.00	0	0.0	\$0.00
BUY-IN PREMIUMS	\$0.00	0 **	\$0.00			
PART-A	\$0.00	0	\$0.00			
PART-B	\$0.00	0	\$0.00			
MENTAL HEALTH SERVICES	\$4,190,192.51	4,673 *	\$896.68	114,127	24.4	\$36.72
PRIVATE HOME ICF/ID	\$0.00	0	\$0.00	0	0.0	\$0.00
ID/DD WAIVER	\$71,300.58	60	\$1,188.34	6,701	111.7	\$10.64
PSYCH REHAB-PRIVATE	\$387,481.86	375	\$1,033.28	7,837	20.9	\$49.44
CSTAR - PRIVATE TARGETED CASE MANAGEMENT	\$116,748.87 \$299,154.66	1,158	\$1,824.20 \$258.34	7,805 34,552	122.0 29.8	\$14.96 \$8.66
COMMUNITY SUPPORT WAIVER	\$299,134.66	113	\$2,073.32	45,120	399.3	\$5.19
CERT COMM BEHAV HLTH CLINC	\$3,081,220.87	3,131	\$984.10	12,112	3.9	\$254.39
PRIVATE PSYCH CARE UNDER AGE 22	\$0.00	0	\$0.00	0	0.0	\$0.00
	,					
STATE INSTITUTIONS	\$100,769.47	376 *	\$268.00	8,601	22.9	\$11.72
ICF/INTELLECTUAL DISABILITIES	\$0.00	0	\$0.00	0	0.0	\$0.00
MENTAL HOSPITAL	\$0.00	0	\$0.00	0	0.0	\$0.00
PSYCH CARE UNDER AGE 22	\$0.00	0	\$0.00	0	0.0	\$0.00
PSYCH REHAB-PUBLIC	\$0.00	0	\$0.00	0	0.0	\$0.00
CSTAR - PUBLIC TARGETED CASE MANAGEMENT	\$0.00	0 375	\$0.00	0 9 E 7 2	0.0 22.9	\$0.00 \$9.60
TARGETED CASE MANAGEMENT FSD CASE MANAGEMENT	\$74,070.72 \$26,698.75	3/5	\$197.52 \$26,698.75	8,573 28	22.9	\$8.64 \$953.53
130 CASE MANAGEMENT	\$20,030.73	1	720,030.73	20	20.0	<i>233</i> 3.33
EPSDT SERVICES	\$1,349,302.17	3,808 *	\$354.33	232,013	60.9	\$5.82
EPSDT SCREENINGS	\$348,049.93	196	\$1,775.76	29,803	152.1	\$11.68
EPSDT REFERRAL SERVICES	\$1,001,252.24	3,675	\$272.45	202,210	55.0	\$4.95
EPSDT TARGETED CASE MGMT	\$0.00	0	\$0.00	0	0.0	\$0.00
	440		4.4			
MANAGED CARE PREMIUMS	\$42,142,929.19	213,387 *	\$197.50			

<sup>\*</sup> Unduplicated total.

<sup>\*\*</sup> Recipients are not added to the total.

### ELIGIBILITY CATEGORY: PERMANENTLY & TOTALLY DISABLED NUMBER OF ELIGIBLES ENROLLED ON 04/30/22: 169,466

HOSPITALS INPATIENT OUTPATIENT	\$32,555,571.32 \$52,486,650.05	6,895 *	\$4,721.62	<b>SERVICE</b> 44,129	RECIPIENT 6.4	\$737.74
INPATIENT		.,	. ,	,		
INPATIENT	¢E2 406 6E0 0E					
	_	42,738 *	\$1,228.10	526,626	12.3	\$99.67
OUTTAILLET	\$23,808,655.09 \$28.677.994.96	3,086 42,138	\$7,715.05 \$680.57	32,828 493,798	10.6 11.7	\$725.25 \$58.08
	\$28,077,334.30	42,136	\$080.57	493,798	11.7	\$38.08
DENTAL SERVICES	\$334,025.29	2,482 *	\$134.58	6,463	2.6	\$51.68
PHARMACY	\$57,764,229.20	67,527 *	\$855.42	623,810	9.2	\$92.60
PART D - COPAYS	\$138,777.25	24.187 *	\$5.74	177,797	7.4	\$0.78
PART D - COPATS	\$138,777.23	24,107	\$5.74	177,797	7.4	30.76
PHYSICIAN RELATED	\$21,379,972.35	79,777 *	\$268.00	886,624	11.1	\$24.11
PHYSICIAN	\$158,316.40	1,606	\$98.58	3,168	2.0	\$49.97
CLINIC FAMILY PLANNING	\$14,452,663.33 \$143,251.46	62,460 1,428	\$231.39 \$100.32	765,773 2,163	12.3 1.5	\$18.87 \$66.23
X-RAY AND LAB	\$1,329,596.48	11,595	\$100.32	54,778	4.7	\$24.27
NURSE PRACTITIONER	\$7,357.47	90	\$81.75	196	2.2	\$37.54
PODIATRY	\$198,235.39	2,777	\$71.38	5,538	2.0	\$35.80
CRNA SERVICES	\$34.27	1	\$34.27	1	1.0	\$34.27
RURAL HEALTH CLINICS	\$1,878,907.44	13,079	\$143.66	19,575	1.5	\$95.99
CASE MANAGEMENT	\$8.56	10.026	\$8.56	20.652	1.0	\$8.56
FED QUALIFIED HEALTH CARE PSYCHOLOGIST SERVICES	\$3,002,404.51 \$209.197.04	10,026 2,582	\$299.46 \$81.02	29,652 5,779	3.0	\$101.25 \$36.20
	Ş203,137.0 <del>1</del>	2,302	701.02	3,773	2.2	
IN-HOME SERVICES	\$39,978,958.85	31,605 *	\$1,264.96	9,177,137	290.4	\$4.36
HOME HEALTH SERVICES	\$266,180.60	409	\$650.81	12,236	29.9	\$21.75
ADULT DAY HEALTH CARE	\$1,561,710.00	1,103	\$1,415.87	555,847	503.9	\$2.81
AGED AND DISABLED WAIVER PERSONAL CARE	\$281,674.18 \$35,754,645.48	637 29,813	\$442.19 \$1,199.30	66,979 8,256,592	105.2 277.0	\$4.21 \$4.33
AIDS WAIVER	\$173,625.68	43	\$4,037.81	4,070	94.7	\$4.33 \$42.66
PHYSICAL DISABLED WAIVER	\$1,353,487.53	155	\$8,732.18	138,822	895.6	\$9.75
INDEPENDENT LIVING WAIVER	\$580,141.30	551	\$1,052.89	142,149	258.0	\$4.08
FAMILY CARE GIVING WAIVER	\$0.00	0	\$0.00	0	0.0	\$0.00
BRAIN INJURY WAIVER	\$7,494.08	9	\$832.68	442	49.1	\$16.95
REHAB AND SPECIALTY SERVICES	\$10,891,027.81	167,219 *	\$65.13	1,344,466	8.0	\$8.10
AUDIOLOGY SERVICES	\$3,359.73	120	\$28.00	241	2.0	\$13.94
OPTOMETRIC SERVICES	\$245,348.27	3,537	\$69.37	9,141	2.6	\$26.84
DURABLE MEDICAL EQUIPMENT	\$3,309,827.60	12,275	\$269.64	851,554	69.4	\$3.89
AMBULANCE SERVICES REHABILITATION CENTER	\$2,783,088.94 \$6.180.40	6,386 58	\$435.81 \$106.56	124,078 905	19.4 15.6	\$22.43 \$6.83
HOSPICE	\$1,633,549.85	317	\$5,153.15	10,332	32.6	\$158.11
NON-EMERGENCY TRANS	\$2,889,694.95	166,239	\$17.38	347,243	2.1	\$8.32
NON-PARTICIPATING PROV	\$1,600.09	33	\$48.49	117	3.6	\$13.68
COMPREHENSIVE DAY REHAB	\$0.00	0	\$0.00	0	0.0	\$0.00
DISEASE MANAGEMENT	\$18,377.98	224	\$82.04	855	3.8	\$21.49
BUY-IN PREMIUMS	\$14,734,244.40	84,055 **	\$175.29			
PART-A	\$5,861.00	14	\$418.64			
PART-B	\$14,728,383.40	84,041	\$175.25			
MENTAL HEALTH SERVICES	\$112,464,089.75	33,409 *	\$3,366.28	3,875,422	116.0	\$29.02
PRIVATE HOME ICF/ID	\$457,808.23	60	\$7,630.14	1,926	32.1	\$237.70
ID/DD WAIVER	\$75,364,086.68	7,307	\$10,313.96	1,707,917	233.7	\$44.13
PSYCH REHAB-PRIVATE	\$4,719,148.57	3,485	\$1,354.13	168,212	48.3	\$28.05
CSTAR - PRIVATE TARGETED CASE MANAGEMENT	\$742,264.56 \$4.512.551.85	1,495 11,307	\$496.50 \$399.09	50,642 522,258	33.9 46.2	<u>\$14.66</u> \$8.64
COMMUNITY SUPPORT WAIVER	\$7,681,196.13	3,106	\$2,473.02	1,348,419	434.1	\$5.70 \$5.70
CERT COMM BEHAV HLTH CLINC	\$18,987,033.73	15,483	\$1,226.31	76,048	4.9	\$249.67
PRIVATE PSYCH CARE UNDER AGE 22	\$0.00	0	\$0.00	0	0.0	\$0.00
STATE INSTITUTIONS	¢E 220 402 00	2.001 *	¢1.002.15	102.566	26.2	¢51.47
STATE INSTITUTIONS  ICF/INTELLECTUAL DISABILITIES	\$5,330,463.68 \$4.464.265.20	2,861 * 163	\$1,863.15 \$27,388.13	103,566 5,410	36.2 33.2	\$51.47 \$825.19
MENTAL HOSPITAL	\$4,464,265.20	0	\$27,388.13	5,410	0.0	\$825.19
PSYCH CARE UNDER AGE 22	\$20,342.48	3	\$6,780.83	256	85.3	\$79.46
PSYCH REHAB-PUBLIC	\$0.00	0	\$0.00	0	0.0	\$0.00
CSTAR - PUBLIC	\$0.00	0	\$0.00	0	0.0	\$0.00
TARGETED CASE MANAGEMENT FSD CASE MANAGEMENT	\$845,856.00 \$0.00	2,695 0	\$313.86 \$0.00	97,900 0	36.3 0.0	\$8.64 \$0.00
EPSDT SERVICES	\$2,837,448.08	3,593 *	\$789.72	444,769	123.8	\$6.38
EPSDT SCREENINGS	\$50,318.53	87	\$578.37	3,943	45.3	\$0.36 \$12.76
EPSDT REFERRAL SERVICES	\$2,787,129.55	3,557	\$783.56	440,826	123.9	\$6.32
EPSDT TARGETED CASE MGMT	\$0.00	0	\$0.00	0	0.0	\$0.00
MANAGED CARE PREMIUMS	\$0.00	0 *	\$0.00			

<sup>\*</sup> Unduplicated total.

<sup>\*\*</sup> Recipients are not added to the total.

**ELIGIBILITY CATEGORY: AID TO THE BLIND** NUMBER OF ELIGIBLES ENROLLED ON 04/30/22: 1,268

	EXPENDITURES	RECIPIENTS	COST PER RECIPIENT	UNITS OF SERVICE	UNITS PER RECIPIENT	COST PER SERVICE
NURSING FACILITIES	\$81,072.46	18 *	\$4,504.03	81	4.5	\$1,000.89
HOSPITALS	\$105,643.84	254 *	\$415.92	2,939	11.6	\$35.95
INPATIENT	\$35,302.76	5	\$7,060.55	2,939	8.2	\$861.04
OUTPATIENT	\$70,341.08	253	\$278.03	2,898	11.5	\$24.27
	42.22.22		100.00			4
DENTAL SERVICES	\$2,390.39	29 *	\$82.43	50	1.7	\$47.81
PHARMACY	\$285,413.17	285 *	\$1,001.45	3,313	11.6	\$86.15
PART D - COPAYS	\$1,336.37	312 *	\$4.28	2,215	7.1	\$0.60
PHYSICIAN RELATED	\$131,642.63	595 *	\$221.25	9,055	15.2	\$14.54
PHYSICIAN CLINIC	\$927.10 \$103,775.37	11 497	\$84.28 \$208.80	21 8,557	1.9 17.2	\$44.15 \$12.13
FAMILY PLANNING	\$105,775.57	7	\$21.28	8	1.1	\$18.62
X-RAY AND LAB	\$2,490.69	37	\$67.32	142	3.8	\$17.54
NURSE PRACTITIONER	\$64.90	2	\$32.45	4	2.0	\$16.23
PODIATRY	\$1,416.08	29	\$48.83	50	1.7	\$28.32
CRNA SERVICES	\$0.00	0	\$0.00	0	0.0	\$0.00
RURAL HEALTH CLINICS	\$8,084.61	80	\$101.06	103	1.3	\$78.49
CASE MANAGEMENT	\$0.00	0	\$0.00	0	0.0	\$0.00
FED QUALIFIED HEALTH CARE	\$12,968.58	45	\$288.19	135	3.0	\$96.06
PSYCHOLOGIST SERVICES	\$1,766.35	15	\$117.76	35	2.3	\$50.47
IN-HOME SERVICES	\$886,691.57	581 *	\$1,526.15	191,049	328.8	\$4.64
HOME HEALTH SERVICES	\$1,192.35	3	\$397.45	15	5.0	\$79.49
ADULT DAY HEALTH CARE	\$28,596.78	17	\$1,682.16	9,531	560.7	\$3.00
AGED AND DISABLED WAIVER	\$25,847.94	42	\$615.43	6,364	151.5	\$4.06
PERSONAL CARE	\$694,355.48	552	\$1,257.89	159,629	289.2	\$4.35
AIDS WAIVER	\$0.00	0	\$0.00	0	0.0	\$0.00
PHYSICAL DISABLED WAIVER	\$131,864.28	2	\$65,932.14	14,276	7,138.0	\$9.24
INDEPENDENT LIVING WAIVER	\$4,834.74	7	\$690.68	1,234	176.3	\$3.92
FAMILY CARE GIVING WAIVER	\$0.00	0	\$0.00	0	0.0	\$0.00
BRAIN INJURY WAIVER	\$0.00	0	\$0.00	0	0.0	\$0.00
REHAB AND SPECIALTY SERVICES	\$82,391.49	1,465 *	\$56.24	13,180	9.0	\$6.25
AUDIOLOGY SERVICES	\$64.80	2	\$32.40	4	2.0	\$16.20
OPTOMETRIC SERVICES	\$1,252.33	27	\$46.38	52	1.9	\$24.08
DURABLE MEDICAL EQUIPMENT	\$41,267.32	116	\$355.75	9,102	78.5	\$4.53
AMBULANCE SERVICES	\$10,729.18	44	\$243.85	764	17.4	\$14.04
REHABILITATION CENTER	\$0.00	0	\$0.00	0	0.0	\$0.00
HOSPICE NON-EMERGENCY TRANS	\$6,391.43 \$22,660.02	1 1,458	\$6,391.43 \$15.54	3,214	42.0 2.2	\$152.18 \$7.05
NON-PARTICIPATING PROV	\$22,660.02	0	\$13.54	3,214	0.0	\$0.00
COMPREHENSIVE DAY REHAB	\$0.00	0	\$0.00	0	0.0	\$0.00
DISEASE MANAGEMENT	\$26.41	2	\$13.21	2	1.0	\$13.21
BUY-IN PREMIUMS	\$160,127.30	886 **	\$180.73			
PART-A	\$2,818.90	6	\$469.82			
PART-B	\$157,308.40	880	\$178.76			
MENTAL HEALTH SERVICES	\$520,484.11	164 *	\$3,173.68	26,858	163.8	\$19.38
PRIVATE HOME ICF/ID	\$19,423.40	2	\$9,711.70	62	31.0	\$313.28
ID/DD WAIVER	\$301,255.62	33	\$9,128.96	6,523	197.7	\$46.18
PSYCH REHAB-PRIVATE	\$11,664.64	14	\$833.19	605	43.2	\$19.28
CSTAR - PRIVATE	\$5,935.09	11	\$539.55	475	43.2	\$12.49
TARGETED CASE MANAGEMENT COMMUNITY SUPPORT WAIVER	\$34,395.84 \$95,173.68	78 33	\$440.97 \$2,884.05	3,981 15,001	51.0 454.6	\$8.64 \$6.34
CERT COMM BEHAV HLTH CLINC	\$52,635.84	49	\$1,074.20	211	4.3	\$249.46
PRIVATE PSYCH CARE UNDER AGE 22	\$0.00	0	\$0.00	0	0.0	\$0.00
CTATE INICITITATIONS	404.00: -0	. — .	44.000.00			4
STATE INSTITUTIONS	\$31,971.76	17 *	\$1,880.69	316	18.6	\$101.18
ICF/INTELLECTUAL DISABILITIES	\$29,483.44 \$0.00	1	\$29,483.44 \$0.00	28	28.0	\$1,052.98 \$0.00
MENTAL HOSPITAL PSYCH CARE UNDER AGE 22	\$0.00 \$0.00	0	\$0.00	0	0.0	\$0.00 \$0.00
PSYCH REHAB-PUBLIC	\$0.00	0	\$0.00	0	0.0	\$0.00
CSTAR - PUBLIC	\$0.00	0	\$0.00	0	0.0	\$0.00
TARGETED CASE MANAGEMENT	\$2,488.32	16	\$155.52	288	18.0	\$8.64
FSD CASE MANAGEMENT	\$0.00	0	\$0.00	0	0.0	\$0.00
EPSDT SERVICES	\$9,250.94	10 *	\$925.09	1.039	103.9	\$8.90
EPSDT SCREENINGS	\$9,250.94	0	\$925.09	0	0.0	\$8.90
EPSDT REFERRAL SERVICES	\$9,250.94	10	\$925.09	1,039	103.9	\$8.90
EPSDT TARGETED CASE MGMT	\$0.00	0	\$0.00	0	0.0	\$0.00
MANAGED CARE PREMIUMS	\$0.00	0 *	\$0.00			
The state of the s	Ç0.00		,			
TOTAL	\$2,298,416.03	1,498 *	\$1,534.32			

<sup>\*</sup> Unduplicated total.

\*\* Recipients are not added to the total.

### ELIGIBILITY CATEGORY: SPECIFIED LOW-INCOME MEDICARE BENEFICIARY NUMBER OF ELIGIBLES ENROLLED ON 04/30/22: 0

	EVENDITURES	DECIDIENTS	COST PER	UNITS OF	UNITS PER	COST PER
NURSING FACILITIES	EXPENDITURES	RECIPIENTS	RECIPIENT	SERVICE	RECIPIENT	SERVICE
HOSPITALS INPATIENT						
OUTPATIENT						
DENTAL SERVICES						
PHARMACY						
PART D - COPAYS						
PHYSICIAN RELATED PHYSICIAN						
CLINIC						
FAMILY PLANNING						
X-RAY AND LAB						
NURSE PRACTITIONER						
PODIATRY CRNA SERVICES						
RURAL HEALTH CLINICS						
CASE MANAGEMENT						
FED QUALIFIED HEALTH CARE						
PSYCHOLOGIST SERVICES						
IN-HOME SERVICES						
IN-HOME SERVICES HOME HEALTH SERVICES						
ADULT DAY HEALTH CARE						
AGED AND DISABLED WAIVER						
PERSONAL CARE						
AIDS WAIVER						
PHYSICAL DISABLED WAIVER INDEPENDENT LIVING WAIVER						
FAMILY CARE GIVING WAIVER						
BRAIN INJURY WAIVER						
REHAB AND SPECIALTY SERVICES						
AUDIOLOGY SERVICES						
OPTOMETRIC SERVICES						
DURABLE MEDICAL EQUIPMENT AMBULANCE SERVICES						
REHABILITATION CENTER						
HOSPICE						
NON-EMERGENCY TRANS						
NON-PARTICIPATING PROV						
COMPREHENSIVE DAY REHAB DISEASE MANAGEMENT						
DISEASE MANAGEMENT						
BUY-IN PREMIUMS	\$1,978,190.70	10,861 **	\$182.14			
PART-A	\$14,070.00	22	\$639.55			
PART-B	\$1,964,120.70	10,839	\$181.21			
MENTAL HEALTH SERVICES						
PRIVATE HOME ICF/ID						
ID/DD WAIVER						
PSYCH REHAB-PRIVATE						
CSTAR - PRIVATE						
TARGETED CASE MANAGEMENT COMMUNITY SUPPORT WAIVER						
CERT COMM BEHAV HLTH CLINC						
PRIVATE PSYCH CARE UNDER AGE 22						
STATE INSTITUTIONS						
ICF/INTELLECTUAL DISABILITIES MENTAL HOSPITAL						
PSYCH CARE UNDER AGE 22						
PSYCH REHAB-PUBLIC						
CSTAR - PUBLIC						
TARGETED CASE MANAGEMENT FSD CASE MANAGEMENT						
EPSDT SERVICES						
EPSDT SCREENINGS						
EPSDT REFERRAL SERVICES EPSDT TARGETED CASE MGMT						
LESUT TANGETED CASE IVIGIVIT						
MANAGED CARE PREMIUMS						
TOTAL	\$1,978,190.70					

Note: SLMB Recipients do not receive MO HealthNet benefits. They only receive payment for Part A and B Medicare premiums.

### ELIGIBILITY CATEGORY: MO HEALTHNET FOR PREGNANT WOMEN (MHF INCOME LIMIT) NUMBER OF ELIGIBLES ENROLLED ON 04/30/22: 11,226

	EXPENDITURES	RECIPIENTS	COST PER RECIPIENT	UNITS OF SERVICE	UNITS PER RECIPIENT	COST PER SERVICE
NURSING FACILITIES	\$25,268.05	RECIPIENTS 4 *	\$6.317.01	SERVICE 9	2.3	\$2,807.56
TOTOMO TAGILITIES	\$23,200.03	7	\$0,517.01		2.5	\$2,007.50
HOSPITALS	\$487,532.78	2,170 *	\$224.67	9,455	4.4	\$51.56
INPATIENT OUTPATIENT	\$149,480.74	2.156	\$3,476.30 \$156.80	165	3.8 4.3	\$905.94 \$36.39
OOTPATIENT	\$338,052.04	2,156	\$156.80	9,290	4.3	\$30.39
DENTAL SERVICES	\$1,421.02	10 *	\$142.10	48	4.8	\$29.60
	4		*			
PHARMACY	\$1,463,680.64	8,116 *	\$180.35	18,378	2.3	\$79.64
PART D - COPAYS	\$108.76	29 *	\$3.75	140	4.8	\$0.78
	·		·			•
PHYSICIAN RELATED	\$407,127.87	2,435 *	\$167.20	12,782	5.3	\$31.85
PHYSICIAN CLINIC	\$1,900.35 \$109,771.20	16 543	\$118.77 \$202.16	19 9,984	1.2 18.4	\$100.02 \$10.99
FAMILY PLANNING	\$182,687.16	1,479	\$123.52	1,336	0.9	\$136.74
X-RAY AND LAB	\$27,806.08	170	\$163.57	536	3.2	\$51.88
NURSE PRACTITIONER	\$0.00	0	\$0.00	0	0.0	\$0.00
PODIATRY	\$250.93	4	\$62.73	6	1.5	\$41.82
CRNA SERVICES	\$0.00	0	\$0.00	0	0.0	\$0.00
RURAL HEALTH CLINICS CASE MANAGEMENT	\$16,981.43 \$491.94	79 6	\$214.95 \$81.99	123 6	1.6 1.0	\$138.06 \$81.99
FED QUALIFIED HEALTH CARE	\$66,896.70	364	\$183.78	766	2.1	\$87.33
PSYCHOLOGIST SERVICES	\$342.08	4	\$85.52	6	1.5	\$57.01
IN HOME CERVICES	400 000 00	, a	A. 105 55	2.1-2	20: 1	4
IN-HOME SERVICES HOME HEALTH SERVICES	\$33,808.97 \$0.00	29 *	\$1,165.83 \$0.00	8,152 0	281.1	\$4.15
ADULT DAY HEALTH CARE	\$0.00 \$1,113.60	0	\$1,113.60	480	0.0 480.0	\$0.00 \$2.32
AGED AND DISABLED WAIVER	\$1,113.00	1	\$1,113.00	27	27.0	\$5.28
PERSONAL CARE	\$31,658.96	29	\$1,091.69	7,432	256.3	\$4.26
AIDS WAIVER	\$0.00	0	\$0.00	0	0.0	\$0.00
PHYSICAL DISABLED WAIVER	\$0.00	0	\$0.00	0	0.0	\$0.00
INDEPENDENT LIVING WAIVER	\$893.85	1	\$893.85	213	213.0	\$4.20
FAMILY CARE GIVING WAIVER BRAIN INJURY WAIVER	\$0.00 \$0.00	0	\$0.00 \$0.00	0	0.0	\$0.00 \$0.00
BRAIN INJURY WAIVER	\$0.00	U	\$0.00	0	0.0	\$0.00
REHAB AND SPECIALTY SERVICES	\$18,352.54	29,095 *	\$0.63	43,306	1.5	\$0.42
AUDIOLOGY SERVICES	\$26.54	1	\$26.54	2	2.0	\$13.27
OPTOMETRIC SERVICES	\$476.65	6	\$79.44	20	3.3	\$23.83
DURABLE MEDICAL EQUIPMENT	\$1,327.84	9	\$147.54	223	24.8	\$5.95
AMBULANCE SERVICES REHABILITATION CENTER	\$14,163.08 \$0.00	31	\$456.87 \$0.00	575 0	18.5 0.0	\$24.63 \$0.00
HOSPICE	\$0.00	0	\$0.00	0	0.0	\$0.00
NON-EMERGENCY TRANS	\$2,358.43	29,090	\$0.08	42,486	1.5	\$0.06
NON-PARTICIPATING PROV	\$0.00	0	\$0.00	0	0.0	\$0.00
COMPREHENSIVE DAY REHAB	\$0.00	0	\$0.00	0	0.0	\$0.00
DISEASE MANAGEMENT	\$0.00	0	\$0.00	0	0.0	\$0.00
BUY-IN PREMIUMS	\$0.00	0 **	\$0.00			
PART-A	\$0.00	0	\$0.00			
PART-B	\$0.00	0	\$0.00			
MENTAL HEALTH SERVICES	\$595,338.03	765 *	\$778.22	16,300	21.3	\$36.52
PRIVATE HOME ICF/ID	\$595,338.03	0	\$0.00	16,300	0.0	\$36.52
ID/DD WAIVER	\$15,070.15	2	\$7,535.08	74	37.0	\$203.65
PSYCH REHAB-PRIVATE	\$49,731.72	55	\$904.21	966	17.6	\$51.48
CSTAR - PRIVATE	\$163,855.97	332	\$493.54	12,804	38.6	\$12.80
TARGETED CASE MANAGEMENT	\$8,588.16	23	\$373.40	994	43.2	\$8.64
COMMUNITY SUPPORT WAIVER	\$0.00	0	\$0.00	1 463	0.0	\$0.00
CERT COMM BEHAV HLTH CLINC PRIVATE PSYCH CARE UNDER AGE 22	\$358,092.03 \$0.00	378 0	\$947.33 \$0.00	1,462 0	3.9 0.0	\$244.93 \$0.00
THE STREET OF THE STREET AGE ZZ	Ş0.00		Ç0.00		0.0	
STATE INSTITUTIONS	\$743.04	8 *	\$92.88	86	10.8	\$8.64
ICF/INTELLECTUAL DISABILITIES	\$0.00	0	\$0.00	0	0.0	\$0.00
MENTAL HOSPITAL	\$0.00 \$0.00	0	\$0.00 \$0.00	0	0.0	\$0.00 \$0.00
PSYCH CARE UNDER AGE 22 PSYCH REHAB-PUBLIC	\$0.00 \$0.00	0	\$0.00	0	0.0	\$0.00 \$0.00
CSTAR - PUBLIC	\$0.00	0	\$0.00	0	0.0	\$0.00
TARGETED CASE MANAGEMENT	\$743.04	8	\$92.88	86	10.8	\$8.64
FSD CASE MANAGEMENT	\$0.00	0	\$0.00	0	0.0	\$0.00
EPSDT SERVICES	\$10,565.74	52 *	\$203.19	92	1.8	\$114.85
EPSDT SCREENINGS	\$10,565.74	1	\$203.19	1	1.0	\$114.85
EPSDT REFERRAL SERVICES	\$10,501.55	52	\$201.95	91	1.8	\$115.40
EPSDT TARGETED CASE MGMT	\$0.00	0	\$0.00	0	0.0	\$0.00
MANAGED CARE PREMIUMS	\$13,524,368.02	28,968 *	\$466.87			
TOTAL	646 500 045 55	20.05= *	A=== ==			
TOTAL	\$16,568,315.46	29,825 *	\$555.52			

<sup>\*</sup> Unduplicated total.

<sup>\*\*</sup> Recipients are not added to the total.

### ELIGIBILITY CATEGORY: BLIND PENSION NUMBER OF ELIGIBLES ENROLLED ON 04/30/22: 2,577

	EXPENDITURES	RECIPIENTS	COST PER RECIPIENT	UNITS OF SERVICE	UNITS PER RECIPIENT	COST PER SERVICE
NURSING FACILITIES	\$83.184.44	23 *	\$3.616.71	553	24.0	\$150.42
NONSING PACIENTES	<del>\$05,104.44</del>	25	\$5,010.71	333	24.0	Ç130. <del>4</del> 2
HOSPITALS	\$181,753.43	403 *	\$451.00	7,647	19.0	\$23.77
INPATIENT OUTPATIENT	\$89,408.23	7	\$12,772.60	170	24.3	\$525.93
OUTPATIENT	\$92,345.20	399	\$231.44	7,477	18.7	\$12.35
DENTAL SERVICES	\$8,952.40	53 *	\$168.91	123	2.3	\$72.78
PHARMACY	\$123,573.97	1,034 *	\$119.51	11,355	11.0	\$10.88
PART D - COPAYS	\$0.00	0 *	\$0.00	0	0.0	\$0.00
PHYSICIAN RELATED	\$141,512.63	769 *	\$184.02	10,529	13.7	\$13.44
PHYSICIAN	\$1,931.45	25	\$77.26	57	2.3	\$33.89
CLINIC	\$115,242.45	645	\$178.67	9,989	15.5	\$11.54
FAMILY PLANNING	\$26.76	2	\$13.38	165	0.5	\$26.76
X-RAY AND LAB NURSE PRACTITIONER	\$2,132.50 \$29.99	53 1	\$40.24 \$29.99	165	3.1 1.0	\$12.92 \$29.99
PODIATRY	\$2,806.29	54	\$51.97	97	1.8	\$28.93
CRNA SERVICES	\$0.00	0	\$0.00	0	0.0	\$0.00
RURAL HEALTH CLINICS	\$7,287.76	83	\$87.80	109	1.3	\$66.86
CASE MANAGEMENT	\$0.00	0	\$0.00	0	0.0	\$0.00
FED QUALIFIED HEALTH CARE	\$11,292.44	38	\$297.17	85	2.2	\$132.85
PSYCHOLOGIST SERVICES	\$762.99	12	\$63.58	25	2.1	\$30.52
IN-HOME SERVICES	\$1,000,755.10	849 *	\$1,178.75	227,941	268.5	\$4.39
HOME HEALTH SERVICES	\$0.00	0	\$0.00	0	0.0	\$0.00
ADULT DAY HEALTH CARE	\$0.00	0	\$0.00	0	0.0	\$0.00
AGED AND DISABLED WAIVER	\$0.00	0	\$0.00	0	0.0	\$0.00
PERSONAL CARE	\$1,000,755.10	823	\$1,215.98	227,941	277.0	\$4.39
AIDS WAIVER PHYSICAL DISABLED WAIVER	\$0.00	0	\$0.00	0	0.0	\$0.00
INDEPENDENT LIVING WAIVER	\$0.00 \$0.00	0	\$0.00 \$0.00	0	0.0	\$0.00 \$0.00
FAMILY CARE GIVING WAIVER	\$0.00	0	\$0.00	0	0.0	\$0.00
BRAIN INJURY WAIVER	\$0.00	0	\$0.00	0	0.0	\$0.00
REHAB AND SPECIALTY SERVICES	\$72,464.49	314 *	\$230.78	21,022	67.0	\$3.45
AUDIOLOGY SERVICES  OPTOMETRIC SERVICES	\$1,823.52	<u>5</u> 33	\$364.70 \$58.64	10 68	2.0	\$182.35 \$28.46
DURABLE MEDICAL EQUIPMENT	\$1,935.19 \$39,205.64	205	\$191.25	19,307	94.2	\$20.40
AMBULANCE SERVICES	\$17,550.30	90	\$195.00	1,527	17.0	\$11.49
REHABILITATION CENTER	\$0.00	0	\$0.00	0	0.0	\$0.00
HOSPICE	\$11,770.38	2	\$5,885.19	90	45.0	\$130.78
NON-EMERGENCY TRANS	\$0.00	0	\$0.00	0	0.0	\$0.00
NON-PARTICIPATING PROV COMPREHENSIVE DAY REHAB	\$0.00 \$0.00	0	\$0.00 \$0.00	0	0.0	\$0.00 \$0.00
DISEASE MANAGEMENT	\$179.46	4	\$0.00	20	5.0	\$8.97
S ISEA ISEA IN THE ISEA ISEA	\$175.10	·	Ų 1 1.07	20	3.0	<del>40.37</del>
BUY-IN PREMIUMS	\$0.00	0 **	\$0.00			
PART-A	\$0.00	0	\$0.00			
PART-B	\$0.00	0	\$0.00			
MENTAL HEALTH SERVICES	\$40,044.43	33 *	\$1,213.47	406	12.3	\$98.63
PRIVATE HOME ICF/ID	\$40,044.45	0	\$1,213.47	0	0.0	\$90.03
ID/DD WAIVER	\$0.00	0	\$0.00	0	0.0	\$0.00
PSYCH REHAB-PRIVATE	\$0.00	0	\$0.00	0	0.0	\$0.00
CSTAR - PRIVATE	\$0.00	0	\$0.00	0	0.0	\$0.00
TARGETED CASE MANAGEMENT	\$2,177.28	5	\$435.46	252	50.4	\$8.64
COMMUNITY SUPPORT WAIVER	\$0.00	0	\$0.00	0	0.0 5.5	\$0.00
CERT COMM BEHAV HLTH CLINC PRIVATE PSYCH CARE UNDER AGE 22	\$37,867.15 \$0.00	28	\$1,352.40 \$0.00	154	0.0	\$245.89 \$0.00
THIVATE I STOT CARE ONDER AGE 22	\$0.00	0	Ş0.00	- U	0.0	<del>, , , , , , , , , , , , , , , , , , , </del>
STATE INSTITUTIONS	\$181.44	1 *	\$181.44	21	21.0	\$8.64
ICF/INTELLECTUAL DISABILITIES	\$0.00	0	\$0.00	0	0.0	\$0.00
MENTAL HOSPITAL	\$0.00	0	\$0.00	0	0.0	\$0.00
PSYCH CARE UNDER AGE 22	\$0.00	0	\$0.00	0	0.0	\$0.00
PSYCH REHAB-PUBLIC CSTAR - PUBLIC	\$0.00 \$0.00	0	\$0.00 \$0.00	0	0.0	\$0.00 \$0.00
TARGETED CASE MANAGEMENT	\$181.44	1	\$181.44	21	21.0	\$0.00 \$8.64
FSD CASE MANAGEMENT	\$0.00	0	\$0.00	0	0.0	\$0.00
EPSDT SERVICES	\$4,198.52	13 *	\$322.96	70	5.4	\$59.98
EPSDT SCREENINGS	\$0.00	0	\$0.00	0	0.0	\$0.00
EPSDT REFERRAL SERVICES EPSDT TARGETED CASE MGMT	\$4,198.52 \$0.00	13 0	\$322.96 \$0.00	70	5.4 0.0	\$59.98 \$0.00
LESUT TANGETED CASE MIGINIT	\$0.00	U	ŞU.UU	U	0.0	\$0.00
MANAGED CARE PREMIUMS	\$0.00	0 *	\$0.00			

<sup>\*</sup> Unduplicated total.

<sup>\*\*</sup> Recipients are not added to the total.

**ELIGIBILITY CATEGORY: FOSTER CARE** NUMBER OF ELIGIBLES ENROLLED ON 04/30/22: 23,932

	EXPENDITURES	RECIPIENTS	COST PER RECIPIENT	UNITS OF SERVICE	UNITS PER RECIPIENT	COST PER SERVICE
NURSING FACILITIES	\$0.00	0 *	\$0.00	0	0.0	\$0.00
HOSPITALS	\$1,339,449.36 \$1,236.582.67	822 *	\$1,629.50	3,719	4.5	\$360.16
INPATIENT OUTPATIENT	\$1,236,582.67	157 711	\$7,876.32 \$144.68	1,303 2,416	8.3 3.4	\$949.03 \$42.58
COTTATIENT	\$102,800.09	/11	\$144.08	2,410	5.4	342.36
DENTAL SERVICES	\$6,049.50	57 *	\$106.13	253	4.4	\$23.91
PHARMACY	\$2,404,136.91	8,974 *	\$267.90	21,410	2.4	\$112.29
PART D - COPAYS	-\$6.05	1 *	-\$6.05	9	9.0	-\$0.67
PHYSICIAN RELATED	\$278,268.97	1,436 *	\$193.78	6,130	4.3	\$45.39
PHYSICIAN	\$532.84	12	\$44.40	15	1.3	\$35.52
CLINIC	\$75,684.12	441	\$171.62	2,804	6.4	\$26.99
FAMILY PLANNING X-RAY AND LAB	\$32,416.20 \$2,716.71	430 42	\$75.39 \$64.68	426 148	1.0 3.5	\$76.09 \$18.36
NURSE PRACTITIONER	\$0.00	0	\$0.00	0	0.0	\$0.00
PODIATRY	\$217.01	4	\$54.25	6	1.5	\$36.17
CRNA SERVICES	\$0.00	0	\$0.00	0	0.0	\$0.00
RURAL HEALTH CLINICS	\$49,806.51	246	\$202.47	346	1.4	\$143.95
CASE MANAGEMENT	\$0.00	0	\$0.00	0	0.0	\$0.00
FED QUALIFIED HEALTH CARE	\$39,807.56	129	\$308.59	398	3.1	\$100.02
PSYCHOLOGIST SERVICES	\$77,088.02	284	\$271.44	1,987	7.0	\$38.80
IN-HOME SERVICES	\$17,400.89	3 *	\$5,800.30	1,768	589.3	\$9.84
HOME HEALTH SERVICES	\$238.47	1	\$238.47	3	3.0	\$79.49
ADULT DAY HEALTH CARE	\$0.00	0	\$0.00	0	0.0	\$0.00
AGED AND DISABLED WAIVER	\$0.00 \$0.00	0	\$0.00 \$0.00	0	0.0	\$0.00 \$0.00
PERSONAL CARE AIDS WAIVER	\$0.00	0	\$0.00	0	0.0	\$0.00
PHYSICAL DISABLED WAIVER	\$17,162.42	2	\$8,581.21	1,765	882.5	\$9.72
INDEPENDENT LIVING WAIVER	\$0.00	0	\$0.00	0	0.0	\$0.00
FAMILY CARE GIVING WAIVER	\$0.00	0	\$0.00	0	0.0	\$0.00
BRAIN INJURY WAIVER	\$0.00	0	\$0.00	0	0.0	\$0.00
REHAB AND SPECIALTY SERVICES	\$47,522.07	26,779 *	\$1.77	29,923	1.1	\$1.59
AUDIOLOGY SERVICES	\$5.16	1	\$5.16	1	1.0	\$5.16
OPTOMETRIC SERVICES	\$4,005.75	57	\$70.28	188	3.3	\$21.31
DURABLE MEDICAL EQUIPMENT	\$26,656.05	48	\$555.33	471	9.8	\$56.59
AMBULANCE SERVICES	\$15,003.87	7	\$2,143.41	633	90.4	\$23.70 \$0.00
REHABILITATION CENTER HOSPICE	\$0.00 \$0.00	0	\$0.00 \$0.00	0	0.0	\$0.00
NON-EMERGENCY TRANS	\$1,616.16	26,779	\$0.06	28,621	1.1	\$0.06
NON-PARTICIPATING PROV	\$0.00	0	\$0.00	0	0.0	\$0.00
COMPREHENSIVE DAY REHAB	\$0.00	0	\$0.00	0	0.0	\$0.00
DISEASE MANAGEMENT	\$235.08	3	\$78.36	9	3.0	\$26.12
BUY-IN PREMIUMS	\$0.00	0 **	\$0.00			
PART-A PART-B	\$0.00 \$0.00	0	\$0.00 \$0.00			
MENTAL HEALTH SERVICES	\$2,344,832.31	2,349 *	\$998.23	57,686	24.6	\$40.65
PRIVATE HOME ICF/ID	\$0.00	0	\$0.00	37,080	0.0	\$0.00
ID/DD WAIVER	\$176,881.75	52	\$3,401.57	5,905	113.6	\$29.95
PSYCH REHAB-PRIVATE	\$159,203.17	136	\$1,170.61	3,143	23.1	\$50.65
CSTAR - PRIVATE	\$18,306.82	12	\$1,525.57	1,077	89.8	\$17.00
TARGETED CASE MANAGEMENT	\$136,560.53	483	\$282.73	15,797	32.7	\$8.64
COMMUNITY SUPPORT WAIVER	\$139,856.98	72	\$1,942.46	24,942	346.4	\$5.61
CERT COMM BEHAV HLTH CLINC PRIVATE PSYCH CARE UNDER AGE 22	\$1,714,023.06 \$0.00	1,761 0	\$973.32 \$0.00	6,822 0	3.9 0.0	\$251.25 \$0.00
STATE INSTITUTIONS	\$1,676,433.04	523 *	\$3,205.42	15,507	29.6	\$108.11
ICF/INTELLECTUAL DISABILITIES  MENTAL HOSPITAL	\$0.00 \$0.00	0	\$0.00 \$0.00	0	0.0	\$0.00 \$0.00
PSYCH CARE UNDER AGE 22	\$0.00	0	\$0.00	0	0.0	\$0.00
PSYCH REHAB-PUBLIC	\$0.00	0	\$0.00	0	0.0	\$0.00
CSTAR - PUBLIC	\$0.00	0	\$0.00	0	0.0	\$0.00
TARGETED CASE MANAGEMENT FSD CASE MANAGEMENT	\$32,892.48 \$1,643,540.56	157 373	\$209.51 \$4,406.27	3,807 11,700	24.3 31.4	\$8.64 \$140.47
		3/3		·		·
EPSDT SCREENINGS	\$1,128,629.19	3,335 *	\$338.42	122,035	36.6	\$9.25
EPSDT SCREENINGS EPSDT REFERRAL SERVICES	\$49,587.76 \$1,079,041.43	3,302	\$774.81 \$326.78	3,822 118,213	59.7 35.8	\$12.97 \$9.13
EPSDT TARGETED CASE MGMT	\$0.00	0	\$0.00	0	0.0	\$0.00
MANAGED CARE PREMIUMS	\$7,169,128.29	25,587 *	\$280.19			
		·	·			
TOTAL	\$16,411,844.48	27,365 *	\$599.74			

<sup>\*</sup> Unduplicated total.

\*\* Recipients are not added to the total.

### ELIGIBILITY CATEGORY: CHILD WELFARE SERVICES NUMBER OF ELIGIBLES ENROLLED ON 04/30/22: 251

	EXPENDITURES	RECIPIENTS	COST PER RECIPIENT	UNITS OF SERVICE	UNITS PER RECIPIENT	COST PER SERVICE
NURSING FACILITIES	\$0.00	0 *	\$0.00	0	0.0	\$0.00
	1		4			
HOSPITALS INPATIENT	\$7,592.04 \$7,460.10	15 * 1	\$506.14 \$7,460.10	50 10	3.3 10.0	\$151.84 \$746.01
OUTPATIENT	\$1,460.10	14	\$7,460.10	40	2.9	\$3.30
	Q131.31		ψ3.1 <u>2</u>	10	2.3	
DENTAL SERVICES	\$0.00	0 *	\$0.00	0	0.0	\$0.00
PHARMACY	\$13,206.77	94 *	\$140.50	220	2.3	\$60.03
PART D - COPAYS	\$0.00	0 *	\$0.00	0	0.0	\$0.00
			,			•
PHYSICIAN RELATED	\$4,077.79	21 *	\$194.18	101	4.8	\$40.37
PHYSICIAN CLINIC	\$0.00 \$2,992.20	0 10	\$0.00 \$299.22	0 61	0.0 6.1	\$0.00 \$49.05
FAMILY PLANNING	\$153.27	9	\$17.03	7	0.8	\$21.90
X-RAY AND LAB	\$131.01	1	\$131.01	9	9.0	\$14.56
NURSE PRACTITIONER	\$0.00	0	\$0.00	0	0.0	\$0.00
PODIATRY	\$0.00	0	\$0.00	0	0.0	\$0.00
CRNA SERVICES	\$0.00	0	\$0.00	0	0.0	\$0.00
RURAL HEALTH CLINICS CASE MANAGEMENT	\$157.60 \$0.00	0	\$157.60 \$0.00	1 0	1.0 0.0	\$157.60 \$0.00
FED QUALIFIED HEALTH CARE	\$0.00	0	\$0.00	0	0.0	\$0.00
PSYCHOLOGIST SERVICES	\$643.71	2	\$321.86	23	11.5	\$27.99
IN-HOME SERVICES	\$0.00	0 *	\$0.00	0	0.0	\$0.00
HOME HEALTH SERVICES	\$0.00	0	\$0.00	0	0.0	\$0.00
ADULT DAY HEALTH CARE	\$0.00	0	\$0.00	0	0.0	\$0.00
AGED AND DISABLED WAIVER	\$0.00	0	\$0.00	0	0.0	\$0.00
PERSONAL CARE	\$0.00	0	\$0.00	0	0.0	\$0.00
AIDS WAIVER PHYSICAL DISABLED WAIVER	\$0.00 \$0.00	0	\$0.00 \$0.00	0	0.0	\$0.00 \$0.00
INDEPENDENT LIVING WAIVER	\$0.00	0	\$0.00	0	0.0	\$0.00
FAMILY CARE GIVING WAIVER	\$0.00	0	\$0.00	0	0.0	\$0.00
BRAIN INJURY WAIVER	\$0.00	0	\$0.00	0	0.0	\$0.00
REHAB AND SPECIALTY SERVICES	\$45.00	1 *	\$45.00	60	60.0	\$0.75
AUDIOLOGY SERVICES	\$45.00	1	\$45.00	60	60.0	\$0.75
OPTOMETRIC SERVICES	\$0.00	0	\$0.00	0	0.0	\$0.00
DURABLE MEDICAL EQUIPMENT	\$0.00	0	\$0.00	0	0.0	\$0.00
AMBULANCE SERVICES	\$0.00	0	\$0.00	0	0.0	\$0.00
REHABILITATION CENTER HOSPICE	\$0.00 \$0.00	0	\$0.00 \$0.00	0	0.0	\$0.00 \$0.00
NON-EMERGENCY TRANS	\$0.00	0	\$0.00	0	0.0	\$0.00
NON-PARTICIPATING PROV	\$0.00	0	\$0.00	0	0.0	\$0.00
COMPREHENSIVE DAY REHAB	\$0.00	0	\$0.00	0	0.0	\$0.00
DISEASE MANAGEMENT	\$0.00	0	\$0.00	0	0.0	\$0.00
BUY-IN PREMIUMS	\$0.00	0 **	\$0.00			
PART-A PART-B	\$0.00 \$0.00	0	\$0.00 \$0.00			
			, , , ,			·
MENTAL HEALTH SERVICES PRIVATE HOME ICF/ID	\$8,547.42 \$0.00	16 *	\$534.21	85 0	5.3	\$100.56
ID/DD WAIVER	\$0.00 \$0.00	0	\$0.00 \$0.00	0	0.0	\$0.00 \$0.00
PSYCH REHAB-PRIVATE	\$0.00	0	\$0.00	0	0.0	\$0.00
CSTAR - PRIVATE	\$0.00	0	\$0.00	0	0.0	\$0.00
TARGETED CASE MANAGEMENT	\$449.28	1	\$449.28	52	52.0	\$8.64
COMMUNITY SUPPORT WAIVER	\$87.08	1	\$87.08	1	1.0	\$87.08
CERT COMM BEHAV HLTH CLINC	\$8,011.06	14 0	\$572.22	32	2.3 0.0	\$250.35
PRIVATE PSYCH CARE UNDER AGE 22	\$0.00	0	\$0.00	0	0.0	\$0.00
STATE INSTITUTIONS	\$6,903.67	5 *	\$1,380.73	78	15.6	\$88.51
ICF/INTELLECTUAL DISABILITIES MENTAL HOSPITAL	\$0.00 \$0.00	0	\$0.00 \$0.00	0	0.0	\$0.00 \$0.00
PSYCH CARE UNDER AGE 22	\$0.00	0	\$0.00	0	0.0	\$0.00 \$0.00
PSYCH REHAB-PUBLIC	\$0.00	0	\$0.00	0	0.0	\$0.00
CSTAR - PUBLIC	\$0.00	0	\$0.00	0	0.0	\$0.00
TARGETED CASE MANAGEMENT FSD CASE MANAGEMENT	\$0.00 \$6,903.67	<u> </u>	\$0.00 \$1,380.73	0 78	0.0 15.6	\$0.00 \$88.51
						·
EPSDT SERVICES  EPSDT SCREENINGS	\$6,803.53 \$128.38	29 *	\$234.60 \$64.19	393	13.6 1.0	\$17.31 \$64.19
EPSDT SCREENINGS EPSDT REFERRAL SERVICES	\$128.38	28	\$238.40	391	14.0	\$64.19 \$17.07
EPSDT TARGETED CASE MGMT	\$0.00	0	\$0.00	0	0.0	\$0.00
		440 #	6274.40			
MANAGED CARE PREMIUMS	\$121,725.01	449 *	\$271.10			

<sup>\*</sup> Unduplicated total.

<sup>\*\*</sup> Recipients are not added to the total.

**ELIGIBILITY CATEGORY: TITLE XIX - HDN** NUMBER OF ELIGIBLES ENROLLED ON 04/30/22: 14,550

	EXPENDITURES	RECIPIENTS	COST PER RECIPIENT	UNITS OF SERVICE	UNITS PER RECIPIENT	COST PER SERVICE
NURSING FACILITIES	\$5,184.13	1 *	\$5,184.13	2	2.0	\$2,592.07
	4					
HOSPITALS	\$3,689,602.12 \$3.542.253.77	1,034 *	\$3,568.28	7,217	7.0	\$511.24 \$854.79
INPATIENT OUTPATIENT	\$3,542,253.77	294 809	\$12,048.48 \$182.14	4,144 3,073	14.1 3.8	\$854.79 \$47.95
COTTATIENT	\$147,346.53	809	\$102.14	3,073	3.0	Ş47. <del>3</del> 3
DENTAL SERVICES	\$2,374.71	26 *	\$91.34	104	4.0	\$22.83
PHARMACY	\$2,266,298.50	7,020 *	\$322.83	20,319	2.9	\$111.54
PART D - COPAYS	\$59.74	26 *	\$2.30	158	6.1	\$0.38
PHYSICIAN RELATED	\$465,787.25	1,685 *	\$276.43	9,577	5.7	\$48.64
PHYSICIAN	\$231.53	4	\$57.88	5	1.3	\$46.31
CLINIC	\$237,139.12	640	\$370.53	4,622	7.2	\$51.31
FAMILY PLANNING	\$26,061.64	435	\$59.91	420	1.0	\$62.05
X-RAY AND LAB	\$6,723.16	79	\$85.10	351	4.4	\$19.15
NURSE PRACTITIONER	\$0.00	0	\$0.00	0	0.0	\$0.00
PODIATRY  CRNA SERVICES	\$221.50	2	\$110.75	4	2.0	\$55.38
RURAL HEALTH CLINICS	\$0.00 \$43.239.76	0 215	\$0.00 \$201.12	0 293	0.0	\$0.00 \$147.58
CASE MANAGEMENT	\$43,239.76	0	\$201.12	293	0.0	\$147.38
FED QUALIFIED HEALTH CARE	\$32,899.32	129	\$255.03	311	2.4	\$105.79
PSYCHOLOGIST SERVICES	\$119,271.22	398	\$299.68	3,571	9.0	\$33.40
						·
IN-HOME SERVICES	\$38,258.82	6 *	\$6,376.47	4,607	767.8	\$8.30
HOME HEALTH SERVICES	\$0.00	0	\$0.00	0	0.0	\$0.00
ADULT DAY HEALTH CARE	\$0.00	0	\$0.00	0	0.0	\$0.00
AGED AND DISABLED WAIVER	\$0.00	0	\$0.00	0	0.0	\$0.00
PERSONAL CARE	\$8,337.88	5	\$1,667.58	1,578	315.6	\$5.28
AIDS WAIVER PHYSICAL DISABLED WAIVER	\$0.00 \$29,920.94	0 3	\$0.00 \$9,973.65	3.029	0.0 1.009.7	\$0.00 \$9.88
INDEPENDENT LIVING WAIVER	\$29,920.94	0	\$9,973.03	3,029	0.0	\$9.88
FAMILY CARE GIVING WAIVER	\$0.00	0	\$0.00	0	0.0	\$0.00
BRAIN INJURY WAIVER	\$0.00	0	\$0.00	0	0.0	\$0.00
REHAB AND SPECIALTY SERVICES	Ć77 212 00	22.005 *	¢2.51	20.502	1.2	ć2.01
AUDIOLOGY SERVICES	\$77,313.09 \$5.16	22,005 *	\$3.51 \$5.16	26,563	1.2	\$2.91 \$5.16
OPTOMETRIC SERVICES	\$2.206.36	35	\$63.04	118	3.4	\$18.70
DURABLE MEDICAL EQUIPMENT	\$47,898.35	45	\$1,064.41	1,976	43.9	\$24.24
AMBULANCE SERVICES	\$26,144.21	19	\$1,376.01	1,123	59.1	\$23.28
REHABILITATION CENTER	\$31.21	1	\$31.21	3	3.0	\$10.40
HOSPICE	\$0.00	0	\$0.00	0	0.0	\$0.00
NON-EMERGENCY TRANS	\$1,027.80	22,001	\$0.05	23,342	1.1	\$0.04
NON-PARTICIPATING PROV	\$0.00	0	\$0.00	0	0.0	\$0.00
COMPREHENSIVE DAY REHAB DISEASE MANAGEMENT	\$0.00 \$0.00	0	\$0.00 \$0.00	0	0.0	\$0.00 \$0.00
		_	·	3	0.0	\$0.00
BUY-IN PREMIUMS PART-A	\$0.00 \$0.00	0 **	\$0.00 \$0.00			
PART-B	\$0.00	0	\$0.00			
MENTAL HEALTH SERVICES	\$4,850,093.08	2,576 *	\$1,882.80	100,861	39.2	\$48.09
PRIVATE HOME ICF/ID	\$0.00	0	\$0.00	0	0.0	\$0.00
ID/DD WAIVER	\$2,402,708.91	189	\$12,712.75	36,453	192.9	\$65.91
PSYCH REHAB-PRIVATE	\$254,262.09	158	\$1,609.25	3,963	25.1	\$64.16
CSTAR - PRIVATE	\$49,211.57	45	\$1,093.59	2,830	62.9	\$17.39
TARGETED CASE MANAGEMENT COMMUNITY SUPPORT WAIVER	\$272,086.65 \$104,953.15	683 45	\$398.37 \$2,332.29	31,476 19,053	46.1 423.4	\$8.64 \$5.51
CERT COMM BEHAV HLTH CLINC	\$1,766,870.71	1,762	\$1,002.76	7,086	423.4	\$249.35
PRIVATE PSYCH CARE UNDER AGE 22	\$0.00	0	\$0.00	0	0.0	\$0.00
CTATE INICTITUTIONS	dc cco 700 to	4.004 #	40.404.00	20 722	20.7	A4.00 = 1
STATE INSTITUTIONS  ICF/INTELLECTUAL DISABILITIES	\$6,660,709.18	1,081 *	\$6,161.62	39,708	36.7	\$167.74
MENTAL HOSPITAL	\$0.00 \$0.00	0	\$0.00 \$0.00	0	0.0	\$0.00 \$0.00
PSYCH CARE UNDER AGE 22	\$64,523.20	4	\$16,130.80	112	28.0	\$576.10
PSYCH REHAB-PUBLIC	\$0.00	0	\$0.00	0	0.0	\$0.00
CSTAR - PUBLIC	\$0.00	0	\$0.00	0	0.0	\$0.00
TARGETED CASE MANAGEMENT FSD CASE MANAGEMENT	\$65,491.20 \$6,530,694,78	229 904	\$285.99	7,580	33.1	\$8.64
FOD CASE IVIAINAGEIVIEN I	\$6,530,694.78	904	\$7,224.22	32,016	35.4	\$203.98
EPSDT SERVICES	\$1,003,867.59	3,104 *	\$323.41	105,429	34.0	\$9.52
EPSDT SCREENINGS	\$41,555.15	55	\$755.55	2,748	50.0	\$15.12
EPSDT REFERRAL SERVICES EPSDT TARGETED CASE MGMT	\$962,312.44 \$0.00	3,074	\$313.05 \$0.00	102,681	33.4	\$9.37 \$0.00
			·		5.5	73.30
MANAGED CARE PREMIUMS	\$5,956,647.28	21,788 *	\$273.39			
TOTAL	\$25,016,195.49	22,952 *	\$1,089.94			

<sup>\*</sup> Unduplicated total.

\*\* Recipients are not added to the total.

### ELIGIBILITY CATEGORY: QUALIFIED MEDICARE BENEFICIARY (QMB) NUMBER OF ELIGIBLES ENROLLED ON 04/30/22: 13,135

	EXPENDITURES	RECIPIENTS	COST PER RECIPIENT	UNITS OF SERVICE	UNITS PER RECIPIENT	COST PER SERVICE
NURSING FACILITIES	\$1,899.33	14 *	\$135.67	323	23.1	\$5.88
HOSPITALS INPATIENT	\$149,725.84 \$167.39	859 * 1	\$174.30 \$167.39	12,183	14.2 1.0	\$12.29 \$167.39
OUTPATIENT	\$149,558.45	859	\$167.39	12,182	14.2	\$167.39
	Ģ115,550. 15	033	<b>917 1.11</b>	12,102	11.2	<b>V12.20</b>
DENTAL SERVICES	\$0.00	0 *	\$0.00	0	0.0	\$0.00
PHARMACY	\$1,008.73	21 *	\$48.03	9,963	474.4	\$0.10
PART D - COPAYS	\$5,733.16	792 *	\$7.24	4,177	5.3	\$1.37
	4400 700 40	4 70 4 4	4404.00	10.006	10.0	40.00
PHYSICIAN RELATED PHYSICIAN	\$180,708.40 \$1,121.39	1,784 * 19	\$101.29 \$59.02	18,336 43	10.3	\$9.86 \$26.08
CLINIC	\$1,121.59	1,454	\$102.11	17,081	11.8	\$8.69
FAMILY PLANNING	\$1,045.04	1	\$1,045.04	1	1.0	\$1,045.04
X-RAY AND LAB	\$3,541.74	81	\$43.73	608	7.5	\$5.83
NURSE PRACTITIONER	\$0.00	0	\$0.00	0	0.0	\$0.00
PODIATRY	\$4,012.40	95	\$42.24	149	1.6	\$26.93
CRNA SERVICES	\$0.00	0	\$0.00	0	0.0	\$0.00
RURAL HEALTH CLINICS CASE MANAGEMENT	\$18,130.76 \$0.00	276 0	\$65.69 \$0.00	332	1.2 0.0	\$54.61 \$0.00
FED QUALIFIED HEALTH CARE	\$3,460.39	62	\$55.81	88	1.4	\$0.00
PSYCHOLOGIST SERVICES	\$925.10	20	\$46.26	34	1.7	\$27.21
IN-HOME SERVICES	-\$785.28	0 *	\$0.00	-192	0.0	-\$4.09
HOME HEALTH SERVICES	-\$785.28 \$0.00	0 *	\$0.00	-192	0.0	-\$4.09 \$0.00
ADULT DAY HEALTH CARE	-\$785.28	0	\$0.00	-192	0.0	-\$4.09
AGED AND DISABLED WAIVER	\$0.00	0	\$0.00	0	0.0	\$0.00
PERSONAL CARE	\$0.00	0	\$0.00	0	0.0	\$0.00
AIDS WAIVER	\$0.00	0	\$0.00	0	0.0	\$0.00
PHYSICAL DISABLED WAIVER	\$0.00	0	\$0.00	0	0.0	\$0.00
INDEPENDENT LIVING WAIVER FAMILY CARE GIVING WAIVER	\$0.00	0 0	\$0.00 \$0.00	0	0.0	\$0.00
BRAIN INJURY WAIVER	\$0.00 \$0.00	0	\$0.00	0	0.0	\$0.00 \$0.00
REHAB AND SPECIALTY SERVICES	Ć40 072 20	348 *	\$117.45	12.047	40.4	¢2.02
AUDIOLOGY SERVICES	\$40,873.28 \$246.37	348	\$82.12	13,947	40.1	\$2.93 \$41.06
OPTOMETRIC SERVICES	\$5,429,98	65	\$83.54	111	1.7	\$48.92
DURABLE MEDICAL EQUIPMENT	\$14,208.07	190	\$74.78	12,262	64.5	\$1.16
AMBULANCE SERVICES	\$20,447.47	89	\$229.75	1,522	17.1	\$13.43
REHABILITATION CENTER	\$40.70	1	\$40.70	8	8.0	\$5.09
HOSPICE	\$0.00	0	\$0.00	0	0.0	\$0.00
NON-EMERGENCY TRANS NON-PARTICIPATING PROV	\$0.00 \$285.57	0	\$0.00 \$71.39	0 18	0.0 4.5	\$0.00 \$15.87
COMPREHENSIVE DAY REHAB	\$0.00	0	\$71.39	0	0.0	\$15.87
DISEASE MANAGEMENT	\$215.12	5	\$43.02	20	4.0	\$10.76
	40.500.000.40	15.000 ##	4470.00			
BUY-IN PREMIUMS	\$2,680,883.40	15,028 **	\$178.39			
PART-A PART-B	\$10,601.10 \$2,670,282.30	26 15,002	\$407.73 \$178.00			
MENTAL HEALTH SERVICES	-\$380.88	0 *	\$0.00	-72	0.0	-\$5.29
PRIVATE HOME ICF/ID	\$0.00	0	\$0.00	0	0.0	\$0.00
ID/DD WAIVER	\$0.00	0	\$0.00	0	0.0	\$0.00
PSYCH REHAB-PRIVATE	\$0.00	0	\$0.00	0	0.0	\$0.00
CSTAR - PRIVATE	\$0.00	0	\$0.00	0	0.0	\$0.00
TARGETED CASE MANAGEMENT	\$0.00	0	\$0.00	0	0.0	\$0.00
COMMUNITY SUPPORT WAIVER	-\$380.88	0	\$0.00	-72	0.0	-\$5.29
CERT COMM BEHAV HLTH CLINC PRIVATE PSYCH CARE UNDER AGE 22	\$0.00 \$0.00	0 0	\$0.00 \$0.00	0	0.0	\$0.00 \$0.00
PRIVATE PSICH CARE UNDER AGE 22	\$0.00	U	\$0.00	U	0.0	\$0.00
STATE INSTITUTIONS	\$0.00	0 *	\$0.00	0	0.0	\$0.00
ICF/INTELLECTUAL DISABILITIES	\$0.00	0	\$0.00	0	0.0	\$0.00
MENTAL HOSPITAL PSYCH CARE UNDER AGE 22	\$0.00 \$0.00	0 0	\$0.00 \$0.00	0	0.0	\$0.00 \$0.00
PSYCH CARE UNDER AGE 22 PSYCH REHAB-PUBLIC	\$0.00	0	\$0.00	0	0.0	\$0.00
CSTAR - PUBLIC	\$0.00	0	\$0.00	0	0.0	\$0.00
TARGETED CASE MANAGEMENT FSD CASE MANAGEMENT	\$0.00 \$0.00	0	\$0.00 \$0.00	0	0.0 0.0	\$0.00 \$0.00
		-	, , , ,			
EPSDT SERVICES  EPSDT SCREENINGS	\$497.33 \$0.00	7 *	\$71.05 \$0.00	64	9.1 0.0	\$7.77 \$0.00
EPSDT SCREENINGS EPSDT REFERRAL SERVICES	\$0.00 \$497.33	7	\$0.00 \$71.05	0 64	9.1	\$0.00 \$7.77
EPSDT TARGETED CASE MGMT	\$0.00	0	\$0.00	0	0.0	\$0.00
MANAGED CARE PREMIUMS	\$0.00	0 *	\$0.00			
TOTAL	62.000.402.24	2745 *	64 427 42			
TOTAL	\$3,060,163.31	2,715 *	\$1,127.13			

<sup>\*</sup> Unduplicated total.

<sup>\*\*</sup> Recipients are not added to the total.

#### **ELIGIBILITY CATEGORY: DYS - GENERAL REVENUE** NUMBER OF ELIGIBLES ENROLLED ON 04/30/22: 103

		EXPENDITURES	RECIPIENTS	COST PER RECIPIENT	UNITS OF SERVICE	UNITS PER RECIPIENT	COST PER SERVICE
MPAPIRET   51,791.91   1   1.0   31,791.92   1   1.0   31,791.92   1   1.0   31,791.92   1   1.0   31,791.92   1   1.0   31,791.92   1.0	NURSING FACILITIES	\$0.00	0 *	\$0.00	0	0.0	\$0.00
MPAPIRET   51,791.91   1   1.0   31,791.92   1   1.0   31,791.92   1   1.0   31,791.92   1   1.0   31,791.92   1   1.0   31,791.92   1.0	HOSPITALS	\$2.146.79	4 *	\$526.70	2	0.8	¢715 E0
DUTATION OF STATE OF		• •	·	•			•
DENTAL SERVICES							
PRAMMACY		<b>435 1167</b>	J	<b>V110:125</b>	1	<b>3.7</b>	Ψ=//
PART D. COPAYS  \$0.00  0 * \$0.00	DENTAL SERVICES	\$0.00	0 *	\$0.00	0	0.0	\$0.00
PHYSICIAN RELATED  \$415.65  4* 5104.91  7 1.8 559.95  PHYSICIAN  \$0.001  0 0 0 0 0 0 0 0 0 0 0 0 0 0 0 0 0 0	PHARMACY	\$9,124.67	58 *	\$157.32	147	2.5	\$62.07
PHYSICIAN  CURIC  CHRIC  S40012  3 513337  7 2 33 55718  PANIET PLANNING  \$15052  1 513337  7 2 33 55718  PANIET PLANNING  \$15052  1 513337  7 2 33 55718  PANIET PLANNING  \$15052  1 513337  7 2 33 55718  PANIET PLANNING  \$5000  0 5000  0 0 0 0 0 0 0 0 0 0 0 0 0	PART D - COPAYS	\$0.00	0 *	\$0.00	0	0.0	\$0.00
CLIPIC ( \$400.12) 3 \$133.37 7 2.3 \$571.67	PHYSICIAN RELATED	\$419.65	4 *	\$104.91	7	1.8	\$59.95
FAMILY PLANNING							
NAME   SOUTH				· ·			
NURSE FRACTITIONER \$0.00 0 \$0.00 0 0.0 \$0.00 0 0.0 \$0.00 0 0.0 \$0.00 0 0 0.0 \$0.00 0 0 0.0 \$0.00 0 0 0.0 \$0.00 0 0 0.0 \$0.00 0 0 0.0 \$0.00 0 0 0							
PODATIFY		•		•			
CRNA SERVICES		-					
RURAL HEALTH CLINICS							
CASE MANAGEMENT   \$0.00							
FEO QUALIFIED HEATH CARE							
PSYCHOLOGIST SERVICES		•		•			
NHOME SERVICES							
HOME HEALTH SERVICES		, , , , , ,		, , , , ,			
ADUIT DAY HEATH LARE	IN-HOME SERVICES	\$0.00	0 *			0.0	
AGED AND DISABLED WAVER  \$0.00  0  \$	HOME HEALTH SERVICES	\$0.00	0	\$0.00	0	0.0	\$0.00
PESSONAL CARE		-					
AIDS WAVER							
PHYSICAL DISABLED WAIVER							
INDEPENDENT LIMING WAINER		-					
FAMILY CARE GIVINO WAINER		•					•
REHAB AND SPECIALTY SERVICES \$ 177.26		•		•			
AUDIOLOGY SERVICES							
AUDIOLOGY SERVICES	REHAR AND SPECIALTY SERVICES	\$172.26	1 *	\$172.26	1	1.0	\$172.26
OPTOMETRIC SERVICES		· ·		·			·
DURABLE MEDICAL EQUIPMENT							•
REHABILITATION CENTER	DURABLE MEDICAL EQUIPMENT	-					
HOSPICE	AMBULANCE SERVICES	\$172.26	1	\$172.26	1	1.0	\$172.26
NON-EMBRGERNY TRANS SO.00 O O NON-PARTICIPATING PROV SO.00 O O SO.00 O O SO.00 O O O SO.00 O O O O O O O O O O O O O O O O O O	REHABILITATION CENTER	\$0.00	0		0	0.0	\$0.00
NON-PARTICIPATING PROV	<u> </u>						
COMPREHENSIVE DAY REHAB							
DISEASE MANAGEMENT   \$0.00   0   \$0.00   \$0.00   \$0.00							
PART-A   \$0.00   0 \$0.00		•	7				•
PART-A   \$0.00   0 \$0.00	BUY-IN PREMIUMS	\$0.00	0 **	\$0.00			
PART-B		•	7				
PRIVATE HOME ICF/ID		-					
ID/DD WAIVER	MENTAL HEALTH SERVICES	\$1,178.41	4 *	\$294.60	5	1.3	\$235.68
PSYCH REHAB-PRIVATE	·						
CSTAR - PRIVATE   \$0.00	· · · · · · · · · · · · · · · · · · ·						
TARGETED CASE MANAGEMENT \$0.00 0 \$0.00 0.0 \$0.00 COMMUNITY SUPPORT WAIVER \$0.00 0 \$0.00 0 0.0 \$0.00 CERT COMM BEHAP HITH CLINC \$1,178.41 4 \$294.60 5 1.3 \$235.68 PRIVATE PSYCH CARE UNDER AGE 22 \$0.00 0 \$0.00 0 0.0 \$0.00 \$0.							
COMMUNITY SUPPORT WAIVER							
CERT COMM BEHAV HLTH CLINC   \$1,178.41   4   \$294.60   5   1.3   \$235.68							
PRIVATE PSYCH CARE UNDER AGE 22 \$0.00 0 \$0.00 \$0		•					
ICF/INTELLECTUAL DISABILITIES   \$0.00   0   \$0.00   \$0.00   \$0.00							
ICF/INTELLECTUAL DISABILITIES   \$0.00   0   \$0.00   \$0.00   \$0.00	STATE INSTITUTIONS	60.00	2 *	40.00	_	0.0	40.00
MENTAL HOSPITAL   \$0.00   0   \$0.00   0   \$0.00							
PSYCH CARE UNDER AGE 22   \$0.00   0   \$0.00							
PSYCH REHAB-PUBLIC   \$0.00   0   \$0.00   0   0.0   \$0.00							
CSTAR - PUBLIC         \$0.00         \$0.00         \$0.00         \$0.00           TARGETED CASE MANAGEMENT         \$0.00         0         \$0.00         \$0.00           FSD CASE MANAGEMENT         \$0.00         0         \$0.00         0         \$0.00           EPSDT SERVICES         \$2,041.69         36 *         \$56.71         42         1.2         \$48.61           EPSDT SCREENINGS         \$0.00         0         \$0.00         0         \$0.00           EPSDT REFERRAL SERVICES         \$2,041.69         36         \$56.71         42         1.2         \$48.61           EPSDT TARGETED CASE MGMT         \$0.00         0         \$0.00         0         0         \$0.00           MANAGED CARE PREMIUMS         \$42,813.35         152 *         \$281.67         \$281.67         \$281.67		-					
TARGETED CASE MANAGEMENT         \$0.00         0         \$0.00         \$0.00           FSD CASE MANAGEMENT         \$0.00         0         \$0.00         0         \$0.00           EPSDT SERVICES         \$2,041.69         36 *         \$56.71         42         1.2         \$48.61           EPSDT SCREENINGS         \$0.00         0         \$0.00         0         0.0         \$0.00           EPSDT REFERRAL SERVICES         \$2,041.69         36         \$56.71         42         1.2         \$48.61           EPSDT TARGETED CASE MGMT         \$0.00         0         \$0.00         0         0         \$0.00           MANAGED CARE PREMIUMS         \$42,813.35         152 *         \$281.67         \$281.67         \$281.67							
FSD CASE MANAGEMENT   \$0.00   0   \$0.00   \$0		•		•			•
EPSDT SCREENINGS         \$0.00         0         \$0.00         \$0.00           EPSDT REFERRAL SERVICES         \$2,041.69         36         \$56.71         42         1.2         \$48.61           EPSDT TARGETED CASE MGMT         \$0.00         0         \$0.00         0         0.0         \$0.00           MANAGED CARE PREMIUMS         \$42,813.35         152 *         \$281.67         \$281.67         \$281.67	FSD CASE MANAGEMENT	\$0.00	0			0.0	
EPSDT REFERRAL SERVICES         \$2,041.69         36         \$56.71         42         1.2         \$48.61           EPSDT TARGETED CASE MGMT         \$0.00         0         \$0.00         0         0         \$0.00           MANAGED CARE PREMIUMS         \$42,813.35         152 *         \$281.67         \$281.67         \$281.67         \$36.67	EPSDT SERVICES	• •					
EPSDT TARGETED CASE MGMT         \$0.00         0         \$0.00         0         0.00         \$0.00           MANAGED CARE PREMIUMS         \$42,813.35         152 *         \$281.67		•					· · · · · · · · · · · · · · · · · · ·
MANAGED CARE PREMIUMS \$42,813.35 152 * \$281.67							\$48.61
	EPSDT TARGETED CASE MGMT	\$0.00	0	\$0.00	0	0.0	\$0.00
TOTAL \$57,896.81 161 * \$359.61	MANAGED CARE PREMIUMS	\$42,813.35	152 *	\$281.67			
	TOTAL	\$57,896.81	161 *	\$359.61			

<sup>\*</sup> Unduplicated total.

\*\* Recipients are not added to the total.

### ELIGIBILITY CATEGORY: MO HEALTHNET FOR PREGNANT WOMEN (POVERTY) NUMBER OF ELIGIBLES ENROLLED ON 04/30/22: 22,896

	EXPENDITURES	RECIPIENTS	COST PER RECIPIENT	UNITS OF SERVICE	UNITS PER RECIPIENT	COST PER SERVICE
NURSING FACILITIES	\$0.00	0 *	\$0.00	SERVICE 0	0.0	\$0.00
	·		,			·
HOSPITALS INPATIENT	\$400,297.31	2,232 *	\$179.34	9,182	4.1	\$43.60
OUTPATIENT	\$63,106.13 \$337,191.18	27 2,216	\$2,337.26 \$152.16	9,122	2.2 4.1	\$1,051.77 \$36.96
3011111 <u>2</u> 111	\$337,131.10	2,210	\$132.10	3,122	7.1	\$30.30
DENTAL SERVICES	\$1,153.83	6 *	\$192.31	25	4.2	\$46.15
PHARMACY	\$1,419,871.54	10,380 *	\$136.79	21,570	2.1	\$65.83
PART D - COPAYS	\$187.40	71 *	\$2.64	320	4.5	\$0.59
DUVCICIAN DELATED	Ć440 020 74	2 000 *	6425.24	42.222	4.2	<b>624.45</b>
PHYSICIAN RELATED PHYSICIAN	\$418,920.71 \$4,761.14	3,096 *	\$135.31 \$216.42	13,322 29	4.3 1.3	\$31.45 \$164.18
CLINIC	\$94,853.76	611	\$155.24	10,029	16.4	\$9.46
FAMILY PLANNING	\$232,968.03	1,991	\$117.01	1,886	1.0	\$123.52
X-RAY AND LAB	\$29,932.12	189	\$158.37	604	3.2	\$49.56
NURSE PRACTITIONER	\$0.00	0	\$0.00	0	0.0	\$0.00
PODIATRY	\$335.47	5	\$67.09	6	1.2	\$55.91
CRNA SERVICES	\$0.00	0	\$0.00	0 97	0.0	\$0.00
RURAL HEALTH CLINICS CASE MANAGEMENT	\$11,901.38 \$238.30	77 6	\$154.56 \$39.72	6	1.3	\$122.69 \$39.72
FED QUALIFIED HEALTH CARE	\$43,073.51	341	\$126.32	647	1.9	\$66.57
PSYCHOLOGIST SERVICES	\$857.00	6	\$142.83	18	3.0	\$47.61
IN-HOME SERVICES	\$35,892.39	28 *	\$1,281.87	8,557	305.6	\$4.19
HOME HEALTH SERVICES	\$0.00	0	\$0.00	0	0.0	\$0.00
ADULT DAY HEALTH CARE	\$0.00	0	\$0.00	0	0.0	\$0.00
AGED AND DISABLED WAIVER	\$0.00	0	\$0.00	0	0.0	\$0.00
PERSONAL CARE	\$35,892.39	27	\$1,329.35	8,557	316.9	\$4.19
AIDS WAIVER	\$0.00	0	\$0.00	0	0.0	\$0.00
PHYSICAL DISABLED WAIVER INDEPENDENT LIVING WAIVER	\$0.00	0	\$0.00	0	0.0	\$0.00
FAMILY CARE GIVING WAIVER	\$0.00 \$0.00	0	\$0.00 \$0.00	0	0.0	\$0.00 \$0.00
BRAIN INJURY WAIVER	\$0.00	0	\$0.00	0	0.0	\$0.00
REHAB AND SPECIALTY SERVICES	\$14,509.40	42,143 *	\$0.34	60,688	1.4	\$0.24
AUDIOLOGY SERVICES	\$0.00	0	\$0.00	0	0.0	\$0.00
OPTOMETRIC SERVICES	\$640.20	10	\$64.02	25	2.5	\$25.61
DURABLE MEDICAL EQUIPMENT	\$395.34	5	\$79.07	8	1.6	\$49.42
AMBULANCE SERVICES	\$10,470.03	23	\$455.22	632	27.5	\$16.57
REHABILITATION CENTER	\$0.00	0	\$0.00	0	0.0	\$0.00
HOSPICE NON-EMERGENCY TRANS	\$0.00	0 42 142	\$0.00 \$0.07	0	0.0	\$0.00
NON-PARTICIPATING PROV	\$2,896.96 \$0.00	42,142 0	\$0.00	60,018	1.4 0.0	\$0.05 \$0.00
COMPREHENSIVE DAY REHAB	\$0.00	0	\$0.00	0	0.0	\$0.00
DISEASE MANAGEMENT	\$106.87	3	\$35.62	5	1.7	\$21.37
BUY-IN PREMIUMS	\$0.00	0 **	\$0.00			
PART-A	\$0.00	0	\$0.00			
PART-B	\$0.00	0	\$0.00			
MENTAL HEALTH SERVICES	\$233,369.00	373 *	\$625.65	6,621	17.8	\$35.25
PRIVATE HOME ICF/ID	\$0.00	0	\$0.00	0	0.0	\$0.00
ID/DD WAIVER	\$0.00	0	\$0.00	0	0.0	\$0.00
PSYCH REHAB-PRIVATE	\$7,787.95	23	\$338.61	210	9.1	\$37.09
CSTAR - PRIVATE	\$63,313.05 \$2,704.67	143 9	\$442.75	5,446	38.1	<u>\$11.63</u> \$8.67
TARGETED CASE MANAGEMENT COMMUNITY SUPPORT WAIVER	\$2,704.67	0	\$300.52 \$0.00	312	34.7 0.0	\$8.67
CERT COMM BEHAV HLTH CLINC	\$159,563.33	204	\$782.17	653	3.2	\$244.35
PRIVATE PSYCH CARE UNDER AGE 22	\$0.00	0	\$0.00	0	0.0	\$0.00
STATE INSTITUTIONS	\$1,019.52	5 *	\$203.90	118	23.6	\$8.64
ICF/INTELLECTUAL DISABILITIES	\$0.00	0	\$203.90	0	0.0	\$0.00
MENTAL HOSPITAL	\$0.00	0	\$0.00	0	0.0	\$0.00
PSYCH CARE UNDER AGE 22	\$0.00	0	\$0.00	0	0.0	\$0.00
PSYCH REHAB-PUBLIC	\$0.00	0	\$0.00	0	0.0	\$0.00
CSTAR - PUBLIC	\$0.00	0	\$0.00	0	0.0	\$0.00
TARGETED CASE MANAGEMENT FSD CASE MANAGEMENT	\$1,019.52 \$0.00	5 0	\$203.90 \$0.00	118 0	23.6 0.0	\$8.64 \$0.00
EPSDT SERVICES	\$4,159.39	26 *	\$159.98	35	1.3	\$118.84
EPSDT SCREENINGS	\$0.00	0	\$0.00	0	0.0	\$0.00
EPSDT REFERRAL SERVICES	\$4,159.39	26	\$159.98	35	1.3	\$118.84
EPSDT TARGETED CASE MGMT	\$0.00	0	\$0.00	0	0.0	\$0.00
MANAGED CARE PREMIUMS	\$19,638,874.69	42,095 *	\$466.54			
			\$515.84			

<sup>\*</sup> Unduplicated total.

<sup>\*\*</sup> Recipients are not added to the total.

### ELIGIBILITY CATEGORY: MO HEALTHNET FOR CHILDREN NUMBER OF ELIGIBLES ENROLLED ON 04/30/22: 408,645

	EXPENDITURES	RECIPIENTS	COST PER RECIPIENT	UNITS OF SERVICE	UNITS PER RECIPIENT	COST PER SERVICE
NURSING FACILITIES	\$0.00	0 *	\$0.00	SERVICE 0	0.0	\$0.00
TOTOMO I / IGIZI I I Z	\$0.00		\$0.00		0.0	φυ.υς
HOSPITALS	\$4,813,620.21	8,508 *	\$565.78	28,600	3.4	\$168.33
INPATIENT OUTPATIENT	\$3,666,805.61	367	\$9,991.30	4,737	12.9	\$774.08
OUTPATIENT	\$1,146,814.60	8,241	\$139.16	23,863	2.9	\$48.06
DENTAL SERVICES	\$14,470.12	75 *	\$192.93	347	4.6	\$41.70
PHARMACY	\$17,210,509.15	71,484 *	\$240.76	134,955	1.9	\$127.53
PART D - COPAYS	\$89.66	27 *	\$3.32	139	5.2	\$0.65
TART D - COTATS	\$83.00	21	Ş3.3Z	139	5.2	٠٠.٥٤
PHYSICIAN RELATED	\$1,186,975.14	8,515 *	\$139.40	23,856	2.8	\$49.76
PHYSICIAN	\$3,868.00	35	\$110.51	54	1.5	\$71.63
CLINIC	\$636,565.01	1,858	\$342.61	12,356	6.7	\$51.52
FAMILY PLANNING	\$307,959.61	4,816	\$63.95	4,669	1.0	\$65.96
X-RAY AND LAB NURSE PRACTITIONER	\$84,789.94 \$0.00	984	\$86.17 \$0.00	4,784	4.9 0.0	\$17.72 \$0.00
PODIATRY	\$605.52	6	\$100.92	11	1.8	\$55.05
CRNA SERVICES	\$0.00	0	\$0.00	0	0.0	\$0.00
RURAL HEALTH CLINICS	\$56,432.34	323	\$174.71	412	1.3	\$136.97
CASE MANAGEMENT	\$0.00	0	\$0.00	0	0.0	\$0.00
FED QUALIFIED HEALTH CARE	\$93,187.96	817	\$114.06	1,454	1.8	\$64.09
PSYCHOLOGIST SERVICES	\$3,566.76	33	\$108.08	116	3.5	\$30.75
IN-HOME SERVICES	\$21,851.61	16 *	\$1,365.73	4,059	253.7	\$5.38
HOME HEALTH SERVICES	\$21,831.61	8	\$1,363.73	4,039	5.9	\$3.30 \$44.22
ADULT DAY HEALTH CARE	\$1,537.20	1	\$1,537.20	631	631.0	\$2.44
AGED AND DISABLED WAIVER	\$0.00	0	\$0.00	0	0.0	\$0.00
PERSONAL CARE	\$11,921.64	6	\$1,986.94	2,726	454.3	\$4.37
AIDS WAIVER	\$0.00	0	\$0.00	0	0.0	\$0.00
PHYSICAL DISABLED WAIVER	\$6,314.20	1	\$6,314.20	655	655.0	\$9.64
INDEPENDENT LIVING WAIVER	\$0.00	0	\$0.00	0	0.0	\$0.00
FAMILY CARE GIVING WAIVER	\$0.00	0	\$0.00	0	0.0	\$0.00
BRAIN INJURY WAIVER	\$0.00	0	\$0.00	0	0.0	\$0.00
REHAB AND SPECIALTY SERVICES	\$221,991.71	423,679 *	\$0.52	510,535	1.2	\$0.43
AUDIOLOGY SERVICES	\$328.80	11	\$29.89	24	2.2	\$13.70
OPTOMETRIC SERVICES	\$2,671.08	49	\$54.51	124	2.5	\$21.54
DURABLE MEDICAL EQUIPMENT	\$116,972.08	115	\$1,017.15	2,496	21.7	\$46.86
AMBULANCE SERVICES	\$61,146.66	58	\$1,054.25	2,100	36.2	\$29.12
REHABILITATION CENTER	\$206.00	1	\$206.00	20	20.0	\$10.30
HOSPICE	\$15,364.20	4	\$3,841.05	97	24.3	\$158.39
NON-EMERGENCY TRANS NON-PARTICIPATING PROV	\$25,168.43 \$0.00	423,661 0	\$0.06 \$0.00	505,668	1.2 0.0	\$0.05 \$0.00
COMPREHENSIVE DAY REHAB	\$0.00	0	\$0.00	0	0.0	\$0.00
DISEASE MANAGEMENT	\$134.46	3	\$44.82	6	2.0	\$22.41
	,-0		7			,
BUY-IN PREMIUMS	\$0.00	0 **	\$0.00			
PART-A	\$0.00	0	\$0.00			
PART-B	\$0.00	0	\$0.00			
MENTAL HEALTH SERVICES	\$6,148,391.99	6,907 *	\$890.17	172,410	25.0	\$35.66
PRIVATE HOME ICF/ID	\$6,148,391.99	6,907 **	\$890.17	1/2,410	0.0	\$35.66
ID/DD WAIVER	\$249,685.15	126	\$1,981.63	13,253	105.2	\$18.84
PSYCH REHAB-PRIVATE	\$632,498.21	488	\$1,296.10	12,306	25.2	\$51.40
CSTAR - PRIVATE	\$150,046.09	143	\$1,049.27	9,360	65.5	\$16.03
TARGETED CASE MANAGEMENT	\$486,524.09	1,843	\$263.98	56,240	30.5	\$8.65
COMMUNITY SUPPORT WAIVER	\$325,762.88	146	\$2,231.25	64,296	440.4	\$5.07
CERT COMM BEHAV HLTH CLINC	\$4,303,875.57	4,516	\$953.03	16,955	3.8	\$253.84
PRIVATE PSYCH CARE UNDER AGE 22	\$0.00	0	\$0.00	0	0.0	\$0.00
STATE INSTITUTIONS	\$134,950.94	467 *	\$288.97	11,034	23.6	\$12.23
ICF/INTELLECTUAL DISABILITIES	\$134,950.94	0	\$288.97	0	0.0	\$12.23
MENTAL HOSPITAL	\$0.00	0	\$0.00	0	0.0	\$0.00
PSYCH CARE UNDER AGE 22	\$10,945.90	2	\$5,472.95	19	9.5	\$576.10
PSYCH REHAB-PUBLIC	\$0.00	0	\$0.00	0	0.0	\$0.00
CSTAR - PUBLIC	\$0.00	0	\$0.00	0	0.0	\$0.00
TARGETED CASE MANAGEMENT FSD CASE MANAGEMENT	\$94,737.60 \$29,267.44	463	\$204.62 \$14,633.72	10,965 50	23.7 25.0	\$8.64 \$585.35
		_				
EPSDT SERVICES	\$2,194,418.40	7,469 *	\$293.80	325,494	43.6	\$6.74
EPSDT SCREENINGS EPSDT REFERRAL SERVICES	\$499,531.75 \$1,694,886.65	476 7,214	\$1,049.44 \$234.94	40,572	85.2 39.5	\$12.31 \$5.95
EPSDT REFERRAL SERVICES EPSDT TARGETED CASE MGMT	\$1,694,886.65	7,214	\$234.94	284,922	0.0	\$5.95 \$0.00
2. 55SELED GIGE WIGHT	<del>-</del>	Ü	\$0.00		5.0	Ş0.00
MANAGED CARE PREMIUMS	\$116,071,204.80	419,846 *	\$276.46			

<sup>\*</sup> Unduplicated total.

<sup>\*\*</sup> Recipients are not added to the total.

### ELIGIBILITY CATEGORY: PRESUMPTIVE ELIGIBILITY NUMBER OF ELIGIBLES ENROLLED ON 04/30/22: 198

	EXPENDITURES	RECIPIENTS	COST PER RECIPIENT	UNITS OF SERVICE	UNITS PER RECIPIENT	COST PER SERVICE
NURSING FACILITIES	\$0.00	0 *	\$0.00	0	0.0	\$0.00
	7 5 7 5 6		70.00			7000
HOSPITALS	\$40,493.11	135 *	\$299.95	826	6.1	\$49.02
INPATIENT OUTPATIENT	\$0.00 \$40,493.11	0 135	\$0.00 \$299.95	0 826	0.0 6.1	\$0.00 \$49.02
OUTFAILINI	\$40,495.11	155	\$299.95	820	0.1	\$49.02
DENTAL SERVICES	\$174.83	1 *	\$174.83	5	5.0	\$34.97
	4	*	4			
PHARMACY	\$4,050.74	76 *	\$53.30	140	1.8	\$28.93
PART D - COPAYS	\$0.00	0 *	\$0.00	0	0.0	\$0.00
PHYSICIAN RELATED	\$105,390.30	345 *	\$305.48	1,461	4.2	\$72.14
PHYSICIAN	\$169.59	4	\$42.40	6	1.5	\$28.26
CLINIC FAMILY PLANNING	\$11,659.49	135	\$86.37	228	1.7 11.0	\$51.14 \$19.76
X-RAY AND LAB	\$217.36 \$25,663.91	126	\$217.36 \$203.68	11 752	6.0	\$19.76 \$34.13
NURSE PRACTITIONER	\$0.00	0	\$0.00	0	0.0	\$0.00
PODIATRY	\$0.00	0	\$0.00	0	0.0	\$0.00
CRNA SERVICES	\$0.00	0	\$0.00	0	0.0	\$0.00
RURAL HEALTH CLINICS	\$6,067.15	30	\$202.24	37	1.2	\$163.98
CASE MANAGEMENT	\$5,013.45	49	\$102.32	51	1.0	\$98.30
FED QUALIFIED HEALTH CARE	\$56,599.35	141	\$401.41	376	2.7	\$150.53
PSYCHOLOGIST SERVICES	\$0.00	0	\$0.00	0	0.0	\$0.00
IN-HOME SERVICES	\$0.00	0 *	\$0.00	0	0.0	\$0.00
HOME HEALTH SERVICES	\$0.00	0	\$0.00	0	0.0	\$0.00
ADULT DAY HEALTH CARE	\$0.00	0	\$0.00	0	0.0	\$0.00
AGED AND DISABLED WAIVER	\$0.00	0	\$0.00	0	0.0	\$0.00
PERSONAL CARE	\$0.00	0	\$0.00	0	0.0	\$0.00
AIDS WAIVER PHYSICAL DISABLED WAIVER	\$0.00 \$0.00	0	\$0.00 \$0.00	0	0.0	\$0.00 \$0.00
INDEPENDENT LIVING WAIVER	\$0.00	0	\$0.00	0	0.0	\$0.00
FAMILY CARE GIVING WAIVER	\$0.00	0	\$0.00	0	0.0	\$0.00
BRAIN INJURY WAIVER	\$0.00	0	\$0.00	0	0.0	\$0.00
	44.67.57	45.4 *	40.07	1 222		40.1
REHAB AND SPECIALTY SERVICES	\$167.57	451 *	\$0.37	1,232	2.7	\$0.14
AUDIOLOGY SERVICES  OPTOMETRIC SERVICES	\$0.00 \$0.00	0	\$0.00 \$0.00	0	0.0	\$0.00 \$0.00
DURABLE MEDICAL EQUIPMENT	\$0.00	0	\$0.00	0	0.0	\$0.00
AMBULANCE SERVICES	\$0.00	0	\$0.00	0	0.0	\$0.00
REHABILITATION CENTER	\$0.00	0	\$0.00	0	0.0	\$0.00
HOSPICE	\$0.00	0	\$0.00	0	0.0	\$0.00
NON-EMERGENCY TRANS	\$167.57	451	\$0.37	1,232	2.7	\$0.14
NON-PARTICIPATING PROV  COMPREHENSIVE DAY REHAB	\$0.00 \$0.00	0	\$0.00 \$0.00	0	0.0	\$0.00 \$0.00
DISEASE MANAGEMENT	\$0.00	0	\$0.00	0	0.0	\$0.00
S ISE ISE III III III III III III III II	\$0.00	Ů	\$0.00	, and the second	0.0	<del>, , , , , , , , , , , , , , , , , , , </del>
BUY-IN PREMIUMS	\$0.00	0 **	\$0.00			
PART-A	\$0.00	0	\$0.00			
PART-B	\$0.00	0	\$0.00			
MENTAL HEALTH SERVICES	\$0.00	0 *	\$0.00	0	0.0	\$0.00
PRIVATE HOME ICF/ID	\$0.00	0	\$0.00	0	0.0	\$0.00
ID/DD WAIVER	\$0.00	0	\$0.00	0	0.0	\$0.00
PSYCH REHAB-PRIVATE	\$0.00	0	\$0.00	0	0.0	\$0.00
CSTAR - PRIVATE	\$0.00	0	\$0.00	0	0.0	\$0.00
TARGETED CASE MANAGEMENT	\$0.00	0	\$0.00	0	0.0	\$0.00
COMMUNITY SUPPORT WAIVER CERT COMM BEHAV HLTH CLINC	\$0.00 \$0.00	0	\$0.00 \$0.00	0	0.0	\$0.00 \$0.00
PRIVATE PSYCH CARE UNDER AGE 22	\$0.00	0	\$0.00	0	0.0	\$0.00
	70.00	ŭ .	<del></del>		0.0	<del></del>
STATE INSTITUTIONS	\$0.00	0 *	\$0.00	0	0.0	\$0.00
ICF/INTELLECTUAL DISABILITIES	\$0.00	0	\$0.00	0	0.0	\$0.00
MENTAL HOSPITAL	\$0.00	0	\$0.00	0	0.0	\$0.00
PSYCH CARE UNDER AGE 22 PSYCH REHAB-PUBLIC	\$0.00 \$0.00	0	\$0.00 \$0.00	0	0.0	\$0.00 \$0.00
CSTAR - PUBLIC	\$0.00	0	\$0.00	0	0.0	\$0.00
TARGETED CASE MANAGEMENT	\$0.00	0	\$0.00	0	0.0	\$0.00
FSD CASE MANAGEMENT	\$0.00	0	\$0.00	0	0.0	\$0.00
EDCDT CEDWICEC	40 === ==		4.00			4
EPSDT SERVICES EPSDT SCREENINGS	\$2,558.80 \$0.00	14 *	\$182.77 \$0.00	22	1.6 0.0	\$116.31 \$0.00
EPSDT SCREENINGS EPSDT REFERRAL SERVICES	\$2,558.80	14	\$182.77	22	1.6	\$0.00 \$116.31
EPSDT TARGETED CASE MGMT	\$2,538.80	0	\$0.00	0	0.0	\$110.31
	\$0.00	ŭ	\$0.00		0.0	Ţ0.00
MANAGED CARE PREMIUMS	\$0.00	0 *	\$0.00			

<sup>\*</sup> Unduplicated total.

<sup>\*\*</sup> Recipients are not added to the total.

**ELIGIBILITY CATEGORY: MOCDD** NUMBER OF ELIGIBLES ENROLLED ON 04/30/22: 323

	EXPENDITURES	RECIPIENTS	COST PER RECIPIENT	UNITS OF SERVICE	UNITS PER RECIPIENT	COST PER SERVICE
NURSING FACILITIES	\$0.00	0 *	\$0.00	0	0.0	\$0.00
HOSPITALS	\$25.864.52	46 *	\$562.27	224	4.9	\$115.47
INPATIENT	\$7,783.40	1	\$7,783.40	4	4.0	\$1.945.85
OUTPATIENT	\$18,081.12	46	\$393.07	220	4.8	\$82.19
DENTAL SERVICES	\$133.05	3 *	\$44.35	5	1.7	\$26.61
PHARMACY	\$87,996.73	224 *	\$392.84	893	4.0	\$98.54
PART D - COPAYS	\$0.00	0 *	\$0.00	0	0.0	\$0.00
PHYSICIAN RELATED	\$4,948.97	46 *	\$107.59	106	2.3	\$46.69
PHYSICIAN	\$233.69	3	\$77.90	4	1.3	\$58.42
CLINIC FAMILY PLANNING	\$3,651.36 \$120.16	35	\$104.32 \$40.05	<u>86</u> 3	2.5 1.0	\$42.46 \$40.05
X-RAY AND LAB	\$441.90	3 3	\$147.30	<u></u>	2.3	\$63.13
NURSE PRACTITIONER	\$0.00	0	\$0.00	0	0.0	\$0.00
PODIATRY	\$0.00	0	\$0.00	0	0.0	\$0.00
CRNA SERVICES	\$0.00	0	\$0.00	0	0.0	\$0.00
RURAL HEALTH CLINICS	\$422.57	5	\$84.51	5	1.0	\$84.51
CASE MANAGEMENT	\$0.00	0	\$0.00	0	0.0	\$0.00
FED QUALIFIED HEALTH CARE	\$0.00	0	\$0.00	0	0.0	\$0.00
PSYCHOLOGIST SERVICES	\$79.29	1	\$79.29	1	1.0	\$79.29
IN-HOME SERVICES	¢0.00	0 *	\$0.00	0	0.0	\$0.00
HOME HEALTH SERVICES	\$0.00 \$0.00	0 *	\$0.00	0	0.0	\$0.00
ADULT DAY HEALTH CARE	\$0.00	0	\$0.00	0	0.0	\$0.00
AGED AND DISABLED WAIVER	\$0.00	0	\$0.00	0	0.0	\$0.00
PERSONAL CARE	\$0.00	0	\$0.00	0	0.0	\$0.00
AIDS WAIVER	\$0.00	0	\$0.00	0	0.0	\$0.00
PHYSICAL DISABLED WAIVER	\$0.00	0	\$0.00	0	0.0	\$0.00
INDEPENDENT LIVING WAIVER	\$0.00	0	\$0.00	0	0.0	\$0.00
FAMILY CARE GIVING WAIVER	\$0.00	0	\$0.00	0	0.0	\$0.00
BRAIN INJURY WAIVER	\$0.00	0	\$0.00	0	0.0	\$0.00
REHAB AND SPECIALTY SERVICES	\$57,007.81	324 *	\$175.95	855	2.6	\$66.68
AUDIOLOGY SERVICES	\$0.00	0	\$0.00	0	0.0	\$0.00
OPTOMETRIC SERVICES	\$85.53	3	\$28.51	5	1.7	\$17.11
DURABLE MEDICAL EQUIPMENT	\$49,256.38	28	\$1,759.16	121	4.3	\$407.08
AMBULANCE SERVICES	\$2,038.70	2	\$1,019.35	69	34.5	\$29.55
REHABILITATION CENTER	\$123.60	1	\$123.60	12	12.0	\$10.30
HOSPICE NON-EMERGENCY TRANS	\$0.00 \$5,503.60	0 324	\$0.00 \$16.99	0 648	0.0 2.0	\$0.00 \$8.49
NON-PARTICIPATING PROV	\$0.00	0	\$0.00	048	0.0	\$0.49
COMPREHENSIVE DAY REHAB	\$0.00	0	\$0.00	0	0.0	\$0.00
DISEASE MANAGEMENT	\$0.00	0	\$0.00	0		\$0.00
BUY-IN PREMIUMS	\$0.00	0 **	\$0.00			
PART-A	\$0.00	0	\$0.00			
PART-B	\$0.00	0	\$0.00			
MENTAL HEALTH SERVICES	\$367,702.28	272 *	\$1,351.85	59,856	220.1	\$6.14
PRIVATE HOME ICF/ID	\$0.00	0	\$0.00	0	0.0	\$0.00
ID/DD WAIVER	\$297,271.00	220	\$1,351.23	50,809	231.0	\$5.85
PSYCH REHAB-PRIVATE CSTAR - PRIVATE	\$0.00 \$0.00	0	\$0.00 \$0.00	0	0.0 0.0	\$0.00 \$0.00
TARGETED CASE MANAGEMENT	\$57,326.40	172	\$333.29	6,635	38.6	\$8.64
COMMUNITY SUPPORT WAIVER	\$11,939.76	12	\$994.98	2,407	200.6	\$4.96
CERT COMM BEHAV HLTH CLINC	\$1,165.12	2	\$582.56	5	2.5	\$233.02
PRIVATE PSYCH CARE UNDER AGE 22	\$0.00	0	\$0.00	0	0.0	\$0.00
CTATE INICTITUTIONS	620.274.50	402 *	6200.00	2.50	24.5	40.01
STATE INSTITUTIONS  ICF/INTELLECTUAL DISABILITIES	\$30,274.56	102 *	\$296.81	3,504	34.4	\$8.64
MENTAL HOSPITAL	\$0.00 \$0.00	0	\$0.00 \$0.00	0	0.0 0.0	\$0.00 \$0.00
PSYCH CARE UNDER AGE 22	\$0.00	0	\$0.00	0	0.0	\$0.00
PSYCH REHAB-PUBLIC	\$0.00	0	\$0.00	0	0.0	\$0.00
CSTAR - PUBLIC	\$0.00	0	\$0.00	0	0.0	\$0.00
TARGETED CASE MANAGEMENT	\$30,274.56	102	\$296.81	3,504	34.4	\$8.64
FSD CASE MANAGEMENT	\$0.00	0	\$0.00	0	0.0	\$0.00
EPSDT SERVICES	\$619,239.39	237 *	\$2,612.82	108,031	455.8	\$5.73
EPSDT SCREENINGS	\$8,601.00	9	\$955.67	1,043	115.9	\$8.25
EPSDT REFERRAL SERVICES	\$610,638.39	234	\$2,609.57	106,988	457.2	\$5.71
EPSDT TARGETED CASE MGMT	\$0.00	0	\$0.00	0	0.0	\$0.00
MANAGED CARE PREMIUMS	\$0.00	0 *	\$0.00			
TOTAL	\$1,193,167.31	345 *	\$3,458.46			
IVIAL	\$1,195,107.31	345 <sup></sup>	\$3,458.46			

<sup>\*</sup> Unduplicated total.

\*\* Recipients are not added to the total.

### ELIGIBILITY CATEGORY: MO HEALTHNET FOR KIDS (SCHIP) NUMBER OF ELIGIBLES ENROLLED ON 04/30/22: 29,139

			COST PER	UNITS OF	UNITS PER	COST PER
ANUDCING FACILITIES	EXPENDITURES	RECIPIENTS	RECIPIENT	SERVICE	RECIPIENT	SERVICE
NURSING FACILITIES	\$0.00	0 *	\$0.00	0	0.0	\$0.00
HOSPITALS	\$145,793.24	429 *	\$339.84	1,620	3.8	\$90.00
INPATIENT	\$78,420.00	2	\$39,210.00	35	17.5	\$2,240.57
OUTPATIENT	\$67,373.24	427	\$157.78	1,585	3.7	\$42.51
DENTAL SERVICES	\$1,322.59	6 *	\$220.43	33	5.5	\$40.08
						·
PHARMACY	\$1,893,415.31	6,432 *	\$294.37	12,046	1.9	\$157.18
PART D - COPAYS	\$0.00	0 *	\$0.00	0	0.0	\$0.00
PHYSICIAN RELATED	\$45,326.07	635 *	\$71.38	1,550	2.4	\$29.24
PHYSICIAN	\$386.13	6	\$64.36	9	1.5	\$42.90
CLINIC	\$5,321.20	104	\$51.17	959	9.2	\$5.55
FAMILY PLANNING	\$31,676.18	485	\$65.31	469	1.0	\$67.54
X-RAY AND LAB NURSE PRACTITIONER	\$419.25	12	\$34.94	18	1.5 0.0	\$23.29
PODIATRY	\$0.00 \$0.00	0	\$0.00 \$0.00	0	0.0	\$0.00 \$0.00
CRNA SERVICES	\$0.00	0	\$0.00	0	0.0	\$0.00
RURAL HEALTH CLINICS	\$2,031.96	9	\$225.77	15	1.7	\$135.46
CASE MANAGEMENT	\$0.00	0	\$0.00	0	0.0	\$0.00
FED QUALIFIED HEALTH CARE	\$5,352.25	38	\$140.85	77	2.0	\$69.51
PSYCHOLOGIST SERVICES	\$139.10	2	\$69.55	3	1.5	\$46.37
IN HOME CERVICES	40.55	2 *	40.00		2.5	4
IN-HOME SERVICES	\$0.00	0 *	\$0.00	0	0.0	\$0.00
HOME HEALTH SERVICES	\$0.00	0	\$0.00	0	0.0	\$0.00
ADULT DAY HEALTH CARE AGED AND DISABLED WAIVER	\$0.00 \$0.00	0	\$0.00 \$0.00	0	0.0	\$0.00 \$0.00
PERSONAL CARE	\$0.00	0	\$0.00	0	0.0	\$0.00
AIDS WAIVER	\$0.00	0	\$0.00	0	0.0	\$0.00
PHYSICAL DISABLED WAIVER	\$0.00	0	\$0.00	0	0.0	\$0.00
INDEPENDENT LIVING WAIVER	\$0.00	0	\$0.00	0	0.0	\$0.00
FAMILY CARE GIVING WAIVER	\$0.00	0	\$0.00	0	0.0	\$0.00
BRAIN INJURY WAIVER	\$0.00	0	\$0.00	0	0.0	\$0.00
REHAB AND SPECIALTY SERVICES	\$9,740.76	585 *	\$16.65	855	1.5	\$11.39
AUDIOLOGY SERVICES	\$0.00	1	\$0.00	0	0.0	\$0.00
OPTOMETRIC SERVICES	\$97.89	1	\$97.89	5	5.0	\$19.58
DURABLE MEDICAL EQUIPMENT	\$9.604.05	7	\$1,372.01	186	26.6	\$51.63
AMBULANCE SERVICES	\$0.00	0	\$0.00	0	0.0	\$0.00
REHABILITATION CENTER	\$0.00	0	\$0.00	0	0.0	\$0.00
HOSPICE	\$0.00	0	\$0.00	0	0.0	\$0.00
NON-EMERGENCY TRANS	\$38.82	576	\$0.07	664	1.1	\$0.06
NON-PARTICIPATING PROV	\$0.00	0	\$0.00	0	0.0	\$0.00
COMPREHENSIVE DAY REHAB	\$0.00	0	\$0.00	0	0.0	\$0.00
DISEASE MANAGEMENT	\$0.00	0	\$0.00	0	0.0	\$0.00
BUY-IN PREMIUMS	\$0.00	0 **	\$0.00			
PART-A	\$0.00	0	\$0.00			
PART-B	\$0.00	0	\$0.00			
MENTAL HEALTH SERVICES	\$560,909.08	531 *	\$1,056.33	12,941	24.4	\$43.34
PRIVATE HOME ICF/ID	\$0.00	0	\$0.00	0	0.0	\$0.00
ID/DD WAIVER	\$17,046.11	9	\$1,894.01	685	76.1	\$24.88
PSYCH REHAB-PRIVATE	\$21,976.45	28	\$784.87	552	19.7	\$39.81
CSTAR - PRIVATE	\$2,690.37	6	\$448.40	104	17.3	\$25.87
TARGETED CASE MANAGEMENT	\$38,232.55	180	\$212.40	4,413	24.5	\$8.66
COMMUNITY SUPPORT WAIVER	\$31,716.17	11	\$2,883.29	5,442	494.7	\$5.83
CERT COMM BEHAV HLTH CLINC PRIVATE PSYCH CARE UNDER AGE 22	\$449,247.43 \$0.00	324	\$1,386.57 \$0.00	1,745 0	5.4 0.0	\$257.45 \$0.00
TRIVATE I STOTI CARE ONDER AGE 22	\$0.00	0	\$0.00	0	0.0	\$0.00
STATE INSTITUTIONS	\$16,113.60	67 *	\$240.50	1,865	27.8	\$8.64
ICF/INTELLECTUAL DISABILITIES	\$0.00	0	\$0.00	0	0.0	\$0.00
MENTAL HOSPITAL	\$0.00	0	\$0.00	0	0.0	\$0.00
PSYCH CARE UNDER AGE 22	\$0.00	0	\$0.00	0	0.0	\$0.00
PSYCH REHAB-PUBLIC	\$0.00	0	\$0.00	0	0.0	\$0.00
CSTAR - PUBLIC TARGETED CASE MANAGEMENT	\$0.00 \$16.113.60	0 67	\$0.00	0 1,865	0.0 27.8	\$0.00 \$8.64
FSD CASE MANAGEMENT	\$16,113.60 \$0.00	0	\$240.50 \$0.00	0	0.0	\$8.64
EPSDT SERVICES	\$244,884.19	526 *	\$465.56	30,169	57.4	\$8.12
EPSDT SCREENINGS	\$139,331.94	48	\$2,902.75	12,683	264.2	\$10.99
EPSDT REFERRAL SERVICES EPSDT TARGETED CASE MGMT	\$105,552.25 \$0.00	490 0	\$215.41 \$0.00	17,486 0	35.7 0.0	\$6.04 \$0.00
MANAGED CARE PREMIUMS	\$8,396,895.21	32,698 *	\$256.80			
		·	·			
TOTAL	\$11,314,400.05	32,835 *	\$344.58			

<sup>\*</sup> Unduplicated total.

\*\* Recipients are not added to the total.

#### **ELIGIBILITY CATEGORY: TICKET TO WORK - PREMIUM** NUMBER OF ELIGIBLES ENROLLED ON 04/30/22: 1,776

	EXPENDITURES	RECIPIENTS	COST PER RECIPIENT	UNITS OF SERVICE	UNITS PER RECIPIENT	COST PER SERVICE
NURSING FACILITIES	\$0.00	0 *	\$0.00	0	0.0	\$0.00
HOSPITALS	\$453,003.50	477 *	\$949.69	3,874	8.1	\$116.93
INPATIENT OUTPATIENT	\$99,152.94 \$353,850.56	22 470	\$4,506.95 \$752.87	139 3,735	6.3 8.0	\$713.33 \$94.74
COTTATIENT	\$333,630.30	470	\$732.87	3,733	8.0	<del>334.74</del>
DENTAL SERVICES	\$1,354.86	16 *	\$84.68	45	2.8	\$30.11
PHARMACY	\$438,488.07	498 *	\$880.50	3,784	7.6	\$115.88
PART D - COPAYS	\$2,409.88	335 *	\$7.19	1,947	5.8	\$1.24
PHYSICIAN RELATED	\$196,514.78	786 *	\$250.02	7,928	10.1	\$24.79
PHYSICIAN	\$767.20	13	\$59.02	29	2.2	\$26.46
CLINIC	\$130,043.31	631	\$206.09	7,122	11.3	\$18.26
FAMILY PLANNING	\$300.49	9	\$33.39	11	1.2	\$27.32
X-RAY AND LAB	\$13,139.78	80	\$164.25	199	2.5 5.0	\$66.03
NURSE PRACTITIONER PODIATRY	\$194.65 \$1,032.05	1 18	\$194.65 \$57.34	5 27	1.5	\$38.93 \$38.22
CRNA SERVICES	\$1,032.03	0	\$0.00	0	0.0	\$0.00
RURAL HEALTH CLINICS	\$16,036.67	113	\$141.92	148	1.3	\$108.36
CASE MANAGEMENT	\$0.00	0	\$0.00	0	0.0	\$0.00
FED QUALIFIED HEALTH CARE	\$32,564.98	105	\$310.14	301	2.9	\$108.19
PSYCHOLOGIST SERVICES	\$2,435.65	35	\$69.59	86	2.5	\$28.32
IN-HOME SERVICES	\$135,596.13	106 *	\$1,279.21	32,090	302.7	\$4.23
HOME HEALTH SERVICES	\$1,112.86	2	\$556.43	14	7.0	\$79.49
ADULT DAY HEALTH CARE	\$341.60	1	\$341.60	140	140.0	\$2.44
AGED AND DISABLED WAIVER	\$983.92	1	\$983.92	196	196.0	\$5.02
PERSONAL CARE	\$123,009.15	103	\$1,194.26	29,057	282.1	\$4.23
AIDS WAIVER PHYSICAL DISABLED WAIVER	\$0.00	0	\$0.00	0	0.0	\$0.00 \$0.00
INDEPENDENT LIVING WAIVER	\$0.00 \$10,148.60	12	\$0.00 \$845.72	2,683	0.0 223.6	\$3.78
FAMILY CARE GIVING WAIVER	\$0.00	0	\$0.00	2,083	0.0	\$0.00
BRAIN INJURY WAIVER	\$0.00	0	\$0.00	0	0.0	\$0.00
REHAB AND SPECIALTY SERVICES	¢00,002,50	2.451.*	¢20.00	20.177	0.2	Ć4 4E
AUDIOLOGY SERVICES	\$89,862.58 \$74.72	2,451 *	\$36.66 \$37.36	20,177	8.2 1.5	\$4.45 \$24.91
OPTOMETRIC SERVICES	\$2,876.46	40	\$71.91	93	2.3	\$30.93
DURABLE MEDICAL EQUIPMENT	\$18,577.04	122	\$152.27	13,962	114.4	\$1.33
AMBULANCE SERVICES	\$19,858.59	32	\$620.58	859	26.8	\$23.12
REHABILITATION CENTER	\$0.00	0	\$0.00	0	0.0	\$0.00
HOSPICE	\$4,852.12	1	\$4,852.12	31	31.0	\$156.52
NON-EMERGENCY TRANS	\$43,575.46	2,441	\$17.85	5,225	2.1	\$8.34 \$0.00
NON-PARTICIPATING PROV COMPREHENSIVE DAY REHAB	\$0.00 \$0.00	0	\$0.00 \$0.00	0	0.0	\$0.00
DISEASE MANAGEMENT	\$48.19	3	\$16.06	4	1.3	\$12.05
BUY-IN PREMIUMS	\$0.00	0 **	\$0.00			
PART-A	\$0.00	0	\$0.00			
PART-B	\$0.00	0	\$0.00			
MENTAL HEALTH SERVICES	\$1,759,232.30	535 *	\$3,288.28	71,566	133.8	\$24.58
PRIVATE HOME ICF/ID ID/DD WAIVER	\$0.00 \$1,365,778.81	0 224	\$0.00 \$6,097.23	0 41,207	0.0 184.0	\$0.00 \$33.14
PSYCH REHAB-PRIVATE	\$37,662.18	21	\$1,793.44	41,207	23.1	\$77.65
CSTAR - PRIVATE	\$328.62	2	\$164.31	18	9.0	\$18.26
TARGETED CASE MANAGEMENT	\$112,864.32	312	\$361.74	13,063	41.9	\$8.64
COMMUNITY SUPPORT WAIVER	\$109,924.99	63	\$1,744.84	16,262	258.1	\$6.76
CERT COMM BEHAV HITH CLINC	\$132,673.38	145	\$914.99	531	3.7	\$249.86
PRIVATE PSYCH CARE UNDER AGE 22	\$0.00	0	\$0.00	0	0.0	\$0.00
STATE INSTITUTIONS	\$18,455.04	66 *	\$279.62	2,136	32.4	\$8.64
ICF/INTELLECTUAL DISABILITIES	\$0.00	0	\$0.00	0	0.0	\$0.00
MENTAL HOSPITAL	\$0.00	0	\$0.00	0	0.0	\$0.00
PSYCH CARE UNDER AGE 22 PSYCH REHAB-PUBLIC	\$0.00 \$0.00	0	\$0.00 \$0.00	0	0.0	\$0.00 \$0.00
CSTAR - PUBLIC	\$0.00	0	\$0.00	0	0.0	\$0.00
TARGETED CASE MANAGEMENT	\$18,455.04	66	\$279.62	2,136	32.4	\$8.64
FSD CASE MANAGEMENT	\$0.00	0	\$0.00	0	0.0	\$0.00
EPSDT SERVICES	\$778.07	4 *	\$194.52	14	3.5	\$55.58
EPSDT SCREENINGS	\$0.00	0	\$0.00	0	0.0	\$0.00
EPSDT REFERRAL SERVICES	\$778.07	4	\$194.52	14	3.5	\$55.58
EPSDT TARGETED CASE MGMT	\$0.00	0	\$0.00	0	0.0	\$0.00
MANAGED CARE PREMIUMS	\$0.00	0 *	\$0.00			
TOTAL	\$3,095,695.21	2,519 *	\$1,228.94			
<u>,                                      </u>		,				

<sup>\*</sup> Unduplicated total.

\*\* Recipients are not added to the total.

#### **ELIGIBILITY CATEGORY: TICKET TO WORK - NON-PREMIUM** NUMBER OF ELIGIBLES ENROLLED ON 04/30/22: 379

	EXPENDITURES	RECIPIENTS	COST PER RECIPIENT	UNITS OF SERVICE	UNITS PER RECIPIENT	COST PER SERVICE
NURSING FACILITIES	\$0.00	0 *	\$0.00	0	0.0	\$0.00
HOSPITALS	\$68,179.11	102 *	\$668.42	561	5.5	\$121.53
INPATIENT	\$10,908.03	3	\$3,636.01	9	3.0	\$1,212.00
OUTPATIENT	\$57,271.08	101	\$567.04	552	5.5	\$103.75
	4		4			*
DENTAL SERVICES	\$1,450.80	10 *	\$145.08	32	3.2	\$45.34
PHARMACY	\$69,123.53	130 *	\$531.72	647	5.0	\$106.84
PART D - COPAYS	\$214.46	65 *	\$3.30	369	5.7	\$0.58
PHYSICIAN RELATED	\$45,174.34	167 *	\$270.51	2,075	12.4	\$21.77
PHYSICIAN	\$270.27	3	\$90.09 \$260.44	4 000	1.3	\$67.57 \$18.54
CLINIC FAMILY PLANNING	\$34,637.98 \$130.88	133	\$43.63	<u>1,868</u> 3	14.1 1.0	\$18.54
X-RAY AND LAB	\$702.12	11	\$63.83	62	5.6	\$11.32
NURSE PRACTITIONER	\$22.74	1	\$22.74	1	1.0	\$22.74
PODIATRY	\$763.67	14	\$54.55	23	1.6	\$33.20
CRNA SERVICES	\$0.00	0	\$0.00	0	0.0	\$0.00
RURAL HEALTH CLINICS	\$2,986.76	24	\$124.45	31	1.3	\$96.35
CASE MANAGEMENT	\$0.00	0	\$0.00	0	0.0	\$0.00
FED QUALIFIED HEALTH CARE	\$5,336.01	23	\$232.00	69	3.0	\$77.33
PSYCHOLOGIST SERVICES	\$323.91	6	\$53.99	14	2.3	\$23.14
IN-HOME SERVICES	\$27,362.31	31 *	\$882.66	6,132	197.8	\$4.46
HOME HEALTH SERVICES	\$238.47	1	\$238.47	3	3.0	\$79.49
ADULT DAY HEALTH CARE	\$0.00	0	\$0.00	0	0.0	\$0.00
AGED AND DISABLED WAIVER	\$0.00	0	\$0.00	0	0.0	\$0.00
PERSONAL CARE	\$27,123.84	30	\$904.13	6,129	204.3	\$4.43
AIDS WAIVER	\$0.00	0	\$0.00	0	0.0	\$0.00
PHYSICAL DISABLED WAIVER	\$0.00	0	\$0.00	0	0.0	\$0.00
INDEPENDENT LIVING WAIVER	\$0.00	0	\$0.00	0	0.0	\$0.00
FAMILY CARE GIVING WAIVER	\$0.00	0	\$0.00	0	0.0	\$0.00
BRAIN INJURY WAIVER	\$0.00	0	\$0.00	0	0.0	\$0.00
REHAB AND SPECIALTY SERVICES	\$7,015.46	48 *	\$146.16	3,345	69.7	\$2.10
AUDIOLOGY SERVICES	\$0.00	0	\$0.00	0	0.0	\$0.00
OPTOMETRIC SERVICES	\$906.40	11	\$82.40	28	2.6	\$32.37
DURABLE MEDICAL EQUIPMENT	\$4,168.57	31	\$134.47	3,192	103.0	\$1.31
AMBULANCE SERVICES	\$1,910.49	6	\$318.42	123	20.5	\$15.53
REHABILITATION CENTER	\$0.00	0	\$0.00	0	0.0	\$0.00
HOSPICE NON-EMERGENCY TRANS	\$0.00 \$0.00	0	\$0.00 \$0.00	0	0.0	\$0.00 \$0.00
NON-PARTICIPATING PROV	\$0.00	0	\$0.00	0	0.0	\$0.00
COMPREHENSIVE DAY REHAB	\$0.00	0	\$0.00	0	0.0	\$0.00
DISEASE MANAGEMENT	\$30.00	1	\$30.00	2	2.0	\$15.00
BUY-IN PREMIUMS	\$0.00	0 **	\$0.00			
PART-A	\$0.00	0	\$0.00			
PART-B	\$0.00	0	\$0.00			
MENTAL HEALTH SERVICES	\$634,623.60	163 *	\$3,893.40	23,954	147.0	\$26.49
PRIVATE HOME ICF/ID	\$0.00	0	\$0.00	0	0.0	\$0.00
ID/DD WAIVER	\$503,691.57	85	\$5,925.78	12,150		\$41.46
PSYCH REHAB-PRIVATE	\$5,324.40	7	\$760.63	270	38.6	\$19.72
CSTAR - PRIVATE TARGETED CASE MANAGEMENT	\$6,465.64 \$46,509.12	3 101	\$2,155.21 \$460.49	<u>370</u> 5,383	123.3 53.3	\$17.47 \$8.64
COMMUNITY SUPPORT WAIVER	\$46,509.12	101	\$3,077.59	5,563	561.2	\$5.48
CERT COMM BEHAV HLTH CLINC	\$41,856.94	31	\$1,350.22	169	5.5	\$247.67
PRIVATE PSYCH CARE UNDER AGE 22	\$0.00	0	\$0.00	0	0.0	\$0.00
CTATE INICITE LITIONS	67.0F0.00	20 4	40-4-5-	2.=	24	40.00
STATE INSTITUTIONS  ICE/INTELLECTUAL DISABILITIES	\$7,058.88	26 *	\$271.50	817	31.4	\$8.64
ICF/INTELLECTUAL DISABILITIES  MENTAL HOSPITAL	\$0.00 \$0.00	0	\$0.00 \$0.00	0	0.0	\$0.00 \$0.00
PSYCH CARE UNDER AGE 22	\$0.00 \$0.00	0	\$0.00	0	0.0	\$0.00
PSYCH REHAB-PUBLIC	\$0.00	0	\$0.00	0	0.0	\$0.00
CSTAR - PUBLIC	\$0.00	0	\$0.00	0	0.0	\$0.00
TARGETED CASE MANAGEMENT	\$7,058.88	26	\$271.50	817	31.4	\$8.64
FSD CASE MANAGEMENT	\$0.00	0	\$0.00	0	0.0	\$0.00
EPSDT SERVICES	\$33.60	1 *	\$33.60	1	1.0	\$33.60
EPSDT SCREENINGS	\$0.00	0	\$0.00	0	0.0	\$0.00
EPSDT REFERRAL SERVICES	\$33.60	1	\$33.60	1	1.0	\$33.60
EPSDT TARGETED CASE MGMT	\$0.00	0	\$0.00	0	0.0	\$0.00
MANAGED CARE PREMIUMS	\$0.00	0 *	\$0.00			
TOTAL	\$860,236.09	317 *	\$2,713.68			

<sup>\*</sup> Unduplicated total.

\*\* Recipients are not added to the total.

### ELIGIBILITY CATEGORY: WOMEN WITH BREAST OR CERVICAL CANCER (BCCT) NUMBER OF ELIGIBLES ENROLLED ON 04/30/22: 2,314

	EXPENDITURES	RECIPIENTS	COST PER RECIPIENT	UNITS OF SERVICE	UNITS PER RECIPIENT	COST PER SERVICE
NURSING FACILITIES	\$0.00	0 *	\$0.00	0	0.0	\$0.00
	·					•
HOSPITALS INPATIENT	\$930,733.89	705 * 29	\$1,320.19 \$7,325.78	9,483 305	13.5 10.5	\$98.15 \$696.55
OUTPATIENT	\$212,447.56 \$718,286.33	701	\$1,024.66	9,178	13.1	\$78.26
	ψ10,200.03			3,170	10.1	•
DENTAL SERVICES	\$982.91	13 *	\$75.61	27	2.1	\$36.40
PHARMACY	\$1,103,252.79	1,058 *	\$1,042.77	5,552	5.3	\$198.71
PART D - COPAYS	\$316.37	87 *	\$3.64	519	6.0	\$0.61
DUVCICIAN DELATED	Ć252.405.44	1.000 *	¢240.04	11.011	10.0	¢24.00
PHYSICIAN RELATED PHYSICIAN	\$352,185.44 \$729.52	1,009 * 8	\$349.04 \$91.19	11,011 18	10.9 2.3	\$31.98 \$40.53
CLINIC	\$234,160.62	849	\$275.81	9,675	11.4	\$24.20
FAMILY PLANNING	\$183.86	5	\$36.77	7	1.4	\$26.27
X-RAY AND LAB	\$52,525.94	183	\$287.03	713	3.9	\$73.67
NURSE PRACTITIONER	\$0.00	0	\$0.00	0	0.0	\$0.00
PODIATRY	\$1,195.35	15	\$79.69	23	1.5	\$51.97
CRNA SERVICES RURAL HEALTH CLINICS	\$0.00 \$14,927.44	0 100	\$0.00 \$149.27	0 116	0.0 1.2	\$0.00 \$128.68
CASE MANAGEMENT	\$14,927.44	0	\$149.27	0	0.0	\$128.08
FED QUALIFIED HEALTH CARE	\$46,724.66	154	\$303.41	421	2.7	\$110.98
PSYCHOLOGIST SERVICES	\$1,738.05	11	\$158.00	38	3.5	\$45.74
IN-HOME SERVICES	\$199,942.46	156 *	\$1,281.68	47,851	306.7	\$4.18
HOME HEALTH SERVICES	\$1,969.03	3	\$656.34	65	21.7	\$30.29
ADULT DAY HEALTH CARE	\$2,811.20	1	\$2,811.20	560	560.0	\$5.02
AGED AND DISABLED WAIVER	\$5,438.79	8	\$679.85	1,007	125.9	\$5.40
PERSONAL CARE AIDS WAIVER	\$189,275.70	149 0	\$1,270.31	46,097 0	309.4	\$4.11
PHYSICAL DISABLED WAIVER	\$0.00 \$0.00	0	\$0.00 \$0.00	0	0.0	\$0.00 \$0.00
INDEPENDENT LIVING WAIVER	\$447.74	1	\$447.74	122	122.0	\$3.67
FAMILY CARE GIVING WAIVER	\$0.00	0	\$0.00	0	0.0	\$0.00
BRAIN INJURY WAIVER	\$0.00	0	\$0.00	0	0.0	\$0.00
REHAB AND SPECIALTY SERVICES	\$46,171.03	2,317 *	\$19.93	7,693	3.3	\$6.00
AUDIOLOGY SERVICES	\$41.20	2	\$20.60	2	1.0	\$20.60
OPTOMETRIC SERVICES	\$3,335.54	44	\$75.81	125	2.8	\$26.68
DURABLE MEDICAL EQUIPMENT	\$14,757.75	78	\$189.20	2,594	33.3	\$5.69
AMBULANCE SERVICES REHABILITATION CENTER	\$4,871.82	30	\$162.39	153 0	5.1	\$31.84
HOSPICE	\$0.00 \$21,162.69	6	\$0.00 \$3,527.12	117	0.0 19.5	\$0.00 \$180.88
NON-EMERGENCY TRANS	\$1,808.18	2,315	\$0.78	4,690	2.0	\$0.39
NON-PARTICIPATING PROV	\$0.00	0	\$0.00	0	0.0	\$0.00
COMPREHENSIVE DAY REHAB	\$0.00	0	\$0.00	0	0.0	\$0.00
DISEASE MANAGEMENT	\$193.85	3	\$64.62	12	4.0	\$16.15
BUY-IN PREMIUMS	\$0.00	0 **	\$0.00			
PART-A	\$0.00	0	\$0.00			
PART-B	\$0.00	0	\$0.00			
MENTAL HEALTH SERVICES	\$28,968.95	44 *	\$658.39	189	4.3	\$153.27
PRIVATE HOME ICF/ID	\$0.00	0	\$0.00	0	0.0	\$0.00
ID/DD WAIVER PSYCH REHAB-PRIVATE	\$0.00 \$1,346.32	5	\$0.00 \$269.26	40	0.0 8.0	\$0.00 \$33.66
CSTAR - PRIVATE	\$1,142.85	4	\$285.71	44	11.0	\$25.97
TARGETED CASE MANAGEMENT	\$0.00	0	\$0.00	0	0.0	\$0.00
COMMUNITY SUPPORT WAIVER	\$0.00	0	\$0.00	0	0.0	\$0.00
CERT COMM BEHAV HLTH CLINC	\$26,479.78	36	\$735.55	105	2.9	\$252.19
PRIVATE PSYCH CARE UNDER AGE 22	\$0.00	0	\$0.00	0	0.0	\$0.00
STATE INSTITUTIONS	\$0.00	0 *	\$0.00	0	0.0	\$0.00
ICF/INTELLECTUAL DISABILITIES	\$0.00	0	\$0.00	0	0.0	\$0.00
MENTAL HOSPITAL	\$0.00	0	\$0.00	0	0.0	\$0.00
PSYCH CARE UNDER AGE 22	\$0.00	0	\$0.00	0	0.0	\$0.00
PSYCH REHAB-PUBLIC CSTAR - PUBLIC	\$0.00 \$0.00	0	\$0.00 \$0.00	0	0.0	\$0.00 \$0.00
TARGETED CASE MANAGEMENT	\$0.00	0	\$0.00	0	0.0	\$0.00
FSD CASE MANAGEMENT	\$0.00	0	\$0.00	0	0.0	\$0.00
EPSDT SERVICES	\$5,594.13	17 *	\$329.07	77	4.5	\$72.65
EPSDT SCREENINGS	\$0.00	0	\$0.00	0	0.0	\$0.00
EPSDT REFERRAL SERVICES	\$5,594.13	17	\$329.07	77	4.5	\$72.65
EPSDT TARGETED CASE MGMT	\$0.00	0	\$0.00	0	0.0	\$0.00
MANAGED CARE PREMIUMS	\$0.00	0 *	\$0.00			

<sup>\*</sup> Unduplicated total.

<sup>\*\*</sup> Recipients are not added to the total.

### ELIGIBILITY CATEGORY: PRESUMPTIVE ELIGIBILITY FOR KIDS NUMBER OF ELIGIBLES ENROLLED ON 04/30/22: 329

	EVDENDITUDES	PECIDIENTS	COST PER	UNITS OF SERVICE	UNITS PER RECIPIENT	COST PER SERVICE
NURSING FACILITIES	\$0.00	RECIPIENTS  0 *	\$0.00	SERVICE 0	0.0	\$0.00
	·		,			·
HOSPITALS	\$162,989.12	41 *	\$3,975.34	425	10.4	\$383.50
INPATIENT OUTPATIENT	\$138,891.76 \$24,097.36	9 35	\$15,432.42 \$688.50	129 296	14.3 8.5	\$1,076.68 \$81.41
GOTTATIENT	\$24,037.30	33	\$000.50	250	6.5	<del>701.41</del>
DENTAL SERVICES	\$1,104.45	4 *	\$276.11	35	8.8	\$31.56
PHARMACY	\$9,403.32	45 *	\$208.96	89	2.0	\$105.66
PART D - COPAYS	\$0.00	0 *	\$0.00	0	0.0	\$0.00
PART D - COPATS	\$0.00	0 1	\$0.00	U	0.0	\$0.00
PHYSICIAN RELATED	\$83,843.14	105 *	\$798.51	1,431	13.6	\$58.59
PHYSICIAN	\$23.21	1	\$23.21	1 700	1.0	\$23.21
CLINIC FAMILY PLANNING	\$34,364.16 \$17.25	40	\$859.10 \$17.25	700	17.5 1.0	\$49.09 \$17.25
X-RAY AND LAB	\$415.47	12	\$34.62	39	3.3	\$10.65
NURSE PRACTITIONER	\$0.00	0	\$0.00	0	0.0	\$0.00
PODIATRY	\$187.82	1	\$187.82	2	2.0	\$93.91
CRNA SERVICES	\$0.00	0	\$0.00	0	0.0	\$0.00
RURAL HEALTH CLINICS CASE MANAGEMENT	\$1,355.60 \$0.00	6	\$225.93 \$0.00	7	1.2 0.0	\$193.66 \$0.00
FED QUALIFIED HEALTH CARE	\$47,160.06	52	\$906.92	656	12.6	\$0.00
PSYCHOLOGIST SERVICES	\$319.57	3	\$106.52	25	8.3	\$12.78
IN-HOME SERVICES	\$0.00	0 *	\$0.00	0	0.0	\$0.00
HOME HEALTH SERVICES	\$0.00	0	\$0.00	0	0.0	\$0.00
ADULT DAY HEALTH CARE	\$0.00	0	\$0.00	0	0.0	\$0.00
AGED AND DISABLED WAIVER	\$0.00	0	\$0.00	0	0.0	\$0.00
PERSONAL CARE	\$0.00	0	\$0.00	0	0.0	\$0.00
AIDS WAIVER PHYSICAL DISABLED WAIVER	\$0.00	0	\$0.00	0	0.0	\$0.00
INDEPENDENT LIVING WAIVER	\$0.00 \$0.00	0	\$0.00 \$0.00	0	0.0	\$0.00 \$0.00
FAMILY CARE GIVING WAIVER	\$0.00	0	\$0.00	0	0.0	\$0.00
BRAIN INJURY WAIVER	\$0.00	0	\$0.00	0	0.0	\$0.00
REHAB AND SPECIALTY SERVICES	\$5,556.19	321 *	\$17.31	1,258	3.9	\$4.42
AUDIOLOGY SERVICES	\$0.00	0	\$0.00	0	0.0	\$0.00
OPTOMETRIC SERVICES	\$0.00	0	\$0.00	0	0.0	\$0.00
DURABLE MEDICAL EQUIPMENT	\$143.54	2	\$71.77	4	2.0	\$35.89
AMBULANCE SERVICES	\$5,126.09	7	\$732.30	211	30.1	\$24.29
REHABILITATION CENTER HOSPICE	\$0.00 \$0.00	0	\$0.00 \$0.00	0	0.0	\$0.00 \$0.00
NON-EMERGENCY TRANS	\$286.56	319	\$0.90	1,043	3.3	\$0.27
NON-PARTICIPATING PROV	\$0.00	0	\$0.00	0	0.0	\$0.00
COMPREHENSIVE DAY REHAB	\$0.00	0	\$0.00	0	0.0	\$0.00
DISEASE MANAGEMENT	\$0.00	0	\$0.00	0	0.0	\$0.00
BUY-IN PREMIUMS	\$0.00	0 **	\$0.00			
PART-A	\$0.00	0	\$0.00			
PART-B	\$0.00	0	\$0.00			
MENTAL HEALTH SERVICES	\$7,360.09	18 *	\$408.89	246	13.7	\$29.92
PRIVATE HOME ICF/ID	\$0.00	0	\$0.00	0	0.0	\$0.00
ID/DD WAIVER PSYCH REHAB-PRIVATE	\$0.00 \$0.00	0	\$0.00 \$0.00	0	0.0	\$0.00 \$0.00
CSTAR - PRIVATE	\$1,205.56	1	\$1,205.56	120	120.0	\$10.05
TARGETED CASE MANAGEMENT	\$915.84	2	\$457.92	106	53.0	\$8.64
COMMUNITY SUPPORT WAIVER	\$0.00	0	\$0.00	0	0.0	\$0.00
CERT COMM BEHAV HLTH CLINC	\$5,238.69	15	\$349.25	20	1.3	\$261.93
PRIVATE PSYCH CARE UNDER AGE 22	\$0.00	0	\$0.00	0	0.0	\$0.00
STATE INSTITUTIONS	\$0.00	0 *	\$0.00	0	0.0	\$0.00
ICF/INTELLECTUAL DISABILITIES	\$0.00	0	\$0.00	0	0.0	\$0.00
MENTAL HOSPITAL	\$0.00 \$0.00	0	\$0.00 \$0.00	0	0.0	\$0.00
PSYCH CARE UNDER AGE 22 PSYCH REHAB-PUBLIC	\$0.00	0	\$0.00	0	0.0	\$0.00 \$0.00
CSTAR - PUBLIC	\$0.00	0	\$0.00	0	0.0	\$0.00
TARGETED CASE MANAGEMENT	\$0.00	0	\$0.00 \$0.00	0	0.0	\$0.00
FSD CASE MANAGEMENT	\$0.00		\$0.00	U	0.0	\$0.00
EPSDT SERVICES	\$19,421.31	97 *	\$200.22	221	2.3	\$87.88
EPSDT SCREENINGS EPSDT REFERRAL SERVICES	\$3,802.10 \$15,619.21	25 81	\$152.08 \$192.83	20 201	0.8 2.5	\$190.11 \$77.71
EPSDT TARGETED CASE MGMT	\$15,619.21	0	\$192.83	0	0.0	\$0.00
MANAGED CARE PREMIUMS	\$0.00	0 *	\$0.00			
	·		,			
TOTAL	\$289,677.62	389 *	\$744.67			

<sup>\*</sup> Unduplicated total.

<sup>\*\*</sup> Recipients are not added to the total.

### ELIGIBILITY CATEGORY: INDEPENDENT FOSTER CARE CHILDREN AGE 18-26 NUMBER OF ELIGIBLES ENROLLED ON 04/30/22: 2,911

NUMBER   SOLD   C   SOLD   C   NUMBER   SOLD		EXPENDITURES	RECIPIENTS	COST PER RECIPIENT	UNITS OF SERVICE	UNITS PER RECIPIENT	COST PER SERVICE
HOSPITALS	NURSING FACILITIES						\$0.00
INDEPTIENT   \$141,19.79		\$0.00		\$0.00	Ü		•
### OUTPITIENT   \$125.981.34   242   \$520.58   1.682   6.5   ####################################				: ·	•		\$155.52
PRINTAL SERVICES							\$901.40 \$80.60
PRARMACY	OUTAILM	\$123,361.34	242	Ş320.38	1,303	0.5	\$80.00
PART D - COPANS  \$34.42  20 * \$1.72  110  \$5.5  PRYSICAN RELATED  \$58.214.66  40.77  \$216.57  \$1.10	DENTAL SERVICES	\$1,794.82	11 *	\$163.17	44	4.0	\$40.79
###SCIAN RELATED  \$88,214.46  407 * \$216.74  4,182  10.3  PHYSICIAN RELATED  \$88,214.46  407 * \$216.74  4,182  10.3  PHYSICIAN RELATED  \$88,214.46  \$1,102  \$1,106.31	PHARMACY	\$341,017.86	543 *	\$628.03	1,716	3.2	\$198.73
###SCIAN RELATED  \$88,214.46  407 * \$216.74  4,182  10.3  PHYSICIAN RELATED  \$88,214.46  407 * \$216.74  4,182  10.3  PHYSICIAN RELATED  \$88,214.46  \$1,102  \$1,106.31	PART D - COPAYS	\$34.42	20 *	\$1.72	110	5.5	\$0.33
### PHYSICIAN    \$382.61   2   \$196.31   5   2.5							
CLINIC 542/886.48 759 \$156.57 3.609 13.9 54AMIT PLANNING 54.52/3.48 59 576.75 3.4 0.9 5 4AMIT PLANNING 54.52/3.48 59.00 0.0 0.0 0.0 0.0 0.0 0.0 0.0 0.0 0.0		- '		'	4,182		\$21.09
FAMILY PLANNING					3 609		\$78.5. \$11.9
R. PAR AND LAB				·			\$83.7
PODULTRY							\$30.3
CRMA SERVICES	NURSE PRACTITIONER	\$0.00	0	\$0.00	0	0.0	\$0.00
RINGH HEALTH CLINICS   \$8,277.97		•					\$78.0
CASE MANAGEMENT   So.00   0   So.00   0   0.0							\$0.00
FED QUALIFIED HEARTH CARE   \$22,79,77							\$133.52
PSYCHOLOGIST SERVICES		•			-		\$0.00 \$114.7
HOME HEALTH SERVICES	-3-						\$55.20
HOME HEALTH SERVICES	IN-HOME SERVICES	\$2,020,20	2 *	¢076.42	725	241.7	\$4.04
ADULT DAY HEALTH CARE							\$4.0 <sup>2</sup> \$0.00
AGED AND DISABLED WAIVER  PERSONAL CARE PERSONAL CARE S2,929,292 3 \$3576.43 725 241,7  AIDS WAIVER \$0.00 0 \$50.00 0 0.00  PHYSICAL DISABLED WAIVER \$0.00 0 0 \$50.00 0 0.00  INDEPENDENT LUNING WAIVER \$0.00 0 0 \$50.00 0 0.00  INDEPENDENT LUNING WAIVER \$0.00 0 0 \$50.00 0 0.00  PARMITY CARE GIVING WAIVER \$0.00 0 0 \$50.00 0 0.00  BRABAN INJURY WAIVER \$0.00 0 0 \$50.00 0 0.00  BRABAN INJURY WAIVER \$0.00 0 0 \$50.00 0 0.00  BRABAN INJURY WAIVER \$0.00 0 0 \$50.00 0 0.00  BRABAN INJURY WAIVER \$0.00 0 0 \$50.00 0 0.00  BRABAN INJURY WAIVER \$0.00 0 0 \$50.00 0 0 0.00  BRABAN INJURY WAIVER \$0.00 0 0 0 0 0.00  BRABAN INJURY WAIVER \$0.00 0 0 0 0 0 0.00  BRABAN INJURY WAIVER \$0.00 0 0 0 0 0 0.00  BRABAN INJURY WAI		•					\$0.00
AIDS WANTER PHYSICAL IOSABLED WANTER SO.00 O NINDEPENDENT LIVINIS WANTER SO.00 O O SO.00 O O OFFOMETRIC SERVICES SO.00 O O OFFOMETRIC SERVICES SO.00 O O OFFOMETRIC SERVICES SI.542.79 I SO.00 O O OFFOMETRIC SERVICES SI.542.79 I SO.00 O O O O O O O O O O O O O O O O O O							\$0.00
PHYSICAL DISABLED WAIVER	PERSONAL CARE		3		725		\$4.04
INDEPENDENT LIVINO MAINTER						0.0	\$0.00
FAMILY CARE GIVING WAINER		•					\$0.00
REHAB AND SPECIALTY SERVICES  \$24,580.29  \$1,593*  \$1,593*  \$1,593*  \$2,878  \$1,8  AUDIOLOGY SERVICES  \$0,00  OPTOMETRIC SERVICES  \$1,547.79  \$16  \$596,42  \$55  \$3.4  DURABLE MEDICAL GUIPMENT  \$10,272.18  \$11  \$274,66  \$224  20.4  AMBULANCE SERVICES  \$11,728.38  \$27  \$3434.75  \$355  \$13.2  REHABULTATION CENTER  \$0,000  0  0  0  0  0  0  0  0  0  0  0		•					\$0.00
AUDICLOGY SERVICES		·					\$0.00 \$0.00
AUDICLOGY SERVICES	DELIAD AND CRECIALTY CERVICES	¢24 500 20	4.502.*	Ć15.42	2.070	1.0	60.5
OPTOMETRIC SERVICES							\$8.54 \$0.00
DURABLE MEDICAL EQUIPMENT   \$10,721.28   11   \$974.66   224   20.4		•					\$28.05
AMBULANCE SERVICES         \$11,738.38         27         \$434.75         355         13.2           REHABILITATION CENTER         \$0.00         0         \$0.00         0         0.0           HOSPICE         \$0.00         0         \$0.00         0         0.0           NON-EMERGENCY TRANS         \$477.84         1,554         \$0.31         2,242         1,4           NON-PARTICIPATING PROV         \$0.00         0         \$0.00         0         0.0           COMPREHENSIVE DAY REHAB         \$0.00         0         \$0.00         0         0.0           DISEASE MANAGEMENT         \$100.00         1         \$100.00         2         2.0           BUY-IN PREMIUMS         \$0.00         0         \$0.00         0         0.0         2           PART-B         \$0.00         0         \$0.00         0         \$0.00         0         9.0           PART-B         \$0.00         0         \$0.00         0         \$0.00         17.47         9.0         17.47         9.0         17.47         9.0         9.0         17.47         9.0         9.0         0         0.0         0.0         0.0         0.0         0.0         0.0         0.0							\$47.86
HOSPICE		• •					\$33.07
NON-EMERGENCY TRANS	REHABILITATION CENTER	\$0.00	0	\$0.00	0	0.0	\$0.00
NON-PARTICIPATING PROV		•			-		\$0.00
COMPREHENSIVE DAY REHAB   \$0.00   0   \$0.00   0   0   0   0   0   0   0   0   0							\$0.23
DISEASE MANAGEMENT   \$100.00   1   \$100.00   2   2.0							\$0.00 \$0.00
PART-A		•					\$50.00
PART-A		40.00	- data	40.00			
PART-B		•					
PRIVATE HOME ICF/ID   \$0.00   0   \$0.00   0   0.00							
PRIVATE HOME ICF/ID	MENTAL HEALTH SERVICES	\$1.701.473.90	240 *	\$7.089.47	41.929	174.7	\$40.58
ID/DD WAIVER							\$0.00
CSTAR - PRIVATE         \$7,627.62         11         \$693.42         450         40.9           TARGETED CASE MANAGEMENT         \$54,207.36         116         \$467.30         6,274         54.1           COMMUNITY SUPPORT WAIVER         \$6,995.04         6         \$1,165.84         1,376         229.3           CERT COMM BEHAV HLTH CLINC         \$110,033.51         100         \$1,100.34         430         4.3           PRIVATE PSYCH CARE UNDER AGE 22         \$0.00         0         \$0.00         0         0.0           STATE INSTITUTIONS         \$9,564.48         21 *         \$455.45         1,107         52.7           ICF/INTELLECTUAL DISABILITIES         \$0.00         0         \$0.00         0         0.0           MENTAL HOSPITAL         \$0.00         0         \$0.00         0         0.0           PSYCH CARE UNDER AGE 22         \$0.00         0         \$0.00         0         0.0           PSYCH CARE UNDER AGE 22         \$0.00         0         \$0.00         0         0.0           PSYCH REHAB-PUBLIC         \$0.00         0         \$0.00         0         0.0           CSTAR - PUBLIC         \$0.00         0         \$0.00         0         0.0	ID/DD WAIVER	\$1,503,420.04	122	\$12,323.12	32,783	268.7	\$45.86
TARGETED CASE MANAGEMENT         \$54,207.36         116         \$467.30         6,274         54.1           COMMUNITY SUPPORT WAIVER         \$6,995.04         6         \$1,165.84         1,376         229.3           CERT COMM BEHAV HLTH CLINC         \$110,033.51         100         \$1,100.34         430         4.3           PRIVATE PSYCH CARE UNDER AGE 22         \$0.00         0         \$0.00         0         0.0           STATE INSTITUTIONS         \$9,564.48         21 *         \$455.45         1,107         \$2.7           ICF/INTELLECTUAL DISABILITIES         \$0.00         0         \$0.00         0         0.0           MENTAL HOSPITAL         \$0.00         0         \$0.00         0         0.0           PSYCH CARE UNDER AGE 22         \$0.00         0         \$0.00         0         0.0           PSYCH REHAB-PUBLIC         \$0.00         0         \$0.00         0         0.0           CSTAR - PUBLIC         \$0.00         0         \$0.00         0         0.0           TARGETED CASE MANAGEMENT         \$9,564.48         21         \$455.45         1,107         \$2.7           FSD CASE MANAGEMENT         \$0.00         0         \$0.00         0         0.0     <		• •					\$31.15
COMMUNITY SUPPORT WAIVER \$6,995.04 CERT COMM BEHAV HITH CLINC \$110,033.51 100 \$1,100.34 430 4.3 PRIVATE PSYCH CARE UNDER AGE 22 \$0.00 0 \$0.00  STATE INSTITUTIONS \$9,564.48 21 * \$455.45 1,107 52.7 ICF/INTELLECTUAL DISABILITIES \$0.00 0 MENTAL HOSPITAL \$0.00 0 PSYCH CARE UNDER AGE 22 \$0.00 0 0 0 0 0 0 0 0 0 0 0 0 0 0 0 0 0				•			\$16.95
CERT COMM BEHAV HITH CLINC   \$110,033.51   100   \$1,100.34   430   4.3				·			\$8.64
PRIVATE PSYCH CARE UNDER AGE 22   \$0.00   0   \$0.00		• •					\$5.08 \$255.89
CF/INTELLECTUAL DISABILITIES   \$0.00   0   \$0.00   0   0.00							\$0.00
CF/INTELLECTUAL DISABILITIES   \$0.00   0   \$0.00   0   0.00		40.554.40	24 4	A 4 5 5 4 5	1.107		40.0
MENTAL HOSPITAL         \$0.00         0         \$0.00         0         0.0           PSYCH CARE UNDER AGE 22         \$0.00         0         \$0.00         0         0.0           PSYCH REHAB-PUBLIC         \$0.00         0         \$0.00         0         0.0           CSTAR - PUBLIC         \$0.00         0         \$0.00         0         0.0           TARGETED CASE MANAGEMENT         \$9,564.48         21         \$455.45         1,107         52.7           FSD CASE MANAGEMENT         \$0.00         0         \$0.00         0         0         0           EPSDT SERVICES         \$8,370.55         27 *         \$310.02         2,214         82.0           EPSDT REFERRAL SERVICES         \$8,370.55         27         \$310.02         2,214         82.0           EPSDT TARGETED CASE MGMT         \$0.00         0         \$0.00         0         0							\$8.64 \$0.00
PSYCH CARE UNDER AGE 22   \$0.00   0   \$0.00   0   0.00							\$0.00
PSYCH REHAB-PUBLIC         \$0.00         0         \$0.00         0         0.00           CSTAR - PUBLIC         \$0.00         0         \$0.00         0         0.00           TARGETED CASE MANAGEMENT         \$9,564.48         21         \$455.45         1,107         52.7           FSD CASE MANAGEMENT         \$0.00         0         \$0.00         0         0.00           EPSDT SERVICES         \$8,370.55         27 *         \$310.02         2,214         82.0           EPSDT SCREENINGS         \$0.00         0         \$0.00         0         0.0           EPSDT REFERRAL SERVICES         \$8,370.55         27         \$310.02         2,214         82.0           EPSDT TARGETED CASE MGMT         \$0.00         0         \$0.00         0         0.0							\$0.00
CSTAR - PUBLIC         \$0.00         \$0.00         \$0.00           TARGETED CASE MANAGEMENT         \$9,564.48         21         \$455.45         1,107         52.7           FSD CASE MANAGEMENT         \$0.00         0         \$0.00         0         0         0           EPSDT SERVICES         \$8,370.55         27 *         \$310.02         2,214         82.0           EPSDT SCREENINGS         \$0.00         0         \$0.00         0         0.0           EPSDT REFERRAL SERVICES         \$8,370.55         27         \$310.02         2,214         82.0           EPSDT TARGETED CASE MGMT         \$0.00         0         \$0.00         0         0.0							\$0.00
FSD CASE MANAGEMENT         \$0.00         0         \$0.00         0         0.00           EPSDT SERVICES         \$8,370.55         27 *         \$310.02         2,214         82.0           EPSDT SCREENINGS         \$0.00         0         \$0.00         0         0.0           EPSDT REFERRAL SERVICES         \$8,370.55         27         \$310.02         2,214         82.0           EPSDT TARGETED CASE MGMT         \$0.00         0         \$0.00         0         0.0		\$0.00		\$0.00		0.0	\$0.00
EPSDT SERVICES         \$8,370.55         27 *         \$310.02         2,214         82.0           EPSDT SCREENINGS         \$0.00         0         \$0.00         0         0.0           EPSDT REFERRAL SERVICES         \$8,370.55         27         \$310.02         2,214         82.0           EPSDT TARGETED CASE MGMT         \$0.00         0         \$0.00         0         0							\$8.64 \$0.00
EPSDT SCREENINGS         \$0.00         0         \$0.00           EPSDT REFERRAL SERVICES         \$8,370.55         27         \$310.02         2,214         82.0           EPSDT TARGETED CASE MGMT         \$0.00         0         \$0.00         0         0							
EPSDT REFERRAL SERVICES         \$8,370.55         27         \$310.02         2,214         82.0           EPSDT TARGETED CASE MGMT         \$0.00         0         \$0.00         0         0							\$3.78 \$0.00
EPSDT TARGETED CASE MGMT         \$0.00         0         \$0.00         0         0.0		•					\$3.78
MANAGED CARE PREMIUMS \$304,910.70 1,079 * \$282.59							\$0.00
	MANAGED CARE PREMIUMS	\$304,910.70	1,079 *	\$282.59			
TOTAL \$2,750,391.90 1,974 * \$1,393.31	TOTAL	¢2.7E0.201.00	1 074 *	¢1 202 21			

<sup>\*</sup> Unduplicated total.

<sup>\*\*</sup> Recipients are not added to the total.

#### **ELIGIBILITY CATEGORY: SHOW ME HEALTHY BABIES** NUMBER OF ELIGIBLES ENROLLED ON 04/30/22: 4,414

	EXPENDITURES	RECIPIENTS	COST PER RECIPIENT	UNITS OF SERVICE	UNITS PER RECIPIENT	COST PER SERVICE
NURSING FACILITIES	\$0.00	0 *	\$0.00	0	0.0	\$0.00
HOSPITALS	\$58,591.51	240 *	\$244.13	1.174	4.9	\$49.91
INPATIENT	\$13,967.47	6	\$2,327.91	21	3.5	\$665.12
OUTPATIENT	\$44,624.04	237	\$188.29	1,153	4.9	\$38.70
DENTAL SERVICES	\$0.00	0 *	\$0.00	0	0.0	\$0.00
PHARMACY	\$106,952.98	736 *	\$145.32	1,473	2.0	\$72.61
PART D - COPAYS	\$4.11	1 *	\$4.11	7	7.0	\$0.59
PHYSICIAN RELATED	\$67,021.96	347 *	\$193.15	2,599	7.5	\$25.79
PHYSICIAN	\$787.94	5	\$157.59	6	1.2	\$131.32
CLINIC	\$17,739.95	84	\$211.19	2,016	24.0	\$8.80
FAMILY PLANNING	\$20,767.09	89	\$233.34	91	1.0	\$228.21
X-RAY AND LAB NURSE PRACTITIONER	\$4,495.84 \$0.00	48 0	\$93.66 \$0.00	228	4.8 0.0	\$19.72 \$0.00
PODIATRY	\$0.00	0	\$0.00	0	0.0	\$0.00
CRNA SERVICES	\$0.00	0	\$0.00	0	0.0	\$0.00
RURAL HEALTH CLINICS	\$500.60	4	\$125.15	5	1.3	\$100.12
CASE MANAGEMENT	\$174.57	1	\$174.57	1	1.0	\$174.57
FED QUALIFIED HEALTH CARE	\$22,555.97	145	\$155.56	252	1.7	\$89.51
PSYCHOLOGIST SERVICES	\$0.00	0	\$0.00	0	0.0	\$0.00
IN-HOME SERVICES	\$0.00	0 *	\$0.00	0	0.0	\$0.00
HOME HEALTH SERVICES	\$0.00	0	\$0.00	0	0.0	\$0.00
ADULT DAY HEALTH CARE	\$0.00	0	\$0.00	0	0.0	\$0.00
AGED AND DISABLED WAIVER	\$0.00	0	\$0.00	0	0.0	\$0.00
PERSONAL CARE AIDS WAIVER	\$0.00 \$0.00	0	\$0.00 \$0.00	0	0.0	\$0.00 \$0.00
PHYSICAL DISABLED WAIVER	\$0.00	0	\$0.00	0	0.0	\$0.00
INDEPENDENT LIVING WAIVER	\$0.00	0	\$0.00	0	0.0	\$0.00
FAMILY CARE GIVING WAIVER	\$0.00	0	\$0.00	0	0.0	\$0.00
BRAIN INJURY WAIVER	\$0.00	0	\$0.00	0	0.0	\$0.00
REHAB AND SPECIALTY SERVICES	\$297.50	2,316 *	\$0.13	3,634	1.6	\$0.08
AUDIOLOGY SERVICES	\$0.00	0	\$0.00	0	0.0	\$0.00
OPTOMETRIC SERVICES	\$0.00	0	\$0.00	0	0.0	\$0.00
DURABLE MEDICAL EQUIPMENT AMBULANCE SERVICES	\$0.00 \$0.00	0	\$0.00 \$0.00	0	0.0	\$0.00 \$0.00
REHABILITATION CENTER	\$0.00	0	\$0.00	0	0.0	\$0.00
HOSPICE	\$0.00	0	\$0.00	0	0.0	\$0.00
NON-EMERGENCY TRANS	\$276.75	2,315	\$0.12	3,633	1.6	\$0.08
NON-PARTICIPATING PROV	\$0.00	0	\$0.00	0	0.0	\$0.00
COMPREHENSIVE DAY REHAB	\$0.00	0	\$0.00	0	0.0	\$0.00
DISEASE MANAGEMENT	\$20.75	1	\$20.75	1	1.0	\$20.75
BUY-IN PREMIUMS	\$0.00	0 **	\$0.00			
PART-A PART-B	\$0.00 \$0.00	0	\$0.00 \$0.00			
	·					
MENTAL HEALTH SERVICES	\$1,080.52	2 *	\$540.26	5	2.5	\$216.10
PRIVATE HOME ICF/ID ID/DD WAIVER	\$0.00 \$0.00	0	\$0.00 \$0.00	0	0.0	\$0.00 \$0.00
PSYCH REHAB-PRIVATE	\$0.00	0	\$0.00	0	0.0	\$0.00
CSTAR - PRIVATE	\$0.00	0	\$0.00	0	0.0	\$0.00
TARGETED CASE MANAGEMENT	\$8.64	1	\$8.64	1	1.0	\$8.64
COMMUNITY SUPPORT WAIVER	\$0.00	0	\$0.00	0	0.0	\$0.00
CERT COMM BEHAV HLTH CLINC PRIVATE PSYCH CARE UNDER AGE 22	\$1,071.88 \$0.00	1 0	\$1,071.88 \$0.00	4	4.0 0.0	\$267.97 \$0.00
			,			
STATE INSTITUTIONS  ICF/INTELLECTUAL DISABILITIES	\$0.00 \$0.00	0 *	\$0.00 \$0.00	0	0.0	\$0.00 \$0.00
MENTAL HOSPITAL	\$0.00	0	\$0.00	0	0.0	\$0.00
PSYCH CARE UNDER AGE 22	\$0.00	0	\$0.00	0	0.0	\$0.00
PSYCH REHAB-PUBLIC	\$0.00	0	\$0.00	0	0.0	\$0.00
CSTAR - PUBLIC	\$0.00	0	\$0.00	0	0.0	\$0.00
TARGETED CASE MANAGEMENT FSD CASE MANAGEMENT	\$0.00 \$0.00	0	\$0.00 \$0.00	0	0.0	\$0.00 \$0.00
			·			
EPSDT SERVICES  EPSDT SCREENINGS	\$5,453.46 \$441.18	32 *	\$170.42 \$147.06	148	4.6 1.3	\$36.85 \$110.30
EPSDT REFERRAL SERVICES	\$5,012.28	30	\$167.08	144	4.8	\$34.81
EPSDT TARGETED CASE MGMT	\$0.00	0	\$0.00	0	0.0	\$0.00
MANAGED CARE PREMIUMS	\$1,225,707.73	4,393 *	\$279.01			
TOTAL	\$1,465,109.77	4,619 *	\$317.19			
IVIAL	\$1,403,103.77	4,019	\$317.15			

<sup>\*</sup> Unduplicated total.

\*\* Recipients are not added to the total.

**ELIGIBILITY CATEGORY: ADULT EXPANSION** NUMBER OF ELIGIBLES ENROLLED ON 04/30/22: 169,785

	EXPENDITURES	RECIPIENTS	COST PER RECIPIENT	UNITS OF SERVICE	UNITS PER RECIPIENT	COST PER SERVICE
NURSING FACILITIES	\$139,649.30	17 *	\$8,214.66	96	5.7	\$1,454.68
HOSPITALS	\$15.672.963.59	8,385 *	\$1,869.17	96,417	11.5	\$162.55
INPATIENT	\$9,127,967.45	1,098	\$8,313.27	15,672	14.3	\$582.44
OUTPATIENT	\$6,544,996.14	7,969	\$821.31	80,745	10.1	\$81.06
DENTAL SERVICES	\$6,878.95	32 *	\$214.97	101	3.2	\$68.11
PHARMACY	\$8,798,086.14	23,015 *	\$382.28	84,610	3.7	\$103.98
PART D - COPAYS	\$435.78	122 *	\$3.57	602	4.9	\$0.72
PHYSICIAN RELATED	\$3,626,605.76	8,671 *	\$418.25	118,135	13.6	\$30.70
PHYSICIAN	\$8,670.05	23	\$376.96	45	2.0	\$192.67
CLINIC FAMILY PLANNING	\$2,804,214.74 \$123,183.39	5,089 1,375	\$551.03 \$89.59	107,261 1,602	21.1 1.2	\$26.14 \$76.89
X-RAY AND LAB	\$64,577.58	605	\$106.74	2,111	3.5	\$30.59
NURSE PRACTITIONER	\$0.00	0	\$0.00	0	0.0	\$0.00
PODIATRY	\$6,394.89	46	\$139.02	93	2.0	\$68.76
CRNA SERVICES	\$0.00	0	\$0.00	0	0.0	\$0.00
RURAL HEALTH CLINICS	\$107,434.44	449	\$239.27	725	1.6	\$148.19
CASE MANAGEMENT	\$8.56	1 1 2 2 2	\$8.56	1	1.0	\$8.56
FED QUALIFIED HEALTH CARE PSYCHOLOGIST SERVICES	\$506,163.61 \$5,958.50	1,866 37	\$271.26 \$161.04	6,189 108	3.3 2.9	\$81.78 \$55.17
			,			
IN-HOME SERVICES	\$202,553.06	195 *	\$1,038.73	49,978	256.3	\$4.05
HOME HEALTH SERVICES	\$3,259.40	6	\$543.23	115	19.2	\$28.34
ADULT DAY HEALTH CARE AGED AND DISABLED WAIVER	\$0.00 \$0.00	0	\$0.00 \$0.00	0	0.0	\$0.00 \$0.00
PERSONAL CARE	\$199,293.66	189	\$1,054.46	49,863	263.8	\$4.00
AIDS WAIVER	\$0.00	0	\$0.00	45,865	0.0	\$0.00
PHYSICAL DISABLED WAIVER	\$0.00	0	\$0.00	0	0.0	\$0.00
INDEPENDENT LIVING WAIVER	\$0.00	0	\$0.00	0	0.0	\$0.00
FAMILY CARE GIVING WAIVER	\$0.00	0	\$0.00	0	0.0	\$0.00
BRAIN INJURY WAIVER	\$0.00	0	\$0.00	0	0.0	\$0.00
REHAB AND SPECIALTY SERVICES	\$645,779.27	79,823 *	\$8.09	211,037	2.6	\$3.06
AUDIOLOGY SERVICES	\$20.60	1	\$20.60	1	1.0	\$20.60
OPTOMETRIC SERVICES	\$3,543.89	44 49	\$80.54 \$629.87	109	2.5 17.8	\$32.51 \$35.43
DURABLE MEDICAL EQUIPMENT AMBULANCE SERVICES	\$30,863.53 \$564,876.52	692	\$816.30	871 16,541	23.9	\$35.43
REHABILITATION CENTER	\$46.03	1	\$46.03	11	11.0	\$4.18
HOSPICE	\$3,685.64	4	\$921.41	15	3.8	\$245.71
NON-EMERGENCY TRANS	\$42,601.54	79,749	\$0.53	193,483	2.4	\$0.22
NON-PARTICIPATING PROV	\$0.00	0	\$0.00	0	0.0	\$0.00
COMPREHENSIVE DAY REHAB	\$0.00 \$141.52	0	\$0.00 \$141.52	0	0.0 6.0	\$0.00
DISEASE MANAGEMENT	\$141.52	1	\$141.52	6	6.0	\$23.59
BUY-IN PREMIUMS	\$0.00	0 **	\$0.00			
PART-A PART-B	\$0.00 \$0.00	0	\$0.00 \$0.00			
MENTAL HEALTH SERVICES	\$2,933,444.74	2,340 *	\$1,253.61	54,648	23.3	\$53.68
PRIVATE HOME ICF/ID	\$0.00	0	\$0.00	0	0.0	\$0.00
ID/DD WAIVER	\$0.00	0	\$0.00	0	0.0	\$0.00
PSYCH REHAB-PRIVATE	\$86,309.51	117	\$737.69	2,535	21.7	\$34.05
CSTAR - PRIVATE	\$551,742.25	803	\$687.10	41,966	52.3	\$13.15
TARGETED CASE MANAGEMENT COMMUNITY SUPPORT WAIVER	\$9,210.24 \$0.00	33	\$279.10	1,066	32.3	\$8.64
CERT COMM BEHAV HLTH CLINC	\$2,286,182.74	1,446	\$0.00 \$1,581.04	9,081	0.0 6.3	\$0.00 \$251.75
PRIVATE PSYCH CARE UNDER AGE 22	\$0.00	0	\$0.00	0	0.0	\$0.00
STATE INSTITUTIONS	\$1,572.48	12 *	\$131.04	182	15.2	\$8.64
ICF/INTELLECTUAL DISABILITIES	\$0.00	0	\$0.00	0	0.0	\$0.00
MENTAL HOSPITAL	\$0.00	0	\$0.00	0	0.0	\$0.00
PSYCH CARE UNDER AGE 22	\$0.00	0	\$0.00	0	0.0	\$0.00
PSYCH REHAB-PUBLIC	\$0.00	0	\$0.00	0	0.0	\$0.00
CSTAR - PUBLIC	\$0.00	0 12	\$0.00	0 182	0.0 15.2	\$0.00
TARGETED CASE MANAGEMENT FSD CASE MANAGEMENT	\$1,572.48 \$0.00	0	\$131.04 \$0.00	0	0.0	\$8.64 \$0.00
EPSDT SERVICES	\$125,633.64	294 *	\$427.33	626	2.1	\$200.69
EPSDT SCREENINGS	\$125,633.64	0	\$427.33	626	0.0	\$200.69
EPSDT REFERRAL SERVICES	\$125,633.64	294	\$427.33	626	2.1	\$200.69
EPSDT TARGETED CASE MGMT	\$0.00	0	\$0.00	0	0.0	\$0.00
MANAGED CARE PREMIUMS	\$41,989,495.43	80,467 *	\$521.82			
TOTAL	\$74,143,098.14	83,921 *	\$883.49			
IUIAL	\$74,145,098.14	83,921 *	\$883.49			

<sup>\*</sup> Unduplicated total.

\*\* Recipients are not added to the total.

### ELIGIBILITY CATEGORY: WOMEN'S HEALTH SERVICES NUMBER OF ELIGIBLES ENROLLED ON 04/30/22: 12,522

			COST PER	UNITS OF	UNITS PER	COST PER
	EXPENDITURES	RECIPIENTS	RECIPIENT	SERVICE	RECIPIENT	SERVICE
NURSING FACILITIES	\$0.00	0 *	\$0.00	0	0.0	\$0.00
HOSPITALS	\$7,137.13	56 *	\$127.45	126	2.3	\$56.64
INPATIENT	\$0.00	0	\$0.00	0	0.0	\$0.00
OUTPATIENT	\$7,137.13	56	\$127.45	126	2.3	\$56.64
DENITAL CERVICES	¢0.00	0 *	<b></b>		2.0	ć0.00
DENTAL SERVICES	\$0.00	0 *	\$0.00	0	0.0	\$0.00
PHARMACY	\$4,449.12	215 *	\$20.69	256	1.2	\$17.38
	Ų 1, 1 13.1 <u>1</u>	213	<del>\$20.03</del>	230	1.2	<b>\$17.50</b>
PART D - COPAYS	\$7.51	6 *	\$1.25	10	1.7	\$0.75
DUVECIANI DEL ATED	¢46.040.45	452 *	Ć102.CE	706	4.7	ĆEO CO
PHYSICIAN RELATED PHYSICIAN	\$46,849.45 \$0.00	452 * 0	\$103.65 \$0.00	786 0	1.7 0.0	\$59.60 \$0.00
CLINIC	\$1,599.06	26	\$61.50	23	0.9	\$69.52
FAMILY PLANNING	\$28,536.31	323	\$88.35	371	1.1	\$76.92
X-RAY AND LAB	\$13,398.67	87	\$154.01	348	4.0	\$38.50
NURSE PRACTITIONER	\$0.00	0	\$0.00	0	0.0	\$0.00
PODIATRY	\$0.00	0	\$0.00	0	0.0	\$0.00
CRNA SERVICES RURAL HEALTH CLINICS	\$0.00 \$874.00	0 3	\$0.00 \$291.33	0	0.0 1.0	\$0.00
CASE MANAGEMENT	\$874.00	0	\$291.33	3	0.0	\$291.33 \$0.00
FED QUALIFIED HEALTH CARE	\$2,441.41	32	\$76.29	41	1.3	\$59.55
PSYCHOLOGIST SERVICES	\$0.00	0	\$0.00	0	0.0	\$0.00
IN-HOME SERVICES	\$0.00	0 *	\$0.00	0	0.0	\$0.00
HOME HEALTH SERVICES	\$0.00	0	\$0.00	0	0.0	\$0.00
ADULT DAY HEALTH CARE	\$0.00	0	\$0.00	0	0.0	\$0.00
AGED AND DISABLED WAIVER PERSONAL CARE	\$0.00 \$0.00	0	\$0.00 \$0.00	0	0.0	\$0.00 \$0.00
AIDS WAIVER	\$0.00	0	\$0.00	0	0.0	\$0.00
PHYSICAL DISABLED WAIVER	\$0.00	0	\$0.00	0	0.0	\$0.00
INDEPENDENT LIVING WAIVER	\$0.00	0	\$0.00	0	0.0	\$0.00
FAMILY CARE GIVING WAIVER	\$0.00	0	\$0.00	0	0.0	\$0.00
BRAIN INJURY WAIVER	\$0.00	0	\$0.00	0	0.0	\$0.00
REHAB AND SPECIALTY SERVICES	60.00	0 *	\$0.00	0	0.0	¢0.00
AUDIOLOGY SERVICES	\$0.00 \$0.00	0	\$0.00	0	0.0	\$0.00 \$0.00
OPTOMETRIC SERVICES	\$0.00	0	\$0.00	0	0.0	\$0.00
DURABLE MEDICAL EQUIPMENT	\$0.00	0	\$0.00	0	0.0	\$0.00
AMBULANCE SERVICES	\$0.00	0	\$0.00	0	0.0	\$0.00
REHABILITATION CENTER	\$0.00	0	\$0.00	0	0.0	\$0.00
HOSPICE	\$0.00	0	\$0.00	0	0.0	\$0.00
NON-EMERGENCY TRANS	\$0.00	0	\$0.00			\$0.00
NON-PARTICIPATING PROV COMPREHENSIVE DAY REHAB	\$0.00 \$0.00	0	\$0.00 \$0.00	0	0.0	\$0.00 \$0.00
DISEASE MANAGEMENT	\$0.00	0	\$0.00	0	0.0	\$0.00
JIGEN IGEN IN INVIOLENTE	\$0.00	J	\$0.00	3	0.0	\$0.00
BUY-IN PREMIUMS	\$0.00	0 **	\$0.00			
PART-A	\$0.00	0	\$0.00			
PART-B	\$0.00	0	\$0.00			
MENTAL HEALTH SERVICES	\$0.00	0 *	\$0.00	0	0.0	\$0.00
PRIVATE HOME ICF/ID	\$0.00	0	\$0.00		0.0	\$0.00
ID/DD WAIVER	\$0.00	0	\$0.00	0	0.0	\$0.00
PSYCH REHAB-PRIVATE	\$0.00	0	\$0.00	0	0.0	\$0.00
CSTAR - PRIVATE	\$0.00	0	\$0.00	0	0.0	\$0.00
TARGETED CASE MANAGEMENT	\$0.00	0	\$0.00		0.0	\$0.00
COMMUNITY SUPPORT WAIVER	\$0.00	0	\$0.00	0	0.0	\$0.00
CERT COMM BEHAV HLTH CLINC PRIVATE PSYCH CARE UNDER AGE 22	\$0.00 \$0.00	0	\$0.00 \$0.00	0	0.0	\$0.00 \$0.00
THINKE FOTOIT CARE ONDER AGE 22	ŞU.UU	U	ŞU.UU	U	0.0	\$0.00
STATE INSTITUTIONS	\$0.00	0 *	\$0.00	0	0.0	\$0.00
ICF/INTELLECTUAL DISABILITIES	\$0.00	0	\$0.00	0	0.0	\$0.00
MENTAL HOSPITAL	\$0.00	0	\$0.00	0	0.0	\$0.00
PSYCH CARE UNDER AGE 22	\$0.00	0	\$0.00	0	0.0	\$0.00
PSYCH REHAB-PUBLIC CSTAR - PUBLIC	\$0.00 \$0.00	0	\$0.00	0	0.0	\$0.00
TARGETED CASE MANAGEMENT	\$0.00	0	\$0.00 \$0.00	0	0.0	\$0.00 \$0.00
FSD CASE MANAGEMENT	\$0.00	0	\$0.00	0	0.0	\$0.00
	70.00		·		3.0	<del>,</del> 3 <b>0</b>
EPSDT SERVICES	\$0.00	0 *	\$0.00	0	0.0	\$0.00
EPSDT SCREENINGS	\$0.00	0	\$0.00		0.0	\$0.00
EPSDT TARGETED CASE MIGHT	\$0.00	0	\$0.00	0	0.0	\$0.00
EPSDT TARGETED CASE MGMT	\$0.00	0	\$0.00	0	0.0	\$0.00
MANAGED CARE PREMIUMS	\$0.00	0 *	\$0.00			
			•			
TOTAL	\$58,443.21	682 *	\$85.69			

 $<sup>\</sup>ensuremath{^*}$  Unduplicated total.  $\ensuremath{^{**}}$  Recipients are not added to the total.

Note: The number of eligibles enrolled on the last day of the month is a point in time count of eligibles active on that date.