



# Monthly Management Report

September 2022

# OUR MISSION

Empower Missourians to live safe, healthy, & productive lives



Missouri Department of SOCIAL SERVICES

### **TABLE OF CONTENTS**

Glossary		1
Tempora	ary Assistance	
Figure 1	Temporary Assistance Families	4
Figure 2	Temporary Assistance Payments	4
Table 1	Statewide Summary	5
Table 2	Applications	6-7
Table 3	Families and Payments	8-9
Table 4	Families and Persons	10-11
Table 5	Work Activities	12-13
Table 6	Drug Testing	14
SNAP		
Figure 3	SNAP Households	16
Figure 4	SNAP Benefits	16
Table 7	Statewide Participation Summary	17
Table 8	Applications	18-19
Table 9	Participation	20-21
Table 10	Persons	22-23
MO Heal	lthNet	
Table 11	Statewide Eligibility Summary	26-27
Table 12	MO HealthNet Applications How Received	28-29
Table 13	MAGI Applications	30-31
Table 14	Non-MAGI Applications	32-33
Table 15	MAGI Families	34-35
Table 16	MAGI Children	36-37
Table 17	MAGI Parents/Caretakers	38-39
Table 18	Non-MAGI Aged, Blind and Disabled	40-41

### **TABLE OF CONTENTS**

Table 19	Qualified Medicare Beneficiary, Specified Low-Income Medicare Beneficiary 4	2-43
Figure 5	MO HealthNet Recipients	44
Figure 6	MO HealthNet Payments	44
Table 20	MO HealthNet Persons Eligible at Month End	45
Figure 7	MO HealthNet Persons Eligible at Month End	45
Table 21	MO HealthNet Recipients and Payments4	6-72
Table 22	Womens's Health Services Recipients and Payments	73

#### Note

- Payment data is for informational purposes only and is not meant to provide an auditable account of expenditures.
- Observe caution in use of percentages when the base for computations is small, especially if observations total less than 100.

Missouri Department of Social Services is an Equal Opportunity Employer.

Services are provided on a non-discriminatory basis.

#### **GLOSSARY**

#### Definition of Categories of Assistance and Types of MO HealthNet Services

AIDS Acquired Immune Deficiency Syndrome
BCCT Breast & Cervical Cancer Treatment

BP Blind Pension

CHIP, SCHIP Children's Health Insurance Program
CRNA Certified Registered Nurse Anesthetist

CSTAR Comprehensive Substance Treatment and Rehabilitation

CWS Child Welfare Services
DSS Division of Social Services
DYS Division of Youth Services

EPSDT Early and Periodic Screening, Diagnosis and Treatment

FFM Federally Facilitated Marketplace

FSD Family Support Division

HDN Homeless, Dependent, Neglected

ICF/ID Intermediate Care Facilities for Individuals with Intellectual Disabilities

ID/DD Intellectually Disabled/ Developmentally Disabled

MAGI Modified Adjusted Gross Income
MHF MO HealthNet for Families

MHABD MO HealthNet for the Aged, Blind and Disabled

MHCC MO HealthNet for Children in Care

MHD MO HealthNet Division MHK MO HealthNet for Kids

MOCDD Missouri Children with Developmental Disabilities

MPW MO HealthNet for Pregnant Women

NC Nursing Care - Cash program for recipients in practical/professional homes,

domiciliary homes or boarding homes; NC-General Relief and NC-Aid to Blind Supplemental cases are included in the NC data and are not listed separately

PE Presumptive Eligibility

QMB Qualified Medicare Beneficiary

RCF Residential Care Facility

SAB Supplemental Aid to the Blind

SLMB Specified Low-Income Medicare Beneficiary
SNAP Supplemental Nutrition Assistance Program
SNF-ICF Skilled Nursing Facility-Intermediate Care Facility

SSI-SP Supplemental Security Income and State Supplementation

SP State Supplementation Only
TEB Transitional Employment Benefit

TMH Transitional MO HealthNet

UWHS Uninsured Women's Health Services

VENDOR Nursing Home/Other Institutions directly reimbursed by MO HealthNet

This page is intentionally left blank.

### **TEMPORARY ASSISTANCE**

Figure 1
Temporary Assistance Families

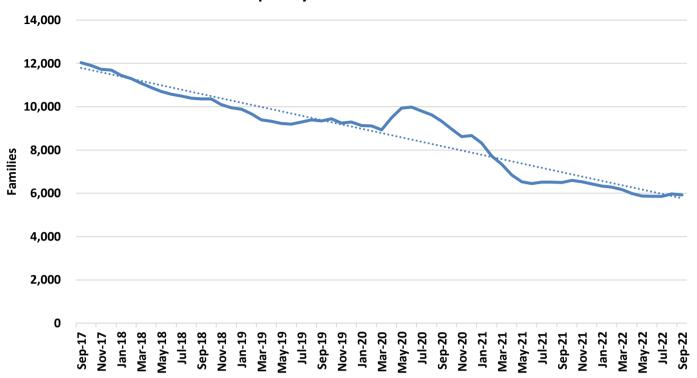


Figure 2
Temporary Assistance Payments

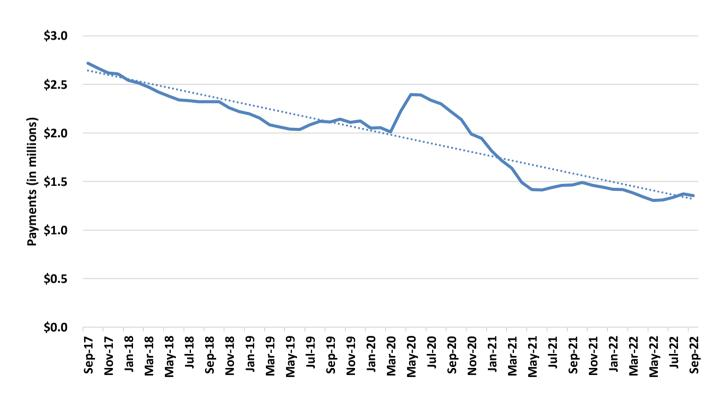


TABLE 1
TEMPORARY ASSISTANCE
SEPTEMBER 2022

	SEP-2022	AUG-2022	JUL-2022	SEP-2021	CHANGE FROM LAST MONTH	CHANGE FROM 2 MONTHS AGO	CHANGE FROM LAST YEAR
*** TEMPORARY ASSISTANCE							
APPLICATIONS RECEIVED	1 5 6 7	1 571	2.456	2 525	0.20/	26.20/	20.20/
	1,567	1,571	2,456	2,535	-0.3%		-38.2%
APPLICATIONS APPROVED	485	602	605	639	-19.4%		-24.1%
APPLICATIONS REJECTED	1,262	1,595	1,622	2,069	-20.9%		-39.0%
APPLICATIONS PENDING	1,086	1,374	2,086	1,287	-21.0%		-15.6%
AVERAGE DAYS TO PROCESS	32	31	29	22	3.8%	12.0%	45.4%
REVIEWS COMPLETED	460	449	366	516	2.4%	25.7%	-10.9%
REVIEWS OVERDUE	45	33	11	45	36.4%	309.1%	0.0%
CHILDREN ONLY							
FAMILIES	3,017	3,066	3,068	3,405	-1.6%	-1.7%	-11.4%
CHILDREN	5,312	5,404	5,420	5,983	-1.7%		-11.2%
PAYMENTS	\$591,159	\$606,244	\$603,636	\$665,147	-2.5%		-11.1%
ONE PARENT							
	2.724	2.724	2.646	2.074	0.40/	4.50/	0.00/
FAMILIES	2,734	2,724	2,616	2,971	0.4%		-8.0%
CHILDREN	5,054	5,033	4,828	5,333	0.4%		-5.2%
PARENTS/CARETAKERS	2,737	2,726	2,618	2,971	0.4%		-7.9%
PERSONS	7,791	7,759	7,446	8,304	0.4%		-6.2%
PAYMENTS	\$704,611	\$705,252	\$673,881	\$757,525	-0.1%	4.6%	-7.0%
TWO PARENTS							
FAMILIES	175	184	178	125	-4.9%	-1.7%	40.0%
CHILDREN	460	490	476	289	-6.1%	-3.4%	59.2%
PARENTS/CARETAKERS	351	369	357	248	-4.9%	-1.7%	41.5%
PERSONS	811	859	833	537	-5.6%	-2.6%	51.0%
PAYMENTS	\$57,963	\$60,833	\$59,504	\$42,959	-4.7%	-2.6%	34.9%
ALL							
FAMILIES	5,926	5,974	5,862	6,501	-0.8%	1.1%	-8.8%
CHILDREN	10,826	10,927	10,724	11,605	-0.9%		-6.7%
PARENTS/CARETAKERS	3,088	3,095	2,975	3,219	-0.2%		-0.7 <i>%</i> -4.1%
PERSONS				14,824	-0.8%		-4.1% -6.1%
PAYMENTS	13,914	14,022	13,699	-			
AVERAGE PER FAMILY	\$1,353,733 \$228.44	\$1,372,329 \$229.72	\$1,337,021 \$228.08	\$1,465,631 \$225.45	-1.4% -0.6%		-7.6% 1.3%
	<b>7220.44</b>	ΨZZ3.7Z	<b>7220.00</b>	7223.43	0.070	0.270	1.370
*** TEB							
APPLICATIONS APPROVED	60	65	79	81	-7.7%		-25.9%
APPLICATIONS REJECTED	118	82	75	66	43.9%	57.3%	78.8%
FAMILIES	309	306	316	315	1.0%		-1.9%
CHILDREN	610	594	619	597	2.7%		2.2%
PARENTS/CARETAKERS	307	305	311	302	0.7%		1.7%
PERSONS PAYMENTS	917	899 \$15 300	930	899 \$15.750	2.0% 1.3%		2.0%
LAHVILIVIA	\$15,500	\$15,300	\$15,950	\$15,750	1.3%	-2.8%	-1.6%
*** TA DIVERSION							
FAMILIES	0	0	0	0	0.0%		0.0%
PAYMENTS	\$0	\$0	\$0	\$0	0.0%	0.0%	0.0%

# TABLE 2 TEMPORARY ASSISTANCE APPLICATIONS SEPTEMBER 2022

	RECEIVED	APPROVED	REJECTED	PROCESSED
STATEWIDE	1,567	485	1,262	1,747
ADAIR	7	2	3	5
ANDREW	1	0	1	1
ATCHISON	1	0	1	1
AUDRAIN	12	3	2	5
BARRY	0	2	12	14
BARTON	1	0	12	14
BATES	2	2		
			2	4
BENTON	4	0	2	2
BOLLINGER	4	1	0	1
BOONE	41	17	25	42
BUCHANAN	33	11	28	39
BUTLER	13	7	14	21
CALDWELL	0	0	2	2
CALLAWAY	5	4	5	9
CAMDEN	10	1	4	5
CAPE GIRARDEAU	27	12	21	33
CARROLL	0	0	0	0
CARTER	1	0	1	1
CASS	20	5	16	21
CEDAR	1	0	1	1
CHARITON	1	0	0	0
CHRISTIAN	14	3	12	15
CLARK	2	1	1	2
CLAY	51	10	36	46
CLINTON	0	0	2	2
COLE	16	2	17	19
COOPER	4	2	3	5
CRAWFORD	4	1	4	5
DADE	2	1	0	1
DALLAS	3	0	0	0
DAVIESS	2	0	2	2
DE KALB	2	0	1	1
DENT	4	1	0	1
DOUGLAS	3	0	4	4
DUNKLIN	29	11	15	26
FRANKLIN	8	3	16	19
GASCONADE	2	1	1	2
GENTRY	1	0	0	0
GREENE	85	29	63	92
GRUNDY		1		
	2		1	2
HARRISON	2	1	1	2
HENRY	14	2	6	8
HICKORY	0	0	0	0
HOLT	0	0	0	0
HOWARD	5	1	2	3
HOWELL	26	7	13	20
IRON	4	1	6	7
JACKSON	232	72	194	266
JASPER	39	4	42	46
JEFFERSON	31	14	34	48
JOHNSON	12	1	8	9
KNOX	3	0	0	0
LACLEDE	9	2	4	6
LAFAYETTE	5	2	6	8
LAWRENCE	11	2	7	9
LEWIS	1	0	4	4
LINCOLN	6	3	6	9

# TABLE 2 TEMPORARY ASSISTANCE APPLICATIONS SEPTEMBER 2022

	RECEIVED	APPROVED	REJECTED	PROCESSED
LINN	4	1	0	1
LIVINGSTON	1	0	1	1
MACON	0	0	2	2
MADISON	4	0	1	1
MARIES	4	1	2	3
MARION	13	3	8	11
MCDONALD	7	4	7	11
MERCER	0	0	0	0
MILLER	6	2	6	8
MISSISSIPPI	10	1	6	7
MONITEAU	1	0	1	1
MONROE	0	0	2	2
MONTGOMERY	2	2	2	4
MORGAN	3	2	3	5
NEW MADRID	6	2	8	10
NEWTON	9	8	8	16
NODAWAY	1	0	2	2
OREGON	0	0	3	3
OSAGE	0	0	3	3
OZARK	0	1	1	2
PEMISCOT	15	5	13	18
PERRY	6	1	1	2
PETTIS	20	11	13	24
PHELPS	9	3	5	8
PIKE	1	1	1	2
PLATTE	13	4	13	17
POLK	6	1	3	4
PULASKI	6	1	6	7
PUTNAM	0	0	0	0
RALLS	1	1	3	4
RANDOLPH	6	2	2	4
RAY	1	0	3	3
REYNOLDS	2	1	1	2
RIPLEY	4	0	5	5
SALINE	6	5	5	10
SCHUYLER			0	
SCOTLAND	0	0	0	1
SCOTLAND	17	8	17	25
SHANNON				3
SHELBY	2	1	2	2
ST CHARLES	40	0		
		6	35	41
ST CLAIR	1 29	10		
ST FRANCOIS			16	26
ST LOUIS CITY	173	53	131	184
ST LOUIS COUNTY	253	76	195	271
STE GENEVIEVE	3	0	2	2
STODDARD	5	5	4	9
STONE	3	2	3	5
SULLIVAN	1	1	0	1
TANEY	10	1	12	13
TEXAS	2	2	4	6
VERNON	10	2	12	14
WARREN	9	4		15
WASHINGTON	3	1	7	8
WAYNE	4	0	1	1
WEBSTER	4	0	8	8
WORTH	1	0	1	1
WRIGHT	6	2	5	7
NOT AVAILABLE	1	2	0	2

# TABLE 3 TEMPORARY ASSISTANCE FAMILIES AND PAYMENTS SEPTEMBER 2022

	CHILD ONLY FAMILIES	ONE PARENT FAMILIES	TWO PARENT FAMILIES	TOTAL FAMILIES	TOTAL PAYMENTS	AVE PAYMENT PER FAMILY	TEB FAMILIES	TEB PAYMENTS
STATEWIDE	3,017	2,734	175	5,926	\$1,353,733	\$228.44	309	\$15,500
ADAIR	6	11	0	17	\$3,622	\$213.06	3	\$150
ANDREW	5	2	0	7	\$1,227	\$175.29	0	\$0
ATCHISON	1	0	0	1	\$234	\$234.00	0	\$0
AUDRAIN	16	9	0	25	\$5,030	\$201.20	3	\$150
BARRY	22	13	1	36	\$8,562	\$237.83	1	\$50
BARTON	3	7	0	10	\$2,032	\$203.20	0	\$0
BATES	7	7	0	14	\$3,646	\$260.43	1	\$50
BENTON	15	2	0	17	\$3,402	\$200.12	0	\$0
BOLLINGER	6	4	0	10	\$1,577	\$157.70	0	\$0
BOONE	86	63	6	155	\$34,291	\$221.23	11	\$550
BUCHANAN	61	42	2	105	\$22,438	\$213.70	5	\$300
BUTLER	58	31	1	90	\$19,974	\$221.93	3	\$150
CALDWELL	3	4	0	7	\$2,112	\$301.71	0	\$0
CALLAWAY	23	11	1	35	\$7,689	\$219.69	2	\$100
CAMDEN	12	11	1	24	\$5,573	\$232.21	2	\$100
CAPE GIRARDEAU	43	48	1	92	\$3,373	\$232.21	6	\$300
CARROLL	8	1	0	92	\$21,146	\$229.85	1	\$300 \$50
CARTER	8	0	0	9 4	\$1,626	\$180.67	0	\$50 \$0
CASS	26	31		59	\$12,549	\$187.30	1	\$50 \$50
CEDAR			2					
ļ	10	6	1	17	\$3,319	\$195.24	1	\$50
CHARITON	2	0	2	4	\$1,045	\$261.25	0	\$0
CHRISTIAN	28	18	8	54	\$13,457	\$249.20	3	\$150
CLARK	0	4	0	4	\$1,367	\$341.75	0	\$0
CLAY	52	67	3	122	\$28,070	\$230.08	10	\$500
CLINTON	3	6	0	9	\$2,102	\$233.56	0	\$0
COLE	31	31	1	63	\$14,629	\$232.21	6	\$300
COOPER	3	8	0	11	\$2,568	\$233.45	0	\$0
CRAWFORD	24	8	0	32	\$6,382	\$199.44	1	\$50
DADE	2	5	1	8	\$1,743	\$217.88	0	\$0
DALLAS	11	4	0	15	\$2,810	\$187.33	0	\$0
DAVIESS	5	0	0	5	\$801	\$160.20	0	\$0
DE KALB	2	3	0	5	\$1,140	\$228.00	1	\$50
DENT	10	5	0	15	\$3,243	\$216.20	2	\$100
DOUGLAS	5	4	1	10	\$2,497	· · · · · · · · · · · · · · · · · · ·	2	\$100
DUNKLIN	71	35	2	108	\$23,105		3	\$150
FRANKLIN	41	28	1	70	\$15,631		2	\$100
GASCONADE	9	3	0	12	\$3,820	\$318.33	2	\$100
GENTRY	0	1	0	1	\$292	\$292.00	0	\$0
GREENE	124	118	8	250	\$59,974	\$239.90	25	\$1,250
GRUNDY	5	6	0	11	\$2,437	\$221.55	1	\$50
HARRISON	12	3	1	16	\$3,378		0	\$0
HENRY	11	9	2	22	\$5,379		2	\$100
HICKORY	5	2	1	8	\$1,599		2	\$100
HOLT	2	2	0	4	\$880	\$220.00	0	\$0
HOWARD	6	4	0	10	\$2,264	\$226.40	0	\$0
HOWELL	28	26	3	57	\$12,061	\$211.60	2	\$100
IRON	4	9	1	14	\$3,680	\$262.86	1	\$50
JACKSON	354	509	15	878	\$209,488	\$238.60	38	\$1,900
JASPER	68	67	5	140	\$31,959		5	\$250
JEFFERSON	43	53	5	101	\$24,793	\$245.48	0	\$0
JOHNSON	17	18	1	36	\$8,032	\$223.11	1	\$50
KNOX	0	1	0	1	\$175	\$175.00	0	\$0
LACLEDE	30	18	0	48	\$11,297	\$235.35	3	\$150
LAFAYETTE	20	15	2	37	\$8,441	\$228.14	2	\$100
LAWRENCE	18	22	1	41	\$9,316	\$227.22	0	\$0
LEWIS	2	1	0	3	\$635	\$211.67	0	\$0
LINCOLN	24	25	1	50		\$243.80	2	\$100

# TABLE 3 TEMPORARY ASSISTANCE FAMILIES AND PAYMENTS SEPTEMBER 2022

	CHILD ONLY	ONE PARENT	TWO PARENT	TOTAL	TOTAL	AVE PAYMENT	TEB	TEB
	FAMILIES	FAMILIES	FAMILIES	FAMILIES	PAYMENTS	PER FAMILY	FAMILIES	PAYMENTS
LINN	8	6	0	14	\$2.478	\$177.00	1	\$50
LIVINGSTON	5	2	1	8	\$1,410	\$176.25	0	\$0
MACON	1	3	1	5	\$1,013	\$202.60	0	\$0
MADISON	13	4	0	17	\$4,244	\$249.65	1	\$50
MARIES	1	1	0	2	\$526	\$263.00	0	\$0
MARION	22	16	1	39	\$8,281	\$212.33	1	\$50
MCDONALD	18	8	2	28	\$7,021	\$250.75	2	\$100
MERCER	0	0	0	0	\$7,021	\$0.00	0	\$100
MILLER	23	8	0	31	\$6,252	\$201.68	0	\$0
MISSISSIPPI	22	17	1	40	\$9.048	\$226.20	2	\$100
MONITEAU		0	0		\$9,048	\$136.00	0	\$100
	2			2	·			\$0 \$0
MONROE	3	1	1	5	\$1,032	\$206.40	0	
MONTGOMERY	5	2	0	7	\$1,499	\$214.14	0	\$0
MORGAN	16	8	0	24	\$5,844	\$243.50	0	\$0 
NEW MADRID	19	11	0	30	\$6,217	\$207.23	6	\$300
NEWTON	30	23	3	56	\$12,335	\$220.27	2	\$100
NODAWAY	4	1	1	6	\$1,555	\$259.17	0	\$0
OREGON	7	10	0	17	\$3,627	\$213.35	0	\$0
OSAGE	3	2	0	5	\$1,066	\$213.20	0	\$0
OZARK	6	8	1	15	\$3,238	\$215.87	1	\$50
PEMISCOT	38	36	2	76	\$17,449	\$229.59	5	\$250
PERRY	5	3	1	9	\$1,991	\$221.22	0	\$0
PETTIS	41	33	9	83	\$21,576	\$259.95	2	\$100
PHELPS	22	17	4	43	\$9,022	\$209.81	0	\$0
PIKE	9	6	1	16	\$4,554	\$284.63	0	\$0
PLATTE	16	23	1	40	\$10,177	\$254.43	1	\$50
POLK	17	11	1	29	\$6,553	\$225.97	0	\$0
PULASKI	20	15	1	36	\$7,497	\$208.25	0	\$0
PUTNAM	1	0	0	1	\$136	\$136.00	1	\$50
RALLS	3	0	0	3	\$662	\$220.67	0	\$0
RANDOLPH	17	11	0	28	\$6,037	\$215.61	3	\$150
RAY	10	7	1	18	\$3.832	\$212.89	2	\$100
REYNOLDS	1	2	1	4	\$946	\$236.50	0	\$0
RIPLEY	9	8	0	17	\$3,279	\$192.88	1	\$50
SALINE	21	9		33	\$8.180	\$247.88	2	\$100
SCHUYLER	0	2		2	\$526	\$263.00	0	\$100
SCOTLAND	0	2		3	\$873	\$291.00	0	\$0 \$0
SCOTT	59	34	1	94	\$19,969	\$291.00	1	\$50 \$50
SHANNON								\$50 \$50
	10	4		16	\$4,028	\$251.75	1	
SHELBY	2	1	0	3	\$586	\$195.33	0	\$0
ST CHARLES	47	49	3	99	\$21,648	\$218.67	6	\$300
ST CLAIR	8	1	0	9	\$1,830	\$203.33	0	\$0
ST FRANCOIS	55	25	1	81	\$16,172	\$199.65	6	\$300
ST LOUIS CITY	383	318	22	723	\$168,150		33	\$1,650
ST LOUIS COUNTY	394	426	16	836	\$188,078	\$224.97	57	\$2,850
STE GENEVIEVE	2	2	0	4	\$906	\$226.50	1	\$50
STODDARD	16	16	1	33	\$7,019	\$212.70	1	\$50
STONE	7	16		24	\$5,191	\$216.29	1	\$50
SULLIVAN	3	2	0	5	\$921	\$184.20	0	\$0
TANEY	14	18	3	35	\$9,511	\$271.74	4	\$200
TEXAS	9	7	3	19	\$4,581	\$241.11	2	\$100
VERNON	14	12	1	27	\$5,980	\$221.48	0	\$0
WARREN	17	16	0	33	\$6,964	\$211.03	0	\$0
WASHINGTON	19	5	2	26	\$5,690	\$218.85	0	\$0
WAYNE	7	3	0	10	\$2,170	\$217.00	3	\$150
WEBSTER	14	8	0	22	\$4,809	\$218.59	0	\$0
WORTH	0	0	0	0	\$0	\$0.00	0	\$0
WRIGHT	12	7		19	\$3,846	\$202.42	3	\$150
NOT AVAILABLE	0	7		7	\$1,957	\$279.57	1	\$50

# TABLE 4 TEMPORARY ASSISTANCE FAMILIES AND PERSONS SEPTEMBER 2022

			PARENTS/		TEB	TEB	TEB	TEB	TOTAL
	FAMILIES	CHILDREN	CARETAKERS	PERSONS	FAMILIES	CHILDREN	PARENTS/	PERSONS	TA & TEB
	RECEIVING	RECEIVING	RECEIVING	RECEIVING	RECEIVING	RECEIVING	CARETAKERS	RECEIVING	PERSONS
STATEWIDE	5,926	10,826	3,088	13,914	309	610	307	917	14,831
ADAIR	17	26	11	37	3	7	3	10	47
ANDREW	7	9	2	11	0	0	0	0	11
ATCHISON	1	2	0	2	0	0	0	0	2
AUDRAIN	25	45	9	54	3	6	3	9	63
BARRY	36	75	15	90	1	5	1	6	96
BARTON	10	16	7	23	0	0	0	0	23
BATES	14	23	7	30	1	2	1	3	33
BENTON	17	30	2	32	0	0	0	0	32
BOLLINGER	10	13	4	17	0	0	0	0	17
BOONE	155	281	75	356	11	20	11	31	387
BUCHANAN	105	180	46	226	5	11	5	16	242
BUTLER	90	178	33	211	3	9	3	12	223
CALDWELL	7	16	4	20	0	0	0	0	20
CALLAWAY	35	64	13	77	2	2	2	4	81
CAMDEN	24	53	13	66	2	7	2	9	75
CAPE GIRARDEAU	92	166	50	216	6	9	6	15	231
CARROLL	9	13	1	14	1	2	1	3	17
CARTER	4	7	0	7	0	0	0	0	7
CASS	59	100	36	136	1	4	1	5	141
CEDAR	17	23	8	31	1	1	1	2	33
CHARITON	4	8	4	12	0	0	0	0	12
CHRISTIAN	54	114	34	148	3	3	3	6	154
CLARK	4	13	4	17	0	0	0	0	17
CLAY	122	210	74	284	10	18	10	28	312
CLINTON	9	15	6	21	0	0	0	0	21
COLE	63	104	33	137	6	9	6	15	152
COOPER	11	18	8	26	0	0	0	0	26
CRAWFORD	32	50	8	58	1	1	1	2	60
DADE	8	12	7	19	0	0	0	0	19
DALLAS	15	24	4	28	0	0	0	0	28
DAVIESS	5	9	0	9	0	0	0	0	9
DE KALB	5	8	3	11	1	2	1	3	14
DENT	15	20		25	2			6	31
DOUGLAS	10	20	6	26	2	7	2	9	35
DUNKLIN	108	200	39	239	3	4	3	7	246
FRANKLIN	70	119	30	149	2	2	2	4	153
GASCONADE	12	27	3	30	2	4	2	6	36
GENTRY	1	2	1	3	0	0	0	0	3
GREENE	250	478		612	25	49	30	79	691
GRUNDY	11	18	6	24	1	3	0	3	27
HARRISON	16	26	5	31	0	0	0	0	31
HENRY	22	42	13	55	2	3	2	5	60
HICKORY	8	11	4	15	2	5	2	7	22
HOLT	4	6	2	8	0	0	0	0	8
HOWARD	10	19	4	23	0	0	0	0	23
HOWELL	57	92	32	124	2	3	3	6	130
IRON	14	34	11	45	1	1	0	1	46
JACKSON	878	1,667	539	2,206	38	79	37	116	2,322
JASPER	140	252	77	329	5	14	5	19	348
JEFFERSON	101	201	63	264	0	0	0	0	264
JOHNSON	36	65	20	85	1	2	1	3	88
KNOX	1	1	1	2	0	0	0	0	2
LACLEDE	48	93	18	111	3	6	3	9	120
LAFAYETTE	37	62	19	81	2	5	2	7	88
LAWRENCE	41	78	24	102	0	0		0	102
LEWIS	3	5	1	6	0	0		0	6
LINCOLN	50	99	27	126	2	5	2	7	133

# TABLE 4 TEMPORARY ASSISTANCE FAMILIES AND PERSONS SEPTEMBER 2022

			PARENTS/		TEB	TEB	TEB	TEB	TOTAL
	FAMILIES	CHILDREN	CARETAKERS	PERSONS	FAMILIES	CHILDREN	PARENTS/	PERSONS	TA & TEB
	RECEIVING	RECEIVING	RECEIVING	RECEIVING	RECEIVING	RECEIVING	CARETAKERS	RECEIVING	PERSONS
LINN	14	19	6	25	1	2	1	3	28
LIVINGSTON	8	12	4	16	0	0	0	0	16
MACON	5	5	5	10	0	0	0	0	10
MADISON	17	39	4	43	1	2	1	3	46
MARIES	2	4	1	5	0	0	0	0	5
MARION	39	59	18	77	1	2	0	2	79
MCDONALD	28	59	12	71	2	3	2	5	76
MERCER	0	0	0	0	0	0	0	0	0
MILLER	31	52	8	60	0	0	0	0	60
MISSISSIPPI	40	81	19	100	2	3	2	5	105
MONITEAU	2	2	0	2	0	0	ļ	0	2
MONROE	5	6	3	9	0	0		0	9
MONTGOMERY	7	13	2	15	0	0	0	0	15
MORGAN	24	52	8	60	0	0	0	0	60
NEW MADRID	30	50	11	61	6	13	6	19	80
NEWTON	56	97	29	126	2	3	2	5	131
NODAWAY	6	12	3	15	0	0		0	15
OREGON	17	22	10	32	0	0		0	32
OSAGE	5	6	2	8	0	0	0	0	8
OZARK	15	23	10	33	1	0	1	1	34
PEMISCOT	76	145	40	185	5	13	6	19	204
PERRY	9	18	5	23	0	0	ļ	0	23
PETTIS	83	202	51	253	2	6	2	8	261
PHELPS	43	68	26	94	0	0		0	94
PIKE	16	35	8	43	0	0		0	43
PLATTE	40	80	25	105	1	1	1	2	107
POLK	29	54	13	67	0	0	ļ	0	67
PULASKI	36	59	17	76	0	0	l	0	76
PUTNAM	1	1	0	1	1	1	1	2	3
RALLS	3	6	0	6	0	0	ļ	0	6
RANDOLPH	28	46	11	57	3	3	2	5	62
RAY	18	30	9	39	2	3	2	5	44
REYNOLDS	4	5	4	9	0	0		0	9
RIPLEY	17	27	8	35	1	1	1	2	37
SALINE	33	71	15	86	2	6	ļ	8	94
SCHUYLER	2	3	2	5	0	0		0	5
SCOTLAND	3 94	10	4	14	0			0	14
SCOTT	4	155	36	191	1	1	ļ	2	193
SHANNON	16	33	8	41 5	1	0		2	43 5
SHELBY ST CHARLES	99	176	55	231	<u> </u>	10		0 16	247
ST CLAIR	99	15	1	16	0	0		0	
ST FRANCOIS	81	128	27	155	6	14	6	20	16 175
ST LOUIS CITY	723	1,356		1,719	33	64	32	96	1,815
ST LOUIS COUNTY	836	1,473	458	1,931	57	114	53	167	2,098
STE GENEVIEVE	4	7	2	9	1	1	1	2	11
STODDARD	33	53	18	71	1	3		5	76
STONE	24	48	18	66	1	4		5	71
SULLIVAN	5	13	2	15	0	0		0	15
TANEY	35	72	24	96	4	8		12	108
TEXAS	19	36	13	49	2	2		4	53
VERNON	27	45	14	59	0		ļ	0	59
WARREN	33	51	16	67	0	0	ļ	0	67
WASHINGTON	26	50	9	59	0	0		0	59
WAYNE	10	15	3	18	3	6	ļ	9	27
WEBSTER	22	40	8		0			0	48
WORTH	0	0	0	0	0	0		0	0
WRIGHT	19	27	7	34	3	4		7	41
NOT AVAILABLE	7	14			1			3	24
	/	14			1		1	3	

# TABLE 5 WORK ACTIVITIES OF PERSONS RECEIVING TEMPORARY ASSISTANCE AS OF SEPTEMBER 30, 2022

	TOTAL	EDUCATION	VOC EDUC	owen/		JOB		
	PERSONS ENROLLED	RELATED TO EMPLOYMENT	AND	CWEP/	ON-THE-JOB	SEARCH/	JOB ENTRY	OTHER
STATEWIDE	501	EIVIPLOTIVIENT	TRAINING 46	AWEP 11	TRAINING 0	READINESS 187	193	OTHER 103
ADAIR		0	0	0	0	3	2	0
	5							
ANDREW	0	0	0	0	0	0	0	0
ATCHISON	0	0	0	0	0	0	0	0
AUDRAIN	3	0	0	0	0	2	0	1
BARRY	3	0	0	0	0	2	1	1
BARTON	1	0	0	0	0	0	0	1
BATES	1	0	1	0	0	1	0	0
BENTON	2	0	0	0	0	0	2	0
BOLLINGER	0	0	0	0	0	0	0	0
BOONE	16	1	1	0	0	6	9	2
BUCHANAN	11	0	0	0	0	3	6	2
BUTLER	7	1	0	0	0	5	0	3
CALDWELL	0	0	0	0	0	0	0	0
CALLAWAY	3	0	0	0	0	3	0	0
CAMDEN	3	0	0	0	0	2	0	1
CAPE GIRARDEAU	6	2	1	0	0	0	3	1
CARROLL	0	0	0	0	0	0	0	0
CARTER	0	0	0	0	0	0	0	0
CASS	4	0	0	0	0	1	2	1
CEDAR	2	0	0	0	0	1	1	0
CHARITON	1	0	1	0	0	0	0	0
CHRISTIAN	3	0	0	0	0	0	3	0
CLARK	0	0	0	0	0	0	0	0
CLAY	11	0	1	1	0	1	5	4
CLINTON	1	0	1	0	0	1	0	1
COLE	8	0	0	0	0	1	4	4
COOPER	1	0	0	0	0	1	0	0
CRAWFORD	1	0	0	0	0	1	0	0
DADE	0	0	0	0	0	0	0	0
DALLAS	0	0	0	0	0	0	0	0
DAVIESS	0	0	0	0	0	0	0	0
DE KALB	0	0	0	0	0	0	0	0
DENT	1	0	0	0	0	0	1	0
DOUGLAS	2	0	0	0	0	0	2	0
DUNKLIN	13	0	1	0	0	7	2	4
FRANKLIN	1	0	0	0	0	0	0	1
GASCONADE	1	0	0	0	0	0	1	0
GENTRY	1	0	0	0	0	0	1	0
GREENE	22	0	4	0	0	6	13	0
GRUNDY	0		0	0	0	0	0	0
HARRISON	0	0	0	0	0	0	0	0
HENRY	2	0	0	0	0	1	0	1
HICKORY	1	0	0	0	0	0	1	0
HOLT	0	0	0	0	0	0	0	0
HOWARD	1	0	0	0	0	1	0	0
HOWELL	6		0	0	0	2	1	3
IRON	1	0	0	0	0	1	0	0
JACKSON	99	0	12	6	0	30	48	14
JASPER	17	0	12	0	0	4	48	
	<del> </del>							3
JEFFERSON	8	ļ	0	0	0	1	0	7
JOHNSON	8	0	4	0	0	3	3	0
KNOX	0	0	0	0	0	0	0	0
LACLEDE	2	0	0	0	0	1	0	1
LAFAYETTE	3	0	0	0	0	3	1	1
LAWRENCE	3	0	0	0	0	1	3	0
LEWIS	0	0	0	0	0	0	0	0
LINCOLN	6	0	0	0	0	4	2	1

# TABLE 5 WORK ACTIVITIES OF PERSONS RECEIVING TEMPORARY ASSISTANCE AS OF SEPTEMBER 30, 2022

	TOTAL EDUCATION		VOC EDUC			JOB		
	PERSONS	RELATED TO	AND	CWEP/	ON-THE-JOB	SEARCH/	JOB	
LININI	ENROLLED	EMPLOYMENT	TRAINING	AWEP	TRAINING	READINESS	ENTRY	OTHER
LINN	0	0	0	0	0	0	0	0
MACON	0	0	0	0	0	0	0	0
MADISON	2	0	0	0	0	0	1	1
MARIES	0	0	0	0	0	0	0	0
MARION	0	0	0	0	0	0	0	0
MCDONALD	2	0	0	0	0	0	2	0
MERCER	0	0	0	0	0	0	0	0
MILLER	1	0	0	0	0	0	1	0
MISSISSIPPI	1	0	0	0	0	1	1	0
MONITEAU	0	0	0	0	0	0	0	0
MONROE	1	0	0	0	0	1	0	0
MONTGOMERY	0	0	0	0	0	0	0	0
MORGAN	2	0	1	0	0	2	0	0
NEW MADRID	6	0	0	0	0	2	4	0
NEWTON	5	0	1	0	0	1	3	0
NODAWAY	0	0	0	0	0	0	0	0
OREGON	2	0	1	0	0	1	0	0
OSAGE	1	0	1	0	0	0	0	0
OZARK	0	0	0	0	0	0	0	0
PEMISCOT	6	0	2	0	0	3	2	0
PERRY	1	0	0	0	0	1	0	0
PETTIS	16	4	2	1	0		4	0
PHELPS	4	0	1	0	0	2	0	1
PIKE	1	0	0	0	0		0	0
PLATTE	4	0	0	0	0	0	2	2
POLK	1	0	0	0	0	0	0	1
PULASKI	1	0	0	0	0	1	0	0
PUTNAM	0	0	0	0	0	0	0	0
RALLS	0	0	0	0	0	0	0	0
RANDOLPH	4	0	0	0	0	1	2	1
RAY	0	0	0	0	0	0	0	0
REYNOLDS	1	0	0	0	0	1	0	0
RIPLEY	3	0	1	0	0	3	2	1
SALINE	2	0	0	0	0	2	0	0
SCHUYLER	0	0	0	0	0	0	0	0
SCOTLAND	2	0	0	0	0	1	1	0
SCOTT	4	0	0	0	0	3	2	0
SHANNON	0	0	0	0	0	0	0	0
SHELBY	1	0	0	0	0	1	0	0
ST CHARLES	6	0	0	0	0	2	2	2
ST CLAIR	0	0	0	0	0	0	0	0
ST FRANCOIS	13	0	1	0	0	7	4	3
ST LOUIS CITY	38	2	3	0	0	19	10	6
ST LOUIS COUNTY	65	0	4	3	0	23	17	22
STE GENEVIEVE	1	0	0	0	0	0	1	1
STODDARD	2	0	0	0	0	0	0	2
STONE	2	0	0	0	0	1	1	0
SULLIVAN	0		0	0	0	0	0	0
TANEY	3		0	0	0	0	1	1
TEXAS	0		0	0	0	0	0	0
VERNON	2		0	0	0	1	1	0
WARREN	0		0	0	0	0	0	0
WASHINGTON	0		0	0	0	0	0	0
WAYNE	0		0	0	0	0	0	0
WEBSTER	1	0	0	0	0	0	0	1
WORTH	0		0	0	0	0	0	0
WRIGHT	2	0	0	0	0	0	2	0

# TABLE 6 TEMPORARY ASSISTANCE DRUG TESTING SEPTEMBER 2022

		CY 2022-				
	SEP-2022	TO-DATE	CY 2021	CY 2020	CY 2019	CY 2018
DRUG TESTING						
# OF DRUG TEST REFERRALS DUE TO SCREENING	4	42	55	57	105	121
# OF DRUG TEST REFERRALS DUE TO HIGHWAY PATROL MATCH	0	38	109	125	2	137
COUNT OF POSITIVE DRUG TESTS	0	0	3	2	1	4
COUNT OF NEGATIVE DRUG TESTS	1	13	13	36	12	47
COUNT OF DID NOT COOPERATE	0	0	1	0	0	0
COUNT OF NO SHOWS	2	55	141	203	62	192
COUNT OF UNABLE TO LOCATE	0	0	0	0	0	0
# PENDING TESTS BUT TA CASE CLOSES	0	5	1	4	16	5
TREATMENT						
# THAT WAIVED DRUG TEST AND IN TREATMENT	2	6	15	31	36	20
# IN TREATMENT FROM SCREENING & TESTED POSITIVE	1	6	4	6	4	4
# IN TREATMENT FROM HP MATCH & TESTED POSITIVE	0	1	1	1	0	4
# REFERRED THAT COMPLETED TREATMENT (CMP)	0	0	1	1	0	0
# REFERRED THAT DID NOT NEED TREATMENT (ACM)	0	0	0	0	0	8
# REFERRED THAT DID NOT COMPLETE TREATMENT (RFA,RET,RTC)	0	0	8	14	0	9
# REFERRED THAT TA CASE CLOSED PRIOR TO TREATMENT COMPLETION (CLO)	1	9	6	21	24	15
DISQUALIFICATIONS						
FAILED TO COOPERATE WITH MANDATORY SCREENING QUESTIONS (MSQ)	0	8	28	27	30	19
FAILED TO PROVIDE A VALID SAMPLE (DNC)	0	0	1	0	0	0
DID NOT SHOW-UP FOR DRUG TEST (DNS)	2	75	139	196	66	191
DRUG TEST RETURNED POSITIVE RESULT (DTP)	0	0	0	0	0	0
FAILURE TO PARTICIPATE IN MANDATORY TREATMENT (TRP)	0	4	12	9	0	9
FAILURE TO COMPLETE MANDATORY TREATMENT (TRC)	0	0	0	1	0	3
DRUG TEST RETURNED POSITIVE RESULT - 6 MONTHS (DP6)	0	0	0	0	0	2
DID NOT SHOW-UP FOR DRUG TEST - 6 MONTHS (6NS)	0	0	2	11	0	2
FAILED TO PROVIDE A VALID SAMPLE - 6 MONTHS (6FC)	0	0	0	0	0	0
VIOLATION OR MISUSE OF TA FUNDS BY PROTECTIVE PAYEE (PPV)	0	0	0	0	0	0

Note: The figures above represent outcomes reported throughout the month. A Temporary Assistance (TA) participant may be included in one or more of the reporting categores during a given month. The process of drug testing TA participants involves a number of steps. For example, a participant may be referred for testing one month, scheduled to test the following month, and receive test results the month after being tested. Thus, results will not equal referrals in any given month.

### **SNAP**

Figure 3
SNAP Households

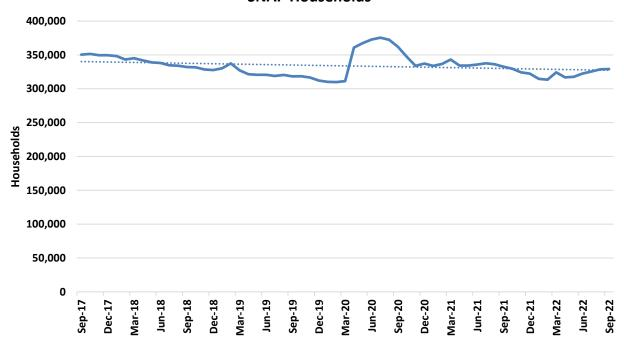
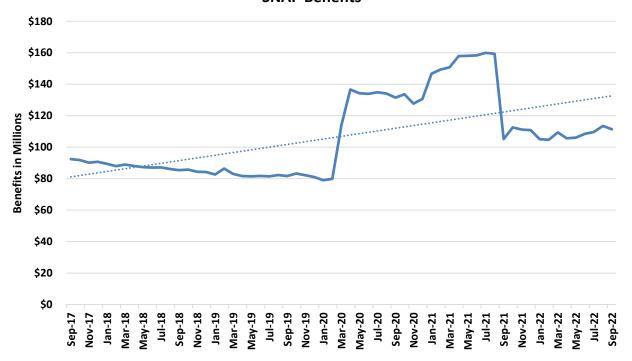


Figure 4
SNAP Benefits



## TABLE 7 SNAP PROGRAM PARTICIPATION SEPTEMBER 2022

					CHANGE	CHANGE	CHANGE
	CED 2022			CED 2024	FROM	FROM	FROM
	SEP-2022	AUG-2022	JUL-2022	SEP-2021	LAST MONTH	2 MONTHS AGO	LAST YEAR
APPLICATIONS RECEIVED	50,051	51,865	47,204	47,446	-3.5%		5.5%
APPLICATIONS APPROVED	31,970	33,305	30,348	30,626	-4.0%	5.3%	4.4%
APPLICATIONS REJECTED	17,555	18,989	14,757	22,843	-7.6%	19.0%	-23.1%
APPLICATIONS EXPEDITED	11,677	12,994	11,923	10,514	-10.1%	-2.1%	11.1%
AVERAGE DAYS TO PROCESS	15	15	14	19	0.6%	7.2%	-21.5%
HOUSEHOLDS RECEIVING	329,243	328,861	325,631	332,700	0.1%	1.1%	-1.0%
PERSONS RECEIVING	670,276	670,652	663,821	683,546	-0.1%	1.0%	-1.9%
CHILDREN	277,155	277,328	274,478	281,370	-0.1%	1.0%	-1.5%
DISABLED	96,764	97,377	97,345	105,529	-0.6%	-0.6%	-8.3%
ADULTS AGES 18-59	212,381	212,170	208,792	213,722	0.1%	1.7%	-0.6%
ADULTS AGE 60+	83,976	83,777	83,206	82,925	0.2%	0.9%	1.3%
TOTAL BENEFITS ISSUED	\$111,349,389	\$113,482,800	\$109,648,800	\$105,183,102	-1.9%	1.6%	5.9%
AVERAGE VALUE OF BENEFITS							
PER HOUSEHOLD	\$338.20	\$345.08	\$336.73	\$316.15	-2.0%	0.4%	7.0%
PER PERSON	\$166.12	\$169.21	\$165.18	\$153.88	-1.8%	0.6%	8.0%

# TABLE 8 SNAP APPLICATIONS SEPTEMBER 2022

	RECEIVED	APPROVED	REJECTED	PROCESSED	EXPEDITED APPLICATIONS
STATEWIDE	50,051	31,970	17,555	49,525	11,677
ADAIR	196	115	89	204	43
ANDREW	55	36	32	68	8
ATCHISON	30	15	16	31	3
AUDRAIN	221	144	74	218	49
BARRY	325	207	128	335	64
BARTON	96	50	42	92	19
BATES	107	68	40	108	17
BENTON	163	114	51	165	30
BOLLINGER	108	81	29	110	18
BOONE	1,243	746	486	1,232	300
BUCHANAN	1,009	644	331	975	258
BUTLER	649	413	235	648	149
CALDWELL	57	40	17	57	6
CALLAWAY	293	170	110	280	43
CAMDEN	246	133	109	242	56
CAPE GIRARDEAU	732	427	264	691	159
CARROLL	55	32	22	54	13
CARTER	81	53	27	80	18
CASS	556	316	201	517	125
CEDAR	112	77	49	126	14
CHARITON	51	32	16	48	8
CHRISTIAN	452	282	173	455	92
CLARK	45	35	15	50	14
CLAY	1,156	702	446	1,148	284
CLINTON	110	62	51	113	21
COLE	523	335	228	563	129
COOPER	116	69	38	107	19
CRAWFORD	244	154	93	247	43
DADE	58	49	11	60	9
DALLAS	126	81	43	124	29
DAVIESS	39	25	16	41	8
DE KALB	51	34	21	55	6
DENT	127	82	53	135	24
DOUGLAS	114	81	25	106	19
DUNKLIN	461	335	168	503	95
FRANKLIN	668	406	242	648	138
GASCONADE	82	52	30	82	23
GENTRY	26	16	12	28	2
GREENE	2,635	1,671	921	2,592	683
GRUNDY	80	49	27	76	14
HARRISON	61	45	19	64	11
HENRY	211	125	73	198	39
HICKORY	60	46	19	65	9
HOLT	20	11	11	22	2
HOWARD	61	27	26	53	9
HOWELL	453	310	127	437	69
IRON	101	68	32	100	26
JACKSON	7,267	4,657	2,502	7,159	1,910
JASPER	1,294	821	484	1,305	312
JEFFERSON	1,266	822	451	1,273	288
JOHNSON	332	206	136	342	82
KNOX	25	15	110	26	8
LACLEDE	363	246	138	384	75
LAFAYETTE	200	142	70	212	35
LAWRENCE	331	217	124	341	64
LEWIS	48	33	29	62	5
LINCOLN	347	225	143	368	67
LINN	102	58	28	86	15
	110	64	47		19
LIVINGSTON	110	64	47	111	19

# TABLE 8 SNAP APPLICATIONS SEPTEMBER 2022

					EXPEDITED
	RECEIVED	APPROVED	REJECTED	PROCESSED	APPLICATIONS
MACON	95	74	41	115	18
MADISON	146	91	48	139	39
MARIES	50	28	25	53	7
MARION	310	198	103	301	73
MCDONALD	211	124	65	189	42
MERCER	17	7	3	10	1
MILLER	214	134	86	220	32
MISSISSIPPI	210	135	77	212	42
MONITEAU	65	43	26	69	8
MONROE	57	30	23	53	8
MONTGOMERY	98	60	34	94	20
MORGAN	169 216	123 130	55 85	178 215	30 36
NEW MADRID NEWTON	472	281	167	448	93
NODAWAY	100	47	53	100	93
OREGON	113	89	37	126	24
OSAGE	50	27	21	48	6
OZARK	83	55	28	83	14
PEMISCOT	340	230	81	311	70
PERRY	122	79	42	121	31
PETTIS	442	273	152	425	99
PHELPS	391	258	154	412	89
PIKE	126	80	46	126	24
PLATTE	340	231	131	362	88
POLK	232	151	87	238	39
PULASKI	378	232	140	372	68
PUTNAM	42	31	9	40	6
RALLS	57	42	19	61	5
RANDOLPH	207	124	79	203	34
RAY	120 78	85	47	132 70	20
REYNOLDS RIPLEY	168	48 118	55 55	173	21 32
SALINE	204	126	67	173	46
SCHUYLER	25	19	8	27	3
SCOTLAND	25	24	4	28	7
SCOTT	536	349	183	532	117
SHANNON	96	71	24	95	15
SHELBY	51	31	21	52	6
ST CHARLES	1,128	690	414	1,104	230
ST CLAIR	96	51	31	82	17
ST FRANCOIS	749	471	256	727	146
ST LOUIS CITY	4,946	3,294	1,522	4,816	1,371
ST LOUIS COUNTY	7,534	4,871	2,562	7,433	1,922
STE GENEVIEVE	87	52	30	82	14
STODDARD	358	215	108	323	65
STONE	216	137	67	204	55
SULLIVAN	50	38	14	52	13
TANEY	548	326	208	534	106
TEXAS	223	144	61	205	39
VERNON	208	128	78 77	206	45
WARREN WASHINGTON	207 288	119 193	108	196 301	40 58
WAYNE	124	91	47	138	31
WEBSTER	249	148	101	249	60
WORTH	6	6	6	12	1
WRIGHT	218	136	66	202	42
NOT AVAILABLE	10	11	0	11	3
	10		0	11	

# TABLE 9 SNAP PARTICIPATION SEPTEMBER 2022

			TOTAL	AVERAGE	AVERAGE
			BENEFITS	BENEFITS	BENEFITS
	HOUSEHOLDS	PERSONS	ISSUED	PER HOUSEHOLD	PER PERSON
STATEWIDE	329,243	670,276	\$111,349,389	\$338.20	\$166.12
ADAIR	1,180	2,371	\$369,868	\$313.45	\$156.00
ANDREW	442	948	\$149,868	\$339.07	\$158.09
ATCHISON	166	363	\$53,316	\$321.18	\$146.87
AUDRAIN	1,327	2,754	\$443,650	\$334.33	\$161.09
BARRY	2,279	4,963	\$776,750	\$340.83	\$156.51
BARTON	657	1,436	\$219,927	\$334.74	\$153.15
BATES	771	1,604	\$255,248	\$331.06	\$159.13
BENTON	1,202	2,345	\$369,045	\$307.03	\$157.38
BOLLINGER	814	1,788	\$276,447	\$339.62	\$154.61
BOONE	7,547	15,366	\$2,543,584	\$337.03	\$165.53
BUCHANAN	6,478	13,139	\$2,203,643	\$340.17	\$167.72
BUTLER	4,300	8,621	\$1,379,422	\$320.80	\$160.01
CALDWELL	343	768	\$113,498	\$330.90	\$147.78
CALLAWAY	1,828	3,848	\$614,960	\$336.41	\$159.81
CAMDEN	1,595	3,353	\$546,114	\$342.39	\$162.87
CAPE GIRARDEAU	4,381	8,990	\$1,501,258	\$342.67	\$166.99
CARROLL	377	761	\$113,735	\$301.69	\$149.46
CARTER	520	1,145	\$173,961	\$334.54	\$151.93
CASS	3,247	6,915	\$1,135,791	\$349.80	\$164.25
CEDAR	947	1,995	\$304,881	\$321.94	\$152.82
CHARITON	280	586	\$83,733	\$299.05	\$142.89
CHRISTIAN	2,637	5,918	\$943,688	\$357.86	\$159.46
CLARK	286	664	\$98,129	\$343.11	\$147.78
CLAY	7,214	15,662	\$2,617,490	\$362.83	\$167.12
CLINTON	612	1,401	\$216,110	\$353.12	\$154.25
COLE	3,433	7,180	\$1,187,512	\$345.91	\$165.39
COOPER	705	1,403	\$214,113	\$303.71	\$152.61
CRAWFORD	1,557	3,264	\$500,060	\$321.17	\$153.20
DADE	390	788	\$117,399	\$301.02	\$148.98
DALLAS	991	2,094	\$324,567	\$327.51	\$155.00
DAVIESS	332	721	\$106,654	\$321.25	\$147.92
DE KALB	352	646	\$95,864	\$272.34	\$148.40
DENT	1,148	2,402	\$361,289	\$314.71	\$150.41
DOUGLAS	835	1,770	\$275,705	\$330.19	\$155.77
DUNKLIN	3,831	7,933	\$1,278,068	\$333.61	\$161.11
FRANKLIN	4,215	8,725	\$1,426,813	\$338.51	\$163.53
GASCONADE	563	1,159	\$162,294	\$288.27	\$140.03
GENTRY	223	475	\$72,626	\$325.68	\$152.90
GREENE	16,349	31,996	\$5,311,862	\$324.90	\$166.02
GRUNDY	566	1,172	\$176,492	\$311.82	\$150.59
HARRISON	450	961	\$141,271	\$313.94	\$147.00
HENRY	1,460	2,858	\$441,301	\$302.26	\$154.41
HICKORY	555	1,184	\$169,285	\$305.02	\$142.98
HOLT	158	337	\$48,268	\$305.50	\$143.23
HOWARD	360	763	\$115,665	\$321.29	\$151.59
HOWELL	3,431	7,371	\$1,124,099	\$327.63	\$152.50
IRON	866	1,715	\$272,754	\$314.96	\$159.04
JACKSON	46,482	94,542	\$16,459,851	\$354.11	\$174.10
JASPER	8,194	16,839	\$2,707,475	\$330.42	\$160.79
JEFFERSON	8,286	17,214	\$2,915,044	\$351.80	\$169.34
JOHNSON	1,740	3,571	\$580,373	\$333.55	\$162.52
KNOX	162	337	\$50,263	\$310.26	\$149.15
LACLEDE	2,363	5,207	\$828,579	\$350.65	\$159.13
LAFAYETTE	1,416	3,017	\$469,005	\$331.22	\$155.45
LAWRENCE	2,184	4,715	\$747,172	\$342.11	\$158.47
LEWIS	345	731	\$106,164	\$307.72	\$145.23
LINCOLN	2,377	5,184	\$853,267	\$358.97	\$164.60
LINN	644	1,297	\$191,823	\$297.86	\$147.90
LIVINGSTON	682	1,297	\$199,233	\$292.13	\$153.61

# TABLE 9 SNAP PARTICIPATION SEPTEMBER 2022

			TOTAL	AVERAGE	AVERAGE
		DEDCOMO	BENEFITS	BENEFITS	BENEFITS
NAA CON	HOUSEHOLDS	PERSONS	ISSUED	PER HOUSEHOLD	PER PERSON
MACON	619	1,291	\$185,457	\$299.61	\$143.65
MADISON	1,022	2,018	\$312,653	\$305.92	\$154.93
MARIES	327	643	\$101,361	\$309.97	\$157.64
MARION	1,794	3,575	\$574,575	\$320.28	\$160.72
MCDONALD	1,295	3,086	\$482,403	\$372.51	\$156.32
MERCER	123	265	\$38,704	\$314.67	\$146.05
MILLER	1,325	2,799	\$437,998	\$330.56	\$156.48
MISSISSIPPI	1,486	2,871	\$463,217	\$311.72	\$161.34
MONITEAU	463	1,046	\$156,548	\$338.12	\$149.66
MONROE	358	747	\$116,511	\$325.45	\$155.97
MONTGOMERY	578	1,158	\$182,102	\$315.06	\$157.26
MORGAN	1,266	2,664	\$406,191	\$320.85	\$152.47
NEW MADRID	1,693	3,274	\$525,965	\$310.67	\$160.65
NEWTON	3,082	6,969	\$1,102,481	\$357.72	\$158.20
NODAWAY	594	1,213	\$173,443	\$291.99	\$142.99
OREGON	1,075	2,204	\$333,133	\$309.89	\$151.15
OSAGE	297	637	\$98,227	\$330.73	\$154.20
OZARK	685	1,390	\$222,511	\$324.83	\$160.08
PEMISCOT	2,387	4,824	\$790,671	\$331.24	\$163.90
PERRY	738	1,518	\$244,478	\$331.27	\$161.05
PETTIS	2,665	5,842	\$938,385	\$352.11	\$160.63
PHELPS	2,439	4,764	\$770,615	\$315.96	\$161.76
PIKE	867	1,864	\$284,261	\$327.87	\$152.50
PLATTE	1,901	4,305	\$737,550	\$387.98	\$171.32
POLK	1,738	3,745	\$577,832	\$332.47	\$154.29
PULASKI	2,152	4,743	\$751,118	\$349.03	\$158.36
PUTNAM	197	378	\$52,618	\$267.10	\$139.20
RALLS	356	776	\$119,560	\$335.84	\$154.07
RANDOLPH	1,604	3,247	\$517,806	\$322.82	\$159.47
RAY	930	2,097	\$332,785	\$357.83	\$158.70
REYNOLDS	620	1,240	\$190,465	\$307.20	\$153.60
RIPLEY	1,339	2,714	\$416,354	\$310.94	\$153.41
SALINE	1,265	2,600	\$410,362	\$324.40	\$157.83
SCHUYLER	195	381	\$50,338	\$258.14	\$132.12
SCOTLAND	160	332	\$47,858	\$299.11	\$144.15
SCOTT	3,701	7,300	\$1,183,968	\$319.90	\$162.19
SHANNON	812	1,777	\$267,297	\$329.18	\$150.42
SHELBY	261	569	\$81,963	\$314.04	\$144.05
ST CHARLES	7,167	14,795	\$2,481,713	\$346.27	\$167.74
ST CLAIR	636	1,265	\$197,434	\$310.43	\$156.07
ST FRANCOIS	5,105	10,087	\$1,623,403	\$318.00	\$160.94
ST LOUIS CITY	35,016	62,344	\$10,964,927	\$313.14	\$175.88
ST LOUIS COUNTY	49,291	101,828	\$17,790,265	\$360.92	\$174.71
STE GENEVIEVE	623	1,325	\$204,344	\$328.00	\$154.22
STODDARD	2,264	4,359	\$680,929	\$300.76	\$156.21
STONE	1,270	2,800	\$442,316	\$348.28	\$157.97
SULLIVAN	328	681	\$113,362	\$345.62	\$166.46
TANEY	3,201	6,560	\$1,046,525	\$326.94	\$159.53
TEXAS	1,533	3,245	\$490,594	\$320.94	\$151.18
VERNON	1,333	2,813	\$434,266	\$316.75	\$154.38
WARREN		2,909	\$496,506		\$170.68
	1,373			\$361.62	
WASHINGTON	2,225	4,522	\$726,190	\$326.38	\$160.59
WAYNE	1,143	2,229	\$346,118	\$302.82	\$155.28
WEBSTER	1,599	3,598	\$562,439	\$351.74	\$156.32
WORTH	80	164	\$24,557	\$306.96	\$149.74
WRIGHT	1,450	3,086	\$467,521	\$322.43	\$151.50

### TABLE 10 SNAP PERSONS SEPTEMBER 2022

	CHILDREN	DISABLED	ADULTS AGE 18-59	ADULTS AGE 60+	TOTAL PERSONS
STATEWIDE					
ADAIR	<b>277,155</b> 918	<b>96,764</b> 448	<b>212,381</b> 723	<b>83,976</b>	<b>670,276</b> 2,371
ANDREW	384	133	300	131	948
ATCHISON	151	47	100	65	363
AUDRAIN	1,152	461	832	309	2,754
BARRY	2,057	662	1,548	696	4,963
BARTON	580	221	447	188	1,436
BATES	615	239	505	245	1,604
BENTON	842	443	654	406	2,345
BOLLINGER	713	258	568	249	1,788
BOONE		2,506			
BUCHANAN	6,461 5,471	1,992	4,752 4,238	1,647 1,438	15,366 13,139
BUTLER	<del></del>				
CALDWELL	3,340	1,467	2,649 248	1,165	8,621 768
CALLAWAY	324 1,593	108 627		410	
CAMDEN	1,323	473	1,218	490	3,848
CAMIDEN  CAPE GIRARDEAU	<del></del>		1,067		3,353
	3,861	1,263	2,924	942	8,990
CARROLL	282	148	219	112	761
CARTER	468	166	350	161	1,145
CASS	3,029	911	2,174	801	6,915
CEDAR	757	343	610	285	1,995
CHARITON	236	99	165	86	586
CHRISTIAN	2,565	717	1,879	757	5,918
CLARK	294	97	197	76	664
CLAY	6,982	1,870	5,015	1,795	15,662
CLINTON	621	168	441	171	1,401
COLE	3,138	1,101	2,281	660	7,180
COOPER	556	248	381	218	1,403
CRAWFORD	1,279	545	1,008	432	3,264
DADE	282	140	235	131	788
DALLAS	793	362	610	329	2,094
DAVIESS	287	99	218	117	721
DE KALB	225	105	187	129	646
DENT	900	432	741	329	2,402
DOUGLAS	681	254	548	287	1,770
DUNKLIN	3,247	1,375	2,290	1,021	7,933
FRANKLIN	3,556	1,325	2,793	1,051	8,725
GASCONADE	428	216	351	164	1,159
GENTRY	202	69	131	73	475
GREENE	12,331	5,450	10,286	3,929	31,996
GRUNDY	456	207	348	161	1,172
HARRISON	378	165	251	167	961
HENRY	1,075	528	815	440	2,858
HICKORY	432	196	333	223	1,184
HOLT	131	51	98	57	337
HOWARD	313	124	226	100	763
HOWELL	2,922	1,171	2,306	972	7,371
IRON	600	316	537	262	1,715
JACKSON	41,451	11,217	31,347	10,527	94,542
JASPER	7,041	2,563	5,270	1,965	16,839
JEFFERSON	7,184	2,475	5,663	1,892	17,214
JOHNSON	1,442	548	1,198	383	3,571
KNOX	135	56	96	50	337
LACLEDE	2,190	802	1,564	651	5,207
LAFAYETTE	1,273	499	901	344	3,017
LAWRENCE	1,934	731	1,461	589	4,715
LEWIS	294	126	208	103	731
LINCOLN	2,294	818	1,566	506	5,184
LINN	470	247	376	204	1,297
LIVINGSTON	485	230	378	204	1,297

### TABLE 10 SNAP PERSONS SEPTEMBER 2022

			ADULTS	ADULTS	TOTAL
	CHILDREN	DISABLED	AGE 18-59	AGE 60+	PERSONS
MACON	504	202	414	171	1,291
MADISON	731	348	610	329	2,018
MARIES	231	129	182	101	643
MARION	1,395	646	1,060	474	3,575
MCDONALD	1,437	363	950	336	3,086
MERCER	107	37	74	47	265
MILLER	1,120	424	843	412	2,799
MISSISSIPPI	1,116	406	889	460	2,871
MONITEAU	459	151	302	134	1,046
MONROE	297	131	214	105	747
MONTGOMERY	456	205	343	154	1,158
MORGAN	1,011	448	783	422	2,664
NEW MADRID	1,266	550	977	481	3,274
NEWTON	3,040	851	2,299	779	6,969
NODAWAY	484	217	349	163	1,213
OREGON	777	420	639	368	2,204
OSAGE	256	101	210	70	637
OZARK	496	219	440	235	1,390
PEMISCOT	1,995	780	1,447	602	4,824
PERRY	615	238	462	203	1,518
PETTIS	2,645	767	1,674	756	5,842
PHELPS	1,812	828	1,461	663	4,764
PIKE	784	289	514	277	1,864
PLATTE	2,083	459	1,379	384	4,305
POLK	1,468	663	1,102	512	3,745
PULASKI	2,001	695	1,530	517	4,743
PUTNAM	140	55	103	80	378
RALLS	320	139	231	86	776
RANDOLPH	1,286	555	996	410	3,247
RAY	931	282	649	235	2,097
REYNOLDS	452	199	387	202	1,240
RIPLEY	1,004	462	819	429	2,714
SALINE	1,083	440	758	319	2,600
SCHUYLER	131	71	107	72	381
SCOTLAND	124	59	105	44	332
SCOTT	2,939	1,264	2,137	960	7,300
SHANNON	678	225	572	302	1,777
SHELBY	241	92	168	68	569
ST CHARLES	6,411	2,174	4,491	1,719	14,795
ST CLAIR	454	225	355	231	1,265
ST FRANCOIS	3,769	1,869	3,150	1,299	10,087
ST LOUIS CITY	23,276	8,978	20,150	9,940	62,344
ST LOUIS COUNTY	44,793	12,295	33,406	11,334	101,828
STE GENEVIEVE	553	200	399	173	1,325
STODDARD	1,617	768	1,285	689	4,359
STONE	1,141	361	906	392	2,800
SULLIVAN	279	105	210	87	681
TANEY	2,548	921	2,122	969	6,560
TEXAS	1,250	531	985	479	3,245
VERNON	1,081	541	847	344	2,813
WARREN	1,274	440	856	339	2,909
WASHINGTON	1,673	799	1,446	604	4,522
WAYNE	767	433	641	388	2,229
WEBSTER	1,533	513	1,094	458	3,598
WORTH	65	23	47	29	164
WRIGHT	1,207	497	912	470	3,086
NOT AVAILABLE	125	23	75	5	228

This page is intentionally left blank.

### **MO HEALTHNET**

# TABLE 11 MO HEALTHNET ELIGIBILITY SEPTEMBER 2022

					CHANGE FROM	CHANGE FROM	CHANGE FROM
** * * * * * * * * * * * * * * * * * * *	SEP-2022	AUG-2022	JUL-2022	SEP-2021	LAST MONTH	2 MONTHS AGO	LAST YEAR
** APPLICATIONS			•				
MAGI							
APPLICATIONS RECEIVED	15,591	17,839	15,567	13,886		0.2%	12.3%
APPLICATIONS APPROVED	17,311	23,020	14,880	2,133	-24.8%	16.3%	711.6%
APPLICATIONS REJECTED	4,473	4,789	2,510	18	-6.6%	78.2%	750.0%
APPLICATIONS WITHDRAWN	9,142	10,970	7,311	403	-16.7%	25.0%	168.5%
APPLICATIONS PENDING	6,018	19,933	35,393	18,649	-69.8%	-83.0%	-67.7%
AVERAGE DAYS TO PROCESS	41	79	106	18	-47.7%	-61.1%	133.5%
NON-MAGI							
APPLICATIONS RECEIVED	8,077	9,182	6,749	6,198	-12.0%	19.7%	30.3%
APPLICATIONS APPROVED	2,329	2,696	2,582	2,410	-13.6%	-9.8%	-3.4%
APPLICATIONS REJECTED	4,878	4,965	5,396	3,167	-1.8%	-9.6%	54.0%
APPLICATIONS PENDING	7,145	6,467	5,147	10,208	10.5%	38.8%	-30.0%
AVERAGE DAYS TO PROCESS	70	82	92	55	-14.1%	-23.7%	28.6%
мнсс							
APPLICATIONS RECEIVED	78	64	69	72	21.9%	13.0%	8.3%
APPLICATIONS APPROVED	74	73	58	74	1.4%	27.6%	0.0%
DEPT. OF MENTAL HEALTH	0	0	0	0	0.0%	0.0%	0.0%
JUVENILE COURT	29	18	23	31	61.1%	26.1%	-6.5%
DIV. OF YOUTH SERVICES	45	55	35	43	-18.2%	28.6%	4.7%
VOLUNTARY PLACEMENTS	0	0	0	0	0.0%	0.0%	0.0%
APPLICATIONS REJECTED	3	1	6	1	200.0%	-50.0%	200.0%
APPLICATIONS PENDING	6	5	10	4	20.0%	-40.0%	50.0%
** PERSONS ELIGIBLE/PAYMENTS							
MHK NON-CHIP POVERTY CHILDREN	330,374	330,363	327,263	335,563	0.0%	1.0%	-1.5%
MHK CHIP NON-PREMIUM CHILDREN	449	450	463	662	-0.2%		-32.2%
MHK CHIP PREMIUM CHILDREN	28,568	28,438	28,438	32,558			-12.3%
MHF PARENTS/CARETAKERS	110,048	109,958	105,058	95,574	0.1%		15.1%
MHF CHILDREN	221,527	219,461	217,770	200,668	0.9%		10.4%
TMH PARENTS/CARETAKERS	52	32	35	16			225.0%
TMH CHILDREN	186	197	384	48	-5.6%	-51.6%	287.5%
MHK/MHF/TMH FAMILIES	325,419	322,636	317,715	302,009	0.9%	2.4%	7.8%
MHK/MHF/TMH PARENTS/CARETAKERS	110,100	109,990	105,093	95,590	0.1%		15.2%
MHK/MHF/TMH CHILDREN	581,104	578,909	574,318	569,499	0.4%		2.0%
NEW/RODNS	102 502	101 121	96,996	76,700	2 40/	6 70/	34.9%
NEWBORNS SHOW ME HEALTHY BABIES	103,503 5,177	101,121 5,085	4,989	76,700 8,974	2.4% 1.8%		-42.3%
	2,2.,		.,223	3,2.1			
PE FOR KIDS	350	385	272	174	-9.1%	28.7%	101.1%
MO HEALTHNET FOR PREGNANT WOMEN	36,878	41,179	39,857	63,868	-10.4%	-7.5%	-42.3%
ADULT EXPANSION	263,380	243,595	212,833	0	8.1%	23.7%	0.0%

# TABLE 11 MO HEALTHNET ELIGIBILITY SEPTEMBER 2022

	SEP-2022	AUG-2022	JUL-2022	SEP-2021	CHANGE FROM LAST MONTH	CHANGE FROM 2 MONTHS AGO	CHANGE FROM LAST YEAR
** PERSONS ELIGIBLE/PAYMENTS		700 2022				2 WORTHS AGO	
EXTENDED WOMEN'S HEALTH	4,798	4,839	4,990	11,487	-0.8%	-3.8%	-58.2%
UNINSURED WOMEN'S HEALTH	9,424	9,376	9,320	36,976	0.5%	1.1%	-74.5%
ВССТ	2,236	2,239	2,252	2,296	-0.1%	-0.7%	-2.6%
BCCT-PRESUMPTIVE ELIGIBILITY	31	30	25	48	3.3%	24.0%	-35.4%
мнсс	1,548	1,538	1,523	1,219	0.7%	1.6%	27.0%
DEPT. OF MENTAL HEALTH	0	0	0	0	0.0%	0.0%	0.0%
JUVENILE COURT	157	161	187	168	-2.5%	-16.0%	-6.5%
DIV. OF YOUTH SERVICES	1,391	1,377	1,336	1,051	1.0%	4.1%	32.4%
VOLUNTARY PLACEMENTS	0	0	0	0	0.0%	0.0%	0.0%
SSI-SP	15	15	17	17	0.0%	-11.8%	-11.8%
SSI-SP PAYMENTS	\$364	\$364	\$388	\$384	0.0%	-6.2%	-5.2%
SP ONLY	5	5	5	5	0.0%	0.0%	0.0%
SP ONLY PAYMENTS	\$296	\$296	\$296	\$296	0.0%	0.0%	0.0%
BLIND PENSION	2,510	2,516	2,542	2,617	-0.2%	-1.3%	-4.1%
BLIND PENSION PAYMENTS	\$1,879,740	\$1,881,869	\$1,902,990	\$1,961,094	-0.1%	-1.2%	-4.1%
SUPPLEMENTAL AID TO THE BLIND	1,016	1,017	1,017	1,047	-0.1%	-0.1%	-3.0%
SUPPLEMENTAL AID TO THE BLIND PAYMENTS	\$627,842	\$628,541	\$631,255	\$638,683	-0.1%	-0.5%	-1.7%
SPENDDOWN	30,851	30,938	31,007	31,939	-0.3%	-0.5%	-3.4%
NON-SPENDDOWN	181,391	181,139	180,687	177,255	0.1%	0.4%	2.3%
TICKET TO WORK NON-PREMIUM	384	391	392	380	-1.8%	-2.0%	1.1%
TICKET TO WORK PREMIUM	1,732	1,745	1,748	1,873	-0.7%	-0.9%	-7.5%
NURSING CARE	6,503	6,512	6,497	6,591	-0.1%	0.1%	-1.3%
RCF-II	4,798	4,817	4,824	4,795	-0.4%	-0.5%	0.1%
RCF-I	1,582	1,571	1,547	1,663	0.7%	2.3%	-4.9%
SNF-ICF	123	124	126	133	-0.8%	-2.4%	-7.5%
NURSING CARE PAYMENTS	\$1,968,885	\$1,966,936	\$1,963,017	\$1,966,859	0.1%	0.3%	0.1%
RCF-II	\$1,605,665	\$1,605,693	\$1,607,514	\$1,587,207	0.0%	-0.1%	1.2%
RCF-I	\$315,001	\$312,923	\$306,159	\$328,102	0.7%	2.9%	-4.0%
SNF-ICF	\$48,219	\$48,320	\$49,344	\$51,550		-2.3%	-6.5%
QMB	13,376	13,337	13,341	13,397	0.3%	0.3%	-0.2%
SLMB	23,162	23,105	23,099	23,134		0.3%	0.1%
VENDOR	35,149	34,941	34,535	35,904			-2.1%

# TABLE 12 MAGI APPLICATIONS HOW RECEIVED SEPTEMBER 2022

STATEMIDE 2,796 8,629 1,370 2,796 15,591 ADDAIR 14 32 9 21 76 ANDRIW 7 16 32 9 21 76 ANDRIW 7 16 33 3 6 6 6 18 ANDRAW 114 33 16 6 6 18 BARRY 19 52 12 35 118 BARRY 8 33 2 10 53 BOLLINGER 8 33 2 10 53 BOLLINGER 5 5 7 2 13 22 BOLLINGER 16 91 8 48 163 BOLONE 8 11 254 33 68 433 BUCHANAN 27 126 23 75 251 BUTLER 16 91 8 48 163 CALLAWAY 19 69 9 19 19 116 CALLAWAY 19 69 9 19 19 116 CALLAWAY 19 69 9 19 19 116 CALLAWAY 19 69 9 19 10 116 CALLAWAY 19 69 9 19 19 116 CALLAROLL 5 5 13 6 1 199 CARFGIRANDEAU 30 55 13 61 199 CARFGIRANDEAU 30 55 13 61 199 CARFGIRANDEAU 40 15 5 13 2 3 3 22 CARROLL 5 5 13 2 2 3 22 CARROLL 5 5 13 2 2 3 22 CARROLL 5 5 13 6 1 199 CARROLL 5 5 13 2 2 3 22 CARROLL 5 5 13 2 2 3 22 CARROLL 5 5 13 6 1 199 CALLAWAY 19 60 7 8 20 6 14 556 CHARITION 1 1 10 2 1 1 14 CHARITION 1 1 10 2 1 1 14 CLARK 1 6 4 4 4 15 CLARA 127 256 36 49 466 CLINTON 6 16 6 4 3 3 29 CODER 5 2 1 4 8 3 39 CODER 5 2 1 4 8 3 39 CODER 5 2 1 4 8 33 CODER 5 2 1 4 8 33 CODER 5 19 4 2 2 3 CODER 6 5 7 16 10 1 3 1 1 1 1 1 1 1 1 1 1 1 1 1 1 1 1		FFM	ONLINE	PHONE	PAPER/FAX	TOTAL
ADAIR ADAIR ANDREW 7 16 7 16 7 16 7 16 7 16 7 16 36 36 ANDREW 7 116 7 16 17 16 17 16 17 16 17 16 17 16 17 16 17 16 17 16 17 16 17 16 17 16 17 16 17 18 18 16 21 18 ARARON ALUDRAIN 14 33 16 21 34 16 21 34 BARRY 19 19 52 11 11 11 28 BARTON 7 19 11 11 11 28 BARTON 7 19 11 11 11 28 BARTON 5 8 33 2 10 10 33 BENTON 5 37 9 18 69 BOLLINGER 5 5 7 2 13 32 BOLLINGER 5 5 7 2 13 32 BOLLINGER 5 5 7 2 13 32 BOLLINGER 5 16 17 33 33 68 436 BUCHANAN 127 126 13 11 33 23 CALDWELL 16 13 11 33 23 CARTOR 2APPENDE CARFER 33 9 0 8 20 CARTER 34 10 11 10 10 11 10 10 11 11 10 11 11 10 11 11	STATEWIDE				ļ	
ANDREW 7 16 7 6 33 ATCHISON 3 3 6 6 6 6 18 ALDRAIN 14 33 16 21 84 BARRY 19 52 12 35 118 BARRY 19 52 12 35 118 BARRY 19 52 12 35 118 BARRY 19 52 12 35 128 BARRY 19 1 1 1 28 BOLILINGER 5 5 5 2 13 2 23 BOUNGER 1 1 254 33 3 68 436 BUCHANAN 27 1 16 91 8 48 48 163 CALLWRIL 6 6 13 1 3 3 23 CALLWRIL 6 6 13 1 3 3 23 CALLWRIY 19 69 9 9 19 116 CAMDEN 9 9 82 6 30 127 CAPE GIRADEAU 30 55 13 61 159 CARROLL 5 13 2 3 23 CARROLL 5 13 2 3 23 CARROLL 5 13 2 3 23 CASS 5 77 106 17 35 215 CARROLL 5 1 1 10 2 1 1 14 CHRISTIAN 4 40 116 14 46 216 CLARK 1 1 6 4 4 4 15 CLARK 1 1 6 4 4 8 8 89 COUPER 22 93 12 26 13 COUPER 22 93 12 26 15 COUPER 25 13 2 26 15 COUPER 5 5 11 3 1 2 10 COUPER 5 5 11 3 1 3 2 3 3 CRAWFORD 10 57 4 8 8 79 DADE 10 17 4 16 44 CALLAS 1 2 37 5 7 6 11 DALLAS 1 2 3 7 5 7 61 DALLAS 1 3 9 0 7 7 19 DENT 4 1 17 4 16 41 DALLAS 1 2 7 7 64 DALLAS 1 3 9 0 7 7 19 DENT 4 1 17 4 16 14 DALLAS 1 1 1 1 1 1 1 1 1 1 1 1 1 1 1 1 1 1 1		-			· · · · · · · · · · · · · · · · · · ·	
ATCHISON  3 3 6 6 6  18 AUDRAIN  14 33 16 21 84  BARRY  19 52 12 35 118  BARTON  7 19 1 1 1 28  BARTON  5 37 9 18 66  BENTON  5 37 9 18 66  BOONE  81 254 33 68 436  BUCHANAN  27 126 22 75  BUTLER  16 91 8 48 163  BUCHANAN  19 60 13 1 3 68 48 163  CALDWELL  6 13 1 3 3 68 48 163  CALLWAY  19 60 9 9 19 166  CAMDEN  9 82 6 30 127  CAPE GIRLARDAU  5 13 2 3 23  CARTER  2 3 9 0 8 22  CASS  5 7 106 17 35 215  CEEDAR  7 29 6 14 66  CARTER  3 9 0 8 22  CASS  5 7 106 17 35 215  CEEDAR  7 29 6 14 46  CLAY  11 10 2 1 146  CHARITON  1 10 2 1 146  CHARITON  1 10 2 1 146  CHARITON  1 10 2 1 146  CLAY  127 256 36 49 468  CLAY  CLAY  127 256 36 49 468  CLAY  CLAY  127 256 36 49 468  CLAY  CLAY  127 256 36 49 48  CRAWFORD  10 57 4 8 78  COUFE  5 21 4 8 78  COUFE  COUFE  5 21 4 8 78  COUFE  COUFE  5 7 6 61  COUFE  COUFE  5 9 6 14 1 11  COUFT  1 1 1 1 1 1 1 1 1 1 1 1 1 1 1 1 1 1 1						
AUDRAIN ADARAN ADARAN ADARAN ADARAN ADARAN ADARAN ADARAN ADARAN BARTY BARTY ADARAN BARTY BARTY ADARAN BARTY						
BARRY 19 52 12 35 118 BARTON 7 19 1 1 1 28 BARTON 7 19 1 1 1 1 28 BARTON 5 37 9 18 66 BOLINGER 5 5 5 2 13 25 BOONE 81 254 33 66 436 BUCHANAN 27 126 23 75 251 BUTLER 16 13 1 3 23 CALDWELL 6 13 1 3 23 CALLAWAY 19 69 9 19 116 CAMDEN 9 82 66 30 127 CACAPE GIRARDEAU 30 55 13 61 155 CARROLL 5 13 2 3 23 CARTER 3 9 0 8 22 CARTER 4 1 10 2 1 144 CHRISTIAN 40 116 14 46 216 CLARK 1 1 6 4 4 4 15 CLARK 1 1 6 4 4 8 216 CLARK 1 1 6 4 4 8 15 CLARK 1 1 6 8 4 8 8 8 8 8 8 8 8 8 8 8 8 8 8 8 8 8	-					
BARTON 7 19 1 1 28 BARTES 8 33 2 100 53 BENTYON 5 5 33 2 100 53 BOLLINGER 5 5 5 2 13 25 BOLLINGER 5 5 5 2 13 25 BOLLINGER 6 6 6 33 36 8 436 BUCHANAN 27 126 23 75 251 BUCHANAN 27 126 23 75 251 BUCHANAN 19 69 9 19 116 CALLWAY 19 69 9 19 116 CALLWAY 19 69 9 9 19 116 CALLWAY 19 69 9 10 116 CARPOGIRAPEAU 30 55 13 61 159 CARPOGIRAPEAU 30 55 13 61 159 CARROLL 5 13 2 3 23 CARROLL 5 13 2 2 3 22 CARROLL 5 1 3 2 2 3 22 CARROLL 5 1 1 1 10 CARROLL 5 1 1 1 10 CARROLL 7 1 1 1 10 CARROLL 7 1 1 1 10 CARROLL 7 1 1 1 1 10 CARROLL 7 1 1 1 1 1 1 1 1 1 1 1 1 1 1 1 1 1 1	ļ				<u> </u>	
BATES 8 33 2 10 55 BENTON 5 37 9 18 69 BOLLINGER 5 5 5 2 13 25 BOONE 81 254 33 66 436 BUCHANAN 27 126 23 75 251 BUTLER 16 91 8 48 163 CALDWELL 6 13 1 3 23 CALLAWAY 19 69 9 19 116 CAMDEN 9 82 6 30 127 CALLOWELL 5 13 2 3 23 CARTER 3 9 0 8 22 CASS 15 7 106 17 35 215 CARTER 3 9 0 8 20 CASS 57 106 17 35 215 CEDAR 7 29 6 14 55 CEDAR 7 29 6 14 55 CEDAR 7 29 6 14 55 CLARITON 1 10 2 1 14 CHRISTIAN 40 116 14 46 216 CLAY 127 256 36 49 468 CLAY 127 256 36 49 468 CLAY 127 256 36 49 468 CLOY 127 256 36 49 488 BOALLAS 12 37 5 7 61 DALLAS 12 37 5 7 61 DOUNKUN 18 5 155 11 30 251 CREENE 129 556 61 89 835 GRUNDY 1 1 15 3 10 29 HARRISON 1 19 99 7 10 133 HERRY 1 19 68 5 42 134 HERRY 1 19 68 5 7 6 133 HARRISON 1 19 99 7 10 133 HARRISON 1 19 99 7 10 133 HARRISON 1 19 99 7 10 133 HARRISON 1 1 4 0 0 2 7 7 HARRISON 1 1 4 0 0 2 7 7 HARRISON 1 1 4 0 0 2 7 7 HARRISON 1 1 4 0 0 2 7 7 HARRISON 1 1 1 1 1 1 1 1 1 1 1 1 1 1 1 1 1 1 1					ļ	
BENTON 5 37 9 18 66 BOLLINGER 5 5 5 2 13 255 BOLCHARAN 7 27 126 23 75 251 BUCHANAN 7 27 126 23 75 251 BUCHANAN 7 27 126 23 75 251 BUTER 16 91 8 48 18 16 CALDWELL 6 13 1 3 1 3 23 CALLAWAY 19 69 9 19 19 116 CAMDEN 9 82 6 30 127 CAPE GIRARDEAU 30 55 13 61 159 CARPOLL 5 13 2 3 23 CARROLL 5 13 2 3 323 CARROLL 5 13 2 1 3 52 CARROLL 5 13 2 1 3 52 CARROLL 5 1 3 1 2 2 3 22 CARROLL 5 1 4 4 4 6 52 CHARITION 1 1 10 2 1 1 14 CARROLL 1 6 4 4 4 15 CLARK 1 6 4 4 4 15 CLARK 1 6 4 4 4 15 CLARK 1 7 6 4 4 8 3 32 COLE 2 2 93 12 2 6 15 COLE 22 93 12 2 6 15 COLE 22 93 12 26 15 COLE 22 93 12 26 15 COLE 22 93 12 26 15 COLOPER 5 5 21 4 8 8 38 CRAWFORD 10 57 4 8 8 39 DADE 2 10 1 1 4 17 DALLAS 12 37 5 7 6 6 DALLAS 5 12 37 5 7 6 6 DOUGLAS 5 5 19 4 2 2 30 DOUNGLIN 18 6 5 11 38 12 DOUNGLIN 18 6 5 11 38 12 ENTRY 3 5 7 6 6 14 CARCONDER 1 1 1 1 1 1 1 1 1 1 1 1 1 1 1 1 1 1 1						
BOLINGER  81 254 33 68 436  80CNE  81 254 33 75 251  80TLER  16 91 8 48 48 163  CALLOWELL  6 13 1 3 3 33  CALLAWAY  19 69 9 9 19 19 116  CAMDEN  9 82 6 30 127  CARFGIRARDEAU  30 55 13 61 159  CARFGIRARDEAU  5 13 2 3 23  CARFERR  3 9 0 8 22 3 23  CASS  57 106 17 35 225  CEDAR  7 29 6 14 56  CHARITON  1 10 2 1 1  CHRISTIAN  40 116 14 46 216  CLARK  1 1 6 4 4 4 15  CLARK  1 1 6 6 4 4 4 15  CLARK  1 1 6 6 4 4 4 15  CLARY  1 17 256 36 49 468  CLINTON  6 16 16 4 3 29  CODER  CODER  5 21 4 8 39  COOPER  5 21 4 8 8 38  CRAWFORD  10 57 4 1 8 79  DALLAS  12 37 5 7 61  DALLAS  13 9 0 7 19  DENT  4 17 4 16 41  16 41  DOUGLAS  5 19 4 2 3  DALLAS  12 37 5 7 61  DALLAS  13 9 0 7 19  DENT  4 17 4 16 41  10 2 10 26  DE KALB  3 9 0 7 19  DENT  4 17 4 16 41  10 2 10 26  DE KALB  3 9 0 7 19  DENT  4 11 13 3 12  DALLAS  12 37 5 7 61  DALLAS  13 9 0 0 7 19  DENT  4 10 2 10 2 2 10  DENT  4 11 10 2 10 2 2 10  DENT  4 11 10 2 10 2 2 10  DENT  4 11 10 2 10 2 2 10  DENT  4 11 10 2 10 2 2 10  DENT  4 11 10 2 10 2 2 10  DENT  4 11 10 2 10 2 2 10  DENT  4 11 10 2 10 2 2 10  DENT  4 11 10 2 2 10 0 26  DENT  4 11 10 2 10 2 2 10  DENT  4 11 10 2 2 10 0 26  DENT  4 11 10 2 2 10 0 26  DENT  4 11 10 2 2 10 0 26  DENT  4 11 10 2 2 10 0 26  DENT  4 11 10 10 2 2 11  DENT  4 10 2 2 7 44  DENT  DENT  4 10 2 2 7 7 44  DENT  DENT  1 10 10 2 2 11  DENT  1 10 10 2					ļ	ļ
BOONE						
BUCHANAN 27 126 23 75 251 BUTLER 16 91 8 48 163 CALDWELL 6 13 1 3 3 23 CALLAWAY 19 69 9 9 19 116 CARDON 9 82 6 30 127 CAPE GIRARDEAU 30 55 13 61 155 CARROLL 5 13 2 3 23 CARTER 3 9 0 8 22 CASS 57 106 17 35 215 CASS 57 106 17 35 215 CARTER 1 10 2 1 1 14 CHRISTIAN 40 116 14 46 216 CLAY 127 256 36 49 468 CLAY 127 256 36 49 468 CLINTON 6 16 16 4 3 25 COOPER 5 21 4 8 38 COOPER 5 21 4 8 8 38 COOPER 5 21 5 5 7 66 COOPER 5 5 21 5 7 66 COOPER 5 5 5 5 5 7 6 60 COOPER 5 7 7 6 7 60 COOPER 5 7 7 7 6 7 7 6 7 7 6 7 7 6 7 7 6 7						
BUTLER 16 91 8 48 163 CALDWELL 6 13 1 3 3 23 CALLAWAY 19 66 9 9 19 116 CAMDEN 9 82 6 6 30 127 CAPE GIRARDEAU 30 55 13 661 159 CARROLL 5 13 2 3 23 CARTER 3 9 0 0 8 20 CASS 57 106 17 35 215 CEDAR 7 29 6 14 4 56 CHARITION 1 100 2 1 1 14 CHRISTIAN 40 116 14 46 216 CLAY 127 256 36 49 468 CLINTON 6 16 4 3 3 29 COIE 22 93 12 26 153 CRAWFORD 10 57 4 8 8 38 CRAWFORD 10 57 4 10 14 17 DAULES 4 10 17 4 16 16 14 DOUGLAS 5 19 4 2 30 DEKALB 3 9 0 7 19 DEKALB 3 9 0 7 19 DEKALB 3 9 0 7 19 DEKALB 3 19 0 7 19 DEKALB 3 10 2 10 1 26 CHARITION 1 1 10 2 1 1 1 1 1 1 1 1 1 1 1 1 1 1 1						
CALDWELL 6 13 1 3 23 CALLAWAY 19 66 9 9 19 116 CAMDEN 9 82 6 6 30 127 CAPE GIRARDEAU 30 55 13 61 159 CARROLL 5 13 2 3 23 CARTER 3 9 0 8 20 CASS 57 106 17 35 215 CEDAR 7 29 6 14 4 56 CHARITON 1 1 10 2 1 1 44 CHRISTIAN 40 116 14 46 216 CLARK 1 1 6 4 4 4 15 CLAY 127 256 36 49 468 CLAV 127 256 36 49 468 CLOPER 5 21 4 8 38 COOPER 5 21 4 8 8 38 COOPER 5 5 15 10 1 4 17 COOPER 6 6 16 6 4 17 COOPER 6 7 6 6 16 CEARWOORD 10 57 4 8 8 79 COOPER 10 5 7 4 8 8 79 COOPER 10 6 7 6 6 18 COOPER 10 7 19 COO	ļ					
CALLAWAY 19 69 9 19 19 116 CAMDEN 9 82 6 30 127 CARPE GIRARDEAU 30 55 13 61 155 CARROLL 5 13 2 3 23 CARTER 3 9 0 8 20 CARSCOLL 5 13 2 2 3 22 CARTER 3 9 0 8 20 CASS 57 106 17 35 215 CEDAR 7 29 6 14 56 CEDAR 7 29 6 14 56 CEDAR 7 7 29 6 14 46 CHARITON 1 1 10 2 1 1 14 CHRISTIAN 40 116 14 46 216 CLIARK 1 6 4 4 4 15 CLIAY 127 256 36 4 49 468 CLINTON 6 16 16 4 3 3 29 COLE 22 93 12 26 153 COOPER 5 21 4 8 8 38 CRAWFORD 10 57 4 8 8 79 DALLAS 12 37 55 7 66 DALLAS 12 37 55 7 61 DALLAS 15 19 4 2 30 DENT 4 17 4 16 41 DOUGLAS 5 19 4 2 30 DENT 4 17 4 16 41 DOUGLAS 5 19 4 2 30 DENT 4 17 4 16 41 DOUGLAS 5 19 4 2 30 DENT 4 17 4 16 41 DOUGLAS 5 19 4 2 30 DENT 4 17 4 16 41 DOUGLAS 5 19 4 2 30 DENT 4 1 15 3 10 29 GENTRY 3 5 1 1 1 30 251 GRAWFOND 4 1 15 3 10 29 HERNY 8 43 5 11 3 10 29 HERNY 8 43 5 11 3 10 29 HERNY 8 43 5 11 67 HERNY 8 6 5 198 33 112 38 HERNY 8 6 5 198 33 112 38 HERNY 8 6 5 5 198 33 112 38 HERNY 8 6 5 198 33 112 38 HERNY 8 6 5 198 33 112 38 HERNY 8 6 6 1 6 7 6 6 22 HAAPETER 11 67 3 9 9 9 7 10 10 135 HACKSON 19 99 7 10 10 122 HACKEDE 14 82 9 24 129 HACKEDE 14 82 9 24	-					
CAMDEN 9 82 6 30 127 CAPE GIRARDEAU 30 55 13 61 159 CARROLL 5 13 2 3 323 CARROLL 5 13 2 3 323 CARROLL 5 13 2 2 3 23 CARROLL 5 13 2 2 3 23 CARROLL 5 17 35 215 CARROLL 6 7 106 17 35 215 CARROLL 7 1 106 17 35 215 CEDAR 7 7 29 6 14 4 56 CHARITON 1 1 10 2 1 1 14 CLARK 1 1 6 4 4 4 15 CLARK 1 1 6 4 4 4 15 CLARK 1 1 6 4 4 4 15 CLAY 127 256 36 49 468 CLINTON 6 6 16 4 3 29 COLIE 22 93 12 26 135 COOPER 5 21 4 8 33 COOPER 5 21 4 8 8 33 COOPER 5 2 1 1 1 1 1 1 1 1 1 1 1 1 1 1 1 1 1 1						
CAPE GIRARDEAU 30 55 13 61 159 CARROLL 5 13 2 3 23 CARTER 3 9 0 8 8 20 CASS 57 106 17 35 215 CEDAR 7 29 6 14 56 CHARITON 1 1 10 2 1 1 14 CHRISTIAN 40 116 14 46 216 CLARK 1 6 4 4 15 CLAY 127 256 36 49 468 CLINTON 6 16 16 4 3 29 COLE 22 93 12 26 153 CRAWFORD 10 57 4 8 8 38 CRAWFORD 10 57 4 8 8 38 CRAWFORD 10 57 4 8 8 38 CRAWFORD 10 57 4 8 8 79 DADLE 2 10 1 4 4 17 DAVIESS 4 10 2 2 7 6 DAVIESS 4 10 2 2 10 2 6 DAVIESS 4 10 2 2 10 2 6 DAVIESS 4 10 2 2 10 26 CHAIR 1 1 8 56 11 38 123 FRANKLIN 18 55 155 11 38 123 FRANKLIN 18 56 11 38 123 FRANKLIN 18 55 155 11 30 25 GREVIRY 3 5 7 4 4 32 GREVIRY 3 5 7 5 7 6 DASCONADE 3 10 5 1 1 3 1 1 1 1 10 DUINKLIN 18 55 155 11 30 25 GREVIRY 3 5 7 6 1 1 3 1 1 1 1 1 1 1 1 1 1 1 1 1 1 1 1						
CARROLL 5 13 2 3 23 CARTER 3 9 0 8 20 CASS 57 106 17 35 215 CEDAR 7 7 29 6 14 56 CHARITON 1 10 2 1 144 CLARK 1 6 4 4 4 15 CLARK 1 1 6 4 4 4 15 CLAY 127 256 36 49 468 CLINTON 6 16 16 4 3 29 CLINTON 6 16 16 4 3 3 29 COLE 22 93 12 26 153 COOPER 5 21 4 8 38 CRAWFORD 10 57 4 8 79 DADE 2 10 1 4 4 17 DALLAS 12 37 5 7 61 DAVIESS 4 10 2 10 2 10 26 DE KALB 3 9 0 7 19 DENT 4 4 17 4 16 41 DOUGLAS 5 19 4 2 2 30 DUNKLIN 18 56 11 38 123 FRANKLIN 18 56 11 38 123 FRANKLIN 18 55 155 11 30 25 GREENE 129 556 61 89 835 GREINY 3 5 1 1 1 0 2 GENTRY 3 5 1 1 1 0 2 GENTRY 3 5 1 1 1 0 2 GENTRY 3 5 1 1 1 10 GENTRY 4 13 1 2 7 44 HOLT 2 3 3 0 2 7 14 HOWARD 3 3 1 2 7 14 HOWARD 3 3 1 1 2 7 14 HOWARD 4 13 1 2 7 14 HOWARD 3 3 1 1 2 7 14 HOWARD 3 3 8 1 1 3 15 HOWARD 3 3 8 1 1 3 3 16 HAGNON 1 1 4 4 0 2 2 7 7 HAARHSON 4 1 3 1 2 7 7 HAAR HOLT 2 1 3 0 2 2 7 HAARRISON 4 1 3 1 2 7 7 HAARRISON 9 6 229 57 43 425 HOWARD 3 3 8 1 1 3 3 15 HOWARD 3 3 8 1 1 3 3 15 HOWARD 3 3 8 1 1 3 3 12 HARRISON 9 9 9 7 1 10 125 HARRISON 1 1 4 0 0 2 2 7 7 HAARRISON 9 6 229 57 43 425 HARRISON 9 7 6 222 HARRISON 9 7					<b>}</b>	
CARTER 3 9 0 8 20 CASS 57 106 17 35 215 CEDAR 7 7 29 6 14 55 CHARITON 1 1 10 2 1 1 14 CHRISTIAN 40 116 14 46 216 CLARK 1 1 6 4 4 4 15 CLAY 127 256 36 49 468 CLINTON 6 16 16 4 3 29 CULINTON 6 16 4 3 29 CODER 7 5 21 4 8 79 DADIE 2 10 1 4 8 79 DADIE 2 10 1 4 8 79 DADIE 2 10 1 4 8 79 DALIAS 12 37 5 7 61 DAVIESS 4 10 2 10 2 10 26 DAVIESS 4 10 2 10 2 10 26 DENT 4 17 4 16 41 DOUGLAS 5 19 4 2 30 DENT 4 17 4 16 41 DOUGLAS 5 19 4 2 30 DUNKLIN 18 56 11 38 12 FRANKLIN 55 155 11 30 251 GRONDE 3 2 5 4 32 GRONDE 3 5 155 11 30 251 GRONDE 12 7 4 8 3 78 FRANKLIN 55 155 11 30 251 GRONDE 3 2 5 4 32 GRONDE 3 5 155 11 30 251 GRONDE 1 1 1 1 1 10 GREENE 129 556 61 89 835 GRUNDY 1 15 3 10 29 HARRISON 4 13 1 5 23 HERNY 8 43 5 11 3 15 HARRISON 4 13 1 5 23 HARRISON 5 15 19 6 1 3 10 29 HARRISON 4 13 1 5 5 23 HARRISON 5 1 15 3 10 29 HARRISON 6 1 13 3 15 HOWARD 3 8 1 1 3 15 HOWARD 3 8 1 1 3 15 HOWARD 3 8 1 1 3 15 HOWARD 3 1 9 9 7 10 135 KNOX 1 1 4 0 2 2 7 43 LACKSON 19 9 9 7 10 135 KNOX 1 1 4 0 2 2 7 42 LACKSON 19 9 9 7 10 135 KNOX 1 1 4 0 2 2 7 7 LACKSON 19 9 9 7 10 135 KNOX 1 1 4 0 2 2 7 LACKSON 19 9 9 7 10 135 KNOX 1 1 4 0 2 2 7 LACKSON 19 9 9 7 10 135 KNOX 1 1 4 0 2 2 7 LACKSON 19 9 9 7 10 135 KNOX 1 1 4 0 2 2 7 LACKSON 19 9 9 7 10 135 KNOX 1 1 4 0 2 2 7 LACKSON 19 9 9 7 10 135 KNOX 1 1 4 0 2 2 7 LACKSON 19 9 9 7 10 135 KNOX 1 1 4 0 2 2 7 LACKSON 19 9 9 7 10 135 KNOX 1 1 4 0 2 2 7 LACKSON 19 9 9 7 10 135 KNOX 1 1 4 0 2 2 7 LACKSON 19 9 9 7 10 135 KNOX 1 1 4 0 2 2 7 LACKSON 7 16 2 2 7 13 LAWRENCE 8 61 4 21 LAWRENCE 8 61 61 7 6 6 33 MACON 6 16 7 6 33						
CASS 57 106 17 35 215 CEDAR 7 29 6 14 56 14 56 CEDAR 1 1 10 2 2 1 1 14 CHRISTIAN 40 116 14 46 216 CLARK 1 1 6 4 4 4 15 CLARK 1 1 6 4 4 4 15 CLARK 1 1 6 4 4 4 15 CLARK 1 1 6 4 4 3 29 CLINTON 6 116 4 3 29 COLE 22 93 12 26 153 COLE 22 93 12 26 153 COOPER 5 21 4 8 38 CRAWFORD 10 57 4 8 79 DADE 2 10 1 4 4 17 DALLAS 12 37 5 7 6 1 1 4 17 DALLAS 12 37 5 7 6 1 1 4 17 DALLAS 12 37 5 7 6 1 1 4 17 DALLAS 12 37 5 7 6 1 1 1 1 1 1 1 1 1 1 1 1 1 1 1 1 1 1	CARROLL			2	<u> </u>	
CEDAR 7 29 6 14 56 CHARITON 1 10 2 1 1 14 CHRISTIAN 40 116 14 46 216 CLARK 1 1 6 4 4 4 15 CLAY 127 256 36 49 468 CLINTON 6 16 16 4 3 29 COLE 22 93 12 26 153 COOPER 5 21 4 8 38 COOPER 5 21 4 8 8 38 COOPER 5 21 6 4 8 79 DAALS 12 37 5 7 61 DAVIESS 4 10 2 2 10 1 4 4 17 DALLAS 12 37 5 7 61 DAVIESS 4 10 2 2 10 2 10 26 DE KALB 3 9 0 7 19 DENT 4 17 4 16 41 DOUGLAS 5 19 4 2 30 DUNKLIN 18 56 11 38 123 CRASCONADE 3 2 0 5 4 32 GRENTRY 3 5 1 1 1 10 GREENE 129 556 61 89 835 GRUNDY 1 1 15 3 10 29 HARRISON 4 13 1 5 23 HENRY 8 4 43 1 5 11 67 HOWARD 3 1 8 13 JACKSON 351 1,396 180 315 2,242 JASPER 45 198 33 112 38 JACKSON 351 1,396 180 315 2,242 JASPER 45 198 33 112 38 JACKSON 19 9 7 10 135 JACKSON 19 9 9 7 10	CARTER				·	20
CHARITON 1 1 10 2 1 1 14 CHRISTIAN 40 116 14 46 216 CLARK 1 1 6 4 4 4 15 CLAY 127 256 36 49 488 CLINTON 6 16 16 4 3 29 CLINTON 6 16 16 4 3 29 CODER 22 93 12 26 153 COOPER 5 21 4 8 38 CRAWFORD 10 57 4 8 79 DADE 2 10 1 1 4 17 DALLAS 112 37 5 7 61 DAVIESS 4 10 2 10 2 10 26 DE KALB 3 9 0 7 7 61 DAVIESS 4 10 2 2 10 2 10 26 DE KALB 3 9 0 7 7 19 DENT 4 17 4 16 41 DOUGLAS 5 19 4 2 30 DUNKLIN 18 56 11 38 123 FRANKLIN 55 155 11 30 251 GASCONADE 3 20 5 4 32 GRITHY 3 5 1 1 1 1 1 10 GREENE 129 556 61 89 835 GRUNDY 1 15 3 10 29 HARRISON 4 13 1 5 11 5 23 HENRY 8 43 5 11 5 11 67 HOWARD 3 8 1 1 3 15 HOWARD 3 1 8 1 1 3 15 HOWARD 3 1 8 1 1 3 15 HOWARD 3 1 1,396 180 315 2,242 JASPER 45 198 33 112 JASPER 45 198 33	CASS				35	215
CHRISTIAN	CEDAR	7	29	6	14	56
CLARK 1 1 6 4 4 4 15 CLAY 127 256 36 49 468 CLINTON 6 6 16 4 3 29 COLE 22 93 12 26 153 COOPER 5 21 4 8 338 CRAWFORD 10 57 4 8 79 DADE 2 10 1 4 47 DALLAS 12 37 5 7 61 DAVIESS 4 10 2 10 7 91 DENT 4 17 4 16 41 DOUGLAS 5 19 4 2 30 DUNKLIN 18 56 11 38 123 FRANKLIN 55 155 11 30 251 GASCONADE 3 20 5 4 32 GENTRY 3 5 1 1 1 1 10 GENERUL 19 556 61 89 835 GRUNDY 1 15 3 10 29 HARRISON 4 13 1 5 23 HARRISON 4 13 1 5 21 HENRY 8 43 5 11 3 15 HOWARD 3 8 1 1 3 15 HOWARD 3 1 1 1 30 JACKSON 351 1,396 180 315 2,242 JASPER 4 5 198 33 112 JASPER 6 4 199 9 7 10 135 JASPER 7 4 182 JASPER 7 10 12 13 3 10 JACKSON 351 1,396 180 315 2,242 JASPER 7 4 182 JASPER 7 7 6 222 JANACON 7 16 22 7 33 JACKSON 351 1,396 180 315 2,242 JASPER 7 4 182 JASPER 7 4 182 JASPER 7 5 7 6 222 JASPER 7 5 7 6 222 JASPER 7 7 6 222 JANACON 7 16 22 7 33 JACKSON 351 1,396 180 315 2,242 JASPER 7 4 182 JASPER 7 5 7 6 222 JANACON 7 16 22 7 33 JACKSON 351 1,396 180 315 2,242 JASPER 7 4 182 JASPER 7 5 7 6 222 JANACON 7 16 22 7 33 JACKSON 351 1,396 180 315 2,242 JASPER 8 4 5 7 6 222 JANACON 7 16 22 7 33 JANACON 7 16 27 7 33	CHARITON	1	10	2	1	14
CLAY 127 256 36 49 468 CLINTON 6 16 16 4 3 29 COJE 22 93 12 26 153 COOPER 5 21 4 8 38 CRAWFORD 10 57 4 8 79 DADE 2 10 1 4 17 DALLAS 12 37 5 7 61 DAVIESS 4 10 2 10 2 10 26 DE KALB 3 9 0 7 19 DENT 4 16 41 17 4 16 41 17 DOUGLAS 5 19 4 2 30 DUNKLIN 18 56 11 38 123 GRANTOND 3 20 5 4 325 GRANTOND 3 5 15 11 30 251 GRASCONADE 3 20 5 4 325 GRENTRY 3 5 1 1 1 1 10 GREENE 129 556 61 89 835 GRUNDY 1 1 15 3 10 29 HICKORY 4 31 2 7 7 44 HICKORY 4 31 2 7 7 44 HOUT 2 3 3 5 1 1 3 10 COOPER 5 7 7 61 COOPER 7 7 6 7 61 COOPER 7 7 6 7 6 7 6 7 7 6 7 6 7 7 7 6 7	CHRISTIAN	40	116	14	46	216
CLINTON 6 16 16 4 3 29 COLE 22 93 12 26 153 COOPER 5 21 4 8 38 CRAWFORD 10 57 4 8 79 DADE 2 10 1 1 4 17 DALLAS 12 37 5 7 61 DALLAS 12 37 5 7 61 DALLAS 3 9 0 7 19 DENT 4 17 4 16 41 DOUGLAS 5 19 4 2 30 DUNKLIN 18 56 11 38 123 FRANKLIN 55 155 11 30 251 GRENTY 3 5 15 11 30 251 GRENTY 3 5 15 11 30 251 GRENTY 3 5 15 11 1 1 10 GREENE 129 556 61 89 835 GRUNDY 1 1 15 3 10 29 HARRISON 4 13 1 5 23 HENRY 8 43 5 11 67 HOWARD 3 8 1 3 15 HOWARD 3 8 1 3 3 15 HOWARD 3 1 6 1 1 3 3 15 HOWARD 4 5 19 4 2 7 38 JEFFERSON 96 229 57 43 425 JACKSON 19 9 7 10 135 KNOX 1 1 4 0 2 7 6 22 LINCOLN 31 70 10 22 133 LINN 3 11 70 10 22 133 MACON 6 6 16 7 6 6 22 MACON MACON 7 16 2 7 7 34 MACON 7 16 2 7 7 32	CLARK	1	6	4	4	15
COLE 22 93 12 26 153 COOPER 5 21 4 8 38 38 79 DADE 2 10 1 4 4 77 DALLAS 12 37 5 7 61 DAVIESS 4 10 2 10 2 10 26 DE KALB 3 9 0 7 119 DENT 4 17 4 16 41 DOUGLAS 5 19 4 2 30 DUNKLIN 18 56 11 38 123 GRANCON 19 99 556 61 89 835 GRIVDY 1 1 15 3 10 29 HARRISON 4 13 1 5 23 HEINRY 8 4 31 2 7 44 HOLT 2 3 0 2 7 44 HOUT 2 3 0 2 7 44 HOLT 2 3 0 2 7 7 44 HOLT 3 3 1 2 7 7 44 HOLT 4 3 1 2 7 7 44 HOLT 4 3 1 3 1 3 15 HOWELL 19 68 5 42 134 HOWELL 19 68 5 42 134 HOWELL 19 68 5 42 134 HOWELL 19 68 5 9 7 60 22 133 HERRY 4 5 7 6 2 22 HASPER 4 5 198 33 112 388 HEFFERSON 96 229 57 43 425 HERRON 19 99 7 10 135 HOWELL 19 67 3 9 9 90 HARRON 19 99 7 10 135 HOWELL 19 67 3 9 9 90 HARRON 19 99 7 10 122 133 HERRON 19 99 7 10 122 133 HOWELL 19 67 7 6 27 32 HOWELL 19 67 7 6 27 33 HOWELL 19 67 7 6 3 35	CLAY	127	256	36	49	468
COOPER 5 21 4 8 38 CRAWFORD 10 57 4 8 79 DADE 2 10 1 4 17 DALLAS 112 37 5 7 61 DAVIESS 4 10 2 10 2 10 26 DE KALB 3 9 0 7 19 DENT 4 17 4 16 41 DOUGLAS 5 19 4 2 30 DUNKLIN 18 56 11 38 123 FRANKLIN 55 155 11 30 251 GASCONADE 3 20 5 4 32 GREYPY 3 5 1 1 1 1 10 GREENE 129 556 61 89 835 GRUNDY 1 1 15 3 10 29 HARRISON 4 13 1 5 23 HARRISON 4 13 1 5 23 HILKORY 4 31 2 7 7 44 HOLT 2 3 8 1 5 11 67 HOWARD 3 8 1 3 15 JACKSON 351 1,396 180 315 2,242 JASPER 45 198 33 112 388 KNOX 1 1 4 82 9 24 129 LAFAPETTE 11 67 3 9 90 LAWFENCE 14 99 99 7 10 135 KNOX 1 1 4 82 9 24 129 LAFAPETTE 11 67 3 9 90 LAWFENCE 14 19 99 7 10 135 KNOX 1 1 4 82 9 24 129 LAFAPETTE 11 67 3 9 90 LAWFENCE 8 61 4 82 9 24 129 LAFAPETTE 11 67 3 9 90 LAWFENCE 8 61 4 22 77 LACLEDE 14 82 9 24 129 LAFAPETTE 11 67 3 9 90 LAWFENCE 8 61 4 21 99 LAFAPETTE 11 67 3 9 90 LAWFENCE 8 61 4 21 99 LAFAPETTE 11 67 3 9 90 LAWFENCE 8 61 4 21 99 LAFAPETTE 11 67 3 9 90 LAWFENCE 8 61 4 21 99 LAFAPETTE 11 67 3 9 90 LAWFENCE 8 61 4 21 99 LAFAPETTE 11 67 3 9 90 LAWFENCE 8 61 4 21 99 LAFAPETTE 11 67 3 9 90 LAWFENCE 8 61 4 21 99 LAFAPETTE 11 67 3 9 90 LAWFENCE 8 61 4 21 99 LAFAPETTE 11 67 3 9 90 LAWFENCE 8 61 4 21 99 LAFAPETTE 11 67 3 9 90 LAWFENCE 8 61 4 21 99 LAFAPETTE 11 67 3 9 90 LAWFENCE 8 61 4 21 99 LAFAPETTE 11 67 3 9 90 LAWFENCE 8 61 4 21 99 LAFAPETTE 11 67 3 9 90 LAWFENCE 7 6 22 LINCOLN 31 70 10 22 133 LINN 3 21 3 16 43	CLINTON	6	16	4	3	29
CRAWFORD         10         57         4         8         79           DADE         2         10         1         4         17           DALLAS         12         37         5         7         661           DAVIESS         4         10         2         10         26           DE KALB         3         9         0         7         19           DENT         4         17         4         16         41           DENT         4         17         4         16         41           DUNKLIN         18         56         11         38         123           FRANKLIN         55         155         11         30         251           GASCONADE         3         20         5         4         32           GRETNRY         3         5         1         1         10           GREENE         129         556         61         89         835           GRUNDY         1         15         3         10         29           HARRISON         4         13         1         5         23           HOUT         2	COLE	22	93	12	26	153
DADE         2         10         1         4         17           DALIAS         12         37         5         7         61           DAVIESS         4         10         2         10         26           DE KALB         3         9         0         7         19           DENT         4         17         4         16         41           DOUGLAS         5         19         4         2         30           DUNKLIN         18         56         11         38         123           FRANKLIN         55         155         11         30         251           GASCONADE         3         20         5         4         32           GENTRY         3         5         1         1         10           GREENE         129         556         61         89         835           GRUNDY         1         15         3         10         29           HARRISON         4         13         1         5         23           HENRY         8         43         5         11         67           HICKORY         4	COOPER	5	21	4	8	38
DALLAS         12         37         5         7         61           DAVIESS         4         10         2         10         26           DE KALB         3         9         0         7         19           DENT         4         17         4         16         41           DOUGLAS         5         19         4         2         30           DUNKLIN         18         56         11         38         123           FRANKLIN         55         155         11         30         251           GASCONADE         3         20         5         4         32           GENTRY         3         5         1         1         10           GREENE         129         556         61         89         835           GRUNDY         1         15         3         10         29           HARRISON         4         13         1         5         23           HEINRY         8         43         5         11         67           HOWARD         3         8         1         3         15           HOWARD         3	CRAWFORD	10	57	4	8	79
DAVIESS         4         10         2         10         26           DE KALB         3         9         0         7         19           DENT         4         17         4         16         41           DOUGLAS         5         19         4         2         30           DUNKLIN         18         56         11         38         123           DENT         3         5         11         30         251           GALCHARIA         3         5         1         1         1         10           GENTRY         3         5         1 <t< td=""><td>DADE</td><td>2</td><td>10</td><td>1</td><td>4</td><td>17</td></t<>	DADE	2	10	1	4	17
DE KALB         3         9         0         7         19           DENT         4         17         4         16         41           DOUGLAS         5         19         4         2         30           DUNKLIN         18         56         11         38         123           FRANKLIN         55         155         11         30         251           GASCONADE         3         20         5         4         32           GENTRY         3         5         1         1         10           GREENE         129         556         61         89         835           GRUNDY         1         15         3         10         29           HERRISON         4         13         1         5         23           HERRY         8         43         5         11         67           HICKORY         4         31         2         7         44           HOUT         2         3         0         2         7         44           HOWELL         19         68         5         42         134         15	DALLAS	12	37	5	7	61
DENT         4         17         4         16         41           DOUGLAS         5         19         4         2         30           DUNKLIN         18         56         11         38         123           FRANKLIN         55         155         11         30         251           GASCONADE         3         20         5         4         32           GENTRY         3         5         1         1         10           GREENE         129         556         61         89         835           GRUNDY         1         15         3         10         29           HARRISON         4         13         1         5         23           HENRY         8         43         5         11         67           HICKORY         4         31         2         7         44           HOUT         2         3         0         2         7         44           HOWARD         3         8         1         3         15           HOWELL         19         68         5         42         134           HOWELL         <	DAVIESS	4	10	2	10	26
DENT         4         17         4         16         41           DOUGLAS         5         19         4         2         30           DUNKLIN         18         56         11         38         123           FRANKLIN         55         155         11         30         251           GASCONADE         3         20         5         4         32           GENTRY         3         5         1         1         10           GREENE         129         556         61         89         835           GRUNDY         1         15         3         10         29           HARRISON         4         13         1         5         23           HENRY         8         43         5         11         67           HICKORY         4         31         2         7         44           HOLT         2         3         0         2         7         44           HOWELL         19         68         5         42         134         15           HOWELL         19         68         5         42         134         11	DE KALB	3	9	0	7	19
DUNKLIN         18         56         11         38         123           FRANKLIN         55         155         11         30         251           GASCONADE         3         20         5         4         32           GENTRY         3         5         1         1         10           GREENE         129         556         61         89         835           GRUNDY         1         15         3         10         29           HARRISON         4         13         1         5         23           HENRY         8         43         5         11         67           HICKORY         4         31         2         7         44           HOUT         2         3         0         2         7         44           HOWARD         3         8         1         3         15           HOWELL         19         68         5         42         134           IRON         2         16         1         11         30           JACKSON         351         1,396         180         315         2,242           JASPER <td>DENT</td> <td></td> <td>17</td> <td>4</td> <td>16</td> <td>41</td>	DENT		17	4	16	41
DUNKLIN         18         56         11         38         123           FRANKLIN         55         155         11         30         251           GASCONADE         3         20         5         4         32           GENTRY         3         5         1         1         10           GREENE         129         556         61         89         835           GRUNDY         1         15         3         10         29           HARRISON         4         13         1         5         23           HENRY         8         43         5         11         67           HICKORY         4         31         2         7         44           HOUT         2         3         0         2         7         44           HOWARD         3         8         1         3         15           HOWELL         19         68         5         42         134           IRON         2         16         1         11         30           JACKSON         351         1,396         180         315         2,242           JASPER <td>DOUGLAS</td> <td>5</td> <td>19</td> <td>4</td> <td>2</td> <td>30</td>	DOUGLAS	5	19	4	2	30
FRANKLIN         55         155         11         30         251           GASCONADE         3         20         5         4         32           GENTRY         3         5         1         1         10           GRENE         129         556         61         89         835           GRUNDY         1         15         3         10         29           HARRISON         4         13         1         5         23           HENRY         8         43         5         11         67           HICKORY         4         31         2         7         44           HOUT         2         3         0         2         7         44           HOWARD         3         8         1         3         15         15           HOWELL         19         68         5         42         134         16         1         11         30         15         12,242         134         180         315         2,242         134         180         315         2,242         134         180         315         2,242         134         198         33         112	DUNKLIN		56	11	38	123
GASCONADE         3         20         5         4         32           GENTRY         3         5         1         1         10           GREENE         129         556         61         89         835           GRUNDY         1         15         3         10         29           HARRISON         4         13         1         5         23           HENRY         8         43         5         11         67           HICKORY         4         31         2         7         44           HOLT         2         3         0         2         7           HOWARD         3         8         1         3         15           HOWELL         19         68         5         42         134           IRON         2         16         1         11         3         15           JACKSON         351         1,396         180         315         2,242           JASPER         45         198         33         112         388           JEFFERSON         96         229         57         43         425           JOHNSON<				11		
GENTRY         3         5         1         1         10           GREENE         129         556         61         89         835           GRUNDY         1         15         3         10         29           HARRISON         4         13         1         5         23           HENRY         8         43         5         11         67           HICKORY         4         31         2         7         44           HOLT         2         3         0         2         7           HOWARD         3         8         1         3         15           HOWELL         19         68         5         42         134           IRON         2         16         1         11         30           JACKSON         351         1,396         180         315         2,242           JASPER         45         198         33         112         388           JEFFERSON         96         229         57         43         425           JOHNSON         19         99         7         10         135           KNOX         1 <td>GASCONADE</td> <td></td> <td></td> <td></td> <td>ļ</td> <td>32</td>	GASCONADE				ļ	32
GREENE         129         556         61         89         835           GRUNDY         1         15         3         10         29           HARRISON         4         13         1         5         23           HENRY         8         43         5         11         67           HICKORY         4         31         2         7         44           HOUT         2         3         0         2         7           HOWARD         3         8         1         3         15           HOWELL         19         68         5         42         134           IRON         2         16         1         11         30           JACKSON         351         1,396         180         315         2,242           JASPER         45         198         33         112         388           JEFFERSON         96         229         57         43         425           JOHNSON         19         99         7         10         135           KNOX         1         4         0         2         7           LAFAYETTE         11						10
GRUNDY         1         15         3         10         29           HARRISON         4         13         1         5         23           HENRY         8         43         5         11         67           HICKORY         4         31         2         7         44           HOLT         2         3         0         2         7           HOWARD         3         8         1         3         15           HOWELL         19         68         5         42         134           IRON         2         16         1         11         30           JACKSON         351         1,396         180         315         2,242           JASPER         45         198         33         112         388           JEFFERSON         96         229         57         43         425           JOHNSON         19         99         7         10         135           KNOX         1         4         0         2         7           LACLEDE         14         82         9         24         129           LAFAYETTE         11 </td <td></td> <td></td> <td></td> <td></td> <td>ļ</td> <td></td>					ļ	
HARRISON         4         13         1         5         23           HENRY         8         43         5         11         67           HICKORY         4         31         2         7         44           HOLT         2         3         0         2         7           HOWARD         3         8         1         3         15           HOWELL         19         68         5         42         134           IRON         2         16         1         11         30           JACKSON         351         1,396         180         315         2,242           JASPER         45         198         33         112         388           JEFFERSON         96         229         57         43         425           JOHNSON         19         99         7         10         135           KNOX         1         4         0         2         7           LACLEDE         14         82         9         24         129           LAWRENCE         8         61         4         21         94           LEWIS         4						
HENRY HICKORY HICKORY HOLT C HOWARD  HOWARD  HOWELL C HOW	<u> </u>					
HICKORY						
HOLT 2 3 0 2 7 HOWARD 3 8 1 3 3 15 HOWELL 19 68 5 42 134 IRON 2 16 1 11 30 JACKSON 351 1,396 180 315 2,242 JASPER 45 198 33 112 388 JEFFERSON 96 229 57 43 425 JOHNSON 19 99 7 10 135 KNOX 1 4 0 2 7 LACLEDE 14 82 9 24 129 LAFAYETTE 11 67 3 9 90 LAWRENCE 8 61 4 21 94 LEWIS 4 5 7 6 22 LINCOLN 31 70 10 22 133 LINN 3 21 3 16 43 LIVINGSTON 7 16 2 7 MACON 6 16 7 6 35	ļ				ļ	
HOWARD         3         8         1         3         15           HOWELL         19         68         5         42         134           IRON         2         16         1         11         30           JACKSON         351         1,396         180         315         2,242           JASPER         45         198         33         112         388           JEFFERSON         96         229         57         43         425           JOHNSON         19         99         7         10         135           KNOX         1         4         0         2         7           LACLEDE         14         82         9         24         129           LAFAYETTE         11         67         3         9         90           LAWRENCE         8         61         4         21         94           LEWIS         4         5         7         6         22           LINCOLN         31         70         10         22         133           LINN         3         21         3         16         43           LIVINGSTON						
HOWELL 19 68 5 42 134 170 16 1 11 30 170 16 170 16 170 170 170 170 170 170 170 170 170 170	ļ					
IRON         2         16         1         11         30           JACKSON         351         1,396         180         315         2,242           JASPER         45         198         33         112         388           JEFFERSON         96         229         57         43         425           JOHNSON         19         99         7         10         135           KNOX         1         4         0         2         7           LACLEDE         14         82         9         24         129           LAFAYETTE         11         67         3         9         90           LAWRENCE         8         61         4         21         94           LEWIS         4         5         7         6         22           LINCOLN         31         70         10         22         133           LINN         3         21         3         16         43           LIVINGSTON         7         16         2         7         32           MACON         6         16         7         6         35	ļ				ļ	
JACKSON         351         1,396         180         315         2,242           JASPER         45         198         33         112         388           JEFFERSON         96         229         57         43         425           JOHNSON         19         99         7         10         135           KNOX         1         4         0         2         7           LACLEDE         14         82         9         24         129           LAFAYETTE         11         67         3         9         90           LAWRENCE         8         61         4         21         94           LEWIS         4         5         7         6         22           LINCOLN         31         70         10         22         133           LINN         3         21         3         16         43           LIVINGSTON         7         16         2         7         32           MACON         6         16         7         6         35	l					
JASPER     45     198     33     112     388       JEFFERSON     96     229     57     43     425       JOHNSON     19     99     7     10     135       KNOX     1     4     0     2     7       LACLEDE     14     82     9     24     129       LAFAYETTE     11     67     3     9     90       LAWRENCE     8     61     4     21     94       LEWIS     4     5     7     6     22       LINCOLN     31     70     10     22     133       LINN     3     21     3     16     43       LIVINGSTON     7     16     2     7     32       MACON     6     16     7     6     35						
JEFFERSON         96         229         57         43         425           JOHNSON         19         99         7         10         135           KNOX         1         4         0         2         7           LACLEDE         14         82         9         24         129           LAFAYETTE         11         67         3         9         90           LAWRENCE         8         61         4         21         94           LEWIS         4         5         7         6         22           LINCOLN         31         70         10         22         133           LINN         3         21         3         16         43           LIVINGSTON         7         16         2         7         32           MACON         6         16         7         6         35	l					
JOHNSON         19         99         7         10         135           KNOX         1         4         0         2         7           LACLEDE         14         82         9         24         129           LAFAYETTE         11         67         3         9         90           LAWRENCE         8         61         4         21         94           LEWIS         4         5         7         6         22           LINCOLN         31         70         10         22         133           LINN         3         21         3         16         43           LIVINGSTON         7         16         2         7         32           MACON         6         16         7         6         35	ļ					
KNOX         1         4         0         2         7           LACLEDE         14         82         9         24         129           LAFAYETTE         11         67         3         9         90           LAWRENCE         8         61         4         21         94           LEWIS         4         5         7         6         22           LINCOLN         31         70         10         22         133           LINN         3         21         3         16         43           LIVINGSTON         7         16         2         7         32           MACON         6         16         7         6         35					ļ	
LACLEDE       14       82       9       24       129         LAFAYETTE       11       67       3       9       90         LAWRENCE       8       61       4       21       94         LEWIS       4       5       7       6       22         LINCOLN       31       70       10       22       133         LINN       3       21       3       16       43         LIVINGSTON       7       16       2       7       32         MACON       6       16       7       6       35	-					
LAFAYETTE         11         67         3         9         90           LAWRENCE         8         61         4         21         94           LEWIS         4         5         7         6         22           LINCOLN         31         70         10         22         133           LINN         3         21         3         16         43           LIVINGSTON         7         16         2         7         32           MACON         6         16         7         6         35					<b></b>	7
LAWRENCE     8     61     4     21     94       LEWIS     4     5     7     6     22       LINCOLN     31     70     10     22     133       LINN     3     21     3     16     43       LIVINGSTON     7     16     2     7     32       MACON     6     16     7     6     35	ļ				ļ	
LEWIS         4         5         7         6         22           LINCOLN         31         70         10         22         133           LINN         3         21         3         16         43           LIVINGSTON         7         16         2         7         32           MACON         6         16         7         6         35						
LINCOLN     31     70     10     22     133       LINN     3     21     3     16     43       LIVINGSTON     7     16     2     7     32       MACON     6     16     7     6     35					ļ	94
LINN     3     21     3     16     43       LIVINGSTON     7     16     2     7     32       MACON     6     16     7     6     35	LEWIS					22
LIVINGSTON         7         16         2         7         32           MACON         6         16         7         6         35	LINCOLN					133
MACON 6 16 7 6 35	LINN		21			43
	LIVINGSTON	7	16	2	7	32
MADISON   8   13   2   12   35	MACON	6	16	7	6	35
	MADISON	8	13	2	12	35

# TABLE 12 MAGI APPLICATIONS HOW RECEIVED SEPTEMBER 2022

	FFM	ONLINE	PHONE	PAPER/FAX	TOTAL
MARIES	2	18	1	6	27
MARION	9	53	7	28	97
MCDONALD	8	58	12	13	91
MERCER	3	3	0	3	9
MILLER	13	45	5	16	79
MISSISSIPPI	6	17	3	19	45
MONITEAU	6	16	3	10	35
MONROE	6	7	2	5	20
MONTGOMERY	6	20	2	7	35
MORGAN	10	32	6	10	58
NEW MADRID	7	24	6	13	50
NEWTON	18	97	17	35	167
NODAWAY	7	20	5	9	41
OREGON	6	17	3	12	38
OSAGE	5	8	0	3	16
OZARK	0	11	4	7	22
PEMISCOT	10	16	8	33	67
PERRY	3	6	5	12	26
PETTIS	18	64	13	34	129
PHELPS	17	73	6	30	126
PIKE	6	22	5	9	42
PLATTE	54	100	20	22	196
POLK	17	46	9	15	87
PULASKI	17	75	7	29	128
PUTNAM	3	4	0	0	7
RALLS	1	19	1	7	28
RANDOLPH	5	48	9	13	75
RAY	7	23	3	7	40
REYNOLDS	2	7	0	7	16
RIPLEY	8	29	3	12	52
SALINE	7	48	5	17	77
SCHUYLER	0	1	0	5	6
SCOTLAND	3	0	1	3	7
SCOTT	19	32	9	43	103
SHANNON	2	8	4	13	27
SHELBY	3	7	4	2	16
ST CHARLES	166	253	45	63	527
ST CLAIR	2	21	5	3	31
ST FRANCOIS	29	92	12	60	193
ST LOUIS CITY	179	567	100	120	966
ST LOUIS COUNTY	504	964	223	323	2,014
STE GENEVIEVE	5	11	2	3	21
STODDARD	11	38	8	27	84
STONE	10	39	6	9	64
SULLIVAN	1	10	3	4	18
TANEY	44	132	14	17	207
TEXAS	10	34	11	28	83
VERNON	5	31	6	9	51
WARREN	17	51	3	10	81
WASHINGTON	4	38	11	22	75
WAYNE	3	23	3	7	36
WEBSTER	8	51	5	13	77
WORTH	2	4	1	2	9
WRIGHT	15	29	4	9	57
NOT AVAILABLE	28	147	11	14	200

### TABLE 13 MAGI APPLICATIONS SEPTEMBER 2022

	RECEIVED	APPROVED	REJECTED	PROCESSED	WITHDRAWN
STATEWIDE	15,591	17,311	4,473	21,784	9,142
ADAIR	76	91	22	113	46
ANDREW	36	32	7	39	16
ATCHISON	18	13	4	17	5
AUDRAIN	84	61	19	80	45
BARRY	118	120	29	149	44
BARTON	28	29	8	37	20
BATES	53	51	15	66	26
BENTON	69	73	16	89	29
BOLLINGER	25	30	7	37	12
BOONE	436	531	99	630	239
BUCHANAN	251	296	58	354	131
BUTLER	163	178	40	218	104
CALDWELL	23	26	6	32	16
CALLAWAY	116	127	23	150	60
CAMDEN	127	127	29	156	68
CAPE GIRARDEAU	159	187	37	224	97
CARROLL	23	25	8	33	19
CARTER	20	27	7	34	13
CASS	215	222	59	281	116
CEDAR	56	59	15	74	28
CHARITON	14	18	4	22	15
CHRISTIAN	216	230	50	280	120
CLARK	15	19	3	22	7
CLAY	468	584	150	734	301
CLINTON	29	48	12	60	22
COLE	153	162	37	199	79
COOPER	38	41	6	47	14
CRAWFORD	79	86	18	104	42
DADE	17	20	4	24	13
DALLAS	61	44	16	60	34
DAVIESS	26	21	7	28	16
DE KALB	19	15	7	22	10
DENT	41	42	10	52	25
DOUGLAS	30	35	6	41	17
DUNKLIN	123	120	44	164	61
FRANKLIN	251	293	63	356	155
GASCONADE	32	39	11	50	24
GENTRY	10	10	2	12	12
GREENE	835	1,024	225	1,249	491
GRUNDY	29	27	10	37	11
HARRISON	23	16	5	21	7
HENRY	67	63	16	79	42
HICKORY	44	36	14	50	20
HOLT	7	8	1	9	7
HOWARD	15	15	5	20	10
HOWELL	134	147	38	185	62
IRON	30	27	12	39	26
JACKSON	2,242	2,687	687	3,374	1,326
JASPER	388 425	440 451	124 120	564 571	226
JEFFERSON	<u> </u>	170	120	214	246
JOHNSON	135				74
KNOX	7	12	4	16	6
LACLEDE	129	144	39	183	68
LANARENCE	90	93	19	112	49
LAWRENCE	94	128	23	151	56
LEWIS	22	18	7	25	11
LINCOLN	133	127	30	157	84
LINN	43	34	18	52	20
LIVINGSTON	32	44	8	52	35
MACON	35	36	8	44	20
MADISON	35	27	10	37	23

### TABLE 13 MAGI APPLICATIONS SEPTEMBER 2022

	RECEIVED	APPROVED	REJECTED	PROCESSED	WITHDRAWN
MARIES	27	27	7	34	22
MARION	97	95	27	122	49
MCDONALD	91	84	32	116	45
MERCER	9	6	5	11	3
MILLER	79	80	17	97	53
MISSISSIPPI	45	33	14	47	30
MONITEAU	35	25	8	33	21
MONROE	20	22	7	29	15
MONTGOMERY	35	45	5	50	12
MORGAN	58	60	16	76	33
NEW MADRID	50	46	15	61	26
NEWTON	167	191	54	245	86
NODAWAY	41	42	10	52	19
OREGON	38	41	7	48	18
OSAGE	16	23	10	33	9
OZARK	22	42	6	48	11
PEMISCOT	67	50	19	69	38
PERRY	26	37	7	44	19
PETTIS	129	142	23	165	63
PHELPS	126	134	50	184	92
PIKE	42	47	14	61	17
PLATTE	196	220	54	274	106
POLK	87	96	24	120	51
PULASKI	128	139	34	173	75
PUTNAM	7	10	2	12	3
RALLS	28	23	10	33	14
RANDOLPH	75	87	17	104	44
RAY	40	36	16	52	31
REYNOLDS	16	12	6	18	10
RIPLEY	52	44	16	60	30
SALINE	77	70	25	95	46
SCHUYLER	6	7	0	7	3
SCOTLAND	7	9	3	12	4
SCOTT	103	104	37	141	88
SHANNON	27	32	10	42	10
SHELBY	16	14	2	16	11
ST CHARLES	527	587	147	734	304
ST CLAIR	31	30	8	38	19
ST FRANCOIS	193	228	42	270	136
ST LOUIS CITY	966	1,106	280	1,386	566
ST LOUIS COUNTY	2,014	2,233	653	2,886	1,288
STE GENEVIEVE	2,014	34	4	38	13
STODDARD	84	96	19	115	59
STONE	64	101	16	117	35
SULLIVAN	18	29	1	30	9
TANEY	207	237	58	295	113
TEXAS	83	76	15	91	32
VERNON	51	57	18	75	26
WARREN	81	75	16	91	46
WASHINGTON	75	81	19	100	59
WAYNE	36	50	19	56	23
WEBSTER	77	86	24	110	48
	9	4		5	48
WORTH	57	61	14	75	36
WRIGHT					
NOT AVAILABLE	200	59	98	157	97

### TABLE 14 NON-MAGI APPLICATIONS SEPTEMBER 2022

STATEWIDE         8,077         2,329         4,878         7,20           ADAIR         27         10         15         2           ANDAREW         17         6         9         1           ATCHISON         6         0         7         AARAUDRAIN         40         11         15         2           ALUDRAIN         40         11         15         2         5         5           BARTON         15         6         13         1         1         5         2         2         1         1         1         31         1         4         8         1         4         1         1         31         1         4         8         1         4         1         1         31         1         4         4         1         1         3         1         4         1         4         1         1         4         1         1         4         1         1         4         1         1         3         1         1         1         3         1         1         1         3         1         1         3         1         1         4         4         1		RECEIVED	APPROVED	REJECTED	PROCESSED
ADAIR	STATEWIDE				
ANDREW ATCHISON 6 0 0 7 ATCHISON 6 0 0 7 ATCHISON 6 0 0 7 ATCHISON 8 0 11 15 5 2 BARRY 53 13 3 42 5 BARTY 53 13 3 42 5 BARTS BARTS 30 7 15 5 2 BENTON 51 17 31 4 8 8 14 BULHANAN 137 36 73 11 BUCHANAN 137 36 73 11 BUTLER 98 28 50 7 CALDWELL 19 5 6 1 CALLAWAY 51 15 23 3 3 1 CARDEN CALLAWAY 51 15 23 3 3 1 CARDEN CALLAWAY 51 15 23 3 3 1 CARDEN CARGER CAPE GIRARDEAU 89 27 69 9 9 7 CAPE GIRARDEAU CARROLL 11 3 10 1 1 3 10 1 1 CARTER 12 4 10 1 1 1 3 10 1 1 CARTER 12 4 11 13 10 1 1 CARTER 12 4 11 13 2 9 66 9 9 1 1 CARSON CALRON CARSON CALRON CARSON CALRON CARSON CALRON CARSON CALRON CARSON CAR					25
ATCHISON					15
AUDRAIN					
BARRY					7
BARTON   15					26
BATES         30         7         15         2           BENTON         51         17         31         4           BOULINGER         22         2         2         21         2           BOONE         141         54         88         14           BUCHANAN         137         36         73         10           BUTLER         98         28         50         7           CALDWELL         19         5         6         1           CALLAWAY         51         15         23         3           CAMDEN         54         7         44         5           CAPRORUL         11         3         10         1           CAPE GIRARDEAU         89         27         69         9         9           CASS         113         29         66         9         9           CASS         113         29         66         9         9           CHARITON         9         5         5         5         1           CHARITON         9         3         2         34         6           CLARY         258         53         163					55
BENTON         51         17         31         4           BOLINGER         22         2         21         2           BOCHER         141         54         88         14           BUCHANAN         137         36         73         10           BUTLER         98         28         50         7           CALDWELL         19         5         6         6           CAMDED         54         7         44         5           CAPROLLA         11         3         10         1           CARREGRADEAU         89         27         66         9           CARS         11         1         10         1           CARS         11         1         1         1         1         1           CEAR         12 <td></td> <td></td> <td></td> <td></td> <td>19</td>					19
BOLLINGER         22         2         21         2           BOONE         141         54         88         14           BUCHANAN         137         36         73         10           BUTLER         98         28         50         7           CALLWAWA         51         15         23         3           CAMDEN         54         7         44         5           CAPEGIRARDEAU         89         27         69         9           CARROLL         11         3         10         1           CARTER         12         4         10         1           CASS         113         29         66         9           CEDAR         24         11         13         2           CHARITON         9         5         5         1           CHARITON         90         32         34         6           CLIAY         258         53         163         21           CLIAY         258         53         163         21           CLIAY         258         53         163         21           CLIAY         258         53					22
BOONE         141         54         88         14           BUCHANAN         137         36         73         30           CALDWELL         19         5         6         1           CALDWELL         19         5         6         1           CALLWAY         51         15         23         33           CAMDEN         54         7         44         5           CAMDEN         54         7         69         9           CARROLL         11         3         10         1           CARROLL         11         3         10         1           CARTER         12         4         10         1           CASS         113         29         66         9           CEDAR         24         11         13         2           CHARITION         9         5         5         5         1           CHARISTIAN         90         32         34         6           CLAY         258         53         163         2           CLAY         258         53         163         2           CLAY         258         53<	BENTON	51	17	31	48
BUCHANAN         137         36         73         10           BUTLER         98         28         50         77           CALDWELL         19         5         6         1           CALDWELL         19         5         6         1           CALLAWAY         51         15         23         3           CAMDEN         54         7         44         5           CAPE GIRADEAU         89         27         69         9           CARROLL         11         3         10         1           CARTER         12         4         10         1           CARS         113         29         66         9           CASS         113         29         66         9           CHARTTON         9         5         5         1         4           CHARITON         9         5         5         1         4           CLARY         258         53         163         21           CLAY         258         53         163         21           CLAY         258         53         163         21           CODER <t< td=""><td>BOLLINGER</td><td>22</td><td>2</td><td>21</td><td>23</td></t<>	BOLLINGER	22	2	21	23
BUTLER	BOONE	141	54	88	142
CALDWELL CALLAWAY S1 CALLAWAY S1 CALLAWAY S1 S1 S1 S2 S3 CAMORDN S4 T7 444 S5 CAPE GIRARDEAU S9 CAPE GIRARDEAU S9 CARTCOL S1 CARTCR S1 S1 S2 SA SA CARTCOL S1 SA CARTCR S1 S1 S2 SA SA CARTCOL CARTCR S1 S1 S2 SA	BUCHANAN	137	36	73	109
CALLAWAY 51 15 23 3 3 3 CAMDEN 54 7 444 55 CAMDEN 54 7 444 55 CAME GIRARDEAU 89 27 69 9 9 9 9 9 10 1 1 1 1 1 1 1 1 1 1 1 1 1	BUTLER	98	28	50	78
CAMDEN 54 7 44 55 CAPE GIRARDEAU 89 27 69 9 CARROLL 11 3 10 11 CARTER 12 4 10 11 CASS 1113 29 66 9 CEDAR 24 11 11 13 22 CEDAR 24 11 11 13 22 CHARITON 9 5 5 5 11 CHRISTIAN 90 32 34 66 CLAY 258 53 163 21 CLAY 258 53 163 21 CLAY 258 53 163 21 CLOLE 73 19 43 66 COOPER 23 9 15 5 22 COOPER 23 9 15 7 22 COOPER 21 1 7 7 6 11 DALLAS 27 10 22 33 DEKALB 15 9 7 11 DENT 27 8 15 15 22 DUINKLIN 75 22 46 66 FRANKLIN 130 31 77 100 DUINKLIN 75 22 46 66 FRANKLIN 130 31 77 100 DUINKLIN 75 22 46 66 FRANKLIN 130 31 77 100 CASCONADE 30 15 9 2 CRONADE 30 15 9 3 CRONADE	CALDWELL	19	5	6	11
CAPE GIRARDEAU 89 27 69 9 9 9 1 1 1 1 1 3 10 1 1 1 1 3 10 1 1 1 1 3 10 1 1 1 1	CALLAWAY	51	15	23	38
CARROLL 11 3 10 11 1 1 1 1 1 1 1 1 1 1 1 1 1 1	CAMDEN	54	7	44	51
CARROLL 11 3 10 11 1	CAPE GIRARDEAU	89	27	69	96
CARTER 12 4 10 11 CASS 1113 29 66 99 CEDAR 24 11 13 22 CHARITON 9 5 5 5 11 CHARITON 9 5 5 5 11 CHARITON 90 32 34 66 CLARK 5 1 4 CLAY 258 53 163 21 CLAY 258 53 163 21 CLOUTON 21 8 10 11 COLE 73 19 43 66 COOPER 23 9 15 22 COOPER 23 9 15 22 COOPER 24 11 7 6 6 11 DALLAS 27 10 22 33 DAVIESS 11 5 9 7 DAVIESS 11 5 9 7 DENT 27 8 15 22 DENT 27 8 15 22 DUNKLIN 75 22 46 66 FRANKLIN 130 31 77 DOUGLAS 23 7 10 11 GASCONADE 30 15 9 22 GENTRY 4 0 4 GREENE 445 136 251 38 GRUNDY 17 3 8 15 CREENE 445 136 251 38 GRUNDY 17 3 8 8 15 CREENE 445 136 251 38 CREENE 445					13
CASS         113         29         66         9           CEDAR         24         11         13         2           CHARITON         9         5         5         1           CHRISTIAN         90         32         34         6           CLARK         5         1         4         1           CLAY         258         53         163         21           CLAY         258         53         163         21           CLINTON         21         8         10         1           COUE         73         19         43         6           COOPER         23         9         15         2           CRAWFORD         41         7         34         4           DADE         11         7         6         1           DALIAS         27         10         22         3           DAVIESS         11         5         9         7         1           DE KALB         15         9         7         1         1           DUKIKIN         75         22         46         6         6           FRANKLIN         <					14
CEDAR         24         11         13         2           CHARITON         9         5         5         1           CHRISTIAN         90         32         34         6           CLARK         5         1         4         4           CLAY         258         53         163         21           CLINTON         21         8         10         1           COLE         73         19         43         6           COOPER         23         9         15         2           CRAWFORD         41         7         34         4           DADE         11         7         6         1           DAVIESS         11         5         9         1           DEWALLAS         27         10         22         3           DEWALLAS         27         10         22         3           DEWALLAS         27         10         22         3           DEWALLAS         37         7         10         22           DEWALLAS         33         7         10         1           DEWT         27         8         15					95
CHRISTIAN         9         5         5         1           CHRISTIAN         90         32         34         6           CLARK         5         1         4         C           CLAY         258         53         163         21           CLINTON         21         8         10         1           COLE         73         19         43         6           COOPER         23         9         15         2           COOPER         23         9         15         2           CRAWFORD         41         7         34         4           DADE         11         7         6         1           DALLAS         27         10         22         3           DAVIESS         11         5         9         7         1           DEKTALB         15         9         7         1         1           DOUGLAS         23         7         10         1         1           DUNKIN         75         22         46         6         6           FRANKLIN         130         31         77         10			-		24
CHRISTIAN         90         32         34         6           CLARK         5         1         4           CLAY         258         53         163         21           CLINTON         21         8         10         1           COLE         73         19         43         6           COOPER         23         9         15         2           CRAWFORD         41         7         34         4           DADE         111         7         6         1           DALLAS         27         10         22         3           DAVIESS         11         5         9         7         1           DENT         27         8         15         2         2           DENT         27         8         15         2         46         6         6           ERANELB         15         9         7         10         1					
CLARK         5         1         4           CLAY         258         53         163         21           CLINTON         21         8         10         1           COLE         73         19         43         6           COOPER         23         9         15         2           CRAWFORD         41         7         34         4           DADE         11         7         6         1           DALLAS         27         10         22         3           DAVIESS         11         5         9         1           DENT         27         8         15         2           DENT         27         8         15         2           DOUGLAS         23         7         10         1           DUNKLIN         75         22         46         6           FRANKLIN         130         31         77         10           GASCONADE         30         15         9         2           GENTRY         4         0         4         4           GRENDY         17         3         8         1					10
CLAY         258         53         163         21           CLINTON         21         8         10         1           COLE         73         19         43         6           COOPER         23         9         15         22           CRAWFORD         41         7         34         4           DADE         11         7         6         1           DALLAS         27         10         22         3           DAVIESS         11         5         9         7         1           DE KALB         15         9         7         1         1           DENT         27         8         15         2         2         3         1         1         1         2         1         2         1         1					66
CLINTON         21         8         10         1           COLE         73         19         43         6           COOPER         23         9         15         2           CRAWFORD         41         7         34         4           DADE         11         7         6         1           DALLAS         27         10         22         3           DAVIESS         11         5         9         1           DE KALB         15         9         7         1           DENT         27         8         15         2           DOUGLAS         23         7         10         1           DOUGLAS         23         7         10         1           DOUNKLIN         75         22         46         6           FRANKLIN         130         31         77         10           GASCONADE         30         15         9         2           GENTRY         4         0         4         4           GREENE         445         136         251         38           GRUNDY         17         3         8					5
COLE 73 19 43 66 COOPER 23 9 15 22 CRAWFORD 41 7 34 4 4 DADE 11 7 6 1 DALLAS 27 10 222 3 DAVIESS 11 5 9 7 1 DE KALB 15 9 7 1 DENT 27 8 15 22 DOUGLAS 23 7 10 1 DUNKLIN 75 22 46 6 6 6 6 6 6 6 6 6 6 6 6 6 6 6 6 6	CLAY			163	216
COOPER         23         9         15         2           CRAWFORD         41         7         34         4           DADE         11         7         6         1           DALLAS         27         10         22         3           DAVIESS         11         5         9         7         1           DENT         27         8         15         2           DENT         27         8         15         2           DOUGLAS         23         7         10         1           DUNKIIN         75         22         46         6           FRANKLIN         130         31         77         10           GASCONADE         30         15         9         2           GENTRY         4         0         4         4           GREENE         445         136         251         38           GRUNDY         17         3         8         1           HARRISON         6         1         4         1           HENRY         34         5         20         2           HICKORY         31         11	CLINTON	21	8	10	18
CRAWFORD         41         7         34         4           DADE         11         7         6         1           DALIAS         27         10         22         3           DAVIESS         11         5         9         7         1           DE KALB         15         9         7         1         1           DENT         27         8         15         2         1	COLE	73	19	43	62
DADE         11         7         6         1           DALLAS         27         10         22         3           DAVIESS         11         5         9         1           DE KALB         15         9         7         1           DENT         27         8         15         2           DOUGLAS         23         7         10         1           DUNKLIN         75         22         46         6           FRANKLIN         130         31         77         10           GASCONADE         30         15         9         2           GENTRY         4         0         4         6           GREENE         445         136         251         38           GRUNDY         17         3         8         1           HARRISON         6         1         4         4           HENRY         34         5         20         2           HICKORY         31         11         15         2           HOLT         6         2         1         1           HOWARD         9         4         11 <td< td=""><td>COOPER</td><td>23</td><td>9</td><td>15</td><td>24</td></td<>	COOPER	23	9	15	24
DALLAS         27         10         22         3           DAVIESS         11         5         9         1           DE KALB         15         9         7         1           DENT         27         8         15         2           DOUGLAS         23         7         10         1           DUNKLIN         75         22         46         6           FRANKLIN         130         31         77         10           GASCONADE         30         15         9         2           GENTRY         4         0         4         4           GREENE         445         136         251         38           GRUNDY         17         3         8         1           HARRISON         6         1         4         4           HENRY         34         5         20         2           HOLT         6         2         1         1           HOWARD         9         4         11         1         1           HOWELL         73         23         58         8         8           IRON         20	CRAWFORD	41	7	34	41
DAVIESS         11         5         9         7           DE KALB         15         9         7         1           DENT         27         8         15         2           DOUGLAS         23         7         10         1           DUNKLIN         75         22         46         6           FRANKLIN         130         31         77         10           GASCONADE         30         15         9         2           GENTRY         4         0         4         6           GENTRY         4         0         4         6           GREENE         445         136         251         38           GRUNDY         17         3         8         1           HARRISON         6         1         4         4           HENRY         34         5         20         2           HICKORY         31         11         15         2           HOUT         6         2         1         1           HOWARD         9         4         11         1           HOWELL         73         23         58 <t< td=""><td>DADE</td><td>11</td><td>7</td><td>6</td><td>13</td></t<>	DADE	11	7	6	13
DE KALB         15         9         7         1           DENT         27         8         15         2           DOUGLAS         23         7         10         1           DUNKLIN         75         22         46         6           FRANKLIN         130         31         77         10           GASCONADE         30         15         9         2           GENTRY         4         0         4         6           GRENTRY         4         0         4         6           GREUNDY         17         3         8         1           HARRISON         6         1         4         4           HENRY         34         5         20         2           HICKORY         31         11         15         2           HOUT         6         2         1         1           HOWARD         9         4         11         1         1           HOWELL         73         23         58         8         8           IRON         20         5         10         1         1           JACKSON         1,04	DALLAS	27	10	22	32
DE KALB         15         9         7         1           DENT         27         8         15         2           DOUGLAS         23         7         10         1           DUNKLIN         75         22         46         6           FRANKLIN         130         31         77         10           GASCONADE         30         15         9         2           GENTRY         4         0         4         6           GRENTRY         4         0         4         6           GREUNDY         17         3         8         1           HARRISON         6         1         4         4           HENRY         34         5         20         2           HICKORY         31         11         15         2           HOUT         6         2         1         1           HOWARD         9         4         11         1         1           HOWELL         73         23         58         8         8           IRON         20         5         10         1         1           JACKSON         1,04	DAVIESS	11	5	9	14
DENT         27         8         15         2           DOUGLAS         23         7         10         1           DUNKLIN         75         22         46         6           FRANKLIN         130         31         77         10           GASCONADE         30         15         9         2           GENTRY         4         0         4         4           GRENENE         445         136         251         38           GRUNDY         17         3         8         1           HARRISON         6         1         4         4           HENRY         34         5         20         22           HOLT         6         2         1         1           HOWARD         9         4         11         1         1           HOWARD         9         4         11         1         1           HOWELL         73         23         58         8           IRON         20         5         10         1           JACKSON         1,046         279         695         97           JASPER         232	DE KALB	15		7	16
DOUGLAS         23         7         10         1           DUNKLIN         75         22         46         6           FRANKLIN         130         31         77         10           GASCONADE         30         15         9         2           GENTRY         4         0         4         4           GREENE         445         136         251         38           GRUNDY         17         3         8         1           HARRISON         6         1         4         4           HENRY         34         5         20         2           HICKORY         31         11         15         2           HOUT         6         2         1         1           HOWARD         9         4         11         1           HOWARD         9         4         11         1           HOWELL         73         23         58         8           IRON         20         5         10         1           JASPER         232         72         131         20           JEFFERSON         267         57         147	DENT			15	23
DUNKLIN         75         22         46         6           FRANKLIN         130         31         77         10           GASCONADE         30         15         9         2           GENTRY         4         0         4         6           GREENE         445         136         251         38           GRUNDY         17         3         8         1           HARRISON         6         1         4         4           HENRY         34         5         20         22           HICKORY         31         11         15         2           HOUT         6         2         1         1           HOWARD         9         4         11         1           HOWELL         73         23         58         8           IRON         20         5         10         1           JACKSON         1,046         279         695         97           JASPER         232         72         131         20           JEFFERSON         267         57         147         20           JOHNSON         8         2         <					17
FRANKLIN         130         31         77         10           GASCONADE         30         15         9         2           GENTRY         4         0         4         4           GREENE         445         136         251         38           GRUNDY         17         3         8         1           HARRISON         6         1         4         4           HENRY         34         5         20         2           HICKORY         31         11         15         2           HOUT         6         2         1         1           HOWARD         9         4         11         1         1           HOWELL         73         23         58         8         8           IRON         20         5         10         1         1           JACKSON         1,046         279         695         97           JASPER         232         72         131         20           JEFFERSON         267         57         147         20           JOHNSON         68         18         47         6           KNOX					68
GASCONADE         30         15         9         2           GENTRY         4         0         4           GREENE         445         136         251         38           GRUNDY         17         3         8         1           HARRISON         6         1         4         4           HENRY         34         5         20         2           HICKORY         31         11         15         2           HOLT         6         2         1         1           HOWARD         9         4         11         1         1           HOWELL         73         23         58         9         9         9         9         9         9         9         9					108
GENTRY GREENE GREENE 445 136 251 38 GRUNDY 17 3 8 1 HARRISON 6 1 4 HENRY 34 5 20 22 HICKORY 31 11 15 23 HOLT 6 2 1 HOWARD 9 4 11 1 1 1 1 1 1 1 1 1 1 1 1 1 1 1 1					24
GREENE 445 136 251 38 GRUNDY 17 3 8 1 HARRISON 6 1 4 HENRY 34 5 20 22 HICKORY 31 11 15 22 HOLT 6 2 1 HOWARD 9 4 11 1 1 HOWELL 73 23 58 88 IRON 20 5 10 1 JACKSON 1,046 279 695 97 JASPER 232 72 131 20 JEFFERSON 267 57 147 20 JOHNSON 68 18 47 66 KNOX 8 2 6 LACLEDE 74 28 24 5 LAFAYETTE 46 21 21 4 LAWRENCE 45 17 39 5 LEWIS 10 8 9 1 LINCOLN 53 20 42 66 LINN 21 5 11 1 LIVINGSTON 25 12 14 22 MACON 17 5 12 14					
GRUNDY       17       3       8       1         HARRISON       6       1       4         HENRY       34       5       20       2         HICKORY       31       11       15       2         HOLT       6       2       1       1         HOWARD       9       4       11       1         HOWELL       73       23       58       8         IRON       20       5       10       1         JACKSON       1,046       279       695       97         JASPER       232       72       131       20         JEFFERSON       267       57       147       20         JOHNSON       68       18       47       6         KNOX       8       2       6         LACLEDE       74       28       24       5         LAFAYETTE       46       21       21       4         LAWRENCE       45       17       39       5         LEWIS       10       8       9       1         LINCOLN       53       20       42       6         LINN       21					4
HARRISON       6       1       4         HENRY       34       5       20       2         HICKORY       31       11       15       2         HOLT       6       2       1       1         HOWARD       9       4       11       1         HOWELL       73       23       58       8         IRON       20       5       10       1         JACKSON       1,046       279       695       97         JASPER       232       72       131       20         JEFFERSON       267       57       147       20         JOHNSON       68       18       47       6         KNOX       8       2       6         LACLEDE       74       28       24       5         LAFAYETTE       46       21       21       4         LAWRENCE       45       17       39       5         LEWIS       10       8       9       1         LINOLIN       53       20       42       6         LINN       21       5       11       1         LIVINGSTON       25 <td></td> <td></td> <td></td> <td></td> <td>387</td>					387
HENRY       34       5       20       2         HICKORY       31       11       15       2         HOLT       6       2       1         HOWARD       9       4       11       1         HOWELL       73       23       58       8         IRON       20       5       10       1         JACKSON       1,046       279       695       97         JASPER       232       72       131       20         JEFFERSON       267       57       147       20         JOHNSON       68       18       47       6         KNOX       8       2       6         LACLEDE       74       28       24       5         LAFAYETTE       46       21       21       4         LAWRENCE       45       17       39       5         LEWIS       10       8       9       1         LINCOLN       53       20       42       6         LINN       21       5       11       1         LIVINGSTON       25       12       14       2         MACON       17 <td></td> <td></td> <td></td> <td></td> <td>11</td>					11
HICKORY 31 11 15 22 1					5
HOLT       6       2       1         HOWARD       9       4       11       1         HOWELL       73       23       58       8         IRON       20       5       10       1         JACKSON       1,046       279       695       97         JASPER       232       72       131       20         JEFFERSON       267       57       147       20         JOHNSON       68       18       47       6         KNOX       8       2       6         LACLEDE       74       28       24       5         LAFAYETTE       46       21       21       4         LAWRENCE       45       17       39       5         LEWIS       10       8       9       1         LINCOLN       53       20       42       6         LINN       21       5       11       1         LIVINGSTON       25       12       14       2         MACON       17       5       12       1			5	20	25
HOWARD       9       4       11       1         HOWELL       73       23       58       8         IRON       20       5       10       1         JACKSON       1,046       279       695       97         JASPER       232       72       131       20         JEFFERSON       267       57       147       20         JOHNSON       68       18       47       6         KNOX       8       2       6         LACLEDE       74       28       24       5         LAFAYETTE       46       21       21       4         LAWRENCE       45       17       39       5         LEWIS       10       8       9       1         LINCOLN       53       20       42       6         LINN       21       5       11       1         LIVINGSTON       25       12       14       2         MACON       17       5       12       1	HICKORY	31	11	15	26
HOWELL       73       23       58       8         IRON       20       5       10       1         JACKSON       1,046       279       695       97         JASPER       232       72       131       20         JEFFERSON       267       57       147       20         JOHNSON       68       18       47       6         KNOX       8       2       6         LACLEDE       74       28       24       5         LAFAYETTE       46       21       21       4         LAWRENCE       45       17       39       5         LEWIS       10       8       9       1         LINCOLN       53       20       42       6         LINN       21       5       11       1         LIVINGSTON       25       12       14       2         MACON       17       5       12       1	HOLT	6	2	1	3
IRON       20       5       10       1         JACKSON       1,046       279       695       97         JASPER       232       72       131       20         JEFFERSON       267       57       147       20         JOHNSON       68       18       47       6         KNOX       8       2       6         LACLEDE       74       28       24       5         LAFAYETTE       46       21       21       4         LAWRENCE       45       17       39       5         LEWIS       10       8       9       1         LINCOLN       53       20       42       6         LINN       21       5       11       1         LIVINGSTON       25       12       14       2         MACON       17       5       12       1	HOWARD	9	4	11	15
JACKSON         1,046         279         695         97           JASPER         232         72         131         20           JEFFERSON         267         57         147         20           JOHNSON         68         18         47         6           KNOX         8         2         6         6           LACLEDE         74         28         24         5           LAFAYETTE         46         21         21         4           LAWRENCE         45         17         39         5           LEWIS         10         8         9         1           LINCOLN         53         20         42         6           LINN         21         5         11         1           LIVINGSTON         25         12         14         2           MACON         17         5         12         1	HOWELL	73	23	58	81
JASPER       232       72       131       20         JEFFERSON       267       57       147       20         JOHNSON       68       18       47       6         KNOX       8       2       6         LACLEDE       74       28       24       5         LAFAYETTE       46       21       21       4         LAWRENCE       45       17       39       5         LEWIS       10       8       9       1         LINCOLN       53       20       42       6         LINN       21       5       11       1         LIVINGSTON       25       12       14       2         MACON       17       5       12       1	IRON	20	5	10	15
JASPER       232       72       131       20         JEFFERSON       267       57       147       20         JOHNSON       68       18       47       6         KNOX       8       2       6         LACLEDE       74       28       24       5         LAFAYETTE       46       21       21       4         LAWRENCE       45       17       39       5         LEWIS       10       8       9       1         LINCOLN       53       20       42       6         LINN       21       5       11       1         LIVINGSTON       25       12       14       2         MACON       17       5       12       1	JACKSON	1,046	279	695	974
JEFFERSON         267         57         147         20           JOHNSON         68         18         47         6           KNOX         8         2         6           LACLEDE         74         28         24         5           LAFAYETTE         46         21         21         4           LAWRENCE         45         17         39         5           LEWIS         10         8         9         1           LINCOLN         53         20         42         6           LINN         21         5         11         1           LIVINGSTON         25         12         14         2           MACON         17         5         12         1	JASPER		72	131	203
JOHNSON     68     18     47     6       KNOX     8     2     6       LACLEDE     74     28     24     5       LAFAYETTE     46     21     21     4       LAWRENCE     45     17     39     5       LEWIS     10     8     9     1       LINCOLN     53     20     42     6       LINN     21     5     11     1       LIVINGSTON     25     12     14     2       MACON     17     5     12     1					204
KNOX     8     2     6       LACLEDE     74     28     24     5       LAFAYETTE     46     21     21     4       LAWRENCE     45     17     39     5       LEWIS     10     8     9     1       LINCOLN     53     20     42     6       LINN     21     5     11     1       LIVINGSTON     25     12     14     2       MACON     17     5     12     1					65
LACLEDE       74       28       24       5         LAFAYETTE       46       21       21       4         LAWRENCE       45       17       39       5         LEWIS       10       8       9       1         LINCOLN       53       20       42       6         LINN       21       5       11       1         LIVINGSTON       25       12       14       2         MACON       17       5       12       1					8
LAFAYETTE       46       21       21       4         LAWRENCE       45       17       39       5         LEWIS       10       8       9       1         LINCOLN       53       20       42       6         LINN       21       5       11       1         LIVINGSTON       25       12       14       2         MACON       17       5       12       1					52
LAWRENCE     45     17     39     5       LEWIS     10     8     9     1       LINCOLN     53     20     42     6       LINN     21     5     11     1       LIVINGSTON     25     12     14     2       MACON     17     5     12     1					
LEWIS     10     8     9     1       LINCOLN     53     20     42     6       LINN     21     5     11     1       LIVINGSTON     25     12     14     2       MACON     17     5     12     1					42
LINCOLN     53     20     42     6       LINN     21     5     11     1       LIVINGSTON     25     12     14     2       MACON     17     5     12     1					56
LINN     21     5     11     1       LIVINGSTON     25     12     14     2       MACON     17     5     12     1					17
LIVINGSTON         25         12         14         2           MACON         17         5         12         1					62
MACON 17 5 12 1	LINN	21	5	11	16
	LIVINGSTON	25	12	14	26
MADISON 22 7 14 2	MACON	17	5	12	17
	MADISON	22	7	14	21

#### TABLE 14 NON-MAGI APPLICATIONS SEPTEMBER 2022

	RECEIVED	APPROVED	REJECTED	PROCESSED
MARIES	10	6	8	14
MARION	54	17	26	43
MCDONALD	59	23	22	45
MERCER	4	2	4	6
MILLER	33	14	16	30
MISSISSIPPI	29	11	15	26
MONITEAU	14	6	13	19
MONROE	16	6	7	13
MONTGOMERY	12	7	9	16
MORGAN	37	12	27	39
NEW MADRID	27	6	20	26
NEWTON	103	35	55	90
NODAWAY	25	8	13	21
OREGON	24	3	12	15
	15	5	9	
OSAGE				14
OZARK	18	8	7	15
PERRY	48	17	22	39
PERRY	31	5	21	26
PETTIS	49	16	31	47
PHELPS	71	19	38	57
PIKE	21	8	12	20
PLATTE	84	14	52	66
POLK	50	17	26	43
PULASKI	76	18	33	51
PUTNAM	4	3	5	8
RALLS	9	7	7	14
RANDOLPH	35	8	25	33
RAY	28	4	19	23
REYNOLDS	10	4	4	8
RIPLEY	31	4	19	23
SALINE	39	10	14	24
SCHUYLER	6	2	2	4
SCOTLAND	6	0	4	4
SCOTT	71	19	38	57
SHANNON	21	3	6	9
SHELBY	3	1	3	4
ST CHARLES	266	53	174	227
ST CLAIR	15	7	10	17
ST FRANCOIS	110	42	67	109
ST LOUIS CITY	466	119	301	420
ST LOUIS COUNTY	1,069	320	630	950
STE GENEVIEVE	19	1	8	9
STODDARD	57	23	43	66
STONE	38	6	29	35
SULLIVAN	9	2	4	6
TANEY	128	50	62	112
TEXAS	51	14	30	44
VERNON	34	10	22	32
WARREN	33	7	25	32
WASHINGTON	39	12	37	49
WAYNE	23	4	13	17
WEBSTER	38	17	29	46
WORTH	4	1	2	3
WRIGHT	47	13	25	38
NOT AVAILABLE	0	0	0	
INOTAVAILABLE	U	U	U	U

#### TABLE 15 MAGI FAMILIES SEPTEMBER 2022

	NON-CHIP CHILD	NON-CHIP		CHIP/NON-CHIP	CHIP/NON-CHIP	
	AND PARENT	CHILD ONLY	CHIP	CHILD AND	CHILD ONLY	TOTAL
	FAMILIES	FAMILIES	FAMILIES	PARENT FAMILIES	FAMILIES	FAMILIES
STATEWIDE	100,762	207,433	15,864	322	1,038	325,419
ANDREW	364	868	89	1	5	1,327
ANDREW	161	416	40	1	2	620
ATCHISON	58	157	20	1	2	238
AUDRAIN	482	1,007	66	3	7	1,565
BARRY	675	1,684	102	1	7	2,469
BARTON	215	561	29	0	5	810
BATES	276	596	37	0	2	911
BENTON	323	738	60	1	3	1,125
BOLLINGER	219	515	40	1	1	776
BOONE	2,360	4,841	397	11	20	7,629
BUCHANAN BUTLER	1,833	3,487	202	2	20	5,544
CALDWELL	1,160	2,239	154	1	13	3,567
	134	271	24	2	1	432
CALLAWAY CAMDEN	653 661	1,473	103 158	5	17	2,251
CAPE GIRARDEAU	<del> </del>	1,608		0	11	2,438
	1,114	2,643	232	4	16	4,009
CARROLL CARTER	123 162	323 323	31 20	3	1	481
	<del> </del>			0	1	506
CASS	1,354	3,010	341	6	32	4,743
CEDAR CHARITON	306 104	605 205	51 28	1	5	968
	·			0	2	339
CHRISTIAN CLARK	1,267	3,219 239	417	8	27	4,938 374
CLARK	111		582	1 15	53	10,089
CLINTON	3,132	6,307 565	43	3	55	909
COLE	ļ		167		9	
COOPER	1,125	2,354		1		3,656
	206	616	45	2	1	870 1 633
CRAWFORD	501	1,036	90	1	5	1,633
DALLAS	129	287	28	0	2	446
DALLAS DAVIESS	329 108	715 331	66	0	6	1,116
DE KALB		258	40 39	0	3 4	482
DENT	323	712	63			413
DOUGLAS	287	611	51	0		1,103 951
DUNKLIN	989	1,648	88		7	2,733
FRANKLIN	1,553	3,177	253		11	4,999
GASCONADE	208	472	59		7	748
GENTRY	83	242	23		1	351
GREENE	4,850	10,477	870	<u> </u>	46	16,265
GRUNDY	172	377	24	<del></del>		575
HARRISON	136	346	24			510
HENRY	452	894	83		6	1,439
HICKORY	169	339	18			530
HOLT	52	137	10		0	200
HOWARD	127	336	34	ļ	1	500
HOWELL	969	2,097	183	<del> </del>	8	3,259
IRON	236	458	29	·	2	726
JACKSON	14,416	26,581	1,780	<del> </del>	127	42,951
JASPER	2,432	6,017	341	9	1	8,830
JEFFERSON	3,245	6,239	551	24	26	10,085
JOHNSON	677	1,340	119		9	2,146
KNOX	57	153	15		1	227
LACLEDE	801	1,727	152	ļ	6	2,689
LAFAYETTE	548	1,069	110	<del> </del>	11	1,741
LAWRENCE	757	1,825	111	4	9	2,706
LEWIS	142	303	35	ļ	<u> </u>	481
LINCOLN	1,026	1,805	190		14	3,040
LINN	204	498	35		5	743
LIVINGSTON	218	516	36		1	770
MACON	242	601	63		6	913
MADISON	242	577	55	ļ		880
MARIES	129	269	28	<u> </u>	<u> </u>	429

34

#### TABLE 15 MAGI FAMILIES SEPTEMBER 2022

	NON-CHIP CHILD	NON-CHIP		CHIP/NON-CHIP	CHIP/NON-CHIP	
	AND PARENT	CHILD ONLY	СНІР	CHILD AND	CHILD ONLY	TOTAL
	FAMILIES	FAMILIES	FAMILIES	PARENT FAMILIES	FAMILIES	FAMILIES
MARION	514	1,133	87	0	8	1,742
MCDONALD	556	1,281	46	0	2	1,885
MERCER	45	78	17	0	1	141
MILLER	494	1,132	102	2	15	1,745
MISSISSIPPI	323	618	44	0	2	987
MONITEAU	185	528	57	1	3	774
MONROE	136	309	35	0	1	481
MONTGOMERY	189	387	38	1	2	617
MORGAN	389	864	102	2	5	1,362
NEW MADRID	375	776	46	0	2	1,199
NEWTON	1,120	2,683	197	1	14	4,015
NODAWAY	201	435	55	4	5	700
OREGON	264	584	45	1	3	897
OSAGE	99	271	30	1	1	402
OZARK	198	455	32	0	1	686
PEMISCOT	580	946	49	0	2	1,577
PERRY	249	616	57	2	2	926
PETTIS	841	2,168	150	3	11	3,173
PHELPS	743	1,659	126	0	10	2,538
PIKE	295	650	45	0	5	995
PLATTE	1,049	2,154	216	3	22	3,444
POLK	537	1,266	105	1	6	1,915
PULASKI	760	1,526	100	1	4	2,391
PUTNAM	61	1,326	100	0	1	2,391
RALLS	120	302	22	0	3	447
RANDOLPH	477	1,003	61	5	5	1,551
RAY	402	749			<b> </b>	
REYNOLDS	139	300	53 19	1 0	6	1,211 458
RIPLEY	335	706	60	1	3	1,105
SALINE	419	948	57	0	6	1,430
	t					
SCHUYLER	42	130	22	0	0	194
SCOTLAND	50	155	24	1	1	231
SCOTT	925	1,935	119	2	8	2,989
SHANNON	183	431	33	0	4	651
SHELBY	104	257	30		0	391
ST CHARLES	3,106	6,852	703	13	36	10,710
ST CLAIR	158	373	22	3		559
ST FRANCOIS	1,396	2,649	209		10	4,267
ST LOUIS CITY	6,757	11,974	457	7	20	19,215
ST LOUIS COUNTY	14,173	27,560	1,852	28	84	43,697
STE GENEVIEVE	236	449	41	0	2	728
STODDARD	592	1,279	142	3	6	2,022
STONE	519	1,089	106		5	1,720
SULLIVAN	113	265	24		0	402
TANEY	1,061	2,684	237	2	13	3,997
TEXAS	473	992	73		5	1,544
VERNON	394	869	80		4	1,348
WARREN	576	1,131	104		12	1,824
WASHINGTON	565	1,099	59	0	4	1,727
WAYNE	280	558		1	4	870
WEBSTER	670	1,585	151	4	8	2,418
WORTH	24	61	5	0	2	92
WRIGHT	471	1,013	80		8	1,573
NOT AVAILABLE	7	6	0	0	1	14

#### TABLE 16 MAGI CHILDREN SEPTEMBER 2022

	NON CHIP	CHIP	CHIP			***************************************	SHOW ME	PE	TOTAL
	POVERTY	NON-PREMIUM	PREMIUM	MHF	TMH	NEWBORNS	HEALTHY BABIES	FOR KIDS	CHILDREN
STATEWIDE	330,374	449	28,568	221,527	186	103,503	5,177	350	690,134
ADAIR	1,384	. 2	168	818	0	471	36	3	2,882
ANDREW	693	1	67	353	0	196	6	6	1,322
ATCHISON	272	0	41	132	0	52	4	0	501
AUDRAIN	1,644	. 7	118	954	3	476	18	4	3,224
BARRY	2,983	3	180	1,518	1	758	32	2	5,477
BARTON	934	1	55	509	0	258	9	0	1,766
BATES	1,028		66	523	2	281	9	3	1,916
BENTON	1,227		116	678	0	311	6	7	2,345
BOLLINGER	866		63	540	0	265	3	0	1,737
BOONE	7,692		708	5,153	7	2,346	141	28	16,086
BUCHANAN	5,300		359	4,058	4	1,879	103	16	11,723
BUTLER	3,326		270	2,425	3	1,314	20	0	7,362
CALDWELL	485		48	300	0	158	2	0	993
CALLAWAY	2,348		197	1,442	0	733	11	4	4,736
CAMDEN	2,624		295	1,286	0	670	31	2	4,909
CAPE GIRARDEAU	4,065		397	2,620	3	1,319	54	0	8,463
CARROLL	479		58	253	0	140	1	0	931
CARTER	557		34	310	0	200	4	0	1,107
CASS	4,869		657	2,900	3	1,281	72	3	9,797
CEDAR	1,123		100	632	0	341	3	7	2,206
CHARITON	362		46	202	0	109	1	0	720
CHRISTIAN	5,774		823	2,552	0	1,510	82	3	10,750
CLARK	405		40	228	0	104	3	0	783
CLAY	10,224		1,109	6,578	0	3,072	175	3	21,172
CLINTON	971	1	85	582	1	296	8	5	1,949
COLE	3,689		296	2,601	1	1,113	51	5	7,762
COOPER	1,018		73	472	0	282	9	2	1,857
CRAWFORD	1,709		161	988	0	491	5	2	3,357
DADE	497		50	276	1	116	5	0	946
DALLAS	1,208		134	706	0	348	13	2	2,411
DAVIESS	609		84	267	1	163	4	0	1,128
DE KALB	418		65	229	0	124	4	0	840
DENT	1,220		112	723	0	321	5	3	2,388
DOUGLAS	1,012		97	672	0	297	8	1	2,087
DUNKLIN	2,468	·	162	2,416	0				ļ
FRANKLIN	5,152	·	447	3,053	11	1,643	ļ	14	10,364
GASCONADE GENTRY	746 448		105 48	426 183	0	209 121			ļ
GREENE					0			31	
GRUNDY	16,743		1,538	10,206 356	18	6,067 180	296 4	1	34,924
HARRISON	670		37 51	298	0		<b>}</b>	0	
HENRY	1,474		157	877	0			2	3,014
HICKORY	561	-	38	328	0			0	1,094
HOLT	226	-	17	117	0	60		3	425
HOWARD	630		69	233	0	158	ļ		
HOWELL	3,652		341	2,155	7	1,043		0	7,226
IRON	719	<del> </del>	41	471	1	207		0	1,449
JACKSON	41,435		3,142	34,295	13	12,979		37	93,159
JASPER	9,648		629	5,633	2	2,772	<u> </u>		18,923
JEFFERSON	9,692		982	6,167	5	3,198		1	20,132
JOHNSON	2,212	-	234	1,282	2	703		2	4,466
KNOX	268		33	112	0	<b></b>	ļ	1	479
LACLEDE	2,939		279	1,657	0	989		7	5,901
LAFAYETTE	1,777		206	1,132	1	539		2	3,676
LAWRENCE	3,211		211	1,703	3	959		1	6,133
LEWIS	483		58	321	0	119			
LINCOLN	3,044		377	1,967	1	936		3	6,356
LINN	758		75	450	2	251	4	1	
LIVINGSTON	842	-	74	427	3	293		0	
MACON	1,052		121	459	1	314			ļ
	968		92	503	1	283			

#### TABLE 16 MAGI CHILDREN SEPTEMBER 2022

	NON CHIP	CHIP	CHIP				SHOW ME	PE	TOTAL
	POVERTY	NON-PREMIUM	PREMIUM	MHF	ТМН	NEWBORNS	HEALTHY BABIES	FOR KIDS	CHILDREN
MARIES	440	3	46	258	0	126	1	0	874
MARION	1,818	1	164	1,052	1	575	15	1	3,627
MCDONALD	2,259	5	84	1,255	1	567	61	3	4,235
MERCER	144	0	31	95	0	42	0	0	312
MILLER	1,869	0	204	1,019	0	559	15	4	3,670
MISSISSIPPI	896	0	71	730	0	354	8	0	2,059
MONITEAU	957	5	101	403	0	219	12	1	1,698
MONROE	521	0	67	257	1	161	6	0	1,013
MONTGOMERY	630	3	78	400	0	196	3	1	1,311
MORGAN	1,478	1	207	835	1	405	12	4	2,943
NEW MADRID	1,100	2	72	903	0	380	3	0	2,460
NEWTON	4,536	2	384	2,388	2	1,244	106	2	8,664
NODAWAY	779	2	118	360	0	230	6	1	1,496
OREGON	996	3	75	569	0	251	9	0	1,903
OSAGE	438	2	55	226	0	133	6		860
OZARK	790	0	59	426	0	149	5	0	1,429
PEMISCOT	1,440	0	75	1,366	3	518	4	0	3,406
PERRY	979	0	107	533	0	288	14	0	1,921
PETTIS	3,735	8	282	2,129	3	1,066	84	0	7,307
PHELPS	2,543	1	227	1,517	4	790	43	6	5,131
PIKE	1,060	0	89	649	0	300	11	1	2,110
PLATTE	3,422	7	391	2,129	1	968	69	0	6,987
POLK	2,193	3	209	1,222	2	624	15	1	4,269
PULASKI	2,352	1	175	1,644	1	783	22	1	4,979
PUTNAM	287	0	31	128	0	87	1	0	534
RALLS	495	3	45	266	2	142	6	1	960
RANDOLPH	1,586	0	114	1,033	0		9	2	3,283
RAY	1,163	0	99	764	2	391	7	0	2,426
REYNOLDS	460	0	38	323	0		6	0	995
RIPLEY	1,106	1	109	725	0	356	7	0	2,304
SALINE	1,565	3	96	917	0		15	0	2,975
SCHUYLER	237	0	33	93	0		3	0	431
SCOTLAND	246	1	46	121	0		2	0	461
SCOTT	2,972	2	215	2,078	4	1,088	21	0	6,380
SHANNON	754	0	50	428	1	200	6		1,439
SHELBY	430		52	194	0		4		
ST CHARLES	10,673		1,231	6,347	4		192		21,297
ST CLAIR	626		52	353	1			<b> </b>	
ST FRANCOIS	4,029		345	2,785	2	1,465		ļ	8,662
ST LOUIS CITY	17,501		711	16,132	18		329		41,243
ST LOUIS COUNTY	41,661		3,078	32,165	21	13,797			91,540
STE GENEVIEVE	765		72	482	0				1,552
STODDARD	2,030		248	1,244	0				4,254
STONE	1,853		197	1,017	2				3,658
SULLIVAN	381		45	298	0		10	l	867
TANEY	4,371		420	2,134	2	1,244			8,262
TEXAS	1,738		141	1,021	0			3	3,415
VERNON	1,466		165	835	1	464	3	-	2,941
WARREN	1,826		203	1,273	1	496			3,842
WASHINGTON	1,646		115	1,239	1	595	7	{	3,610
WAYNE	959		49	575	0		5		1,879
WEBSTER	2,873		295	1,351	0		25		5,431
WORTH	92		12	39	0				170
WRIGHT	1,759		154	1,083	3	ļ	12		3,575
					0				
NOT AVAILABLE	13	0	0	12	Ü	5	0	0	30

# TABLE 17 MAGI PARENTS/ADULTS SEPTEMBER 2022

	MHF	тмн	MPW	EXTENDED WOMEN'S HEALTH	UNINSURED WOMEN'S HEALTH	ADULT EXPANSION	TOTAL PARENTS/ ADULTS
STATEWIDE	110,048	52	36,878	4,798	9,424	263,380	424,580
ADAIR	420	0	220	20	34	1,040	1,734
ANDREW	171	0	69	8	19	512	779
ATCHISON	58	0	24	4	7	170	263
AUDRAIN	574	1	218	32	59	1,254	2,138
BARRY	788	0	286	37	63	1,806	2,980
BARTON	222	0	87	5	26	605	945
BATES	304	0	99	16	24	671	1,114
BENTON	368	1	101	15	35	999	1,519
BOLLINGER	249	0	80	18	26	592	965
BOONE	2,570	3	846	142	262	6,571	10,394
BUCHANAN	1,998	1	744	91	181	4,017	7,032
BUTLER	1,264	0	418	45	97	2,746	4,570
CALDWELL	161	0	57	7	11	322	558
CALLAWAY	763	0	285	28	63	1,848	2,987
CAMDEN	745	0	264	23	55	1,983	3,070
CAPE GIRARDEAU	1,211	1	470	58	106	3,091	4,937
CARROLL	144	0	53	4	12	371	584
CARTER	183	0	56	9	15	414	677
CASS	1,467	2	451	74	135	3,246	5,375
CEDAR	359	0	110	7	28	800	1,304
CHARITON	114	0	33	4	8	251	410
CHRISTIAN	1,456	0	647	78	141	3,399	5,721
CLARK	123	0	45	6	7	263	444
CLAY	3,449	1	1,216	143	269	7,237	12,315
CLINTON	314	0	99	23	19	646	1,101
COLE	1,192	0	495	55	132	2,558	4,432
COOPER	225	0	99	12	19	643	998
CRAWFORD	551	0	181	27	38	1,366	2,163
DADE	140	0	45	9	11	344	549
DALLAS	362	0	124	18	27	812	1,343
DAVIESS	121	0	53	12	14	352	552
DE KALB	118	0	53	8	11	299	489
DENT	367	0	110	4	23	986	1,490
DOUGLAS	338	0	116	16	26 71	684	1,180
DUNKLIN	1,055 1,685	0	285 515	27 61	140	1,992	3,430
FRANKLIN	231	1	72	11	140	4,046 609	6,447 936
GASCONADE GENTRY	87	0	37	8	9	230	371
GREENE	5,356	1	2,508	266	500	14,579	23,210
GRUNDY	195	0	68	6	11	474	754
HARRISON	153	0	53	6	11	351	574
HENRY	498	0	130	21	43	1,150	1,842
HICKORY	192	0	57	7	9	514	779
HOLT	54	0	27	1	5	167	254
HOWARD	139	0	66	7	21	365	598
HOWELL	1,117	1	370	66	90	2,550	4,194
IRON	264	0	78	7	23	567	939
JACKSON	15,448	7	4,381	595	1,162	33,651	55,244
JASPER	2,649	3	1,015	121	221	6,148	10,157
JEFFERSON	3,534	2	1,046	140	278	7,731	12,731
JOHNSON	755	0	245	30	60	1,667	2,757
KNOX	70	0	31	3	8	177	289
LACLEDE	893	0	354	47	58	2,071	3,423
LAFAYETTE	592	0	191	28	33	1,254	2,098
LAWRENCE	854	0	341	32	76	2,012	3,315
LEWIS	158	0	44	7	16	320	545
LINCOLN	1,127	1	322	40	87	2,009	3,586
LINN	226	0	93	11	26	557	913
LIVINGSTON	246	0	137	20	29	660	1,092
MACON	258	1	117	14	27	658	1,075
MADISON	273	0	105	11	19	663	1,071
MARIES	145	0	46	5	9	383	588

# TABLE 17 MAGI PARENTS/ADULTS SEPTEMBER 2022

				EXTENDED WOMEN'S	UNINSURED WOMEN'S	ADULT	TOTAL PARENTS/
and constraints of the constrain	MHF	тмн	MPW	HEALTH	HEALTH	EXPANSION	ADULTS
MARION	556	0	201	28	56	1,422	2,263
MCDONALD	644	0	217	21	42	1,168	2,092
MERCER	52	0	18	4	2	138	214
MILLER	539	0	186	28	53	1,370	2,176
MISSISSIPPI	346	0	106	18	27	751	1,248
MONITEAU	202	0	74	16	23	532	847
MONROE	161	0	45	7	10	337	560
MONTGOMERY	202	0	45	12	15	509	783
MORGAN	445	0	151	22	27	1,109	1,754
NEW MADRID	404	0	131	26	32	883	1,476
NEWTON	1,279	0	423	72	124	2,849	4,747
NODAWAY	221	0	74	14	28	511	848
	306	0	102	17	23	625	
OREGON							1,073
OSAGE	110	0	54	3	14	283	464
OZARK	241	0	69	8	23	595	936
PEMISCOT	601	2	158	30	42	1,170	2,003
PERRY	281	1	112	9	24	643	1,070
PETTIS	929	1	393	41	86	1,993	3,443
PHELPS	808	0	272	43	72	2,457	3,652
PIKE	339	0	104	16	29	707	1,195
PLATTE	1,169	0	410	54	89	2,309	4,031
POLK	631	0	222	28	46	1,461	2,388
PULASKI	831	0	298	38	69	1,850	3,086
PUTNAM	68	0	40	7	6	202	323
RALLS	134	0	53	4	13	376	580
RANDOLPH	533	0	203	22	59	1,331	2,148
RAY	433	0	119	18	17	830	1,417
REYNOLDS	158	0	54	7	11	425	655
RIPLEY	389	0	123	26	28	847	1,413
SALINE	469	0	158	20	40	904	1,591
SCHUYLER	50	0	37	2	10	154	253
SCOTLAND	64	0	17	3	7	147	238
SCOTT	976	0	390	37	102	2,060	3,565
SHANNON	211	0	82	8	15	526	842
SHELBY	114	0	43	5	9	267	438
ST CHARLES	3,372	2	1,088	180	291	7,974	12,907
ST CLAIR	186	1	49	11	16	540	803
ST FRANCOIS	1,578	0	491	57	131	3,675	5,932
ST LOUIS CITY	7,079	6	2,003	246	695	22,369	32,398
ST LOUIS COUNTY	15,033	9	4,484	603	1,432	38,706	60,267
STE GENEVIEVE	256	0	84	12	24	596	972
STODDARD	669	0	273	29	64	1,396	2,431
	582	1	273	24	42		
STONE SULLIVAN			55	6	7	1,420	2,292
	133	0				264	465
TANEY	1,209	0	580	73	105	3,466	5,433
TEXAS	547	0	188	24	32	1,252	2,043
VERNON	431	2	193	16	33	959	1,634
WARREN	633	0	182	20	43	1,366	2,244
WASHINGTON	642	0	189	14	46	1,433	2,324
WAYNE	320	0	84	18	28	744	1,194
WEBSTER	775	0	306	62	61	1,776	2,980
WORTH	30	0	10	1	0	81	122
WRIGHT	528	0	221	32	44	1,133	1,958
NOT AVAILABLE	6	0	3	0	0	36	45

# TABLE 18 NON-MAGI AGED, BLIND AND DISABLED SEPTEMBER 2022

	SSI-SP,		NON-		TICKET TO		TOTAL
	SP ONLY	BP, SAB	SPENDDOWN	SPENDDOWN	WORK	NC, VENDOR	PERSONS
STATEWIDE	20	3,526	181,391	30,851	2,116	41,652	259,556
ADAIR	1	16	857	165	21	145	1,205
ANDREW	0	4	271	61	1	68	405
ATCHISON	0	2	123	39	3	46	213
AUDRAIN	0	18	953	206	10	152	1,339
BARRY	0	20	1,364	207	8	204	1,803
BARTON	0	4	402	82	6	139	633
BATES	0	11	518	134	7	127	797
BENTON	0	15	887	162	6	209	1,279
BOLLINGER	0	5	507	107	3	218	840
BOONE	0	63	4,186	777	91	541	5,658
BUCHANAN	0	47	3,479	586	41	616	4,769
BUTLER	1	36	2,679	435	20	589	3,760
CALDWELL	0	6	205	44	2	81	338
CALLAWAY	1	13	1,144	237	18	225	1,638
CAMDEN	0	15	1,085	254	15	180	1,549
CAPE GIRARDEAU	0	47	2,158	373	28	680	3,286
CARROLL	0	4	275	66	1	70	416
CARTER	0	2	374	75	7	89	547
CASS	0	43	1,749	353	23	507	2,675
CEDAR	0	7	641	112	5	173	938
CHARITON	0	5	200	43	1	139	388
CHRISTIAN	0	26	1,615	239	15	410	2,305
CLARK	0	6	164	38	1	49	258
CLAY	0	111	3,825	800	70	715	5,521
CLINTON	0	12	372	71	8	171	634
COLE	0	44	1,928	336	40	390	2,738
COOPER	0	10	483	122	10	167	792
CRAWFORD	0	23	1,033	194	5	287	1,542
DADE	0	5	269	49	1	51	375
DALLAS	0	14	721	126	3	171	1,035
DAVIESS	0	3	220	38	3	38	302
DE KALB	0	4	282	54	6	117	463
DENT	0	9	822	147	8	160	1,146
DOUGLAS	1	3	563	92	3	113	775
DUNKLIN	1	35	2,306	266	12	673	3,293
FRANKLIN	0	41	2,428	502	33	539	3,543
GASCONADE	0	9	408	80	8	141	646
GENTRY	0	2	165	69	8	36	280
GREENE	1	194	9,566	1,397	117	1,809	13,084
GRUNDY	0	6	398	83	7	147	641
HARRISON	1	5	336	91	5	64	502
HENRY	0	12	1,065	149	13	187	1,426
HICKORY	0	3	393	68	3	61	528
HOLT	0	2	114	20	4	44	184
HOWARD	0	5	295	68	7	52	427
HOWELL	0	19	2,124	303	13	468	2,927
IRON	1	11	588	90	2	294	986
JACKSON	2	556	21,189	3,348	217	4,109	29,421
JASPER	0	66	4,630	837	34	779	6,346
JEFFERSON	0	92	4,370	912	40	1,139	6,553
JOHNSON	0	23	965	179	11	247	1,425
KNOX	0	3	115	21	0	67	206
LACLEDE	0	31	1,468	243	11	216	1,969
LAFAYETTE	0	14	900	190	13	468	1,585
LAWRENCE	0	18	1,371	270	5	254	1,918
LEWIS	0	5	268	58	4	97	432
LINCOLN	1	18	1,326	284	18	408	2,055
LINN	0	3	483	92	7	135	720
LIVINGSTON	0	9	564	75	13	267	928
MACON	0	14	432	119	12	129	706
MADISON	0	13	608	127	4	263	1,015

# TABLE 18 NON-MAGI AGED, BLIND AND DISABLED SEPTEMBER 2022

MARIES		SSI-SP,		NON-		TICKET TO		TOTAL
MABION		SP ONLY	BP, SAB	SPENDDOWN	SPENDDOWN	WORK	NC, VENDOR	PERSONS
MCDONALD   0   5   754   139   0   87   MERCER   0   0   100   18   3   31   MILER   0   13   898   209   14   202   MISSISIPIP   0   12   806   126   6   169   MONTEQUE   0   3   39   99   MONTEQUE   1   6   234   90   3   99   MONTEQUE   1   6   234   90   3   99   MONTEQUE   1   1   390   88   0   134   MORGAN   0   11   397   172   12   148   MORGAN   0   11   397   172   12   148   MORGAN   0   15   529   159   1   300   MEWTON   0   28   1,765   350   19   406   MONTEQUE   0   10   434   102   8   104   MORGAG   0   13   206   35   5   43   MORGAG   0   14   1,306   129   10   322   MERITOR   0   272   MERITOR   0   272   MERITOR   0   274   MERITOR   0   0   0   0   0   0   0   0   0		<u> </u>						353
MERICER		<del> </del>						2,076
MILLER								985
MISSISSIPP         0         12         806         126         6         199           MONITEAU         0         3         3339         67         0         69           MONTGOMERY         1         6         234         90         3         99           MONTGOMERY         0         11         390         88         0         134           NEW MADRID         0         15         929         159         1         300           NEWTON         0         28         1,765         350         19         406           NODAWAY         0         10         434         102         8         104           OREGON         0         4         789         108         2         109           OKAGE         0         13         206         35         5         43           OZARK         0         4         473         58         0         272           PERINSCOT         0         14         1,306         129         10         322           PERTIS         0         26         1,631         304         24         641           PHEUPS         0	MERCER							152
MONITEAU	MILLER	0	13		ļ	14	202	1,336
MONTGOMEN	MISSISSIPPI	0	12	806	126	6	169	1,119
MONTGOMERY	MONITEAU	0	3	339	67	0	69	478
MORGAN   0	MONROE	1	6	234	90	3	99	433
NEWTON	MONTGOMERY	0	11	390	88	0	134	623
NEWTON  O  O  O  O  O  D  O  NODAWAY  O  O  O  O  O  O  O  O  O  O  O  O  O	MORGAN	0	11	927	172	12	148	1,270
NODAWAY	NEW MADRID	0	15	929	159	1	300	1,404
OREGON         0         4         789         108         2         109           OSAGE         0         13         206         35         5         43           OZARK         0         4         473         58         0         277           PERISCOT         0         14         1,306         129         10         322           PERRY         0         7         481         137         18         157           PETTIS         0         26         1,631         304         24         641           PHEEPS         0         23         1,706         286         26         392           PIKE         0         14         622         142         2         136           PLATTE         0         28         1,027         170         37         313           POLK         1         11         1,222         213         14         336           POLK         1         11         1,229         189         11         129           PUTNAM         0         6         152         47         1         47           RALIS         0         5	NEWTON	0	28	1,765	350	19	406	2,568
OSAGE         0         13         206         35         5         43           OZARK         0         4         473         58         0         272           PEMISCOT         0         14         1,306         129         10         322           PERRY         0         7         481         137         18         157           PETTIS         0         26         1,631         304         24         641           PHETPS         0         23         1,706         286         26         392           PIKE         0         14         622         142         2         136           PLATTE         0         28         1,027         170         37         313           POLK         1         11         1,222         213         14         336           PULSKI         0         15         1,239         189         11         129           PUTNAM         0         6         152         47         1         47         1         47           RALIS         0         5         273         67         2         72         2         72	NODAWAY	0	10	434	102	8	104	658
OSAGE         0         13         206         35         5         43           OZARK         0         4         473         58         0         272           PEMISCOT         0         14         1,306         129         10         322           PERRY         0         7         481         137         18         157           PETTIS         0         26         1,631         304         24         641           PHETPS         0         23         1,706         286         26         392           PIKE         0         14         622         142         2         136           PLATTE         0         28         1,027         170         37         313           POLK         1         11         1,222         213         14         336           PULSKI         0         15         1,239         189         11         129           PUTNAM         0         6         152         47         1         47         1         47           RALIS         0         5         273         67         2         72         2         72	OREGON	0	4	789	108	2	109	1,012
PEMISCOT         0         14         1,306         129         10         322           PERRY         0         7         481         137         18         157           PETTIS         0         26         1,631         304         24         641           PHELPS         0         23         1,706         286         26         392           PIKE         0         14         622         142         2         136           PLATTE         0         28         1,027         170         37         313           POLK         1         11         1,222         213         14         336           PULSKI         0         15         1,239         189         11         129           PUTNAM         0         6         152         47         1         47           RALLS         0         5         273         67         2         72           RANDOLPH         0         12         1,063         198         11         379           RAY         0         9         515         124         11         121           REYNOLDS         0			13					302
PEMISCOT         0         14         1,306         129         10         322           PERRY         0         7         481         137         18         157           PETTIS         0         26         1,631         304         24         641           PHELPS         0         23         1,706         286         26         392           PIKE         0         14         622         142         2         136           PLATTE         0         28         1,027         170         37         313           POLK         1         11         1,222         213         14         336           PULSKI         0         15         1,239         189         11         129           PUTNAM         0         6         152         47         1         47           RALLS         0         5         273         67         2         72           RANDOLPH         0         12         1,063         198         11         379           RAY         0         9         515         124         11         121           REYNOLDS         0								807
PERRY   0					ļ	_		1,781
PETTIS 0 26 1,631 304 24 641 PHELPS 0 23 1,706 286 26 392 PIKE 0 14 622 142 2 136 PLATTE 0 28 1,027 170 37 313 POLK 1 111 1,222 213 14 336 PULASKI 0 15 1,239 189 11 129 PUTNAM 0 6 152 47 1 1 47 RALLS 0 5 5 273 67 2 72 RANDOLPH 0 12 1,063 198 11 379 RAY 0 9 515 124 11 121 REYNOLDS 0 4 4 418 70 5 84 RIPLEY 0 11 924 142 1 198 SALINE 0 8 832 171 8 217 SCHUYLER 0 0 0 134 33 1 30 30 SCOTLAND 0 0 3 9 52 SCOTLAND 0 0 3 96 20 2 8 SCOTT 0 36 2,056 329 26 614 SHANNON 0 6 5 522 74 3 106 SHELBY 0 1 1 185 48 5 60 ST CHARLES 0 93 4,297 946 129 870 ST CLAIRE 0 93 4,297 946 129 870 ST CLAIRE 0 93 4,297 946 129 870 ST LOUIS CITY 2 302 17,245 2,050 136 2,951 ST LOUIS COUNTY 1 602 21,902 3,569 294 5,924 STEDENEWY 0 1 1 127 45 6 127 STANS 0 12 1463 117 STONE 0 0 1 1 127 45 6 127 STANS 0 12 1463 117 STONE 0 0 1 1 127 45 6 177 STANS 0 12 146 117 STONE 0 0 1 1 127 45 6 177 STONE 0 0 1 1 127 45 6 177 STANS 0 11 1,051 184 5 198 SULLIVAN 0 1 1 127 45 6 177 STANS 0 11 1,051 184 5 198 SULLIVAN 0 1 1 1,051 184 5 198 SULLIVAN 1 1 166 835 153 1 1 150 WASHINGTON 0 18 832 157 11 1001 WASHINGTON 0 10 0 0 0 12 0 1,091 157 7 254 WORTH 0 0 0 0 0 0 12 0 1,091 157 7 254 WORTH 0 0 0 0 0 0 0 0 0 0 0 0 0 0 0 0 0 0 0		<u> </u>						800
PHELPS		<del> </del>						2,626
PIKE         0         14         622         142         2         136           PLATTE         0         28         1,027         170         37         313           POLK         1         11         1,222         213         14         336           PULASKI         0         15         1,239         188         11         129           PUTNAM         0         6         152         47         1         47           RALIS         0         5         273         67         2         72           RANDOLPH         0         12         1,063         198         11         379           RAY         0         9         515         124         11         121           REYNOLDS         0         4         418         70         5         84           RIPLEY         0         11         924         142         1         198           SALINE         0         8         832         171         8         217           SCHUYLER         0         0         134         33         1         30           SCOTTAND         0         36				-				2,433
PLATTE								916
POLK         1         11         1,222         213         14         336           PULASKI         0         15         1,239         189         11         129           PUTNAM         0         6         152         47         1         47           RALLS         0         5         273         67         2         72           RANDOLPH         0         12         1,063         198         11         379           RAY         0         9         515         124         11         121           REYNOLDS         0         4         418         70         5         84           RIPLEY         0         11         924         142         1         198           SALINE         0         8         8322         171         8         217           SCHUYLER         0         0         134         33         1         30           SCOTTAND         0         36         2,056         329         26         614           SHANNON         0         6         522         74         3         106           SHELBY         0         1		<del> </del>						1,575
PULASKI         0         15         1,239         189         11         129           PUTNAM         0         6         152         47         1         47           RALLS         0         5         273         67         2         72           RANDOLPH         0         12         1,063         198         11         379           RAY         0         9         515         124         11         121           REYNOLDS         0         4         418         70         5         84           RIPLEY         0         11         924         142         1         198           SALINE         0         8         832         171         8         217           SCHUYLER         0         0         134         33         1         30           SCOTTAND         0         3         96         20         2         8           SCOTT         0         36         2,056         329         26         614           SHARNON         0         6         522         74         3         106           STELBY         0         1 <td< td=""><td></td><td>ļ</td><td></td><td></td><td></td><td></td><td></td><td>1,797</td></td<>		ļ						1,797
PUTNAM 0 0 6 152 47 1 47 RALLS 0 0 5 273 67 2 72 RANDOLPH 0 12 1,063 198 11 379 RAY 0 9 515 124 11 121 REYNOLDS 0 4 418 70 5 84 RIPLEY 0 111 924 142 1 198 SALINE 0 8 832 171 8 217 SCHUYLER 0 0 134 33 1 30 SCOTLAND 0 3 96 20 2 8 SCOTT 0 36 2,056 329 26 614 SHANNON 0 6 522 74 3 106 ST CHARLES 0 93 4,297 946 129 870 ST CLAIR 0 12 456 88 5 75 ST FRANCOIS 1 70 3,290 529 30 1,094 ST LOUIS CITY 2 302 17,245 2,050 136 2,951 ST LOUIS COUNTY 1 602 21,902 3,569 294 5,924 STE GENEVIEVE 0 5 416 103 5 176 STODARD 0 6 814 127 3 88 SULLIVAN 0 1 217 45 6 127 TANEY 0 62 11 1,051 184 5 198 VERNON 0 1 1 217 45 6 127 TANEY 0 32 1,854 249 19 298 TEXAS 0 11 1,051 184 5 198 VERNON 0 12 954 167 9 219 WARREN 0 12 954 167 9 219 WARREN 0 12 954 167 7 254 WORTH 0 0 0 42 20 5 22  WORTH 0 0 0 42 20 5 22  WORTH 0 0 0 42 20 5 22  WORTH 0 0 0 157 7 7 254 WORTH 0 0 0 42 20 5 22								
RALLS  O  S  RANDOLPH  O  112  1,063  198  11  379  RAY  O  9  515  124  11  121  REYNOLDS  O  4  418  70  5  84  RIPLEY  O  11  924  142  1  198  SALINE  SCHUYLER  O  O  0  134  33  1  30  SCOTLAND  O  3  6  2  6  6  6  14  SHANNON  O  6  5  ST CHARLES  O  93  4,297  ST FRANCOIS  1  TO  ST FRANCOIS  1  TO  ST FRANCOIS  1  TO  3,290  529  30  1,094  ST LOUIS CUTYY  2  302  17,245  ST LOUIS CUTYY  1  ST LOUIS CUNTY  1  602  21,902  3,569  294  5,924  STODDARD  O  0  1  1  1  1  1  1  1  1  1  1  1  1								1,583
RANDOLPH  RAY  RAY  RAY  RAY  REYNOLDS  REYNOLDS  RAY  RAY  REYNOLDS  RAY  RAY  REYNOLDS  RAY  RAY  RAY  RAY  RAY  RAY  RAY  RA								253
RAY 0 9 515 124 11 121 REYNOLDS 0 4 418 70 5 84 RIPLEY 0 111 924 142 1 198 SALINE 0 8 832 171 8 217 SCHUYLER 0 0 134 33 1 30 SCOTLAND 0 3 96 20 2 8 SCOTT 0 36 2,056 329 26 614 SHANNON 0 6 522 74 3 106 ST CHARLES 0 93 4,297 946 129 870 ST CLAIR 0 12 456 88 5 75 ST FRANCOIS 1 70 3,290 529 30 1,094 ST LOUIS COUNTY 1 602 21,902 3,569 294 5,924 STE GENEVIEVE 0 5 416 103 5 176 STODDARD 0 6 814 127 3 88 SULLIVAN 0 12 954 167 9 219 WARREN 0 0 12 954 167 9 219 WARREN 0 12 954 WORTH 0 0 26 WAYNE 1 160 885 153 1 150 WAYNE 1 160 885 153 1 150 WEBSTER 0 0 12 954 WORTH 0 0 66 WAYNE WORTH 0 0 0 42 20 5 22 WORTH WORTH 0 0 0 42 20 5 22		<del> </del>						419
REYNOLDS         0         4         418         70         5         84           RIPLEY         0         11         924         142         1         198           SALINE         0         8         832         171         8         217           SCHUYLER         0         0         134         33         1         30           SCOTLAND         0         3         96         20         2         8           SCOTT         0         36         2,056         329         26         614           SHANNON         0         6         522         74         3         106           SHELBY         0         1         185         48         5         60           ST CLAIR         0         12         456         88         5         75           ST FRANCOIS         1         70         3290         529         30         1,094           ST LOUIS CITY         2         302         17,245         2,050         136         2,951           ST LOUIS COUNTY         1         602         21,902         3,569         294         5,924           STE GENEVIEVE								1,663
RIPLEY 0 11 924 142 1 198 SALINE 0 8 832 171 8 217 SCHUYLER 0 0 0 134 33 1 30 SCOTLAND 0 3 96 20 2 8 SCOTT 0 36 2,056 329 26 614 SHANNON 0 6 522 74 3 106 SHELBY 0 1 185 48 5 60 ST CHARLES 0 93 4,297 946 129 870 ST CLAIR 0 12 456 88 5 75 ST FRANCOIS 1 70 3,290 529 30 1,094 ST LOUIS CITY 2 302 17,245 2,050 136 2,951 ST LOUIS COUNTY 1 602 21,902 3,569 294 5,924 STE GENEVIEVE 0 5 416 103 5 176 STODARD 0 6 814 127 3 88 STONE 0 6 814 127 3 88 SULLIVAN 0 1 217 45 6 127 TANEY 0 32 1,854 249 19 298 TEXAS 0 11 1,051 184 5 198 VERNON 0 12 954 167 9 219 WARREN 0 18 16 835 153 1 101 WASHINGTON 0 30 1,439 243 10 265 WAYNE 1 166 835 153 1 150 WEBSTER 0 20 1,091 157 7 254 WORTH 0 0 0 42 20 5 22								780
SALINE         0         8         832         171         8         217           SCHUYLER         0         0         134         33         1         30           SCOTLAND         0         3         96         20         2         8           SCOTT         0         36         2,056         329         26         614           SHANNON         0         6         522         74         3         106           SHELBY         0         1         185         48         5         60           ST CHARLES         0         93         4,297         946         129         870           ST CLAIR         0         12         456         88         5         75           ST FRANCOIS         1         70         3,290         529         30         1,094           ST LOUIS CITY         2         302         17,245         2,050         136         2,951           ST LOUIS COUNTY         1         602         21,902         3,569         294         5,924           STE GENEVIEVE         0         5         416         103         5         176           ST		ļ						581
SCHUYLER         0         0         134         33         1         30           SCOTLAND         0         3         96         20         2         8           SCOTT         0         36         2,056         329         26         614           SHANNON         0         6         522         74         3         106           SHELBY         0         1         185         48         5         60           ST CHARLES         0         93         4,297         946         129         870           ST CLAIR         0         12         456         88         5         75           ST FRANCOIS         1         70         3,290         529         30         1,094           ST LOUIS CITY         2         302         17,245         2,050         136         2,951           ST LOUIS COUNTY         1         602         21,902         3,569         294         5,924           STE GENEVIEVE         0         5         416         103         5         176           STODDAD         0         28         1,463         274         8         403 <t< td=""><td></td><td>ļ</td><td></td><td></td><td></td><td></td><td></td><td>1,276</td></t<>		ļ						1,276
SCOTLAND         0         3         96         20         2         8           SCOTT         0         36         2,056         329         26         614           SHANNON         0         6         522         74         3         106           SHELBY         0         1         185         48         5         60           ST CLAIR         0         93         4,297         946         129         870           ST CLAIR         0         12         456         88         5         75           ST FRANCOIS         1         70         3,290         529         30         1,094           ST LOUIS CITY         2         302         17,245         2,050         136         2,951           ST LOUIS COUNTY         1         602         21,902         3,569         294         5,924           STE GENEVIEVE         0         5         416         103         5         176           STODDARD         0         28         1,463         274         8         403           STONE         0         6         814         127         3         88           S								1,236
SCOTT         0         36         2,056         329         26         614           SHANNON         0         6         522         74         3         106           SHELBY         0         1         185         48         5         60           ST CHARLES         0         93         4,297         946         129         870           ST CLAIR         0         12         456         88         5         75           ST FRANCOIS         1         70         3,290         529         30         1,094           ST LOUIS CITY         2         302         17,245         2,050         136         2,951           ST LOUIS COUNTY         1         602         21,902         3,569         294         5,924           STE GENEVIEVE         0         5         416         103         5         176           STODDARD         0         28         1,463         274         8         403           STONE         0         6         814         127         3         88           SULLIVAN         0         1         217         45         6         127					ļ			198
SHANNON         0         6         522         74         3         106           SHELBY         0         1         185         48         5         60           ST CHARLES         0         93         4,297         946         129         870           ST CLAIR         0         12         456         88         5         75           ST FRANCOIS         1         70         3,290         529         30         1,094           ST LOUIS CITY         2         302         17,245         2,050         136         2,951           ST LOUIS COUNTY         1         602         21,902         3,569         294         5,924           STE GENEVIEVE         0         5         416         103         5         176           STODDARD         0         28         1,463         274         8         403           STONE         0         6         814         127         3         88           SULLIVAN         0         1         217         45         6         127           TANEY         0         32         1,854         249         19         298		ļ						129
SHELBY         0         1         185         48         5         60           ST CHARLES         0         93         4,297         946         129         870           ST CLAIR         0         12         456         88         5         75           ST FRANCOIS         1         70         3,290         529         30         1,094           ST LOUIS CITY         2         302         17,245         2,050         136         2,951           ST LOUIS COUNTY         1         602         21,902         3,569         294         5,924           STE GENEVIEVE         0         5         416         103         5         176           STODDARD         0         28         1,463         274         8         403           STONE         0         6         814         127         3         88           SULLIVAN         0         1         217         45         6         127           TANEY         0         32         1,854         249         19         298           TEXAS         0         11         1,051         184         5         198	SCOTT	ļ					614	3,061
ST CHARLES         0         93         4,297         946         129         870           ST CLAIR         0         12         456         88         5         75           ST FRANCOIS         1         70         3,290         529         30         1,094           ST LOUIS CITY         2         302         17,245         2,050         136         2,951           ST LOUIS COUNTY         1         602         21,902         3,569         294         5,924           STE GENEVIEVE         0         5         416         103         5         176           STODDARD         0         28         1,463         274         8         403           STONE         0         6         814         127         3         88           SULLIVAN         0         1         217         45         6         127           TANEY         0         32         1,854         249         19         298           TEXAS         0         11         1,051         184         5         198           VERNON         0         12         954         167         9         219	SHANNON	0	6	522		3	106	711
ST CLAIR         0         12         456         88         5         75           ST FRANCOIS         1         70         3,290         529         30         1,094           ST LOUIS CITY         2         302         17,245         2,050         136         2,951           ST LOUIS COUNTY         1         602         21,902         3,569         294         5,924           STE GENEVIEVE         0         5         416         103         5         176           STODDARD         0         28         1,463         274         8         403           STONE         0         6         814         127         3         88           SULLIVAN         0         1         217         45         6         127           TANEY         0         32         1,854         249         19         298           TEXAS         0         11         1,051         184         5         198           VERNON         0         12         954         167         9         219           WARREN         0         18         828         157         11         101 <t< td=""><td></td><td>0</td><td></td><td></td><td></td><td></td><td></td><td>299</td></t<>		0						299
ST FRANCOIS         1         70         3,290         529         30         1,094           ST LOUIS CITY         2         302         17,245         2,050         136         2,951           ST LOUIS COUNTY         1         602         21,902         3,569         294         5,924           STE GENEVIEVE         0         5         416         103         5         176           STODDARD         0         28         1,463         274         8         403           STONE         0         6         814         127         3         88           SULLIVAN         0         1         217         45         6         127           TANEY         0         32         1,854         249         19         298           TEXAS         0         11         1,051         184         5         198           VERNON         0         12         954         167         9         219           WARREN         0         18         828         157         11         101           WASHINGTON         0         30         1,439         243         10         265	ST CHARLES	0	93	4,297	946	129	870	6,335
ST LOUIS CITY         2         302         17,245         2,050         136         2,951           ST LOUIS COUNTY         1         602         21,902         3,569         294         5,924           STE GENEVIEVE         0         5         416         103         5         176           STODDARD         0         28         1,463         274         8         403           STONE         0         6         814         127         3         88           SULLIVAN         0         1         217         45         6         127           TANEY         0         32         1,854         249         19         298           TEXAS         0         11         1,051         184         5         198           VERNON         0         12         954         167         9         219           WARREN         0         18         828         157         11         101           WASHINGTON         0         30         1,439         243         10         265           WAYNE         1         16         835         153         1         150           WE	ST CLAIR	0			88	5	75	636
ST LOUIS COUNTY         1         602         21,902         3,569         294         5,924           STE GENEVIEVE         0         5         416         103         5         176           STODDARD         0         28         1,463         274         8         403           STONE         0         6         814         127         3         88           SULLIVAN         0         1         217         45         6         127           TANEY         0         32         1,854         249         19         298           TEXAS         0         11         1,051         184         5         198           VERNON         0         12         954         167         9         219           WARREN         0         18         828         157         11         101           WASHINGTON         0         30         1,439         243         10         265           WAYNE         1         16         835         153         1         150           WEBSTER         0         20         1,091         157         7         254           WORTH	ST FRANCOIS	1	70	3,290	529	30	1,094	5,014
STE GENEVIEVE         0         5         416         103         5         176           STODDARD         0         28         1,463         274         8         403           STONE         0         6         814         127         3         88           SULLIVAN         0         1         217         45         6         127           TANEY         0         32         1,854         249         19         298           TEXAS         0         11         1,051         184         5         198           VERNON         0         12         954         167         9         219           WARREN         0         18         828         157         11         101           WASHINGTON         0         30         1,439         243         10         265           WAYNE         1         16         835         153         1         150           WEBSTER         0         20         1,091         157         7         254           WORTH         0         0         42         20         5         22	ST LOUIS CITY	2	302	17,245	2,050	136	2,951	22,686
STODDARD         0         28         1,463         274         8         403           STONE         0         6         814         127         3         88           SULLIVAN         0         1         217         45         6         127           TANEY         0         32         1,854         249         19         298           TEXAS         0         11         1,051         184         5         198           VERNON         0         12         954         167         9         219           WARREN         0         18         828         157         11         101           WASHINGTON         0         30         1,439         243         10         265           WAYNE         1         16         835         153         1         150           WEBSTER         0         20         1,091         157         7         254           WORTH         0         0         42         20         5         22	ST LOUIS COUNTY	1	602	21,902	3,569	294	5,924	32,292
STONE         0         6         814         127         3         88           SULLIVAN         0         1         217         45         6         127           TANEY         0         32         1,854         249         19         298           TEXAS         0         11         1,051         184         5         198           VERNON         0         12         954         167         9         219           WARREN         0         18         828         157         11         101           WASHINGTON         0         30         1,439         243         10         265           WAYNE         1         16         835         153         1         150           WEBSTER         0         20         1,091         157         7         254           WORTH         0         0         42         20         5         22	STE GENEVIEVE	0	5	416	103	5	176	705
SULLIVAN         0         1         217         45         6         127           TANEY         0         32         1,854         249         19         298           TEXAS         0         11         1,051         184         5         198           VERNON         0         12         954         167         9         219           WARREN         0         18         828         157         11         101           WASHINGTON         0         30         1,439         243         10         265           WAYNE         1         16         835         153         1         150           WEBSTER         0         20         1,091         157         7         254           WORTH         0         0         42         20         5         22	STODDARD	0	28	1,463	274	8	403	2,176
TANEY         0         32         1,854         249         19         298           TEXAS         0         11         1,051         184         5         198           VERNON         0         12         954         167         9         219           WARREN         0         18         828         157         11         101           WASHINGTON         0         30         1,439         243         10         265           WAYNE         1         16         835         153         1         150           WEBSTER         0         20         1,091         157         7         254           WORTH         0         0         42         20         5         22	STONE	0	6	814	127	3	88	1,038
TEXAS         0         11         1,051         184         5         198           VERNON         0         12         954         167         9         219           WARREN         0         18         828         157         11         101           WASHINGTON         0         30         1,439         243         10         265           WAYNE         1         16         835         153         1         150           WEBSTER         0         20         1,091         157         7         254           WORTH         0         0         42         20         5         22	SULLIVAN	0	1	217	45	6	127	396
TEXAS         0         11         1,051         184         5         198           VERNON         0         12         954         167         9         219           WARREN         0         18         828         157         11         101           WASHINGTON         0         30         1,439         243         10         265           WAYNE         1         16         835         153         1         150           WEBSTER         0         20         1,091         157         7         254           WORTH         0         0         42         20         5         22	TANEY	0	32	1,854	249	19	298	2,452
VERNON         0         12         954         167         9         219           WARREN         0         18         828         157         11         101           WASHINGTON         0         30         1,439         243         10         265           WAYNE         1         16         835         153         1         150           WEBSTER         0         20         1,091         157         7         254           WORTH         0         0         42         20         5         22	TEXAS	<del> </del>			184		198	1,449
WARREN         0         18         828         157         11         101           WASHINGTON         0         30         1,439         243         10         265           WAYNE         1         16         835         153         1         150           WEBSTER         0         20         1,091         157         7         254           WORTH         0         0         42         20         5         22								1,361
WASHINGTON         0         30         1,439         243         10         265           WAYNE         1         16         835         153         1         150           WEBSTER         0         20         1,091         157         7         254           WORTH         0         0         42         20         5         22		<del></del>						1,115
WAYNE     1     16     835     153     1     150       WEBSTER     0     20     1,091     157     7     254       WORTH     0     0     42     20     5     22								1,987
WEBSTER         0         20         1,091         157         7         254           WORTH         0         0         42         20         5         22		<del></del>			ļ			1,156
WORTH 0 0 42 20 5 22								1,529
		ļ			ļ			1,529
100 PH = H		0			ļ			
WRIGHT         0         14         996         130         7         162           NOT AVAILABLE         0         0         26         2         0         2		ļ						1,309 30

TABLE 19
QUALIFIED MEDICARE BENEFICIARY, SPECIFIED LOW-INCOME MEDICARE BENEFICIARY
SEPTEMBER 2022

		QMB AND	TOTAL		SLMB AND	TOTAL
	QMB ONLY	MHABD	QMB PERSONS	SLMB ONLY	MHABD	SLMB PERSONS
STATEWIDE	13,376	99,671	113,047	23,162	16,625	39,787
ADAIR	58	510	568	88	73	161
ANDREW	30	154	184	48	31	79
ATCHISON	11	79	90	33	24	57
AUDRAIN	69	519	588	95	100	195
BARRY	131	738	869	250	98	348
BARTON	47	257	304	95	35	130
BATES	58	315	373	98	55	153
BENTON	94	545	639	159	79	238
BOLLINGER	35	357	392	59	60	119
BOONE	255	1,971	2,226	360	351	711
BUCHANAN	275	1,707	1,982	362	305	667
BUTLER	144	1,566	1,710	270	267	537
CALDWELL	34	132	166	39	25	64
CALLAWAY	183	626	809	163	91	254
CAMDEN	109	561	670	163	102	265
CAPE GIRARDEAU	140	1,334	1,474	280	244	524
CARROLL	21	177	198	40	28	68
CARTER	21	246	267	47	45	92
CASS	144	920	1,064	270	194	464
CEDAR	72	372	444	95	73	168
CHARITON	14	161	175	25	28	53
CHRISTIAN	131	904	1,035	293	153	446
CLARK	13	110	123	27	20	47
CLAY	301	1,893	2,194	531	367	898
CLINTON	38	200	238	58	50	108
COLE	148	1,003	1,151	205	207	412
COOPER	26	291	317	74	80	154
CRAWFORD	81	629	710	171	114	285
DADE	35	144	179	67	36	103
DALLAS	79	424	503	137	62	199
DAVIESS	15	120	135	49	18	67
DE KALB	21	207	228	54	34	88
DENT	43	474	517	87	71	158
DOUGLAS	70	348	418	117	43	160
DUNKLIN	118	1,402	1,520	211	212	423
FRANKLIN	204	1,339	1,543	455	232	687
GASCONADE	27	241	268	59	50	109
GENTRY	18	105	123	27	26	53
GREENE	717	4,883	5,600	1,346	732	2,078
GRUNDY	33	253	286	53	37	90
HARRISON	38	211	249	41	56	97
HENRY	67	573	640	154	85	239
HICKORY	57	223	280	90	36	126
HOLT	7	70	77	19	16	35
HOWARD	23	191	214	44	25	69
HOWELL	230	1,328	1,558	391	186	
IRON	35	399	434	76	47	123
JACKSON	1,458	10,397	11,855	2,551	1,667	4,218
JASPER	405	2,503	2,908	605	419	
JEFFERSON	403	2,330	2,733	684	446	
JOHNSON	66	480	546	136	99	
KNOX	13	76	89	16	20	36
LACLEDE	140	807	947	246	122	
LAFAYETTE	52	581	633	134	129	
LAWRENCE	141	795	936	241	94	
LEWIS	25	169	194	35	25	
LINCOLN	121	738	859	201	135	
LINN	45	277	322	68	61	
LIVINGSTON	32	350	382	57	59	
MACON	24	268	292	53	60	
	'					

TABLE 19
QUALIFIED MEDICARE BENEFICIARY, SPECIFIED LOW-INCOME MEDICARE BENEFICIARY
SEPTEMBER 2022

		QMB AND	TOTAL		SLMB AND	TOTAL
	QMB ONLY	MHABD	QMB PERSONS	SLMB ONLY	MHABD	SLMB PERSONS
MARIES	25	151	176	46	25	71
MARION	49	809	858	105	133	238
MCDONALD	88	379	467	130	64	194
MERCER	10	55	65	12	14	26
MILLER	71	523	594	156	109	265
MISSISSIPPI	37	487	524	80	88	168
MONITEAU	25	178	203	50	47	97
MONROE	25	162	187	28	42	70
MONTGOMERY	30	234	264	60	53	113
MORGAN	79	547	626	130	89	219
NEW MADRID	43	608	651	72	99	171
NEWTON	176	954	1,130	304	185	489
NODAWAY	70	252	322	60	51	111
OREGON	51	499	550	100	43	143
OSAGE	12	118	130	32	25	57
OZARK	53	334	387	82	44	126
PEMISCOT	53	792	845	115	105	220
PERRY	26	310	336	53	75	128
PETTIS	132	1,089	1,221	193	164	357
PHELPS	120	948	1,068	187	167	354
PIKE	48	385	433	85	85	170
PLATTE	78	493	571	134	115	249
POLK	95	734	829	189	119	308
PULASKI	84	550	634	146	83	229
PUTNAM	13	104	117	23	27	50
RALLS	18	166	184	23	29	52
RANDOLPH	73	681	754	108	112	220
RAY	36	278	314	86	61	147
REYNOLDS	27	246	273	42	46	88
RIPLEY	45	528	573	89	113	202
SALINE	45	489	534	99	66	165
SCHUYLER	9	98	107	24	8	32
SCOTLAND	6	54	60	14	11	25
SCOTT	134	1,220	1,354	238	251	489
SHANNON	34	347	381	66	43	109
SHELBY	15	113	128	23	24	47
ST CHARLES	354	2,052	2,406	591	416	1,007
ST CLAIR	38	241	279	54	48	102
ST FRANCOIS	261	1,933	2,194	397	314	711
ST LOUIS CITY	872	9,043	9,915	1,328	1,164	2,492
ST LOUIS COUNTY	1,371	12,145	13,516	2,448	2,019	4,467
STE GENEVIEVE	29	262	291	51	64	115
STODDARD	110	960	1,070	188	172	360
STONE	87	437	524	204	60	264
SULLIVAN	16	176	192	39	34	73
TANEY	190	1,053	1,243	365	144	509
TEXAS	114	612	726	176	120	<u> </u>
VERNON	77	543	620	129	102	231
WARREN	45	433	478	110	67	177
WASHINGTON	89	759	848	167	110	
WAYNE	60	500	560	91	88	
WEBSTER	126	615	741	255		330
WORTH	9	37	46	13	15	
WRIGHT	112	573		184	75	
NOT AVAILABLE	0	9	9	3	2	

Figure 5
MO HealthNet Recipients

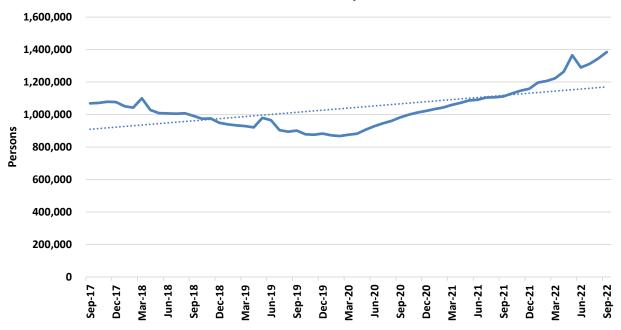


Figure 6
MO HealthNet Payments

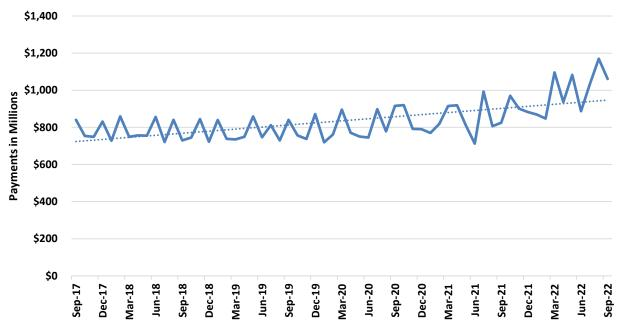
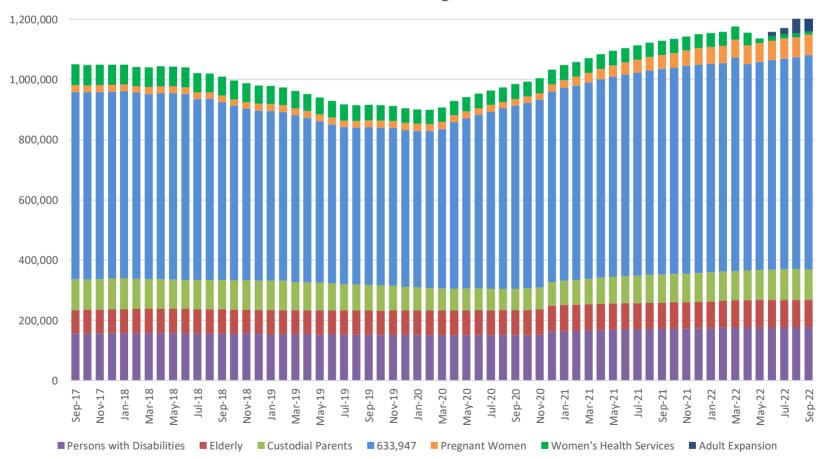


TABLE 20
MO HEALTHNET PERSONS ELIGIBLE AT MONTH END
SEPTEMBER 30, 2022

					CHANGE FROM	CHANGE FROM	CHANGE FROM
	SEP-30-2022	AUG-31-2022	JUL-31-2022	SEP-30-2021	LAST MONTH	2 MONTHS AGO	LAST YEAR
PERSONS WITH DISABILITIES	175,052	175,171	175,174	177,114	-0.1%	-0.1%	-1.2%
ELDERLY	93,254	92,814	92,217	90,207	0.5%	1.1%	3.4%
CUSTODIAL PARENTS	114,007	111,731	109,865	100,095	2.0%	3.8%	13.9%
CHILDREN	711,767	703,503	700,447	682,639	1.2%	1.6%	4.3%
PREGNANT WOMEN	33,490	34,407	38,945	62,718	-2.7%	-14.0%	-46.6%
ADULT EXPANSION	260,132	240,649	209,810	N/A	N/A	N/A	N/A
TOTAL	1,387,702	1,358,275	1,326,458	1,112,773	2.2%	4.6%	24.7%
WOMEN'S HEALTH SERVICES (WHS)	12,456	12,474	12,451	46,269	-0.1%	0.0%	-73.1%
TOTAL+WHS	1,400,158	1,370,749	1,338,909	1,159,042	2.1%	2.4%	15.5%

Note: Eligible persons who did not meet spenddown or who did not pay a premium are not included.

Figure 7
MO HealthNet Persons Eligible at Month End



## TABLE 21 MO HEALTHNET RECIPIENTS AND PAYMENTS - GRAND TOTAL SEPTEMBER 2022

ELIGIBILITY CATEGORY: ALL CATEGORIES
NUMBER OF ELIGIBLES ENROLLED ON 09/30/22: 1,387,702

	EXPENDITURES	RECIPIENTS	COST PER RECIPIENT	UNITS OF SERVICE	UNITS PER RECIPIENT	COST PEF SERVICI
NURSING FACILITIES	\$97,544,890.30	21,390 *	\$4,560.30	166,184	7.8	\$586.9
LIOSDITALS	¢402 CZE 0C0 ZZ	04.727.*	Ć1 004 4C	004 506	10.4	¢105.6
HOSPITALS	\$103,675,069.77	94,727 *	\$1,094.46	981,506	10.4	\$105.6
OUTPATIENT	\$44,590,603.57	92,957	\$479.69	926,809	10.0	\$48.1
DENTAL SERVICES	\$473,464.14	3,225 *	\$146.81	8,117	2.5	\$58.3
PHARMACY	\$134,431,202.55	311,133 *	\$432.07	1,398,495	4.5	\$96.1
PART D - COPAYS	\$165,172.20	38,174 *	\$4.33	265,883	7.0	\$0.6
DUNGICIAN DELATED	da4 caa aaa aa	455 C14 *	¢222.55	4 505 007	0.7	<u> </u>
PHYSICIAN RELATED  PHYSICIAN	\$34,632,022.90 \$198,777.08	155,614 * 2,424	\$222.55 \$82.00	1,505,987 5,038	9.7 2.1	\$23.0 \$39.4
CLINIC	\$23,074,919.34	104,039	\$221.79	1,301,073	12.5	\$17.7
FAMILY PLANNING	\$1,560,739.76	17,998	\$86.72	18,737	1.0	\$83.3
X-RAY AND LAB	\$1,752,731.83	17,074	\$102.66	76,429	4.5	\$22.9
NURSE PRACTITIONER	\$6,947.85	113	\$61.49	215	1.9	\$32.3
PODIATRY	\$274,036.12	5,378	\$50.96	9,979	1.9	\$27.4
CRNA SERVICES	\$0.00	0	\$0.00	0	0.0	\$0.0
RURAL HEALTH CLINICS  CASE MANAGEMENT	\$2,357,705.85 \$2,788.81	21,103 41	\$111.72 \$68.02	29,147 44	1.4	\$80.8 \$63.3
FED QUALIFIED HEALTH CARE	\$5,164,872.13	19,585	\$263.72	57,731	3.0	\$89.4
PSYCHOLOGIST SERVICES	\$238,504.13	3,220	\$74.07	7,594	2.4	\$31.4
IN-HOME SERVICES	\$91,391,942.52	56,988 *	\$1,603.71	16,068,208	282.0	\$5.69
HOME HEALTH SERVICES	\$194,932.12	391	\$498.55	8,646	22.1	\$22.5
ADULT DAY HEALTH CARE	\$2,329,061.41	1,332	\$1,748.54	605,834	454.8	\$3.84
AGED AND DISABLED WAIVER	\$7,444,649.28	10,570	\$704.32	1,172,024	110.9	\$6.3
PERSONAL CARE	\$78,530,750.52	53,794	\$1,459.84	13,964,114	259.6	\$5.62
AIDS WAIVER	\$233,914.86	56	\$4,177.05	6,994	124.9	\$33.4
PHYSICAL DISABLED WAIVER INDEPENDENT LIVING WAIVER	\$1,916,595.46 \$736,462.19	164 611	\$11,686.56 \$1,205.34	150,498 159,735	917.7 261.4	\$12.74 \$4.63
FAMILY CARE GIVING WAIVER	\$730,402.19	0	\$1,203.34	139,733	0.0	\$0.0
BRAIN INJURY WAIVER	\$5,576.68	7	\$796.67	363	51.9	\$15.36
REHAB AND SPECIALTY SERVICES	\$21,409,177.49	1,330,859 *	\$16.09	3,210,531	2.4	\$6.6
AUDIOLOGY SERVICES	\$8,695.01	281	\$30.94	563	2.0	\$15.4
OPTOMETRIC SERVICES	\$256,346.00	4,390	\$58.39	10,486	2.4	\$24.45
DURABLE MEDICAL EQUIPMENT	\$4,152,402.87	18,332	\$226.51	905,430	49.4	\$4.59
AMBULANCE SERVICES	\$5,048,030.55	12,533	\$402.78	251,323	20.0	\$20.0
REHABILITATION CENTER HOSPICE	\$13,590.29 \$7,345,138.93	86	\$158.03	1,892	22.0	\$7.13
NON-EMERGENCY TRANS	\$7,345,138.93	1,689 1.328.395	\$4,348.81 \$3.43	54,156 1.985.182	32.1 1.5	\$135.6 \$2.2
NON-PARTICIPATING PROV	\$5,178.87	62	\$83.53	1,383,182	2.8	\$29.9
COMPREHENSIVE DAY REHAB	\$0.00	0	\$0.00	0	0.0	\$0.00
DISEASE MANAGEMENT	\$26,293.14	318	\$82.68	1,326	4.2	\$19.83
BUY-IN PREMIUMS	\$28,287,021.60	160,179 **	\$176.60			
PART-A	\$889,936.10	1,822	\$488.44			
PART-B	\$27,397,085.50	158,357	\$173.01			
MENTAL HEALTH SERVICES	\$175,840,075.32	62,500 *	\$2,813.44	5,261,816	84.2	\$33.4
PRIVATE HOME ICF/ID	\$552,725.50	71	\$7,784.87	2,252	31.7	\$245.4
ID/DD WAIVER	\$114,364,730.56	9,305	\$12,290.67	2,397,012	257.6	\$47.7
PSYCH REHAB-PRIVATE	\$3,618,288.75	2,551	\$1,418.38	137,213	53.8	\$26.3
CSTAR - PRIVATE	\$1,907,009.54	4,412	\$432.23	124,590	28.2	\$15.3
TARGETED CASE MANAGEMENT COMMUNITY SUPPORT WAIVER	\$6,548,954.92 \$12,003,528.46	18,105 3,794	\$361.72 \$3,163.82	757,905 1,700,980	41.9 448.3	\$8.6 \$7.0
CERT COMM BEHAV HLTH CLINC	\$36,844,837.59	36,034	\$1,022.50	141,864	3.9	\$259.7
PRIVATE PSYCH CARE UNDER AGE 22	\$0.00	0	\$0.00	0	0.0	\$0.00
STATE INSTITUTIONS	\$10,553,996.94	5,251 *	\$2,009.90	172,897	32.9	\$61.0
ICF/INTELLECTUAL DISABILITIES	\$6,409,396.36	234	\$27,390.58	7,316	31.3	\$876.08
MENTAL HOSPITAL	\$27,000.69	1	\$27,000.69	31	31.0	\$870.99
PSYCH CARE UNDER AGE 22	\$353,190.39	8	\$44,148.80	217	27.1	\$1,627.6
PSYCH REHAB-PUBLIC	\$0.00	0	\$0.00	0	0.0	\$0.0
CSTAR - PUBLIC	\$0.00	0	\$0.00	0	0.0	\$0.0
TARGETED CASE MANAGEMENT FSD CASE MANAGEMENT	\$1,309,936.32 \$2,454,473.18	4,575 456	\$286.32 \$5,382.62	151,613 13,720	33.1 30.1	\$8.64 \$178.90
EPSDT SERVICES	\$9,468,697.80	15,474 *	\$611.91	1,198,268	77.4	\$7.9
EPSDT SCREENINGS	\$1,121,422.39	1,157	\$969.25	89,819	77.6	\$12.4
EPSDT REFERRAL SERVICES	\$8,347,275.41	14,783	\$564.65	1,108,449	75.0	\$7.5
EPSDT TARGETED CASE MGMT	\$0.00	0	\$0.00	0	0.0	\$0.00
MANAGED CARE PREMIUMS	\$353,478,784.32	1,082,596 *	\$326.51			
	<del> </del>	1,384,838 *	\$766.41			

<sup>\*</sup> Unduplicated total. \*\* Recipients are not added to the total.

prior period adjustments in the Managed Care rates.

Note: 1) Total expenditures do not include \$4,593,183.88

**CAPITATION: 1,082,596** 

<sup>2)</sup> The number of eligibles enrolled on the last day of the month is a point in time count of eligibles active on that date.

<sup>3)</sup> Capitation information provides the number of unduplicated individuals for which a claim was paid/adjusted during the month.

<sup>6)</sup> Managed Care enrollment includes both current and prior period enrollment paid in this month. Enrollment may appear higher than previous reports due to

**ELIGIBILITY CATEGORY: OLD AGE ASSISTANCE** NUMBER OF ELIGIBLES ENROLLED ON 09/30/22: 80,174

	FV======	DE 012121	COST PER	UNITS OF	UNITS PER	COST PER
NURSING FACILITIES	EXPENDITURES	RECIPIENTS	\$4.424.06	SERVICE	RECIPIENT	SERVICE CE 41.00
NURSING FACILITIES	\$63,286,107.73	14,305 *	\$4,424.06	116,797	8.2	\$541.85
HOSPITALS	\$9,368,028.77	14,700 *	\$637.28	203,770	13.9	\$45.97
INPATIENT	\$4,284,328.12	396	\$10,819.01	4,557	11.5	\$940.16
OUTPATIENT	\$5,083,700.65	14,538	\$349.68	199,213	13.7	\$25.52
DENTAL SERVICES	\$101,197.50	750 *	\$134.93	1,316	1.8	\$76.90
PHARMACY	\$3,784,091.80	10,718 *	\$353.06	140,425	13.1	\$26.95
PART D - COPAYS	\$65,784.53	15,379 *	\$4.28	106,435	6.9	\$0.62
PHYSICIAN RELATED	\$4,222,327.19	32,420 *	\$130.24	304,277	9.4	\$13.88
PHYSICIAN	\$46,365.37	803	\$57.74	1,874	2.3	\$24.74
CLINIC	\$3,132,833.19	25,268	\$123.98	271,799	10.8	\$11.53
FAMILY PLANNING X-RAY AND LAB	\$329.83 \$215,969.34	5 2,943	\$65.97 \$73.38	5 12,252	1.0 4.2	\$65.97 \$17.63
NURSE PRACTITIONER	\$1,358.86	34	\$39.97	73	2.2	\$17.03
PODIATRY	\$60,135.30	2,193	\$27.42	3,860	1.8	\$15.58
CRNA SERVICES	\$0.00	0	\$0.00	0	0.0	\$0.00
RURAL HEALTH CLINICS	\$400,487.65	6,240	\$64.18	8,762	1.4	\$45.71
CASE MANAGEMENT	\$0.00	0	\$0.00	0	0.0	\$0.00
FED QUALIFIED HEALTH CARE	\$337,885.55	1,943	\$173.90	4,239	2.2	\$79.71
PSYCHOLOGIST SERVICES	\$26,962.10	644	\$41.87	1,413	2.2	\$19.08
IN-HOME SERVICES	\$37,967,143.29	23,022 *	\$1,649.17	6,386,350	277.4	\$5.95
HOME HEALTH SERVICES	\$12,789.88	39	\$327.95	165	4.2	\$77.51
ADULT DAY HEALTH CARE AGED AND DISABLED WAIVER	\$321,491.49	136	\$2,363.91	45,609	335.4	\$7.05 \$6.41
PERSONAL CARE	\$6,986,060.42 \$30,565,307.37	9,835 21,578	\$710.33 \$1,416.50	1,090,298 5,241,157	110.9 242.9	\$6.41 \$5.83
AIDS WAIVER	\$43,643.13	10	\$4,364.31	915	91.5	\$47.70
PHYSICAL DISABLED WAIVER	\$0.00	0	\$0.00	0	0.0	\$0.00
INDEPENDENT LIVING WAIVER	\$37,851.00	22	\$1,720.50	8,206	373.0	\$4.61
FAMILY CARE GIVING WAIVER	\$0.00	0	\$0.00	0	0.0	\$0.00
BRAIN INJURY WAIVER	\$0.00	0	\$0.00	0	0.0	\$0.00
REHAB AND SPECIALTY SERVICES	\$8,632,051.35	81,009 *	\$106.56	597,640	7.4	\$14.44
AUDIOLOGY SERVICES	\$3,077.08	96	\$32.05	169	1.8	\$18.21
OPTOMETRIC SERVICES	\$55,522.47	1,218	\$45.58	2,372	2.0	\$23.41
DURABLE MEDICAL EQUIPMENT AMBULANCE SERVICES	\$625,971.96 \$816,463.56	5,478 3,700	\$114.27 \$220.67	304,824 70,651	55.7 19.1	\$2.05 \$11.56
REHABILITATION CENTER	\$4,489.97	39	\$115.13	853	21.9	\$5.26
HOSPICE	\$5,710,912.30	1,365	\$4,183.82	43,523	31.9	\$131.22
NON-EMERGENCY TRANS	\$1,412,936.78	80,471	\$17.56	175,100	2.2	\$8.07
NON-PARTICIPATING PROV	\$912.98	27	\$33.81	52	1.9	\$17.56
COMPREHENSIVE DAY REHAB DISEASE MANAGEMENT	\$0.00 \$1,764.25	0 35	\$0.00 \$50.41	0 96	0.0 2.7	\$0.00 \$18.38
BUY-IN PREMIUMS						,
PART-A	\$8,802,233.80 \$853.412.40	47,544 ** 1,748	\$185.14 \$488.22			
PART-B	\$7,948,821.40	45,796	\$173.57			
MENTAL HEALTH SERVICES	\$13,370,654.34	3,074 *	\$4,349.59	266,252	86.6	\$50.22
PRIVATE HOME ICF/ID	\$46,983.43	6	\$7,830.57	185	30.8	\$253.96
ID/DD WAIVER	\$10,393,500.27	838	\$12,402.74	172,334	205.7	\$60.31
PSYCH REHAB-PRIVATE CSTAR - PRIVATE	\$425,277.14 \$48,491.22	247 128	\$1,721.77	16,203 3,367	65.6 26.3	\$26.25 \$14.40
TARGETED CASE MANAGEMENT	\$48,491.22	841	\$378.84 \$408.91	3,367	47.3	\$14.40 \$8.64
COMMUNITY SUPPORT WAIVER	\$189,905.73	60	\$3,165.10	26,919	448.6	\$7.05
CERT COMM BEHAV HLTH CLINC	\$1,922,607.27	1,691	\$1,136.96	7,442	4.4	\$258.35
PRIVATE PSYCH CARE UNDER AGE 22	\$0.00	0	\$0.00	0	0.0	\$0.00
STATE INSTITUTIONS	\$2,186,184.16	261 *	\$8,376.18	10,003	38.3	\$218.55
ICF/INTELLECTUAL DISABILITIES	\$2,093,312.11	74	\$28,288.00	2,348	31.7	\$891.53
MENTAL HOSPITAL	\$27,000.69	1	\$27,000.69	31	31.0	\$870.99
PSYCH CARE UNDER AGE 22	\$0.00	0	\$0.00	0	0.0	\$0.00
PSYCH REHAB-PUBLIC CSTAR - PUBLIC	\$0.00 \$0.00	0	\$0.00 \$0.00	0	0.0	\$0.00 \$0.00
TARGETED CASE MANAGEMENT	\$65,871.36	186	\$354.15	7,624	41.0	\$0.00
FSD CASE MANAGEMENT	\$0.00	0	\$0.00	0	0.0	\$0.00
EPSDT SERVICES	\$166,930.61	754 *	\$221.39	106,355	141.1	\$1.57
EPSDT SCREENINGS	\$0.00	0	\$0.00	0	0.0	\$0.00
EPSDT REFERRAL SERVICES EPSDT TARGETED CASE MGMT	\$166,930.61 \$0.00	754 0	\$221.39 \$0.00	106,355	141.1 0.0	\$1.57 \$0.00
				U	0.0	\$0.00
MANAGED CARE PREMIUMS	\$0.00	0 *	\$0.00			

<sup>\*</sup> Unduplicated total. \*\* Reci**រាភិទី ភិទី D/MHD Monthly Management Report** 

### ELIGIBILITY CATEGORY: MO HEALTHNET FOR FAMILIES - ADULTS & CHILDREN NUMBER OF ELIGIBLES ENROLLED ON 09/30/22: 323,110

	EXPENDITURES	RECIPIENTS	COST PER RECIPIENT	UNITS OF SERVICE	UNITS PER RECIPIENT	COST PER SERVICE
NURSING FACILITIES	\$145,891.76	23 *	\$6,343.12	74	3.2	\$1,971.51
HOSPITALS	\$2,374,947.97	8,554 *	\$277.64	36,322	4.3	\$65.39
INPATIENT OUTPATIENT	\$1,332,149.57 \$1,042,798.40	160 8,470	\$8,325.93 \$123.12	1,190 35,132	7.4 4.2	\$1,119.45 \$29.68
OUTPATIENT	\$1,042,798.40	8,470	\$123.12	35,132	4.2	\$29.08
DENTAL SERVICES	\$10,869.24	61 *	\$178.18	256	4.2	\$42.46
PHARMACY	\$22,109,217.93	70,707 *	\$312.69	187,432	2.7	\$117.96
PART D - COPAYS	\$827.21	267 *	\$3.10	1,501	5.6	\$0.55
PHYSICIAN RELATED	\$1,346,096.94	9,081 *	\$148.23	37,404	4.1	\$35.99
PHYSICIAN	\$5,334.48	36	\$148.18	65	1.8	\$82.07
CLINIC	\$578,712.07	2,257	\$256.41	26,976	12.0	\$21.45
FAMILY PLANNING	\$425,678.29	5,068	\$83.99	4,637	0.9	\$91.80
X-RAY AND LAB	\$54,075.97	440	\$122.90	1,676	3.8	\$32.26
NURSE PRACTITIONER	\$0.00	0	\$0.00	0	0.0	\$0.00
PODIATRY CRNA SERVICES	\$2,674.86 \$0.00	23	\$116.30 \$0.00	34	1.5 0.0	\$78.67 \$0.00
RURAL HEALTH CLINICS	\$59,811.21	331	\$180.70	481	1.5	\$124.35
CASE MANAGEMENT	\$0.00	0	\$0.00	0	0.0	\$0.00
FED QUALIFIED HEALTH CARE	\$214,207.86	1,446	\$148.14	3,391	2.4	\$63.17
PSYCHOLOGIST SERVICES	\$5,602.20	56	\$100.04	144	2.6	\$38.90
IN HOME CERVICES	6220.274.05	222 *	¢4.426.20	62.524	200.4	AF
IN-HOME SERVICES	\$320,271.85	223 *	\$1,436.20	62,521	280.4	\$5.12
HOME HEALTH SERVICES ADULT DAY HEALTH CARE	\$0.00 \$2.474.16	0 2	\$0.00 \$1,237.08	793	0.0 396.5	\$0.00 \$3.12
AGED AND DISABLED WAIVER	\$142.83	1	\$142.83	23	23.0	\$6.21
PERSONAL CARE	\$314,528.08	218	\$1,442.79	61,048	280.0	\$5.15
AIDS WAIVER	\$0.00	0	\$0.00	0	0.0	\$0.00
PHYSICAL DISABLED WAIVER	\$0.00	0	\$0.00	0	0.0	\$0.00
INDEPENDENT LIVING WAIVER	\$3,126.78	5	\$625.36	657	131.4	\$4.76
FAMILY CARE GIVING WAIVER	\$0.00	0	\$0.00	0	0.0	\$0.00
BRAIN INJURY WAIVER	\$0.00	0	\$0.00	U	0.0	\$0.00
REHAB AND SPECIALTY SERVICES	\$218,628.44	321,974 *	\$0.68	394,387	1.2	\$0.55
AUDIOLOGY SERVICES	\$166.60	5	\$33.32	5	1.0	\$33.32
OPTOMETRIC SERVICES	\$3,810.20	64	\$59.53	174	2.7	\$21.90
DURABLE MEDICAL EQUIPMENT	\$75,671.84	180	\$420.40	6,061	33.7	\$12.49
AMBULANCE SERVICES	\$104,889.72	161	\$651.49	3,512	21.8	\$29.87
REHABILITATION CENTER HOSPICE	\$0.00 \$9,201.95	3	\$0.00 \$3,067.32	63	0.0 21.0	\$0.00 \$146.06
NON-EMERGENCY TRANS	\$24,731.41	321,949	\$0.08	384,566	1.2	\$0.06
NON-PARTICIPATING PROV	\$0.00	0	\$0.00	0	0.0	\$0.00
COMPREHENSIVE DAY REHAB	\$0.00	0	\$0.00	0	0.0	\$0.00
DISEASE MANAGEMENT	\$156.72	2	\$78.36	6	3.0	\$26.12
BUY-IN PREMIUMS	\$17,010.00	91 **	\$186.92			
PART-A	\$0.00	0	\$0.00			
PART-B	\$17,010.00	91	\$186.92			
MENTAL HEALTH SERVICES	\$5,197,719.25	7,059 *	\$736.33	135,443	19.2	\$38.38
PRIVATE HOME ICF/ID	\$7,929.88	1	\$7,929.88	31	31.0	\$255.80
ID/DD WAIVER	\$80,146.91	61	\$1,313.88	5,418	88.8	\$14.79
PSYCH REHAB-PRIVATE	\$97,083.86	130	\$746.80	2,181	16.8	\$44.51
CSTAR - PRIVATE	\$320,801.11	905	\$354.48	22,002	24.3	\$14.58
TARGETED CASE MANAGEMENT	\$322,887.46	1,239	\$260.60	37,354	30.1	\$8.64
COMMUNITY SUPPORT WAIVER CERT COMM BEHAV HLTH CLINC	\$291,924.29 \$4.076.945.74	122 4,893	\$2,392.82 \$833.22	52,777 15,680	432.6 3.2	\$5.53 \$260.01
PRIVATE PSYCH CARE UNDER AGE 22	\$0.00	4,833	\$0.00	0	0.0	\$0.00
	·					
STATE INSTITUTIONS	\$98,046.72	424 *	\$231.24	11,348	26.8	\$8.64
ICF/INTELLECTUAL DISABILITIES	\$0.00	0	\$0.00	0	0.0	\$0.00
MENTAL HOSPITAL PSYCH CARE UNDER AGE 22	\$0.00 \$0.00	0	\$0.00 \$0.00	0	0.0	\$0.00
PSYCH CARE UNDER AGE 22 PSYCH REHAB-PUBLIC	\$0.00	0	\$0.00	0	0.0	\$0.00 \$0.00
CSTAR - PUBLIC	\$0.00	0	\$0.00	0	0.0	\$0.00
TARGETED CASE MANAGEMENT	\$98,046.72	424	\$231.24	11,348	26.8	\$8.64
FSD CASE MANAGEMENT	\$0.00	0	\$0.00	0	0.0	\$0.00
EDCDT CEDIUCEC	Å4 242 255 22	2 2 2 2 4	4510.00	450.000		4=
EPSDT SCREENINGS	\$1,212,066.39	2,339 *	\$518.20	152,302	65.1	\$7.96
EPSDT SCREENINGS EPSDT REFERRAL SERVICES	\$322,551.65 \$889,514.74	248 2,166	\$1,300.61 \$410.67	26,070 126,232	105.1 58.3	\$12.37 \$7.05
EPSDT TARGETED CASE MGMT	\$0.00	0	\$0.00	0	0.0	\$0.00
	20.00	ĭ	7 - 1.00	Ĭ	5.0	\$3.30
MANAGED CARE PREMIUMS	\$78,673,575.91	316,774 *	\$248.36			

<sup>\*</sup> Unduplicated total.

<sup>\*\*</sup> Reci**48**nts are not added to the total.

**ELIGIBILITY CATEGORY: MO HEALTHNET FOR FAMILIES - ADULTS** NUMBER OF ELIGIBLES ENROLLED ON 09/30/22: 108,898

	EXPENDITURES	RECIPIENTS	COST PER RECIPIENT	UNITS OF SERVICE	UNITS PER RECIPIENT	COST PER SERVICE
NURSING FACILITIES	\$140,616.86	22 *	\$6,391.68	72	3.3	\$1,953.01
HOSPITALS	\$1,723,837.23	5,528 *	\$311.84	30,722	5.6	\$56.11
INPATIENT	\$782,681.21	109	\$7,180.56	877	8.1	\$892.45
OUTPATIENT	\$941,156.02	5,477	\$171.84	29,845	5.5	\$31.53
DENTAL SERVICES	\$5,724.68	29 *	\$197.40	108	3.7	\$53.01
PHARMACY	\$12,772,086.64	34,964 *	\$365.29	116,315	3.3	\$109.81
PART D - COPAYS	\$784.80	260 *	\$3.02	0	0.0	\$0.00
PHYSICIAN RELATED	\$1,033,722.00	5,797 *	\$178.32	30,392	5.2	\$34.01
PHYSICIAN	\$4,828.66	23	\$209.94	50	2.2	\$96.57
CLINIC	\$481,335.35	1,603	\$300.27	23,215	14.5	\$20.73
FAMILY PLANNING X-RAY AND LAB	\$294,470.01	3,012	\$97.77	2,737	0.9 4.1	\$107.59 \$33.26
NURSE PRACTITIONER	\$48,759.17 \$0.00	362 0	\$134.69 \$0.00	1,466	0.0	\$33.26
PODIATRY	\$2,597.00	21	\$123.67	32	1.5	\$81.16
CRNA SERVICES	\$0.00	0	\$0.00	0	0.0	\$0.00
RURAL HEALTH CLINICS	\$44,600.31	251	\$177.69	369	1.5	\$120.87
CASE MANAGEMENT	\$0.00	0	\$0.00	0	0.0	\$0.00
FED QUALIFIED HEALTH CARE	\$153,426.99	991	\$154.82	2,429	2.5	\$63.16
PSYCHOLOGIST SERVICES	\$3,704.51	39	\$94.99	94	2.4	\$39.41
IN-HOME SERVICES	\$317,963.77	222 *	\$1,432.27	62,049	279.5	\$5.12
HOME HEALTH SERVICES	\$0.00	0	\$0.00	0	0.0	\$0.00
ADULT DAY HEALTH CARE	\$2,474.16	2	\$1,237.08	793	396.5	\$3.12
AGED AND DISABLED WAIVER PERSONAL CARE	\$142.83	1 217	\$142.83	23	23.0	\$6.21
AIDS WAIVER	\$312,220.00 \$0.00	0	\$1,438.80 \$0.00	60,576 0	279.1 0.0	\$5.15 \$0.00
PHYSICAL DISABLED WAIVER	\$0.00	0	\$0.00	0	0.0	\$0.00
INDEPENDENT LIVING WAIVER	\$3,126.78	5	\$625.36	657	131.4	\$4.76
FAMILY CARE GIVING WAIVER	\$0.00	0	\$0.00	0	0.0	\$0.00
BRAIN INJURY WAIVER	\$0.00	0	\$0.00	0	0.0	\$0.00
REHAB AND SPECIALTY SERVICES	\$126,642.69	108,220 *	\$1.17	145,913	1.3	\$0.87
AUDIOLOGY SERVICES	\$20.60	1	\$20.60	1	1.0	\$20.60
OPTOMETRIC SERVICES	\$2,194.88	33	\$66.51	95	2.9	\$23.10
DURABLE MEDICAL EQUIPMENT	\$22,467.41	108	\$208.03	4,352	40.3	\$5.16
AMBULANCE SERVICES REHABILITATION CENTER	\$79,123.52 \$0.00	133	\$594.91 \$0.00	2,540	19.1 0.0	\$31.15 \$0.00
HOSPICE	\$10,172.21	2	\$5,086.11	64	32.0	\$158.94
NON-EMERGENCY TRANS	\$12,507.35	108,198	\$0.12	138,855	1.3	\$0.09
NON-PARTICIPATING PROV	\$0.00	0	\$0.00	0	0.0	\$0.00
COMPREHENSIVE DAY REHAB DISEASE MANAGEMENT	\$0.00 \$156.72	0 2	\$0.00 \$78.36	0 6	0.0 3.0	\$0.00 \$26.12
BUY-IN PREMIUMS	·	91 **			3.0	Ş20.12
PART-A	\$17,010.00 \$0.00	0	\$186.92 \$0.00			
PART-B	\$17,010.00	91	\$186.92			
MENTAL HEALTH SERVICES	\$1,784,544.18	2,552 *	\$699.27	30,074	11.8	\$59.34
PRIVATE HOME ICF/ID ID/DD WAIVER	\$0.00 \$0.00	0	\$0.00	0	0.0	\$0.00
PSYCH REHAB-PRIVATE	\$76,365.40	74	\$0.00 \$1,031.96	1,638	22.1	\$0.00 \$46.62
CSTAR - PRIVATE	\$301,762.67	874	\$345.27	21,180	24.2	\$14.25
TARGETED CASE MANAGEMENT	\$7,404.48	31	\$238.85	857	27.6	\$8.64
COMMUNITY SUPPORT WAIVER	\$8,984.86	3	\$2,994.95	1,072	357.3	\$8.38
CERT COMM BEHAV HLTH CLINC	\$1,390,026.77	1,618	\$859.10	5,327	3.3	\$260.94
PRIVATE PSYCH CARE UNDER AGE 22	\$0.00	0	\$0.00	0	0.0	\$0.00
STATE INSTITUTIONS	\$2,073.60	8 *	\$259.20	240	30.0	\$8.64
ICF/INTELLECTUAL DISABILITIES	\$0.00	0	\$0.00	0	0.0	\$0.00
MENTAL HOSPITAL PSYCH CARE UNDER AGE 22	\$0.00 \$0.00	0	\$0.00 \$0.00	0	0.0	\$0.00
PSYCH CARE UNDER AGE 22 PSYCH REHAB-PUBLIC	\$0.00	0	\$0.00	0	0.0	\$0.00 \$0.00
CSTAR - PUBLIC	\$0.00	0	\$0.00	0	0.0	\$0.00
TARGETED CASE MANAGEMENT	\$2,073.60	8	\$259.20	240	30.0	\$8.64
FSD CASE MANAGEMENT	\$0.00	0	\$0.00	0	0.0	\$0.00
EPSDT SERVICES	\$20,746.52	69 *	\$300.67	391	5.7	\$53.06
EPSDT SCREENINGS	\$0.00	0	\$0.00	0	0.0	\$0.00
EPSDT REFERRAL SERVICES EPSDT TARGETED CASE MGMT	\$20,746.52 \$0.00	69 0	\$300.67 \$0.00	391 0	5.7 0.0	\$53.06 \$0.00
MANAGED CARE PREMIUMS	\$37,610,758.77	106,021 *	\$354.75			
TOTAL	\$55,556,511.74	109,871 *	\$505.65			

<sup>\*</sup> Unduplicated total. \*\* Reci**រាភទ រ៉ាស់ ហើយដែរ Monthly Management Report** \*\*\* MO HealthNet for Families activity for both parent and child are in the parent total.  ${\bf 49}$ 

### ELIGIBILITY CATEGORY: MO HEALTHNET FOR FAMILIES - CHILDREN NUMBER OF ELIGIBLES ENROLLED ON 09/30/22: 214,212

	EXPENDITURES	RECIPIENTS	COST PER RECIPIENT	UNITS OF SERVICE	UNITS PER RECIPIENT	COST PER SERVICE
NURSING FACILITIES	\$5,274.90	1 *	\$5,274.90	2	2.0	\$2,637.45
	4054.440.54	2 22 2 4	40.5.5			44400
HOSPITALS INPATIENT	\$651,110.74 \$549,468.36	3,026 * 51	\$215.17 \$10,773.89	5,600 313	1.8 6.1	\$116.27 \$1,755.49
OUTPATIENT	\$101,642.38	2,993	\$33.96	5,287	1.8	\$19.22
DENTAL SERVICES	\$5,144.56	32 *	\$160.77	148	4.6	\$34.76
			·			·
PHARMACY	\$9,337,131.29	35,743 *	\$261.23	71,117	2.0	\$131.29
PART D - COPAYS	\$42.41	7 *	\$6.06	0	0.0	\$0.00
PHYSICIAN RELATED	\$312,374.94	3,284 *	\$95.12	7,012	2.1	\$44.55
PHYSICIAN	\$505.82	13	\$38.91	15	1.1	\$33.72
CLINIC FAMILY PLANNING	\$97,376.72 \$131,208.28	654 2,056	\$148.89	3,761	5.8 0.9	\$25.89 \$69.06
X-RAY AND LAB	\$131,208.28	78	\$63.82 \$68.16	1,900 210	2.7	\$25.32
NURSE PRACTITIONER	\$5,316.80	0	\$0.00	0	0.0	\$25.32
PODIATRY	\$77.86	2	\$38.93	2	1.0	\$38.93
CRNA SERVICES	\$0.00	0	\$0.00	0	0.0	\$0.00
RURAL HEALTH CLINICS	\$15,210.90	80	\$190.14	112	1.4	\$135.81
CASE MANAGEMENT	\$0.00	0	\$0.00	0	0.0	\$0.00
FED QUALIFIED HEALTH CARE	\$60,780.87	455	\$133.58	962	2.1	\$63.18
PSYCHOLOGIST SERVICES	\$1,897.69	17	\$111.63	50	2.9	\$37.95
IN-HOME SERVICES	\$2,308.08	1 *	\$2,308.08	472	472.0	\$4.89
HOME HEALTH SERVICES	\$0.00	0	\$0.00	0	0.0	\$0.00
ADULT DAY HEALTH CARE	\$0.00	0	\$0.00	0	0.0	\$0.00
AGED AND DISABLED WAIVER	\$0.00	0	\$0.00	0	0.0	\$0.00
PERSONAL CARE	\$2,308.08	1	\$2,308.08	472	472.0	\$4.89
AIDS WAIVER PHYSICAL DISABLED WAIVER	\$0.00	0	\$0.00	0	0.0	\$0.00
INDEPENDENT LIVING WAIVER	\$0.00 \$0.00	0	\$0.00 \$0.00	0	0.0	\$0.00 \$0.00
FAMILY CARE GIVING WAIVER	\$0.00	0	\$0.00	0	0.0	\$0.00
BRAIN INJURY WAIVER	\$0.00	0	\$0.00	0	0.0	\$0.00
REHAB AND SPECIALTY SERVICES	\$91,985.75	213,754 *	\$0.43	248,474	1.2	\$0.37
AUDIOLOGY SERVICES	\$146.00	4	\$36.50	4	1.0	\$36.50
OPTOMETRIC SERVICES	\$1,615.32	31	\$52.11	79	2.6	\$20.45
DURABLE MEDICAL EQUIPMENT	\$53,204.43	72	\$738.95	1,709	23.7	\$31.13
AMBULANCE SERVICES	\$25,766.20	28	\$920.22	972	34.7	\$26.51
REHABILITATION CENTER	\$0.00	0	\$0.00	0	0.0	\$0.00
HOSPICE	-\$970.26	1	-\$970.26	-1	0.0	-\$970.26
NON-EMERGENCY TRANS	\$12,224.06	213,751	\$0.06	245,711	1.1	\$0.05
NON-PARTICIPATING PROV	\$0.00	0	\$0.00	0	0.0	\$0.00
COMPREHENSIVE DAY REHAB DISEASE MANAGEMENT	\$0.00 \$0.00	0	\$0.00 \$0.00	0	0.0	\$0.00 \$0.00
	·					1111
BUY-IN PREMIUMS	\$0.00	0 **	\$0.00			
PART-A PART-B	\$0.00 \$0.00	0	\$0.00 \$0.00			
MENTAL HEALTH SERVICES	·	4 507 *	\$757.31	105.300	23.4	ć22.20
PRIVATE HOME ICF/ID	\$3,413,175.07 \$7,929.88	4,507	\$7,929.88	105,369 31	31.0	\$32.39 \$255.80
ID/DD WAIVER	\$80.146.91	61	\$1,313.88	5,418	88.8	\$14.79
PSYCH REHAB-PRIVATE	\$20,718.46	56	\$369.97	543	9.7	\$38.16
CSTAR - PRIVATE	\$19.038.44	31	\$614.14	822	26.5	\$23.16
TARGETED CASE MANAGEMENT	\$315,482.98	1,208	\$261.16	36,497	30.2	\$8.64
COMMUNITY SUPPORT WAIVER	\$282,939.43	119	\$2,377.64	51,705	434.5	\$5.47
CERT COMM BEHAV HLTH CLINC PRIVATE PSYCH CARE UNDER AGE 22	\$2,686,918.97 \$0.00	3,275 0	\$820.43 \$0.00	10,353	3.2 0.0	\$259.53 \$0.00
PRIVATE PSICH CARE UNDER AGE 22	\$0.00	U	\$0.00	U	0.0	\$0.00
STATE INSTITUTIONS	\$95,973.12	416 *	\$230.70	11,108	26.7	\$8.64
ICF/INTELLECTUAL DISABILITIES	\$0.00	0	\$0.00	0	0.0	\$0.00
MENTAL HOSPITAL	\$0.00	0	\$0.00	0	0.0	\$0.00
PSYCH CARE UNDER AGE 22 PSYCH REHAB-PUBLIC	\$0.00 \$0.00	0	\$0.00 \$0.00	0	0.0	\$0.00 \$0.00
CSTAR - PUBLIC	\$0.00	0	\$0.00	0	0.0	\$0.00
TARGETED CASE MANAGEMENT	\$95,973.12	416	\$230.70	11,108	26.7	\$8.64
FSD CASE MANAGEMENT	\$0.00	0	\$0.00	0	0.0	\$0.00
EPSDT SERVICES	\$1,191,319.87	2,270 *	\$524.81	151,911	66.9	\$7.84
EPSDT SCREENINGS	\$322,551.65	248	\$1,300.61	26,070	105.1	\$12.37
EPSDT REFERRAL SERVICES EPSDT TARGETED CASE MGMT	\$868,768.22 \$0.00	2,097 0	\$414.29 \$0.00	125,841	60.0 0.0	\$6.90 \$0.00
					0.0	\$0.00
MANAGED CARE PREMIUMS	\$41,062,817.14	210,753 *	\$194.84			
TOTAL	\$56,168,657.87	214,438 *	\$261.93			

<sup>\*</sup> Unduplicated total.

<sup>\*\*</sup> Reci**50**nts are not added to the total.

ELIGIBILITY CATEGORY: PERMANENTLY & TOTALLY DISABLED NUMBER OF ELIGIBLES ENROLLED ON 09/30/22: 169,164

	EXPENDITURES	RECIPIENTS	COST PER RECIPIENT	UNITS OF SERVICE	UNITS PER RECIPIENT	COST PER SERVICE
NURSING FACILITIES	\$33,458,657.50	6,949 *	\$4,814.89	48,113	6.9	\$695.42
HOSPITALS	\$59,977,648.98	41,476 *	\$1,446.08	491,157	11.8	\$122.12
INPATIENT	\$34,791,423.31	2,744	\$12,679.09	27,360	10.0	\$1,271.62
OUTPATIENT	\$25,186,225.67	40,957	\$614.94	463,797	11.3	\$54.30
DENTAL SERVICES	\$317,208.04	2,122 *	\$149.49	5,517	2.6	\$57.50
PHARMACY	\$54,758,114.11	65,125 *	\$840.82	609,157	9.4	\$89.89
PART D - COPAYS	\$89,959.14	20,601 *	\$4.37	148,983	7.2	\$0.60
PHYSICIAN RELATED	\$18,750,288.56	75,397 *	\$248.69	788,658	10.5	\$23.77
PHYSICIAN	\$124,060.56	1,406	\$88.24	2,760	2.0	\$44.95
CLINIC	\$12,529,313.67	58,756	\$213.24	678,653	11.6	\$18.46
FAMILY PLANNING	\$139,755.95	1,390	\$100.54	2,740	2.0	\$51.01
X-RAY AND LAB	\$1,175,822.08	10,692	\$109.97	49,655	4.6	\$23.68
NURSE PRACTITIONER PODIATRY	\$5,219.31	73	\$71.50	134	1.8 1.9	\$38.95
CRNA SERVICES	\$177,934.76 \$0.00	2,856 0	\$62.30 \$0.00	5,389	0.0	\$33.02 \$0.00
RURAL HEALTH CLINICS	\$1,515,854.86	12,434	\$121.91	16,800	1.3	\$90.23
CASE MANAGEMENT	\$242.57	3	\$80.86	4	1.3	\$60.64
FED QUALIFIED HEALTH CARE	\$2,920,828.88	9,292	\$314.34	27,607	3.0	\$105.80
PSYCHOLOGIST SERVICES	\$161,255.92	2,143	\$75.25	4,916	2.3	\$32.80
IN-HOME SERVICES	\$49,528,326.42	31,406 *	\$1,577.03	8,963,055	285.4	\$5.53
HOME HEALTH SERVICES	\$169,532.64	324	\$523.25	7,800	24.1	\$21.73
ADULT DAY HEALTH CARE	\$1,962,369.95	1,169	\$1,678.67	547,476	468.3	\$3.58
AGED AND DISABLED WAIVER	\$410,984.22	671	\$612.50	73,667	109.8	\$5.58
PERSONAL CARE AIDS WAIVER	\$44,312,643.32 \$190.271.73	29,756 46	\$1,489.20 \$4,136.34	8,039,399 6,079	270.2 132.2	\$5.51 \$31.30
PHYSICAL DISABLED WAIVER	\$1,799,305.04	154	\$4,136.34	141.283	917.4	\$12.74
INDEPENDENT LIVING WAIVER	\$677,642.84	563	\$1,203.63	146,988	261.1	\$4.61
FAMILY CARE GIVING WAIVER	\$0.00	0	\$0.00	0	0.0	\$0.00
BRAIN INJURY WAIVER	\$5,576.68	7	\$796.67	363	51.9	\$15.36
REHAB AND SPECIALTY SERVICES	\$10,527,246.95	166,905 *	\$63.07	1,053,458	6.3	\$9.99
AUDIOLOGY SERVICES	\$3,741.68	120	\$31.18	220	1.8	\$17.01
OPTOMETRIC SERVICES	\$176,836.05	2,774	\$63.75	7,138	2.6	\$24.77
DURABLE MEDICAL EQUIPMENT	\$3,045,724.56	11,613	\$262.27	553,711	47.7	\$5.50
AMBULANCE SERVICES REHABILITATION CENTER	\$2,777,360.72	6,654	\$417.40	133,249	20.0	\$20.84
HOSPICE	\$5,759.51 \$1,568,767.37	37 306	\$155.66 \$5,126.69	693 10,193	18.7 33.3	\$8.31 \$153.91
NON-EMERGENCY TRANS	\$2,921,973.51	165,963	\$17.61	347,013	2.1	\$8.42
NON-PARTICIPATING PROV	\$4,205.18	32	\$131.41	117	3.7	\$35.94
COMPREHENSIVE DAY REHAB DISEASE MANAGEMENT	\$0.00 \$22.878.37	0 256	\$0.00 \$89.37	0 1,124	0.0 4.4	\$0.00 \$20.35
	, , , , , ,			1,124	4.4	\$20.33
BUY-IN PREMIUMS PART-A	\$14,669,183.10 \$8,855.00	85,435 ** 19	\$171.70 \$466.05			
PART-B	\$14,660,328.10	85,416	\$171.63			
MENTAL HEALTH SERVICES	\$133,114,010.19	33,402 *	\$3,985.21	4,145,746	124.1	\$32.11
PRIVATE HOME ICF/ID ID/DD WAIVER	\$478,388.79 \$94,793,587.41	62	\$7,715.95 \$12,958.80	1,974	31.8	\$242.34 \$48.17
PSYCH REHAB-PRIVATE	\$2,619,588.03	7,315 1,739	\$1,506.38	1,967,881 111,044	269.0 63.9	\$23.59
CSTAR - PRIVATE	\$463,844.21	1,110	\$417.88	29,672	26.7	\$15.63
TARGETED CASE MANAGEMENT	\$4,508,675.53	11,628	\$387.74	521,826	44.9	\$8.64
COMMUNITY SUPPORT WAIVER	\$10,424,820.48	3,167	\$3,291.70	1,437,199	453.8	\$7.25
CERT COMM BEHAV HLTH CLINC	\$19,825,105.74	17,462	\$1,135.33	76,150	4.4	\$260.34
PRIVATE PSYCH CARE UNDER AGE 22	\$0.00	0	\$0.00	0	0.0	\$0.00
STATE INSTITUTIONS	\$5,230,599.41	2,882 *	\$1,814.92	102,849	35.7	\$50.86
ICF/INTELLECTUAL DISABILITIES	\$4,316,084.25	160	\$26,975.53	4,968	31.0	\$868.78
MENTAL HOSPITAL	\$0.00	0	\$0.00	0	0.0	\$0.00
PSYCH CARE UNDER AGE 22 PSYCH REHAB-PUBLIC	\$69,255.32 \$0.00	0	\$34,627.66 \$0.00	50	25.0 0.0	\$1,385.11 \$0.00
CSTAR - PUBLIC	\$0.00	0	\$0.00	0	0.0	\$0.00
TARGETED CASE MANAGEMENT	\$845,259.84	2,720	\$310.76	97,831	36.0	\$8.64
FSD CASE MANAGEMENT	\$0.00	0	\$0.00	0	0.0	\$0.00
EPSDT SERVICES	\$3,141,938.96	3,438 *	\$913.89	407,080	118.4	\$7.72
EPSDT SCREENINGS	\$57,572.74	106	\$543.14	5,057	47.7	\$11.38
EPSDT REFERRAL SERVICES EPSDT TARGETED CASE MGMT	\$3,084,366.22 \$0.00	3,393 0	\$909.04 \$0.00	402,023 0	118.5 0.0	\$7.67 \$0.00
MANAGED CARE PREMIUMS	\$0.00	0 *	\$0.00			
			·			
TOTAL	\$383,563,181.36	173,352 *	\$2,212.63			

<sup>\*</sup> Unduplicated total. \*\* Reci**រាភិទី ភិទី D/MHD Monthly Management Report** 

ELIGIBILITY CATEGORY: AID TO THE BLIND NUMBER OF ELIGIBLES ENROLLED ON 09/30/22: 1,263

	EXPENDITURES	RECIPIENTS	COST PER RECIPIENT	UNITS OF SERVICE	UNITS PER RECIPIENT	COST PER SERVICE
NURSING FACILITIES	\$89,970.24	21 *	\$4,284.30	204	9.7	\$441.03
HOSPITALS	\$143,788.18	305 *	\$471.44	3,452	11.3	\$41.65
INPATIENT	\$50,254.85	4	\$12,563.71	43	10.8	\$1,168.72
OUTPATIENT	\$93,533.33	305	\$306.67	3,409	11.2	\$27.44
DENTAL SERVICES	\$2,122.70	24 *	\$88.45	38	1.6	\$55.86
PHARMACY	\$231,307.30	278 *	\$832.04	3,475	12.5	\$66.56
PART D - COPAYS	\$833.26	260 *	\$3.20	1,801	6.9	\$0.46
PHYSICIAN RELATED	\$109,426.00	580 *	\$188.67	6,688	11.5	\$16.36
PHYSICIAN	\$734.57	9	\$81.62	17	1.9	\$43.21
CLINIC	\$78,658.79	473	\$166.30	6,052	12.8	\$13.00
FAMILY PLANNING	\$180.01	7	\$25.72	7	1.0	\$25.72
X-RAY AND LAB NURSE PRACTITIONER	\$2,915.88 \$0.00	41 0	\$71.12 \$0.00	136	3.3 0.0	\$21.44 \$0.00
PODIATRY	\$541.57	32	\$16.92	203	6.3	\$2.67
CRNA SERVICES	\$0.00	0	\$0.00	0	0.0	\$0.00
RURAL HEALTH CLINICS	\$4,915.97	66	\$74.48	89	1.3	\$55.24
CASE MANAGEMENT	\$0.00	0	\$0.00	0	0.0	\$0.00
FED QUALIFIED HEALTH CARE	\$20,833.84	64	\$325.53	165	2.6	\$126.27
PSYCHOLOGIST SERVICES	\$645.37	8	\$80.67	19	2.4	\$33.97
IN-HOME SERVICES	\$994,377.69	593 *	\$1,676.86	182,838	308.3	\$5.44
HOME HEALTH SERVICES	\$397.45	1	\$397.45	5	5.0	\$79.49
ADULT DAY HEALTH CARE	\$30,751.20	18	\$1,708.40	9,095	505.3	\$3.38
AGED AND DISABLED WAIVER PERSONAL CARE	\$40,274.71 \$901,840.43	53 560	\$759.90 \$1,610.43	7,094 164,354	133.9 293.5	\$5.68 \$5.49
AIDS WAIVER	\$0.00	0	\$0.00	0	0.0	\$0.00
PHYSICAL DISABLED WAIVER	\$15,839.24	2	\$7,919.62	1.241	620.5	\$12.76
INDEPENDENT LIVING WAIVER	\$5,274.66	9	\$586.07	1,049	116.6	\$5.03
FAMILY CARE GIVING WAIVER	\$0.00	0	\$0.00	0	0.0	\$0.00
BRAIN INJURY WAIVER	\$0.00	0	\$0.00	0	0.0	\$0.00
REHAB AND SPECIALTY SERVICES	\$50,813.66	1,458 *	\$34.85	11,437	7.8	\$4.44
AUDIOLOGY SERVICES	\$55.82	3	\$18.61	5	1.7	\$11.16
OPTOMETRIC SERVICES	\$1,625.33	24	\$67.72	45	1.9	\$36.12
DURABLE MEDICAL EQUIPMENT	\$12,415.66	121	\$102.61	7,103	58.7	\$1.75
AMBULANCE SERVICES REHABILITATION CENTER	\$7,575.78 \$128.96	62	\$122.19 \$128.96	790 21	12.7 21.0	\$9.59 \$6.14
HOSPICE	\$0.00	0	\$0.00	0	0.0	\$0.00
NON-EMERGENCY TRANS	\$29,012.11	1,456	\$19.93	3,473	2.4	\$8.35
NON-PARTICIPATING PROV	\$0.00	0	\$0.00	0	0.0	\$0.00
COMPREHENSIVE DAY REHAB DISEASE MANAGEMENT	\$0.00 \$0.00	0	\$0.00 \$0.00	0	0.0	\$0.00 \$0.00
	·	877 **	·	9	0.0	<b>\$</b> 0.00
BUY-IN PREMIUMS PART-A	\$153,560.40 \$2,818.90	6	\$175.10 \$469.82			
PART-B	\$150,741.50	871	\$173.07			
MENTAL HEALTH SERVICES	\$648,964.82	174 *	\$3,729.68	33,660	193.5	\$19.28
PRIVATE HOME ICF/ID ID/DD WAIVER	\$19,423.40 \$417,988.24	2	\$9,711.70 \$11,942.52	62 12,175	31.0	\$313.28 \$34.33
PSYCH REHAB-PRIVATE	\$7,938.12	35 10	\$793.81	441	347.9 44.1	\$18.00
CSTAR - PRIVATE	\$4,672.92	10	\$467.29	175	17.5	\$26.70
TARGETED CASE MANAGEMENT	\$26,844.48	77	\$348.63	3,107	40.4	\$8.64
COMMUNITY SUPPORT WAIVER	\$105,648.02	37	\$2,855.35	17,449	471.6	\$6.05
CERT COMM BEHAV HLTH CLINC	\$66,449.64	67	\$991.79	251	3.8	\$264.74
PRIVATE PSYCH CARE UNDER AGE 22	\$0.00	0	\$0.00	0	0.0	\$0.00
STATE INSTITUTIONS	\$5,313.60	15 *	\$354.24	615	41.0	\$8.64
ICF/INTELLECTUAL DISABILITIES	\$0.00	0	\$0.00	0	0.0	\$0.00
MENTAL HOSPITAL PSYCH CARE UNDER AGE 22	\$0.00 \$0.00	0	\$0.00 \$0.00	0	0.0	\$0.00 \$0.00
PSYCH REHAB-PUBLIC	\$0.00	0	\$0.00	0	0.0	\$0.00
CSTAR - PUBLIC	\$0.00	0	\$0.00	0	0.0	\$0.00
TARGETED CASE MANAGEMENT	\$5,313.60	15	\$354.24	615	41.0	\$8.64
FSD CASE MANAGEMENT	\$0.00	0	\$0.00	0	0.0	\$0.00
EPSDT SERVICES	\$22,349.22	15 *	\$1,489.95	4,142	276.1	\$5.40
EPSDT SCREENINGS	\$0.00	0	\$0.00	0	0.0	\$0.00
EPSDT REFERRAL SERVICES EPSDT TARGETED CASE MGMT	\$22,349.22 \$0.00	15 0	\$1,489.95 \$0.00	4,142 0	276.1 0.0	\$5.40 \$0.00
MANAGED CARE PREMIUMS	\$0.00	0 *	\$0.00			
			·			
TOTAL	\$2,452,827.07	1,478 *	\$1,659.56			

<sup>\*</sup> Unduplicated total.

<sup>\*\*</sup> Reci**52**nts are not added to the total.

#### ELIGIBILITY CATEGORY: SPECIFIED LOW-INCOME MEDICARE BENEFICIARY NUMBER OF ELIGIBLES ENROLLED ON 09/30/22: 0

			COST PER	UNITS OF	UNITS PER	COST PER
NURSING FACILITIES	EXPENDITURES	RECIPIENTS	RECIPIENT	SERVICE	RECIPIENT	SERVICE
NOISING FACILITIES						
HOSPITALS INPATIENT						
OUTPATIENT						
DENTAL SERVICES						
PHARMACY						
PART D - COPAYS						
PHYSICIAN RELATED						
PHYSICIAN						
CLINIC						
FAMILY PLANNING						
X-RAY AND LAB NURSE PRACTITIONER						
PODIATRY						
CRNA SERVICES						
RURAL HEALTH CLINICS						
CASE MANAGEMENT FED QUALIFIED HEALTH CARE						
PSYCHOLOGIST SERVICES						
IN-HOME SERVICES HOME HEALTH SERVICES						
ADULT DAY HEALTH CARE						
AGED AND DISABLED WAIVER						
PERSONAL CARE						
AIDS WAIVER						
PHYSICAL DISABLED WAIVER INDEPENDENT LIVING WAIVER						
FAMILY CARE GIVING WAIVER						
BRAIN INJURY WAIVER						
DELIAD AND COECIALTY CEDVICES						
REHAB AND SPECIALTY SERVICES AUDIOLOGY SERVICES						
OPTOMETRIC SERVICES						
DURABLE MEDICAL EQUIPMENT						
AMBULANCE SERVICES						
REHABILITATION CENTER HOSPICE						
NON-EMERGENCY TRANS						
NON-PARTICIPATING PROV						
COMPREHENSIVE DAY REHAB						
DISEASE MANAGEMENT						
BUY-IN PREMIUMS	\$1,923,599.50	11,034 **	\$174.33			
PART-A	\$10,603.80	23	\$461.03			
PART-B	\$1,912,995.70	11,011	\$173.73			
MENTAL HEALTH SERVICES						
PRIVATE HOME ICF/ID						
ID/DD WAIVER						
PSYCH REHAB-PRIVATE						
CSTAR - PRIVATE TARGETED CASE MANAGEMENT						
COMMUNITY SUPPORT WAIVER						
CERT COMM BEHAV HLTH CLINC						
PRIVATE PSYCH CARE UNDER AGE 22						
STATE INSTITUTIONS						
ICF/INTELLECTUAL DISABILITIES	_					
MENTAL HOSPITAL						
PSYCH CARE UNDER AGE 22						
PSYCH REHAB-PUBLIC CSTAR - PUBLIC						
TARGETED CASE MANAGEMENT						
FSD CASE MANAGEMENT						
EDCDT CEDVICES						
EPSDT SERVICES EPSDT SCREENINGS						
EPSDT SCREENINGS EPSDT REFERRAL SERVICES						
EPSDT TARGETED CASE MGMT						
AAANA OED CADE DDEAMING						
MANAGED CARE PREMIUMS						
TOTAL	\$1,923,599.50					

53

ELIGIBILITY CATEGORY: MO HEALTHNET FOR PREGNANT WOMEN (MHF INCOME LIMIT) NUMBER OF ELIGIBLES ENROLLED ON 09/30/22: 10,759

	EXPENDITURES	RECIPIENTS	COST PER RECIPIENT	UNITS OF SERVICE	UNITS PER RECIPIENT	COST PER SERVICE
NURSING FACILITIES	\$14,330.47	3 *	\$4,776.82	8	2.7	\$1,791.31
HOSPITALS	\$665,886.97	1,016 *	\$655.40	4,692	4.6	\$141.92
INPATIENT	\$468,112.20	56	\$8,359.15	345	6.2	\$1,356.85
OUTPATIENT	\$197,774.77	993	\$199.17	4,347	4.4	\$45.50
DENTAL SERVICES	\$0.00	0 *	\$0.00	0	0.0	\$0.00
PHARMACY	\$732,446.72	3,564 *	\$205.51	7,988	2.2	\$91.69
PART D - COPAYS	\$40.41	14 *	\$2.89	54	3.9	\$0.75
PHYSICIAN RELATED	\$281,108.70	1,293 *	\$217.41	9,465	7.3	\$29.70
PHYSICIAN	\$700.41	8	\$87.55	12	1.5	\$58.37
CLINIC	\$103,702.94	414	\$250.49	7,792	18.8	\$13.31
FAMILY PLANNING X-RAY AND LAB	\$107,246.26	587	\$182.70 \$97.62	692	1.2	\$154.98 \$32.69
NURSE PRACTITIONER	\$14,545.18 \$0.00	149 0	\$97.62	445	3.0 0.0	\$32.69
PODIATRY	\$243.70	3	\$81.23	5	1.7	\$48.74
CRNA SERVICES	\$0.00	0	\$0.00	0	0.0	\$0.00
RURAL HEALTH CLINICS	\$11,676.72	54	\$216.24	97	1.8	\$120.38
CASE MANAGEMENT	\$164.85	7	\$23.55	9	1.3	\$18.32
FED QUALIFIED HEALTH CARE	\$42,618.50	240	\$177.58	409	1.7	\$104.20
PSYCHOLOGIST SERVICES	\$210.14	3	\$70.05	4	1.3	\$52.54
IN-HOME SERVICES	\$30,560.34	23 *	\$1,328.71	5,714	248.4	\$5.35
HOME HEALTH SERVICES	\$0.00	0	\$0.00	0	0.0	\$0.00
ADULT DAY HEALTH CARE AGED AND DISABLED WAIVER	\$0.00 \$0.00	0	\$0.00 \$0.00	0	0.0	\$0.00 \$0.00
PERSONAL CARE	\$29.724.77	23	\$1,292.38	5,554	241.5	\$5.35
AIDS WAIVER	\$0.00	0	\$0.00	0	0.0	\$0.00
PHYSICAL DISABLED WAIVER	\$0.00	0	\$0.00	0	0.0	\$0.00
INDEPENDENT LIVING WAIVER	\$835.57	1	\$835.57	160	160.0	\$5.22
FAMILY CARE GIVING WAIVER	\$0.00	0	\$0.00	0	0.0	\$0.00
BRAIN INJURY WAIVER	\$0.00	0	\$0.00	0	0.0	\$0.00
REHAB AND SPECIALTY SERVICES	\$17,986.50	14,704 *	\$1.22	24,428	1.7	\$0.74
AUDIOLOGY SERVICES	\$0.00	0	\$0.00	0	0.0	\$0.00
OPTOMETRIC SERVICES	\$343.12	6	\$57.19	16	2.7	\$21.44
DURABLE MEDICAL EQUIPMENT AMBULANCE SERVICES	\$1,203.82 \$15,055.10	7 34	\$171.97 \$442.80	235 522	33.6 15.4	\$5.12 \$28.84
REHABILITATION CENTER	\$0.00	0	\$0.00	0	0.0	\$0.00
HOSPICE	\$0.00	0	\$0.00	0	0.0	\$0.00
NON-EMERGENCY TRANS	\$1,384.46	14,699	\$0.09	23,655	1.6	\$0.06
NON-PARTICIPATING PROV	\$0.00	0	\$0.00	0	0.0	\$0.00
COMPREHENSIVE DAY REHAB DISEASE MANAGEMENT	\$0.00 \$0.00	0	\$0.00 \$0.00	0	0.0	\$0.00 \$0.00
BUY-IN PREMIUMS	\$0.00	0 **	\$0.00			
PART-A	\$0.00	0	\$0.00			
PART-B	\$0.00	0	\$0.00			
MENTAL HEALTH SERVICES	\$237,388.89	341 *	\$696.16	6,410	18.8	\$37.03
PRIVATE HOME ICF/ID ID/DD WAIVER	\$0.00 \$18,889.91	0 2	\$0.00 \$9,444.96	0 1,215	0.0 607.5	\$0.00 \$15.55
PSYCH REHAB-PRIVATE	\$22,388.66	17	\$1,316.98	428	25.2	\$52.31
CSTAR - PRIVATE	\$46,606.38	139	\$335.30	3,485	25.1	\$13.37
TARGETED CASE MANAGEMENT	\$5,918.40	15	\$394.56	685	45.7	\$8.64
COMMUNITY SUPPORT WAIVER	\$517.92	1	\$517.92	48	48.0	\$10.79
CERT COMM BEHAV HLTH CLINC PRIVATE PSYCH CARE UNDER AGE 22	\$143,067.62 \$0.00	174 0	\$822.23 \$0.00	549 0	3.2 0.0	\$260.60 \$0.00
STATE INSTITUTIONS	\$190.08	5 *	\$38.02	22	4.4	\$8.64
ICF/INTELLECTUAL DISABILITIES MENTAL HOSPITAL	\$0.00 \$0.00	0	\$0.00 \$0.00	0	0.0	\$0.00 \$0.00
PSYCH CARE UNDER AGE 22	\$0.00	0	\$0.00	0	0.0	\$0.00
PSYCH REHAB-PUBLIC	\$0.00	0	\$0.00	0	0.0	\$0.00
CSTAR - PUBLIC	\$0.00	0	\$0.00	0	0.0	\$0.00
TARGETED CASE MANAGEMENT FSD CASE MANAGEMENT	\$190.08	5 0	\$38.02	22 0	4.4 0.0	\$8.64
	\$0.00		\$0.00			\$0.00
EPSDT SERVICES  EPSDT SCREENINGS	\$10,512.36 \$0.00	43 *	\$244.47 \$0.00	130	3.0 0.0	\$80.86 \$0.00
EPSDT REFERRAL SERVICES	\$10,512.36	43	\$244.47	130	3.0	\$80.86
EPSDT TARGETED CASE MGMT	\$0.00	0	\$0.00	0	0.0	\$0.00
MANAGED CARE PREMIUMS	\$5,542,496.56	13,870 *	\$399.60			
TOTAL	\$7,532,948.00	15,112 *	\$498.47			
	ψ1,JJ2,J+0.00	10,114	ŸŦJU.₩/			

<sup>\*</sup> Unduplicated total.

<sup>\*\*</sup> Reci**54**nts are not added to the total.

**ELIGIBILITY CATEGORY: BLIND PENSION** NUMBER OF ELIGIBLES ENROLLED ON 09/30/22: 2,521

	EXPENDITURES	RECIPIENTS	COST PER RECIPIENT	UNITS OF SERVICE	UNITS PER RECIPIENT	COST PER SERVICE
NURSING FACILITIES	\$90,826.41	27 *	\$3,363.94	571	21.1	\$159.07
HOSPITALS	\$141,302.66	393 *	\$359.55	6,129	15.6	\$23.05
INPATIENT	\$32,730.58	2	\$16,365.29	21	10.5	\$1,558.60
OUTPATIENT	\$108,572.08	391	\$277.68	6,108	15.6	\$17.78
DENTAL SERVICES	\$3,944.54	33 *	\$119.53	42	1.3	\$93.92
PHARMACY	\$108,782.07	926 *	\$117.48	9,961	10.8	\$10.92
PART D - COPAYS	\$0.00	0 *	\$0.00	0	0.0	\$0.00
PHYSICIAN RELATED	\$106,346.69	715 *	\$148.74	9,729	13.6	\$10.93
PHYSICIAN	\$618.73	12	\$51.56	34	2.8	\$18.20
CLINIC	\$88,021.65	623	\$141.29	9,230	14.8	\$9.54
FAMILY PLANNING	\$67.36	2	\$33.68	2	1.0	\$33.68
X-RAY AND LAB	\$1,410.42	49	\$28.78	122	2.5 0.0	\$11.56
NURSE PRACTITIONER PODIATRY	\$0.00 \$1,586.53	0 45	\$0.00 \$35.26	83	1.8	\$0.00 \$19.11
CRNA SERVICES	\$0.00	0	\$0.00	0	0.0	\$0.00
RURAL HEALTH CLINICS	\$5,344.54	101	\$52.92	127	1.3	\$42.08
CASE MANAGEMENT	\$0.00	0	\$0.00	0	0.0	\$0.00
FED QUALIFIED HEALTH CARE	\$8,683.65	39	\$222.66	96	2.5	\$90.45
PSYCHOLOGIST SERVICES	\$613.81	13	\$47.22	35	2.7	\$17.54
IN-HOME SERVICES	\$1,218,005.29	834 *	\$1,460.44	217,044	260.2	\$5.61
HOME HEALTH SERVICES	\$0.00	0	\$0.00	0	0.0	\$0.00
ADULT DAY HEALTH CARE	\$0.00	0	\$0.00	0	0.0	\$0.00
AGED AND DISABLED WAIVER PERSONAL CARE	\$0.00	0 815	\$0.00 \$1.494.49	217.044	0.0	\$0.00
AIDS WAIVER	\$1,218,005.29 \$0.00	812	\$1,494.49	217,044	266.3 0.0	\$5.61 \$0.00
PHYSICAL DISABLED WAIVER	\$0.00	0	\$0.00	0	0.0	\$0.00
INDEPENDENT LIVING WAIVER	\$0.00	0	\$0.00	0	0.0	\$0.00
FAMILY CARE GIVING WAIVER	\$0.00	0	\$0.00	0	0.0	\$0.00
BRAIN INJURY WAIVER	\$0.00	0	\$0.00	0	0.0	\$0.00
REHAB AND SPECIALTY SERVICES	\$50,572.90	299 *	\$169.14	10,554	35.3	\$4.79
AUDIOLOGY SERVICES	\$160.09	4	\$40.02	8	2.0	\$20.01
OPTOMETRIC SERVICES	\$936.62	25	\$37.46	47	1.9	\$19.93
DURABLE MEDICAL EQUIPMENT	\$15,085.72	189	\$79.82	8,409	44.5	\$1.79
AMBULANCE SERVICES REHABILITATION CENTER	\$24,133.09 \$0.00	92	\$262.32 \$0.00	1,985 0	21.6 0.0	\$12.16 \$0.00
HOSPICE	\$10,151.54	3	\$3,383.85	92	30.7	\$110.34
NON-EMERGENCY TRANS	\$0.00	0	\$0.00	0	0.0	\$0.00
NON-PARTICIPATING PROV	\$0.00	0	\$0.00	0	0.0	\$0.00
COMPREHENSIVE DAY REHAB DISEASE MANAGEMENT	\$0.00 \$105.84	0 3	\$0.00 \$35.28	0 13	0.0 4.3	\$0.00 \$8.14
BUY-IN PREMIUMS		0 **	\$0.00			7
PART-A	\$0.00 \$0.00	0	\$0.00			
PART-B	\$0.00	0	\$0.00			
MENTAL HEALTH SERVICES	\$39,708.68	42 *	\$945.44	500	11.9	\$79.42
PRIVATE HOME ICF/ID	\$0.00	0	\$0.00	0	0.0	\$0.00
ID/DD WAIVER PSYCH REHAB-PRIVATE	\$0.00 \$0.00	0	\$0.00 \$0.00	0	0.0	\$0.00 \$0.00
CSTAR - PRIVATE	\$0.00	0	\$0.00	0	0.0	\$0.00
TARGETED CASE MANAGEMENT	\$3,058.56	8	\$382.32	354	44.3	\$8.64
COMMUNITY SUPPORT WAIVER	\$0.00	0	\$0.00	0	0.0	\$0.00
CERT COMM BEHAV HLTH CLINC	\$36,650.12	34	\$1,077.94	146	4.3	\$251.03
PRIVATE PSYCH CARE UNDER AGE 22	\$0.00	0	\$0.00	0	0.0	\$0.00
STATE INSTITUTIONS	\$501.12	3 *	\$167.04	58	19.3	\$8.64
ICF/INTELLECTUAL DISABILITIES	\$0.00	0	\$0.00	0	0.0	\$0.00
MENTAL HOSPITAL PSYCH CARE UNDER AGE 22	\$0.00 \$0.00	0	\$0.00 \$0.00	0	0.0	\$0.00 \$0.00
PSYCH CARE UNDER AGE 22 PSYCH REHAB-PUBLIC	\$0.00	0	\$0.00	0	0.0	\$0.00
CSTAR - PUBLIC	\$0.00	0	\$0.00	0	0.0	\$0.00
TARGETED CASE MANAGEMENT	\$501.12	3	\$167.04	58	19.3	\$8.64
FSD CASE MANAGEMENT	\$0.00	0	\$0.00	0	0.0	\$0.00
EPSDT SERVICES	\$3,722.38	22 *	\$169.20	3,745	170.2	\$0.99
EPSDT SCREENINGS EPSDT REFERRAL SERVICES	\$0.00 \$3,722.38	0 22	\$0.00 \$169.20	0 3,745	0.0 170.2	\$0.00 \$0.00
EPSDT REFERRAL SERVICES EPSDT TARGETED CASE MGMT	\$3,722.38	0	\$169.20	3,745	0.0	\$0.99 \$0.00
MANAGED CARE PREMIUMS	\$0.00	0 *	\$0.00			
			·			
TOTAL	\$1,763,712.74	1,639 *	\$1,076.09			

<sup>\*</sup> Unduplicated total. \*\* Reci**រាភិទី ភិទី D/MHD Monthly Management Report** 

ELIGIBILITY CATEGORY: FOSTER CARE
NUMBER OF ELIGIBLES ENROLLED ON 09/30/22: 23,568

	EXPENDITURES	RECIPIENTS	COST PER RECIPIENT	UNITS OF SERVICE	UNITS PER RECIPIENT	COST PER SERVICE
NURSING FACILITIES	\$0.00	0 *	\$0.00	0	0.0	\$0.00
HOSPITALS	\$492,372.71	551 *	\$893.60	1,748	3.2	\$281.68
INPATIENT	\$395,582.78	22	\$17,981.04	295	13.4	\$1,340.96
OUTPATIENT	\$96,789.93	535	\$180.92	1,453	2.7	\$66.61
DENTAL SERVICES	\$5,287.40	45 *	\$117.50	191	4.2	\$27.68
PHARMACY	\$2,305,191.24	8,542 *	\$269.87	20,159	2.4	\$114.35
PART D - COPAYS	\$2.75	2 *	\$1.38	17	8.5	\$0.16
PHYSICIAN RELATED	\$170,310.97	970 *	\$175.58	4,529	4.7	\$37.60
PHYSICIAN	\$470.80	9	\$52.31	10	1.1	\$47.08
CLINIC	\$48,759.08	261	\$186.82	2,814	10.8	\$17.33
FAMILY PLANNING X-RAY AND LAB	\$24,995.19	421	\$59.37 \$92.98	401 224	1.0 4.5	\$62.33 \$20.75
NURSE PRACTITIONER	\$4,648.95 \$0.00	50	\$92.98	0	0.0	\$20.75
PODIATRY	\$109.80	2	\$54.90	3	1.5	\$36.60
CRNA SERVICES	\$0.00	0	\$0.00	0	0.0	\$0.00
RURAL HEALTH CLINICS	\$29,882.79	113	\$264.45	170	1.5	\$175.78
CASE MANAGEMENT	\$0.00	0	\$0.00	0	0.0	\$0.00
FED QUALIFIED HEALTH CARE	\$49,373.24	128	\$385.73	650	5.1	\$75.96
PSYCHOLOGIST SERVICES	\$12,071.12	79	\$152.80	257	3.3	\$46.97
IN-HOME SERVICES	-\$1,344.92	2 *	-\$672.46	-183	-91.5	\$7.35
HOME HEALTH SERVICES	\$0.00	0	\$0.00	0	0.0	\$0.00
ADULT DAY HEALTH CARE	\$0.00	0	\$0.00	0	0.0	\$0.00
AGED AND DISABLED WAIVER PERSONAL CARE	\$0.00 \$2,034.24	0	\$0.00 \$2.034.24	0 416	0.0 416.0	\$0.00 \$4.89
AIDS WAIVER	\$0.00	0	\$0.00	0	0.0	\$0.00
PHYSICAL DISABLED WAIVER	-\$3.379.16	1	-\$3.379.16	-599	-599.0	-\$5.64
INDEPENDENT LIVING WAIVER	\$0.00	0	\$0.00	0	0.0	\$0.00
FAMILY CARE GIVING WAIVER	\$0.00	0	\$0.00	0	0.0	\$0.00
BRAIN INJURY WAIVER	\$0.00	0	\$0.00	0	0.0	\$0.00
REHAB AND SPECIALTY SERVICES	\$82,091.91	26,898 *	\$3.05	30,299	1.1	\$2.71
AUDIOLOGY SERVICES	\$0.00	0	\$0.00	0	0.0	\$0.00
OPTOMETRIC SERVICES	\$2,187.25	36	\$60.76	102	2.8	\$21.44
DURABLE MEDICAL EQUIPMENT  AMBULANCE SERVICES	\$65,370.62 \$12,265.29	8	\$1,485.70 \$1,533.16	753 479	17.1 59.9	\$86.81 \$25.61
REHABILITATION CENTER	\$443.21	1	\$443.21	43	43.0	\$10.31
HOSPICE	\$0.00	0	\$0.00	0	0.0	\$0.00
NON-EMERGENCY TRANS	\$1,705.22	26,897	\$0.06	28,915	1.1	\$0.06
NON-PARTICIPATING PROV	\$0.00	0	\$0.00	0	0.0	\$0.00
COMPREHENSIVE DAY REHAB DISEASE MANAGEMENT	\$0.00 \$120.32	0 2	\$0.00 \$60.16	0 7	0.0 3.5	\$0.00 \$17.19
BUY-IN PREMIUMS	\$0.00	0 **	\$0.00			
PART-A	\$0.00	0	\$0.00			
PART-B	\$0.00	0	\$0.00			
MENTAL HEALTH SERVICES PRIVATE HOME ICF/ID	\$1,718,657.83	1,759 *	\$977.07	50,793	28.9	\$33.84
ID/DD WAIVER	\$0.00 \$297,145.57	0 59	\$0.00 \$5,036.37	7,275	0.0 123.3	\$0.00 \$40.84
PSYCH REHAB-PRIVATE	\$9,557.77	25	\$3,030.37	266	10.6	\$35.93
CSTAR - PRIVATE	\$17,907.43	9	\$1,989.71	1,144	127.1	\$15.65
TARGETED CASE MANAGEMENT	\$137,311.29	476	\$288.47	15,877	33.4	\$8.65
COMMUNITY SUPPORT WAIVER	\$123,324.37	67	\$1,840.66	21,842	326.0	\$5.65
CERT COMM BEHAV HLTH CLINC PRIVATE PSYCH CARE UNDER AGE 22	\$1,133,411.40 \$0.00	1,272 0	\$891.05 \$0.00	4,389 0	3.5 0.0	\$258.24 \$0.00
STATE INSTITUTIONS	\$474,591.77	260 *	\$1,825.35	6,838	26.3	\$69.41
ICF/INTELLECTUAL DISABILITIES MENTAL HOSPITAL	\$0.00 \$0.00	0	\$0.00 \$0.00	0	0.0	\$0.00 \$0.00
PSYCH CARE UNDER AGE 22	\$0.00	0	\$0.00	0	0.0	\$0.00
PSYCH REHAB-PUBLIC	\$0.00	0	\$0.00	0	0.0	\$0.00
CSTAR - PUBLIC	\$0.00	0	\$0.00	0	0.0	\$0.00
TARGETED CASE MANAGEMENT FSD CASE MANAGEMENT	\$31,242.24	161	\$194.05	3,616	22.5 31.9	\$8.64
	\$443,349.53	101	\$4,389.60	3,222		\$137.60
EPSDT SCREENINGS	\$747,432.50	1,141 *	\$655.07	90,122	79.0	\$8.29
EPSDT SCREENINGS EPSDT REFERRAL SERVICES	\$55,973.49 \$691,459.01	94 1,095	\$595.46 \$631.47	3,959 86,163	42.1 78.7	\$14.14 \$8.03
EPSDT TARGETED CASE MGMT	\$0.00	0	\$0.00	0	0.0	\$0.00
MANAGED CARE PREMIUMS	\$12,568,203.04	25,221 *	\$498.32			
TOTAL		27,095 *	\$685.10			
IVIAL	\$18,562,797.20	۲/,U95 <sup>۳</sup>	\$005.10			

<sup>\*</sup> Unduplicated total.

<sup>\*\*</sup> Reci**56**nts are not added to the total.

#### **ELIGIBILITY CATEGORY: CHILD WELFARE SERVICES** NUMBER OF ELIGIBLES ENROLLED ON 09/30/22: 248

	EXPENDITURES	RECIPIENTS	COST PER RECIPIENT	UNITS OF SERVICE	UNITS PER RECIPIENT	COST PER SERVICE
NURSING FACILITIES	\$0.00	0 *	\$0.00	0	0.0	\$0.00
HOSPITALS	\$50,000,00	46.*	64.244.04	07	6.4	6744.00
HOSPITALS INPATIENT	\$68,988.88 \$68,183.04	16 * 3	\$4,311.81 \$22,727.68	97 76	6.1 25.3	\$711.23 \$897.15
OUTPATIENT	\$805.84	13	\$61.99	21	1.6	\$38.37
DENITAL CERVICES	40.00	0.*	<b>†2.00</b>		2.0	40.00
DENTAL SERVICES	\$0.00	0 *	\$0.00	0	0.0	\$0.00
PHARMACY	\$12,098.75	99 *	\$122.21	225	2.3	\$53.77
PART D - COPAYS	\$0.00	0 *	\$0.00	0	0.0	\$0.00
PHYSICIAN RELATED	\$1,583.35	18 *	\$87.96	37	2.1	\$42.79
PHYSICIAN	\$0.00	0	\$0.00	0	0.0	\$0.00
CLINIC	\$708.43	9	\$78.71	16	1.8	\$44.28
FAMILY PLANNING	\$493.95	6	\$82.33	5	0.8	\$98.79
X-RAY AND LAB	\$148.27	1	\$148.27	8	8.0	\$18.53
NURSE PRACTITIONER	\$0.00	0	\$0.00	0	0.0	\$0.00
PODIATRY	\$0.00	0	\$0.00	0	0.0	\$0.00
CRNA SERVICES	\$0.00	0	\$0.00	0	0.0	\$0.00
RURAL HEALTH CLINICS	\$0.00	0	\$0.00	0	0.0	\$0.00
CASE MANAGEMENT FED QUALIFIED HEALTH CARE	\$0.00 \$232.70	0 2	\$0.00 \$116.35	0 8	0.0 4.0	\$0.00 \$29.09
PSYCHOLOGIST SERVICES	\$232.70	0	\$116.35	8	0.0	\$29.09
1 31 CHOLOGIST SERVICES	ŞU.UU		\$0.00	J	0.0	
IN-HOME SERVICES	\$0.00	0 *	\$0.00	0	0.0	\$0.00
HOME HEALTH SERVICES	\$0.00	0	\$0.00	0	0.0	\$0.00
ADULT DAY HEALTH CARE	\$0.00	0	\$0.00	0	0.0	\$0.00
AGED AND DISABLED WAIVER	\$0.00	0	\$0.00	0	0.0	\$0.00
PERSONAL CARE	\$0.00	0	\$0.00	0	0.0	\$0.00
AIDS WAIVER	\$0.00	0	\$0.00	0	0.0	\$0.00
PHYSICAL DISABLED WAIVER INDEPENDENT LIVING WAIVER	\$0.00 \$0.00	0	\$0.00 \$0.00	0	0.0	\$0.00 \$0.00
FAMILY CARE GIVING WAIVER	\$0.00	0	\$0.00	0	0.0	\$0.00
BRAIN INJURY WAIVER	\$0.00	0	\$0.00	0	0.0	\$0.00
REHAB AND SPECIALTY SERVICES	\$108.18	1 *	\$108.18	1	1.0	\$108.18
AUDIOLOGY SERVICES	\$0.00	0	\$0.00	0	0.0	\$0.00
OPTOMETRIC SERVICES	\$0.00	0	\$0.00	0	0.0	\$0.00
DURABLE MEDICAL EQUIPMENT	\$108.18	1	\$108.18	1	1.0	\$108.18
AMBULANCE SERVICES	\$0.00	0	\$0.00	0	0.0	\$0.00
REHABILITATION CENTER	\$0.00	0	\$0.00	0	0.0	\$0.00
HOSPICE	\$0.00	0	\$0.00	0	0.0	\$0.00
NON-EMERGENCY TRANS	\$0.00	0	\$0.00	0	0.0	\$0.00
NON-PARTICIPATING PROV	\$0.00	0	\$0.00	0	0.0	\$0.00
COMPREHENSIVE DAY REHAB	\$0.00	0	\$0.00	0	0.0	\$0.00
DISEASE MANAGEMENT	\$0.00	0	\$0.00	0	0.0	\$0.00
BUY-IN PREMIUMS	\$0.00	0 **	\$0.00			
PART-A	\$0.00	0	\$0.00			
PART-B	\$0.00	0	\$0.00			
MENTAL HEALTH SERVICES	\$9,349.20	10 *	\$934.92	55	5.5	\$169.99
PRIVATE HOME ICF/ID	\$0.00	0	\$0.00	0	0.0	\$0.00
ID/DD WAIVER	\$0.00	0	\$0.00	0	0.0	\$0.00
PSYCH REHAB-PRIVATE	\$0.00	0	\$0.00	0	0.0	\$0.00
CSTAR - PRIVATE	\$0.00	0	\$0.00	0	0.0	\$0.00
TARGETED CASE MANAGEMENT	\$172.80	1	\$172.80	20	20.0	\$8.64
COMMUNITY SUPPORT WAIVER	\$0.00	0	\$0.00	0	0.0	\$0.00
CERT COMM BEHAV HLTH CLINC PRIVATE PSYCH CARE UNDER AGE 22	\$9,176.40 \$0.00	10	\$917.64 \$0.00	35	3.5 0.0	\$262.18 \$0.00
STATE INSTITUTIONS	\$10,665.19	4 *	\$2,666.30	107	26.8	\$99.67
ICF/INTELLECTUAL DISABILITIES	\$0.00	0	\$0.00	0	0.0	\$0.00
MENTAL HOSPITAL PSYCH CARE UNDER AGE 22	\$0.00	0	\$0.00	0	0.0	\$0.00
PSYCH CARE UNDER AGE 22 PSYCH REHAB-PUBLIC	\$0.00 \$0.00	0	\$0.00 \$0.00	0	0.0	\$0.00 \$0.00
CSTAR - PUBLIC	\$0.00	0	\$0.00	0	0.0	\$0.00
TARGETED CASE MANAGEMENT	\$34.56	1	\$34.56	4	4.0	\$8.64
FSD CASE MANAGEMENT	\$10,630.63	3	\$3,543.54	103	34.3	\$103.21
EPSDT SERVICES	\$1,476.98	10 *	\$147.70	363	36.3	\$4.07
EPSDT SCREENINGS	\$0.00	0	\$0.00	0	0.0	\$0.00
EPSDT REFERRAL SERVICES	\$1,476.98	10	\$147.70	363	36.3	\$4.07
EPSDT TARGETED CASE MGMT	\$0.00	0	\$0.00	0	0.0	\$0.00
MANAGED CARE PREMIUMS	\$246,061.54	503 *	\$489.19			
		523 *	\$669.85			

<sup>\*</sup> Unduplicated total.
\*\* Recip**DSS #F&D/MHID Monthly Management Report** 

ELIGIBILITY CATEGORY: TITLE XIX - HDN
NUMBER OF ELIGIBLES ENROLLED ON 09/30/22: 14,400

	EVENIDITUES	DECIDIENTS	COST PER	UNITS OF	UNITS PER	COST PE
NURSING FACILITIES	\$0.00	RECIPIENTS  0 *	SO.00	SERVICE 0	RECIPIENT 0.0	\$0.00
NURSING FACILITIES	\$0.00	0 *	\$0.00	U	0.0	\$0.00
HOSPITALS	\$1,530,685.43	733 *	\$2,088.25	3,028	4.1	\$505.5
INPATIENT	\$1,261,467.72	83	\$15,198.41	1,060	12.8	\$1,190.0
OUTPATIENT	\$269,217.71	658	\$409.15	1,968	3.0	\$136.8
DENTAL SERVICES	\$1,504.20	16 *	\$94.01	55	3.4	\$27.3
PHARMACY	\$2,595,555.37	7,253 *	\$357.86	20,895	2.9	\$124.2
PART D - COPAYS	\$112.16	32 *	\$3.51	223	7.0	\$0.5
PHYSICIAN RELATED	\$147.444.45	983 *	\$149.99	3,565	3.6	\$41.3
PHYSICIAN	\$247.26	5	\$49.45	6	1.2	\$41.2
CLINIC	\$58,644.65	280	\$209.45	2,294	8.2	\$25.5
FAMILY PLANNING	\$37,266.94	484	\$77.00	454	0.9	\$82.0
X-RAY AND LAB	\$5,361.94	72	\$74.47	262	3.6	\$20.4
NURSE PRACTITIONER	\$96.37	1	\$96.37	1	1.0	\$96.3
PODIATRY	\$102.15	1	\$102.15	2	2.0	\$51.0
CRNA SERVICES	\$0.00	0	\$0.00	93	0.0	\$0.0
RURAL HEALTH CLINICS CASE MANAGEMENT	\$13,151.20	83	\$158.45	93	1.1	\$141.4
FED QUALIFIED HEALTH CARE	\$8.56 \$25,787.53	1 81	\$8.56 \$318.36	281	1.0 3.5	\$8.5 \$91.7
PSYCHOLOGIST SERVICES	\$25,787.53	51	\$132.90	171	3.5	\$91.7
1 STORIO EGGIST SERVICES	٠,///.٥٥	31	\$132.3U	1/1	3.4	0.555
IN-HOME SERVICES	\$84,467.99	11 *	\$7,678.91	7,733	703.0	\$10.9
HOME HEALTH SERVICES	\$0.00	0	\$0.00	0	0.0	\$0.0
ADULT DAY HEALTH CARE	\$0.00	0	\$0.00	0	0.0	\$0.00
AGED AND DISABLED WAIVER	\$0.00	0	\$0.00	0	0.0	\$0.00
PERSONAL CARE	\$15,458.51	8	\$1,932.31	2,088	261.0	\$7.4
AIDS WAIVER	\$0.00	0	\$0.00	0	0.0	\$0.00
PHYSICAL DISABLED WAIVER	\$69,009.48	5	\$13,801.90	5,645	1,129.0	\$12.2
INDEPENDENT LIVING WAIVER FAMILY CARE GIVING WAIVER	\$0.00 \$0.00	0	\$0.00 \$0.00	0	0.0	\$0.0
BRAIN INJURY WAIVER	\$0.00	0	\$0.00	0	0.0	\$0.00 \$0.00
REHAB AND SPECIALTY SERVICES	\$66,080.54	23,966 *	\$2.76	27,676	1.1	\$2.3
AUDIOLOGY SERVICES	\$98.76	4	\$24.69	4	1.0	\$24.6
OPTOMETRIC SERVICES	\$1,326.14	18	\$73.67	68	3.8	\$19.50
DURABLE MEDICAL EQUIPMENT	\$38,346.31	36	\$1,065.18	1,292	35.9	\$29.6
AMBULANCE SERVICES	\$24,676.51	19	\$1,298.76	838	44.1	\$29.4
REHABILITATION CENTER	\$484.41	1	\$484.41	47	47.0	\$10.3
HOSPICE	\$0.00	0	\$0.00	0	0.0	\$0.0
NON-EMERGENCY TRANS	\$1,148.41	23,960	\$0.05	25,427	1.1	\$0.0
NON-PARTICIPATING PROV	\$0.00	0	\$0.00	0	0.0	\$0.0
COMPREHENSIVE DAY REHAB DISEASE MANAGEMENT	\$0.00 \$0.00	0	\$0.00 \$0.00	0	0.0	\$0.00 \$0.00
BUY-IN PREMIUMS	\$0.00	0 **	\$0.00			
PART-A	\$0.00	0	\$0.00			
PART-B	\$0.00	0	\$0.00			
MENTAL HEALTH SERVICES	\$5,316,555.33	2,060 *	\$2,580.85	126,213	61.3	\$42.1
PRIVATE HOME ICF/ID	\$0.00	0	\$0.00	0	0.0	\$0.0
ID/DD WAIVER	\$3,571,713.36	232	\$15,395.32	58,492	252.1	\$61.0
PSYCH REHAB-PRIVATE	\$9,079.15	29	\$313.07	268	9.2	\$33.8
CSTAR - PRIVATE TARGETED CASE MANAGEMENT	\$27,264.23	35	\$778.98	1,751	50.0 46.3	\$15.5
COMMUNITY SUPPORT WAIVER	\$307,354.58 \$178,683.15	768 61	\$400.20 \$2,929.23	35,570 25,416	416.7	\$8.64 \$7.03
CERT COMM BEHAV HLTH CLINC	\$1,222,460.86	1,249	\$978.75	4,716	3.8	\$259.2
PRIVATE PSYCH CARE UNDER AGE 22	\$0.00	0	\$0.00	0	0.0	\$0.0
STATE INSTITUTIONS	\$2.107.120.20	FCO *	\$2.702.22	10.220	34.0	Ć100.0
ICF/INTELLECTUAL DISABILITIES	\$2,107,139.29 \$0.00	569 * 0	\$3,703.23 \$0.00	19,329 0	34.0 0.0	\$109.0 \$0.0
MENTAL HOSPITAL	\$0.00	0	\$0.00	0	0.0	\$0.0
PSYCH CARE UNDER AGE 22	\$52,706.51	1	\$52,706.51	31	31.0	\$1,700.2
PSYCH REHAB-PUBLIC	\$0.00	0	\$0.00	0	0.0	\$0.0
CSTAR - PUBLIC	\$0.00	0	\$0.00	0	0.0	\$0.0
TARGETED CASE MANAGEMENT FSD CASE MANAGEMENT	\$77,189.76 \$1,977,243.02	238 351	\$324.33 \$5,633.17	8,934 10,364	37.5 29.5	\$8.6 \$190.7
EPSDT SCREENINGS	\$536,973.87	896 *	\$599.30	60,638	67.7	\$8.8
EPSDT SCREENINGS	\$63,284.83	64	\$988.83	4,367	68.2	\$14.4
EPSDT REFERRAL SERVICES EPSDT TARGETED CASE MGMT	\$473,689.04 \$0.00	851 0	\$556.63 \$0.00	56,271 0	66.1 0.0	\$8.4 \$0.0
MANAGED CARE PREMIUMS	\$11,309,509.20	22,905 *	\$493.76			

<sup>\*</sup> Unduplicated total.

<sup>\*\*</sup> Reci**58**nts are not added to the total.

**ELIGIBILITY CATEGORY: QUALIFIED MEDICARE BENEFICIARY (QMB)** NUMBER OF ELIGIBLES ENROLLED ON 09/30/22: 13,080

	EXPENDITURES	RECIPIENTS	COST PER RECIPIENT	UNITS OF SERVICE	UNITS PER RECIPIENT	COST PER SERVICE
NURSING FACILITIES	\$1,186.89	9 *	\$131.88	205	22.8	\$5.79
HOSPITALS	\$142 E62 74	891 *	\$161.13	10,972	12.3	\$13.08
INPATIENT	\$143,563.74 \$0.00	0	\$0.00	0	0.0	\$13.08
OUTPATIENT	\$143,563.74	891	\$161.13	10,972	12.3	\$13.08
DENTAL SERVICES	\$0.00	0 *	\$0.00	0	0.0	\$0.00
	A056.75	46.*	450.00	0.270	522.7	60.44
PHARMACY	\$956.75	16 *	\$59.80	8,379	523.7	\$0.11
PART D - COPAYS	\$4,348.54	778 *	\$5.59	3,782	4.9	\$1.15
PHYSICIAN RELATED	\$136,378.70	1,703 *	\$80.08	14,545	8.5	\$9.38
PHYSICIAN	\$1,759.25	21	\$83.77	42	2.0	\$41.89
CLINIC FAMILY PLANNING	\$113,803.89 \$0.00	1,393 0	\$81.70 \$0.00	13,546	9.7 0.0	\$8.40 \$0.00
X-RAY AND LAB	\$1,407.62	55	\$25.59	359	6.5	\$3.92
NURSE PRACTITIONER	\$19.02	1	\$19.02	1	1.0	\$19.02
PODIATRY	\$1,880.68	70	\$26.87	126	1.8	\$14.93
CRNA SERVICES	\$0.00	0	\$0.00	0	0.0	\$0.00
RURAL HEALTH CLINICS	\$14,207.98	270	\$52.62	327	1.2	\$43.45
CASE MANAGEMENT	\$0.00	0	\$0.00	0	0.0	\$0.00
FED QUALIFIED HEALTH CARE	\$2,471.32	61	\$40.51	107	1.8	\$23.10
PSYCHOLOGIST SERVICES	\$828.94	17	\$48.76	37	2.2	\$22.40
IN-HOME SERVICES	\$0.00	0 *	\$0.00	0	0.0	\$0.00
HOME HEALTH SERVICES	\$0.00	0	\$0.00	0	0.0	\$0.00
ADULT DAY HEALTH CARE	\$0.00	0	\$0.00	0	0.0	\$0.00
AGED AND DISABLED WAIVER PERSONAL CARE	\$0.00 \$0.00	0	\$0.00 \$0.00	0	0.0	\$0.00 \$0.00
AIDS WAIVER	\$0.00	0	\$0.00	0	0.0	\$0.00
PHYSICAL DISABLED WAIVER	\$0.00	0	\$0.00	0	0.0	\$0.00
INDEPENDENT LIVING WAIVER	\$0.00	0	\$0.00	0	0.0	\$0.00
FAMILY CARE GIVING WAIVER	\$0.00	0	\$0.00	0	0.0	\$0.00
BRAIN INJURY WAIVER	\$0.00	0	\$0.00	0	0.0	\$0.00
REHAB AND SPECIALTY SERVICES	\$39,874.53	383 *	\$104.11	7,158	18.7	\$5.57
AUDIOLOGY SERVICES	\$88.67	7	\$12.67	12	1.7	\$7.39
OPTOMETRIC SERVICES	\$1,687.96	38	\$44.42	56	1.5	\$30.14
DURABLE MEDICAL EQUIPMENT	\$12,188.90	228	\$53.46	5,294	23.2	\$2.30
AMBULANCE SERVICES	\$25,618.26	115	\$222.77	1,751	15.2	\$14.63
REHABILITATION CENTER	\$145.12	3	\$48.37	27	9.0	\$5.37
HOSPICE	\$0.00	0	\$0.00	0	0.0	\$0.00
NON-EMERGENCY TRANS NON-PARTICIPATING PROV	\$0.00 \$53.90	0 2	\$0.00 \$26.95	0	0.0 1.5	\$0.00 \$17.97
COMPREHENSIVE DAY REHAB	\$0.00	0	\$0.00	0	0.0	\$0.00
DISEASE MANAGEMENT	\$91.72	4	\$22.93	15	3.8	\$6.11
BUY-IN PREMIUMS	¢2.721.424.90	15 100 **	¢170.07			
PART-A	\$2,721,434.80 \$14,246.00	15,198 ** 26	\$179.07 \$547.92			
PART-B	\$2,707,188.80	15,172	\$178.43			
MENTAL HEALTH SERVICES	\$0.00	0 *	\$0.00	0	0.0	\$0.00
PRIVATE HOME ICF/ID	\$0.00	0	\$0.00	0	0.0	\$0.00
ID/DD WAIVER	\$0.00	0	\$0.00	0	0.0	\$0.00
PSYCH REHAB-PRIVATE	\$0.00	0	\$0.00	0	0.0	\$0.00
CSTAR - PRIVATE	\$0.00	0	\$0.00	0	0.0	\$0.00
TARGETED CASE MANAGEMENT	\$0.00	0	\$0.00	0	0.0	\$0.00
COMMUNITY SUPPORT WAIVER	\$0.00	0	\$0.00	0	0.0	\$0.00
CERT COMM BEHAV HLTH CLINC PRIVATE PSYCH CARE UNDER AGE 22	\$0.00 \$0.00	0	\$0.00 \$0.00	0	0.0	\$0.00 \$0.00
			·			
STATE INSTITUTIONS	\$0.00	0 *	\$0.00	0	0.0	\$0.00
ICF/INTELLECTUAL DISABILITIES MENTAL HOSPITAL	\$0.00 \$0.00	0	\$0.00 \$0.00	0	0.0	\$0.00 \$0.00
PSYCH CARE UNDER AGE 22	\$0.00	0	\$0.00	0	0.0	\$0.00 \$0.00
PSYCH REHAB-PUBLIC	\$0.00	0	\$0.00	0	0.0	\$0.00
CSTAR - PUBLIC	\$0.00	0	\$0.00	0	0.0	\$0.00
TARGETED CASE MANAGEMENT FSD CASE MANAGEMENT	\$0.00 \$0.00	0	\$0.00 \$0.00	0	0.0 0.0	\$0.00 \$0.00
EPSDT SERVICES  EPSDT SCREENINGS	\$1,471.31 \$0.00	10 *	\$147.13 \$0.00	212	21.2 0.0	\$6.94 \$0.00
EPSDT SCREENINGS  EPSDT REFERRAL SERVICES	\$1,471.31	10	\$147.13	212	21.2	\$6.94
EPSDT TARGETED CASE MGMT	\$0.00	0	\$0.00	0	0.0	\$0.00
MANAGED CARE PREMIUMS	\$0.00	0 *	\$0.00			
	·		·			
TOTAL	\$3,049,215.26	2,683 *	\$1,136.49			

<sup>\*</sup> Unduplicated total.
\*\* Recip**DSS #F&D/MHID Monthly Management Report** 

ELIGIBILITY CATEGORY: DYS - GENERAL REVENUE NUMBER OF ELIGIBLES ENROLLED ON 09/30/22: 94

	EXPENDITURES	RECIPIENTS	COST PER RECIPIENT	UNITS OF SERVICE	UNITS PER RECIPIENT	COST PER SERVICE
NURSING FACILITIES	\$0.00	0 *	\$0.00	0	0.0	\$0.00
HOSPITALS	\$2,812.68	16 *	\$175.79	37	2.3	\$76.02
INPATIENT	\$0.00	0	\$0.00	0	0.0	\$0.00
OUTPATIENT	\$2,812.68	16	\$175.79	37	2.3	\$76.02
DENTAL SERVICES	\$0.00	0 *	\$0.00	0	0.0	\$0.00
PHARMACY	\$5,363.95	57 *	\$94.10	143	2.5	\$37.51
PART D - COPAYS	\$0.00	0 *	\$0.00	0	0.0	\$0.00
PHYSICIAN RELATED	\$1,012.77	7 *	\$144.68	9	1.3	\$112.53
PHYSICIAN	\$0.00	0	\$0.00	0	0.0	\$0.00
CLINIC	\$184.33	3	\$61.44	3	1.0	\$61.44
FAMILY PLANNING X-RAY AND LAB	\$82.48 \$170.96	2 2	\$41.24	2	1.0 1.5	\$41.24
NURSE PRACTITIONER	\$170.96	0	\$85.48 \$0.00	0	0.0	\$56.99 \$0.00
PODIATRY	\$0.00	0	\$0.00	0	0.0	\$0.00
CRNA SERVICES	\$0.00	0	\$0.00	0	0.0	\$0.00
RURAL HEALTH CLINICS	\$0.00	0	\$0.00	0	0.0	\$0.00
CASE MANAGEMENT	\$0.00	0	\$0.00	0	0.0	\$0.00
FED QUALIFIED HEALTH CARE	\$575.00	1	\$575.00	1	1.0	\$575.00
PSYCHOLOGIST SERVICES	\$0.00	0	\$0.00	0	0.0	\$0.00
IN-HOME SERVICES	\$0.00	0 *	\$0.00	0	0.0	\$0.00
HOME HEALTH SERVICES	\$0.00	0	\$0.00	0	0.0	\$0.00
ADULT DAY HEALTH CARE	\$0.00	0	\$0.00	0	0.0	\$0.00
AGED AND DISABLED WAIVER	\$0.00	0	\$0.00	0	0.0	\$0.00
PERSONAL CARE AIDS WAIVER	\$0.00 \$0.00	0	\$0.00 \$0.00	0	0.0	\$0.00 \$0.00
PHYSICAL DISABLED WAIVER	\$0.00	0	\$0.00	0	0.0	\$0.00
INDEPENDENT LIVING WAIVER	\$0.00	0	\$0.00	0	0.0	\$0.00
FAMILY CARE GIVING WAIVER	\$0.00	0	\$0.00	0	0.0	\$0.00
BRAIN INJURY WAIVER	\$0.00	0	\$0.00	0	0.0	\$0.00
REHAB AND SPECIALTY SERVICES	\$0.00	0 *	\$0.00	0	0.0	\$0.00
AUDIOLOGY SERVICES	\$0.00	0	\$0.00	0	0.0	\$0.00
OPTOMETRIC SERVICES	\$0.00	0	\$0.00	0	0.0	\$0.00
DURABLE MEDICAL EQUIPMENT	\$0.00	0	\$0.00	0	0.0	\$0.00
AMBULANCE SERVICES REHABILITATION CENTER	\$0.00 \$0.00	0	\$0.00 \$0.00	0	0.0	\$0.00 \$0.00
HOSPICE	\$0.00	0	\$0.00	0	0.0	\$0.00
NON-EMERGENCY TRANS	\$0.00	0	\$0.00	0	0.0	\$0.00
NON-PARTICIPATING PROV	\$0.00	0	\$0.00	0	0.0	\$0.00
COMPREHENSIVE DAY REHAB DISEASE MANAGEMENT	\$0.00 \$0.00	0	\$0.00 \$0.00	0	0.0	\$0.00 \$0.00
		0 **	·	Ü	0.0	<b>70.00</b>
BUY-IN PREMIUMS PART-A	\$0.00 \$0.00	0	\$0.00 \$0.00			
PART-B	\$0.00	0	\$0.00			
MENTAL HEALTH SERVICES	\$237.28	1 *	\$237.28	1	1.0	\$237.28
PRIVATE HOME ICF/ID	\$0.00	0	\$0.00	0	0.0	\$0.00
ID/DD WAIVER PSYCH REHAB-PRIVATE	\$0.00 \$0.00	0	\$0.00 \$0.00	0	0.0	\$0.00
CSTAR - PRIVATE	\$0.00	0	\$0.00	0	0.0	\$0.00 \$0.00
TARGETED CASE MANAGEMENT	\$0.00	0	\$0.00	0	0.0	\$0.00
COMMUNITY SUPPORT WAIVER	\$0.00	0	\$0.00	0	0.0	\$0.00
CERT COMM BEHAV HLTH CLINC	\$237.28	1	\$237.28	1	1.0	\$237.28
PRIVATE PSYCH CARE UNDER AGE 22	\$0.00	0	\$0.00	0	0.0	\$0.00
STATE INSTITUTIONS	\$0.00	0 *	\$0.00	0	0.0	\$0.00
ICF/INTELLECTUAL DISABILITIES	\$0.00	0	\$0.00	0	0.0	\$0.00
MENTAL HOSPITAL	\$0.00	0	\$0.00	0	0.0	\$0.00
PSYCH CARE UNDER AGE 22 PSYCH REHAB-PUBLIC	\$0.00 \$0.00	0	\$0.00 \$0.00	0	0.0	\$0.00 \$0.00
CSTAR - PUBLIC	\$0.00	0	\$0.00	0	0.0	\$0.00
TARGETED CASE MANAGEMENT	\$0.00	0	\$0.00	0	0.0	\$0.00
FSD CASE MANAGEMENT	\$0.00	0	\$0.00	0	0.0	\$0.00
EPSDT SERVICES	\$38.93	1 *	\$38.93	1	1.0	\$38.93
EPSDT SCREENINGS	\$0.00	0	\$0.00	0	0.0	\$0.00
EPSDT REFERRAL SERVICES EPSDT TARGETED CASE MGMT	\$38.93 \$0.00	0	\$38.93 \$0.00	1 0	1.0 0.0	\$38.93 \$0.00
MANAGED CARE PREMIUMS	\$49,090.44	98 *	\$500.92	Ü	0.0	50.00
TOTAL	\$58,556.05	121 *	\$483.93			

<sup>\*</sup> Unduplicated total.

<sup>\*\*</sup> Reci**60**nts are not added to the total.

#### **ELIGIBILITY CATEGORY: MO HEALTHNET FOR PREGNANT WOMEN (POVERTY)** NUMBER OF ELIGIBLES ENROLLED ON 09/30/22: 22,601

	EXPENDITURES	RECIPIENTS	COST PER RECIPIENT	UNITS OF SERVICE	UNITS PER RECIPIENT	COST PER SERVICE
NURSING FACILITIES	\$0.00	0 *	\$0.00	0	0.0	\$0.00
HOSPITALS INPATIENT	\$351,003.38	1,210 *	\$290.09 \$3,878.70	5,340 107	4.4 2.7	\$65.73 \$1,413.73
OUTPATIENT	\$151,269.42 \$199,733.96	39 1,186	\$168.41	5,233	4.4	\$1,413.73
301171112111	\$135,733.30	1,100	\$100.41	3,233	7.7	\$30.17
DENTAL SERVICES	\$1,155.68	6 *	\$192.61	26	4.3	\$44.45
PHARMACY	\$801,433.22	5,659 *	\$141.62	11,519	2.0	\$69.57
FIAMWACI	\$601,433.22	3,033	\$141.02	11,519	2.0	\$03.37
PART D - COPAYS	\$107.04	48 *	\$2.23	217	4.5	\$0.49
PHYSICIAN RELATED	\$286,987.63	1,726 *	\$166.27	8,403	4.9	\$34.15
PHYSICIAN	\$3,724.06	17	\$219.06	33	1.9	\$112.85
CLINIC	\$68,347.14	457	\$149.56	6,467	14.2	\$10.57
FAMILY PLANNING	\$142,881.67	917	\$155.81	898	1.0	\$159.11
X-RAY AND LAB	\$17,341.76	133	\$130.39	454	3.4	\$38.20
NURSE PRACTITIONER PODIATRY	\$0.00 \$0.00	0	\$0.00 \$0.00	0	0.0	\$0.00 \$0.00
CRNA SERVICES	\$0.00	0	\$0.00	0	0.0	\$0.00
RURAL HEALTH CLINICS	\$11,652.06	65	\$179.26	99	1.5	\$117.70
CASE MANAGEMENT	\$65.08	6	\$10.85	5	0.8	\$13.02
FED QUALIFIED HEALTH CARE	\$42,041.78	231	\$182.00	426	1.8	\$98.69
PSYCHOLOGIST SERVICES	\$934.08	8	\$116.76	21	2.6	\$44.48
IN-HOME SERVICES	\$42,972.51	25 *	\$1,718.90	8,331	333.2	\$5.16
HOME HEALTH SERVICES	\$42,972.51	0	\$1,718.90	8,331	0.0	\$5.16
ADULT DAY HEALTH CARE	\$0.00	0	\$0.00	0	0.0	\$0.00
AGED AND DISABLED WAIVER	\$0.00	0	\$0.00	0	0.0	\$0.00
PERSONAL CARE	\$42,972.51	25	\$1,718.90	8,331	333.2	\$5.16
AIDS WAIVER	\$0.00	0	\$0.00	0	0.0	\$0.00
PHYSICAL DISABLED WAIVER	\$0.00	0	\$0.00	0	0.0	\$0.00
INDEPENDENT LIVING WAIVER	\$0.00	0	\$0.00	0	0.0	\$0.00
FAMILY CARE GIVING WAIVER BRAIN INJURY WAIVER	\$0.00 \$0.00	0	\$0.00 \$0.00	0	0.0	\$0.00 \$0.00
BIVAIN INJOHT WAIVER	Ş0.00	0	\$0.00	0	0.0	\$0.00
REHAB AND SPECIALTY SERVICES	\$8,122.26	26,662 *	\$0.30	38,984	1.5	\$0.21
AUDIOLOGY SERVICES	\$0.00	0	\$0.00	0	0.0	\$0.00
OPTOMETRIC SERVICES	\$346.71	6	\$57.79	14	2.3	\$24.76
DURABLE MEDICAL EQUIPMENT	\$559.29	7	\$79.90	12	1.7	\$46.61
AMBULANCE SERVICES REHABILITATION CENTER	\$5,022.19 \$0.00	21	\$239.15	308	14.7 0.0	\$16.31 \$0.00
HOSPICE	\$0.00	0	\$0.00 \$0.00	0	0.0	\$0.00
NON-EMERGENCY TRANS	\$2,187.26	26,661	\$0.08	38,649	1.5	\$0.06
NON-PARTICIPATING PROV	\$6.81	1	\$6.81	1	1.0	\$6.81
COMPREHENSIVE DAY REHAB	\$0.00	0	\$0.00	0	0.0	\$0.00
DISEASE MANAGEMENT	\$0.00	0	\$0.00	0	0.0	\$0.00
BUY-IN PREMIUMS	\$0.00	0 **	\$0.00			
PART-A	\$0.00	0	\$0.00			
PART-B	\$0.00	0	\$0.00			
MENTAL HEALTH SERVICES	\$118,092.46	208 *	\$567.75	1,832	8.8	\$64.46
PRIVATE HOME ICF/ID	\$0.00	0	\$0.00	0	0.0	\$0.00
ID/DD WAIVER	\$0.00	0	\$0.00	0	0.0	\$0.00
PSYCH REHAB-PRIVATE CSTAR - PRIVATE	\$5,154.39	<u>6</u> 59	\$859.07 \$272.80	170	28.3 19.0	\$30.32 \$14.37
TARGETED CASE MANAGEMENT	\$16,095.31 \$1,546.56	8	\$193.32	1,120 179	22.4	\$8.64
COMMUNITY SUPPORT WAIVER	\$0.00	0	\$0.00	0	0.0	\$0.00
CERT COMM BEHAV HLTH CLINC	\$95,296.20	137	\$695.59	363	2.7	\$262.52
PRIVATE PSYCH CARE UNDER AGE 22	\$0.00	0	\$0.00	0	0.0	\$0.00
CTATE INICTITUTIONIC	¢1 114 FC	2 *	ĆEE7 20	120	64.5	Ć9.C4
STATE INSTITUTIONS  ICF/INTELLECTUAL DISABILITIES	\$1,114.56 \$0.00	2 *	\$557.28 \$0.00	129	64.5 0.0	\$8.64 \$0.00
MENTAL HOSPITAL	\$0.00	0	\$0.00	0	0.0	\$0.00
PSYCH CARE UNDER AGE 22	\$0.00	0	\$0.00	0	0.0	\$0.00
PSYCH REHAB-PUBLIC	\$0.00	0	\$0.00	0	0.0	\$0.00
CSTAR - PUBLIC	\$0.00	0	\$0.00	0	0.0	\$0.00
TARGETED CASE MANAGEMENT FSD CASE MANAGEMENT	\$1,114.56 \$0.00	2 0	\$557.28 \$0.00	129	64.5 0.0	\$8.64 \$0.00
I 3D CA3L IVIAIVAGEIVIENT	\$0.00	U	\$0.00	U	0.0	\$0.00
EPSDT SERVICES	\$5,790.59	28 *	\$206.81	59	2.1	\$98.15
EPSDT SCREENINGS	\$0.00	0	\$0.00	0	0.0	\$0.00
EPSDT REFERRAL SERVICES	\$5,790.59	28	\$206.81	59	2.1	\$98.15
EPSDT TARGETED CASE MGMT	\$0.00	0	\$0.00	0	0.0	\$0.00
MANAGED CARE PREMIUMS	\$10,882,388.64	25,676 *	\$423.84			
TOTAL						
TOTAL	\$12,499,167.97	27,012 *	\$462.73			

<sup>\*</sup> Unduplicated total. \*\* Reci**រាភទ រ៉ាស់ ហើយដែរ Monthly Management Report** 

### ELIGIBILITY CATEGORY: MO HEALTHNET FOR CHILDREN NUMBER OF ELIGIBLES ENROLLED ON 09/30/22: 424,801

	EXPENDITURES	RECIPIENTS	COST PER RECIPIENT	UNITS OF SERVICE	UNITS PER RECIPIENT	COST PER SERVICE
NURSING FACILITIES	\$5,297.90	1 *	\$5,297.90	2	2.0	\$2,648.95
HOSPITALS	\$3,567,677.16	6,411 *	\$556.49	16,458	2.6	\$216.77
INPATIENT OUTPATIENT	\$3,400,102.11 \$167,575.05	275 6,212	\$12,364.01 \$26.98	2,979 13,479	10.8	\$1,141.36 \$12.43
OUTPATIENT	\$107,575.05	0,212	\$20.98	13,479	2.2	\$12.43
DENTAL SERVICES	\$10,259.20	71 *	\$144.50	287	4.0	\$35.75
						<del></del>
PHARMACY	\$16,714,214.03	67,486 *	\$247.67	125,685	1.9	\$132.98
PART D - COPAYS	\$109.97	30 *	\$3.67	124	4.1	\$0.89
PHYSICIAN RELATED	\$1,016,575.32	7,383 *	\$137.69	25,717	3.5	\$39.53
PHYSICIAN	\$2,089.66	30	\$69.66	43	1.4	\$48.60
CLINIC	\$526,135.37	1,744	\$301.68	15,391	8.8	\$34.18
FAMILY PLANNING	\$262,069.54	3,902	\$67.16	3,685	0.9	\$71.12
X-RAY AND LAB NURSE PRACTITIONER	\$80,086.37	1,001	\$80.01 \$40.00	4,737	4.7 1.0	\$16.91 \$40.00
PODIATRY	\$40.00 \$1,131.52	7	\$161.65	11	1.6	\$40.00
CRNA SERVICES	\$0.00	0	\$0.00	0	0.0	\$0.00
RURAL HEALTH CLINICS	\$40,840.21	221	\$184.80	323	1.5	\$126.44
CASE MANAGEMENT	\$0.00	0	\$0.00	0	0.0	\$0.00
FED QUALIFIED HEALTH CARE	\$100,786.59	706	\$142.76	1,434	2.0	\$70.28
PSYCHOLOGIST SERVICES	\$3,396.06	33	\$102.91	92	2.8	\$36.91
IN-HOME SERVICES	\$58,942.94	20 *	\$2,947.15	7,422	371.1	\$7.94
HOME HEALTH SERVICES	\$3,338.58	6	\$556.43	66	11.0	\$50.58
ADULT DAY HEALTH CARE	\$3,960.24	3	\$1,320.08	1,338	446.0	\$2.96
AGED AND DISABLED WAIVER	\$0.00	0	\$0.00	0	0.0	\$0.00
PERSONAL CARE	\$15,823.26	10	\$1,582.33	3,090	309.0	\$5.12
AIDS WAIVER	\$0.00	0	\$0.00	2 020	0.0	\$0.00
PHYSICAL DISABLED WAIVER INDEPENDENT LIVING WAIVER	\$35,820.86 \$0.00	2 0	\$17,910.43 \$0.00	2,928 0	1,464.0 0.0	\$12.23 \$0.00
FAMILY CARE GIVING WAIVER	\$0.00	0	\$0.00	0	0.0	\$0.00
BRAIN INJURY WAIVER	\$0.00	0	\$0.00	0	0.0	\$0.00
REHAB AND SPECIALTY SERVICES	\$219,735.52	423,745 *	\$0.52	494,117	1.2	\$0.44
AUDIOLOGY SERVICES  OPTOMETRIC SERVICES	\$1,030.04 \$2,714.72	31 47	\$33.23 \$57.76	106 123	3.4 2.6	\$9.72 \$22.07
DURABLE MEDICAL EQUIPMENT	\$115,373.48	107	\$1,078.26	2,490	23.3	\$46.33
AMBULANCE SERVICES	\$69,276.06	59	\$1,174.17	2,143	36.3	\$32.33
REHABILITATION CENTER	\$2,139.11	4	\$534.78	208	52.0	\$10.28
HOSPICE	\$4,330.70	1	\$4,330.70	31	31.0	\$139.70
NON-EMERGENCY TRANS	\$24,282.55	423,716	\$0.06	488,989	1.1	\$0.05
NON-PARTICIPATING PROV COMPREHENSIVE DAY REHAB	\$0.00 \$0.00	0	\$0.00 \$0.00	0	0.0	\$0.00 \$0.00
DISEASE MANAGEMENT	\$588.86	4	\$147.22	27	6.8	\$21.81
BUY-IN PREMIUMS	\$0.00	0 **	\$0.00			
PART-A PART-B	\$0.00 \$0.00	0	\$0.00 \$0.00			
FARI-D	\$0.00	0	\$0.00			
MENTAL HEALTH SERVICES	\$5,037,251.57	6,669 *	\$755.32	174,466	26.2	\$28.87
PRIVATE HOME ICF/ID	\$0.00	0	\$0.00	0	0.0	\$0.00
ID/DD WAIVER	\$260,125.54	113	\$2,302.00	12,893	114.1	\$20.18
PSYCH REHAB-PRIVATE	\$50,443.57	84	\$600.52	898	10.7	\$56.17
CSTAR - PRIVATE TARGETED CASE MANAGEMENT	\$56,867.84 \$525,926.54	70 1,993	\$812.40 \$263.89	3,522 60,847	50.3 30.5	\$16.15 \$8.64
COMMUNITY SUPPORT WAIVER	\$448,941.28	176	\$2,550.80	81,983	465.8	\$5.48
CERT COMM BEHAV HLTH CLINC	\$3,694,946.80	4,601	\$803.07	14,323	3.1	\$257.97
PRIVATE PSYCH CARE UNDER AGE 22	\$0.00	0	\$0.00	0	0.0	\$0.00
STATE INICTITUTIONIC	¢264.060.22	F27 *	6677.07	42.054	22.0	ć20.22
STATE INSTITUTIONS  ICF/INTELLECTUAL DISABILITIES	\$364,068.32 \$0.00	537 *	\$677.97 \$0.00	12,851 0	23.9	\$28.33 \$0.00
MENTAL HOSPITAL	\$0.00	0	\$0.00	0	0.0	\$0.00
PSYCH CARE UNDER AGE 22	\$231,228.56	5	\$46,245.71	136	27.2	\$1,700.21
PSYCH REHAB-PUBLIC	\$0.00	0	\$0.00	0	0.0	\$0.00
CSTAR - PUBLIC	\$0.00	0	\$0.00	0	0.0	\$0.00
TARGETED CASE MANAGEMENT FSD CASE MANAGEMENT	\$109,589.76 \$23,250.00	531 1	\$206.38 \$23,250.00	12,684 31	23.9 31.0	\$8.64 \$750.00
. 55 C. ICE III II V. ICEITEIT	Ÿ23,230.00	1	723,230.00	31	31.0	\$750.00
EPSDT SERVICES	\$2,192,430.25	5,439 *	\$403.09	231,523	42.6	\$9.47
EPSDT SCREENINGS	\$535,706.62	555	\$965.24	43,836	79.0	\$12.22
EPSDT REFERRAL SERVICES	\$1,656,723.63	5,115	\$323.90	187,687	36.7	\$8.83
EPSDT TARGETED CASE MGMT	\$0.00	0	\$0.00	0	0.0	\$0.00
MANAGED CARE PREMIUMS	\$113,039,142.10	415,455 *	\$272.09			
TOTAL	\$142 225 704 20	424.970 *	¢224.75			
TOTAL	\$142,225,704.28	424,870 *	\$334.75			

<sup>\*</sup> Unduplicated total.

<sup>\*\*</sup> Reci**62**nts are not added to the total.

**ELIGIBILITY CATEGORY: PRESUMPTIVE ELIGIBILITY** NUMBER OF ELIGIBLES ENROLLED ON 09/30/22: 130

	EXPENDITURES	RECIPIENTS	COST PER RECIPIENT	UNITS OF SERVICE	UNITS PER RECIPIENT	COST PER SERVICE
NURSING FACILITIES	\$0.00	0 *	\$0.00	0	0.0	\$0.00
HOSPITALS	\$48,717.02	133 *	\$366.29	937	7.1	\$51.99
INPATIENT	\$0.00	0	\$0.00	0	0.0	\$0.00
OUTPATIENT	\$48,717.02	133	\$366.29	937	7.1	\$51.99
DENTAL SERVICES	\$80.39	1 *	\$80.39	2	2.0	\$40.20
PHARMACY	\$8,701.21	80 *	\$108.77	183	2.3	\$47.55
PART D - COPAYS	\$0.00	0 *	\$0.00	0	0.0	\$0.00
PHYSICIAN RELATED	\$82,857.59	288 *	\$287.70	1,235	4.3	\$67.09
PHYSICIAN	\$129.33	3	\$43.11	3	1.0	\$43.11
CLINIC	\$10,063.26	111	\$90.66	286	2.6	\$35.19
FAMILY PLANNING  X-RAY AND LAB	\$1,436.60	3 91	\$478.87 \$165.44	557	2.0 6.1	\$239.43 \$27.03
NURSE PRACTITIONER	\$15,055.26 \$0.00	0	\$165.44	0	0.0	\$27.03
PODIATRY	\$0.00	0	\$0.00	0	0.0	\$0.00
CRNA SERVICES	\$0.00	0	\$0.00	0	0.0	\$0.00
RURAL HEALTH CLINICS	\$5,967.09	29	\$205.76	39	1.3	\$153.00
CASE MANAGEMENT	\$1,920.05	20	\$96.00	21	1.0	\$91.43
FED QUALIFIED HEALTH CARE	\$48,286.00	122	\$395.79	323	2.7	\$149.49
PSYCHOLOGIST SERVICES	\$0.00	0	\$0.00	0	0.0	\$0.00
IN-HOME SERVICES	\$0.00	0 *	\$0.00	0	0.0	\$0.00
HOME HEALTH SERVICES	\$0.00	0	\$0.00	0	0.0	\$0.00
ADULT DAY HEALTH CARE	\$0.00	0	\$0.00	0	0.0	\$0.00
AGED AND DISABLED WAIVER	\$0.00	0	\$0.00	0	0.0	\$0.00
PERSONAL CARE AIDS WAIVER	\$0.00 \$0.00	0	\$0.00 \$0.00	0	0.0	\$0.00 \$0.00
PHYSICAL DISABLED WAIVER	\$0.00	0	\$0.00	0	0.0	\$0.00
INDEPENDENT LIVING WAIVER	\$0.00	0	\$0.00	0	0.0	\$0.00
FAMILY CARE GIVING WAIVER	\$0.00	0	\$0.00	0	0.0	\$0.00
BRAIN INJURY WAIVER	\$0.00	0	\$0.00	0	0.0	\$0.00
REHAB AND SPECIALTY SERVICES	\$4,869.36	440 *	\$11.07	1,560	3.6	\$3.12
AUDIOLOGY SERVICES	\$0.00	0	\$0.00	0	0.0	\$0.00
OPTOMETRIC SERVICES	\$0.00	0	\$0.00	0	0.0	\$0.00
DURABLE MEDICAL EQUIPMENT	\$0.00	0	\$0.00	0	0.0	\$0.00
AMBULANCE SERVICES REHABILITATION CENTER	\$4,710.51 \$0.00	0	\$4,710.51	100	100.0	\$47.11
HOSPICE	\$0.00	0	\$0.00 \$0.00	0	0.0	\$0.00 \$0.00
NON-EMERGENCY TRANS	\$158.85	439	\$0.36	1,460	3.3	\$0.11
NON-PARTICIPATING PROV	\$0.00	0	\$0.00	0	0.0	\$0.00
COMPREHENSIVE DAY REHAB DISEASE MANAGEMENT	\$0.00 \$0.00	0	\$0.00 \$0.00	0	0.0	\$0.00 \$0.00
BUY-IN PREMIUMS	\$0.00	0 **	\$0.00	-		7
PART-A	\$0.00	0	\$0.00			
PART-B	\$0.00	0	\$0.00			
MENTAL HEALTH SERVICES	\$0.00	0 *	\$0.00	0	0.0	\$0.00
PRIVATE HOME ICF/ID	\$0.00	0	\$0.00	0	0.0	\$0.00
ID/DD WAIVER	\$0.00	0	\$0.00	0	0.0	\$0.00
PSYCH REHAB-PRIVATE CSTAR - PRIVATE	\$0.00 \$0.00	0	\$0.00 \$0.00	0	0.0	\$0.00 \$0.00
TARGETED CASE MANAGEMENT	\$0.00	0	\$0.00	0	0.0	\$0.00
COMMUNITY SUPPORT WAIVER	\$0.00	0	\$0.00	0	0.0	\$0.00
CERT COMM BEHAV HLTH CLINC	\$0.00	0	\$0.00	0	0.0	\$0.00
PRIVATE PSYCH CARE UNDER AGE 22	\$0.00	0	\$0.00	0	0.0	\$0.00
STATE INSTITUTIONS	\$0.00	0 *	\$0.00	0	0.0	\$0.00
ICF/INTELLECTUAL DISABILITIES	\$0.00	0	\$0.00	0	0.0	\$0.00
MENTAL HOSPITAL	\$0.00	0	\$0.00	0	0.0	\$0.00
PSYCH CARE UNDER AGE 22	\$0.00	0	\$0.00	0	0.0	\$0.00
PSYCH REHAB-PUBLIC CSTAR - PUBLIC	\$0.00 \$0.00	0	\$0.00 \$0.00	0	0.0	\$0.00
TARGETED CASE MANAGEMENT	\$0.00	0	\$0.00	0	0.0	\$0.00 \$0.00
FSD CASE MANAGEMENT	\$0.00	0	\$0.00	0	0.0	\$0.00
EPSDT SERVICES	\$3,634.63	12 *	\$302.89	20	1.7	\$181.73
EPSDT SCREENINGS	\$0.00	0	\$0.00	0	0.0	\$0.00
EPSDT REFERRAL SERVICES	\$3,634.63	12	\$302.89	20	1.7	\$181.73
EPSDT TARGETED CASE MGMT	\$0.00	0	\$0.00	0	0.0	\$0.00
MANAGED CARE PREMIUMS	\$0.00	0 *	\$0.00			
TOTAL	\$148,860.20	590 *	\$252.31			

<sup>\*</sup> Unduplicated total. \*\* Reci**រាភិទី ភិទី D/MHD Monthly Management Report** 

ELIGIBILITY CATEGORY: MOCDD
NUMBER OF ELIGIBLES ENROLLED ON 09/30/22: 320

	EXPENDITURES	RECIPIENTS	COST PER RECIPIENT	UNITS OF SERVICE	UNITS PER RECIPIENT	COST PER SERVICE
NURSING FACILITIES	\$0.00	0 *	\$0.00	0	0.0	\$0.00
HOSPITALS	-\$67,747.63	36 *	-\$1,881.88	493	13.7	-\$137.42
INPATIENT	\$7,376.14	1	\$7,376.14	2	2.0	\$3,688.07
OUTPATIENT	-\$75,123.77	36	-\$2,086.77	491	13.6	-\$153.00
DENTAL SERVICES	\$137.05	2 *	\$68.53	6	3.0	\$22.84
PHARMACY	\$100,324.45	189 *	\$530.82	668	3.5	\$150.19
PART D - COPAYS	\$0.00	0 *	\$0.00	0	0.0	\$0.00
PHYSICIAN RELATED	\$4.308.07	27 *	\$159.56	256	9.5	\$16.83
PHYSICIAN	\$39.38	1	\$39.38	1	1.0	\$39.38
CLINIC	\$3,134.69	17	\$184.39	239	14.1	\$13.12
FAMILY PLANNING	\$30.87	3	\$10.29	1	0.3	\$30.87
X-RAY AND LAB	\$8.44	0	\$8.44	1 0	1.0 0.0	\$8.44
NURSE PRACTITIONER PODIATRY	\$0.00 \$0.00	0	\$0.00 \$0.00	0	0.0	\$0.00 \$0.00
CRNA SERVICES	\$0.00	0	\$0.00	0	0.0	\$0.00
RURAL HEALTH CLINICS	\$609.01	5	\$121.80	6	1.2	\$101.50
CASE MANAGEMENT	\$0.00	0	\$0.00	0	0.0	\$0.00
FED QUALIFIED HEALTH CARE	\$421.36	1	\$421.36	7	7.0	\$60.19
PSYCHOLOGIST SERVICES	\$64.32	1	\$64.32	1	1.0	\$64.32
IN-HOME SERVICES	\$0.00	0 *	\$0.00	0	0.0	\$0.00
HOME HEALTH SERVICES	\$0.00	0	\$0.00	0	0.0	\$0.00
ADULT DAY HEALTH CARE	\$0.00	0	\$0.00	0	0.0	\$0.00
AGED AND DISABLED WAIVER	\$0.00	0	\$0.00	0	0.0	\$0.00
PERSONAL CARE AIDS WAIVER	\$0.00 \$0.00	0	\$0.00 \$0.00	0	0.0	\$0.00 \$0.00
PHYSICAL DISABLED WAIVER	\$0.00	0	\$0.00	0	0.0	\$0.00
INDEPENDENT LIVING WAIVER	\$0.00	0	\$0.00	0	0.0	\$0.00
FAMILY CARE GIVING WAIVER	\$0.00	0	\$0.00	0	0.0	\$0.00
BRAIN INJURY WAIVER	\$0.00	0	\$0.00	0	0.0	\$0.00
REHAB AND SPECIALTY SERVICES	\$26,787.20	330 *	\$81.17	811	2.5	\$33.03
AUDIOLOGY SERVICES	\$24.00	2	\$12.00	24	12.0	\$1.00
OPTOMETRIC SERVICES	\$35.02	1	\$35.02	1	1.0	\$35.02
DURABLE MEDICAL EQUIPMENT	\$20,802.30	19	\$1,094.86	72	3.8	\$288.92
AMBULANCE SERVICES	\$403.62	2	\$201.81	42	21.0	\$9.61
REHABILITATION CENTER HOSPICE	\$0.00 \$0.00	0	\$0.00 \$0.00	0	0.0	\$0.00 \$0.00
NON-EMERGENCY TRANS	\$5,522.26	329	\$16.78	672	2.0	\$8.22
NON-PARTICIPATING PROV	\$0.00	0	\$0.00	0	0.0	\$0.00
COMPREHENSIVE DAY REHAB DISEASE MANAGEMENT	\$0.00 \$0.00	0	\$0.00 \$0.00	0	0.0 0.0	\$0.00 \$0.00
	·			U U	0.0	\$0.00
BUY-IN PREMIUMS PART-A	\$0.00 \$0.00	0 **	\$0.00 \$0.00			
PART-B	\$0.00	0	\$0.00			
MENTAL HEALTH SERVICES	\$478,444.52	272 *	\$1,758.99	79,370	291.8	\$6.03
PRIVATE HOME ICF/ID ID/DD WAIVER	\$0.00 \$391,329.65	230	\$0.00 \$1.701.43	0 68,923	0.0 299.7	\$0.00 \$5.68
PSYCH REHAB-PRIVATE	\$0.00	0	\$0.00	00,923	0.0	\$0.00
CSTAR - PRIVATE	\$0.00	0	\$0.00	0	0.0	\$0.00
TARGETED CASE MANAGEMENT	\$67,763.52	173	\$391.70	7,843	45.3	\$8.64
COMMUNITY SUPPORT WAIVER	\$18,794.05	4	\$4,698.51	2,602	650.5	\$7.22
CERT COMM BEHAV HLTH CLINC PRIVATE PSYCH CARE UNDER AGE 22	\$557.30 \$0.00	0	\$278.65 \$0.00	0	1.0 0.0	\$278.65 \$0.00
STATE INSTITUTIONS  ICF/INTELLECTUAL DISABILITIES	\$27,976.32 \$0.00	94 *	\$297.62 \$0.00	3,238	34.5 0.0	\$8.64 \$0.00
MENTAL HOSPITAL	\$0.00	0	\$0.00	0	0.0	\$0.00
PSYCH CARE UNDER AGE 22	\$0.00	0	\$0.00	0	0.0	\$0.00
PSYCH REHAB-PUBLIC	\$0.00	0	\$0.00	0	0.0	\$0.00
CSTAR - PUBLIC	\$0.00	0	\$0.00	0	0.0	\$0.00
TARGETED CASE MANAGEMENT FSD CASE MANAGEMENT	\$27,976.32 \$0.00	94	\$297.62 \$0.00	3,238	34.5 0.0	\$8.64 \$0.00
EPSDT SERVICES			\$4,499.61			
EPSDT SCREENINGS	\$935,919.42 \$8,652.46	208 *	\$4,499.61	115,681 774	556.2 77.4	\$8.09 \$11.18
EPSDT REFERRAL SERVICES	\$927,266.96	206	\$4,501.30	114,907	557.8	\$8.07
EPSDT TARGETED CASE MGMT	\$0.00	0	\$0.00	0	0.0	\$0.00
MANAGED CARE PREMIUMS	\$0.00	0 *	\$0.00			
TOTAL	\$1,506,149.40	338 *	\$4,456.06			
	, .,,		, .,			

<sup>\*</sup> Unduplicated total.

<sup>\*\*</sup> Reci**64**nts are not added to the total.

**ELIGIBILITY CATEGORY: MO HEALTHNET FOR KIDS (SCHIP)** NUMBER OF ELIGIBLES ENROLLED ON 09/30/22: 28,866

			COST PER	UNITS OF	UNITS PER	COST PER
	EXPENDITURES	RECIPIENTS	RECIPIENT	SERVICE	RECIPIENT	SERVICE
NURSING FACILITIES	\$0.00	0 *	\$0.00	0	0.0	\$0.00
HOSPITALS	-\$1,981,757.79	310 *	-\$6,392.77	915	3.0	-\$2,165.86
INPATIENT	\$102,691.74	5	\$20,538.35	47	9.4	\$2,184.93
OUTPATIENT	-\$2,084,449.53	307	-\$6,789.74	868	2.8	-\$2,401.44
DENITAL CERVICES	Ć4 070 04	44 *	<b>†</b> 00.00	46	1.3	622.44
DENTAL SERVICES	\$1,078.04	11 *	\$98.00	46	4.2	\$23.44
PHARMACY	\$2,084,757.28	5,498 *	\$379.18	10,366	1.9	\$201.11
		·	·	·		•
PART D - COPAYS	\$0.00	0 *	\$0.00	0	0.0	\$0.00
PHYSICIAN RELATED	\$40,473.90	581 *	\$69.66	960	1.6	\$42.16
PHYSICIAN	\$40.00	1	\$40.00	1	1.0	\$40.00
CLINIC	\$8,518.28	88	\$96.80	450	5.1	\$18.93
FAMILY PLANNING	\$29,220.68	465	\$62.84	444	1.0	\$65.81
X-RAY AND LAB	\$297.69	8	\$37.21	21	2.6	\$14.18
NURSE PRACTITIONER	\$0.00	0	\$0.00	0	0.0	\$0.00
PODIATRY	\$108.00	1	\$108.00	1	1.0	\$108.00
CRNA SERVICES	\$0.00	0	\$0.00	0	0.0	\$0.00
RURAL HEALTH CLINICS	\$579.00	4	\$144.75	5	1.3	\$115.80
CASE MANAGEMENT FED QUALIFIED HEALTH CARE	\$0.00	0	\$0.00	0	0.0	\$0.00
PSYCHOLOGIST SERVICES	\$1,710.25 \$0.00	20 0	\$85.51 \$0.00	38	1.9 0.0	\$45.01 \$0.00
F31CHOLOGI31 3ERVICE3	\$0.00	U	\$0.00	U	0.0	\$0.00
IN-HOME SERVICES	\$0.00	0 *	\$0.00	0	0.0	\$0.00
HOME HEALTH SERVICES	\$0.00	0	\$0.00	0	0.0	\$0.00
ADULT DAY HEALTH CARE	\$0.00	0	\$0.00	0	0.0	\$0.00
AGED AND DISABLED WAIVER	\$0.00	0	\$0.00	0	0.0	\$0.00
PERSONAL CARE	\$0.00	0	\$0.00	0	0.0	\$0.00
AIDS WAIVER	\$0.00	0	\$0.00	0	0.0	\$0.00
PHYSICAL DISABLED WAIVER	\$0.00	0	\$0.00	0	0.0	\$0.00
INDEPENDENT LIVING WAIVER	\$0.00	0	\$0.00	0	0.0	\$0.00
FAMILY CARE GIVING WAIVER	\$0.00	0	\$0.00	0	0.0	\$0.00
BRAIN INJURY WAIVER	\$0.00	0	\$0.00	0	0.0	\$0.00
REHAB AND SPECIALTY SERVICES	\$12,816.90	432 *	\$29.67	759	1.0	\$16.89
AUDIOLOGY SERVICES	\$12,816.90	0	\$0.00	759	1.8 0.0	\$0.00
OPTOMETRIC SERVICES	\$68.00	1	\$68.00	3	3.0	\$22.67
DURABLE MEDICAL EQUIPMENT	\$10,194.39	4	\$2,548.60	170	42.5	\$59.97
AMBULANCE SERVICES	\$2,524.17	2	\$1,262.09	115	57.5	\$21.95
REHABILITATION CENTER	\$0.00	0	\$0.00	0	0.0	\$0.00
HOSPICE	\$0.00	0	\$0.00	0	0.0	\$0.00
NON-EMERGENCY TRANS	\$30.34	425	\$0.07	471	1.1	\$0.06
NON-PARTICIPATING PROV	\$0.00	0	\$0.00	0	0.0	\$0.00
COMPREHENSIVE DAY REHAB	\$0.00	0	\$0.00	0	0.0	\$0.00
DISEASE MANAGEMENT	\$0.00	0	\$0.00	0	0.0	\$0.00
BUY-IN PREMIUMS	\$0.00	0 **	\$0.00			
PART-A	\$0.00	0	\$0.00			
PART-B	\$0.00	0	\$0.00			
	,		,			
MENTAL HEALTH SERVICES	\$327,350.58	491 *	\$666.70	15,179	30.9	\$21.57
PRIVATE HOME ICF/ID	\$0.00	0	\$0.00	0	0.0	\$0.00
ID/DD WAIVER	\$10,311.88	11	\$937.44	2,176	197.8	\$4.74
PSYCH REHAB-PRIVATE	\$2,001.12	9	\$222.35	66	7.3	\$30.32
CSTAR - PRIVATE	\$2,427.88	4	\$606.97	123	30.8	\$19.74
TARGETED CASE MANAGEMENT COMMUNITY SUPPORT WAIVER	\$52,247.55 \$30,683.87	175 11	\$298.56 \$2,789.44	6,042 5,881	34.5 534.6	\$8.65 \$5.22
CERT COMM BEHAV HLTH CLINC	\$229,678.28	309	\$743.30	891	2.9	\$257.78
PRIVATE PSYCH CARE UNDER AGE 22	\$0.00	0	\$0.00	0	0.0	\$0.00
	ψοίου		<b>\$0.00</b>	, and the second	0.0	<b>\$0.00</b>
STATE INSTITUTIONS	\$8,190.72	60 *	\$136.51	948	15.8	\$8.64
ICF/INTELLECTUAL DISABILITIES	\$0.00	0	\$0.00	0	0.0	\$0.00
MENTAL HOSPITAL	\$0.00	0	\$0.00	0	0.0	\$0.00
PSYCH CARE UNDER AGE 22	\$0.00	0	\$0.00	0	0.0	\$0.00
PSYCH REHAB-PUBLIC	\$0.00	0	\$0.00	0	0.0	\$0.00
CSTAR - PUBLIC	\$0.00	0	\$0.00	0	0.0	\$0.00
TARGETED CASE MANAGEMENT FSD CASE MANAGEMENT	\$8,190.72 \$0.00	60 0	\$136.51 \$0.00	948	15.8 0.0	\$8.64 \$0.00
. 35 Cross IVII IV (GENTEN)	ŞU.UU	U	ŞU.UU	J	0.0	50.00
EPSDT SERVICES	\$164,282.72	270 *	\$608.45	17,337	64.2	\$9.48
EPSDT SCREENINGS	\$69,073.78	40	\$1,726.84	5,723	143.1	\$12.07
EPSDT REFERRAL SERVICES	\$95,208.94	238	\$400.04	11,614	48.8	\$8.20
EPSDT TARGETED CASE MGMT	\$0.00	0	\$0.00	0	0.0	\$0.00
	4= 00	g	A			
MANAGED CARE PREMIUMS	\$7,230,825.27	28,254 *	\$255.92			
TOTAL	\$7,000,017,63	28,388 *	\$277.00			
IUIAL	\$7,888,017.62	28,388 °	\$277.86			

<sup>\*</sup> Unduplicated total. \*\* Reci**រាភិទី ភិទី D/MHD Monthly Management Report** 

ELIGIBILITY CATEGORY: TICKET TO WORK - PREMIUM NUMBER OF ELIGIBLES ENROLLED ON 09/30/22: 1,725

	EXPENDITURES	RECIPIENTS	COST PER RECIPIENT	UNITS OF SERVICE	UNITS PER RECIPIENT	COST PER SERVICE
NURSING FACILITIES	\$0.00	0 *	\$0.00	0	0.0	\$0.00
HOSPITALS	-\$93,994.82	406 *	-\$231.51	3.729	9.2	-\$25.21
INPATIENT	\$54,665.11	11	\$4,969.56	43	3.9	\$1,271.28
OUTPATIENT	-\$148,659.93	404	-\$367.97	3,686	9.1	-\$40.33
DENTAL SERVICES	\$4,274.88	22 *	\$194.31	71	3.2	\$60.21
PHARMACY	\$514,489.76	479 *	\$1,074.09	14,431	30.1	\$35.65
PART D - COPAYS	\$1,521.89	279 *	\$5.45	1,624	5.8	\$0.94
PHYSICIAN RELATED	\$174.571.78	718 *	\$243.14	6,288	8.8	\$27.76
PHYSICIAN	\$1,069.23	9	\$118.80	19	2.1	\$56.28
CLINIC	\$126,118.92	572	\$220.49	5,479	9.6	\$23.02
FAMILY PLANNING	\$535.55	9	\$59.51	13	1.4	\$41.20
X-RAY AND LAB	\$6,205.94	75	\$82.75	325	4.3 2.0	\$19.10
NURSE PRACTITIONER PODIATRY	\$155.72 \$952.89	2 28	\$77.86 \$34.03	39	1.4	\$38.93 \$24.43
CRNA SERVICES	\$0.00	0	\$0.00	0	0.0	\$0.00
RURAL HEALTH CLINICS	\$12,129.62	110	\$110.27	133	1.2	\$91.20
CASE MANAGEMENT	\$0.00	0	\$0.00	0	0.0	\$0.00
FED QUALIFIED HEALTH CARE	\$24,033.62	70	\$343.34	176	2.5	\$136.55
PSYCHOLOGIST SERVICES	\$3,370.29	32	\$105.32	100	3.1	\$33.70
IN-HOME SERVICES	\$185,702.90	115 *	\$1,614.81	34,397	299.1	\$5.40
HOME HEALTH SERVICES	\$2,301.36	2	\$1,150.68	96	48.0	\$23.97
ADULT DAY HEALTH CARE	\$2,955.33	2	\$1,477.67	711	355.5	\$4.16
AGED AND DISABLED WAIVER PERSONAL CARE	\$1,689.64 \$167,565.23	1 100	\$1,689.64	204	204.0	\$8.28
AIDS WAIVER	\$167,565.23	109	\$1,537.30 \$0.00	30,836	282.9 0.0	\$5.43 \$0.00
PHYSICAL DISABLED WAIVER	\$0.00	0	\$0.00	0	0.0	\$0.00
INDEPENDENT LIVING WAIVER	\$11,191.34	10	\$1,119.13	2,550	255.0	\$4.39
FAMILY CARE GIVING WAIVER	\$0.00	0	\$0.00	0	0.0	\$0.00
BRAIN INJURY WAIVER	\$0.00	0	\$0.00	0	0.0	\$0.00
REHAB AND SPECIALTY SERVICES	\$104,341.19	2,365 *	\$44.12	12,612	5.3	\$8.27
AUDIOLOGY SERVICES	\$0.00	0	\$0.00	0	0.0	\$0.00
OPTOMETRIC SERVICES	\$1,681.37	24	\$70.06	73	3.0	\$23.03
DURABLE MEDICAL EQUIPMENT	\$40,460.15	106	\$381.70	6,766	63.8	\$5.98
AMBULANCE SERVICES REHABILITATION CENTER	\$12,838.67 \$0.00	32	\$401.21 \$0.00	633	19.8 0.0	\$20.28 \$0.00
HOSPICE	\$7,274.67	2	\$3,637.34	46	23.0	\$158.15
NON-EMERGENCY TRANS	\$42,061.33	2,362	\$17.81	5,093	2.2	\$8.26
NON-PARTICIPATING PROV	\$0.00	0	\$0.00	0	0.0	\$0.00
COMPREHENSIVE DAY REHAB DISEASE MANAGEMENT	\$0.00 \$25.00	0 1	\$0.00 \$25.00	0	0.0 1.0	\$0.00 \$25.00
BUY-IN PREMIUMS	\$0.00	0 **	\$0.00			
PART-A	\$0.00	0	\$0.00			
PART-B	\$0.00	0	\$0.00			
MENTAL HEALTH SERVICES	\$1,950,899.64	541 *	\$3,606.10	62,536	115.6	\$31.20
PRIVATE HOME ICF/ID ID/DD WAIVER	\$0.00 \$1,564,863.59	200	\$0.00 \$7,824.32	0 34,288	0.0 171.4	\$0.00 \$45.64
PSYCH REHAB-PRIVATE	\$17,009.66	14	\$1,214.98	337	24.1	\$50.47
CSTAR - PRIVATE	\$132.19	1	\$132.19	4	4.0	\$33.05
TARGETED CASE MANAGEMENT	\$95,558.40	307	\$311.27	11,060	36.0	\$8.64
COMMUNITY SUPPORT WAIVER	\$122,772.53	60	\$2,046.21	16,277	271.3	\$7.54
CERT COMM BEHAV HLTH CLINC PRIVATE PSYCH CARE UNDER AGE 22	\$150,563.27 \$0.00	180	\$836.46 \$0.00	570 0	3.2 0.0	\$264.15 \$0.00
STATE INSTITUTIONS				2.014		
ICF/INTELLECTUAL DISABILITIES	\$17,400.96 \$0.00	55 *	\$316.38 \$0.00	2,014	36.6 0.0	\$8.64 \$0.00
MENTAL HOSPITAL	\$0.00	0	\$0.00	0	0.0	\$0.00
PSYCH CARE UNDER AGE 22	\$0.00	0	\$0.00	0	0.0	\$0.00
PSYCH REHAB-PUBLIC	\$0.00	0	\$0.00	0	0.0	\$0.00
CSTAR - PUBLIC	\$0.00	0	\$0.00	0	0.0	\$0.00
TARGETED CASE MANAGEMENT FSD CASE MANAGEMENT	\$17,400.96 \$0.00	55 0	\$316.38 \$0.00	2,014 0	36.6 0.0	\$8.64 \$0.00
EPSDT SERVICES	\$1,445.89	4 *	\$361.47	113	28.3	\$12.80
EPSDT SCREENINGS	\$1,445.89	0	\$361.47	0	0.0	\$12.80
EPSDT REFERRAL SERVICES	\$1,445.89	4	\$361.47	113	28.3	\$12.80
EPSDT TARGETED CASE MGMT	\$0.00	0	\$0.00	0	0.0	\$0.00
MANAGED CARE PREMIUMS	\$0.00	0 *	\$0.00			
TOTAL	\$2,860,654.07	2,409 *	\$1,187.49			

<sup>\*</sup> Unduplicated total.

<sup>\*\*</sup> Reci**66**nts are not added to the total.

ELIGIBILITY CATEGORY: TICKET TO WORK - NON-PREMIUM NUMBER OF ELIGIBLES ENROLLED ON 09/30/22: 379

	EXPENDITURES	RECIPIENTS	COST PER RECIPIENT	UNITS OF SERVICE	UNITS PER RECIPIENT	COST PER SERVICE
NURSING FACILITIES	\$194.05	1 *	\$194.05	12	12.0	\$16.17
HOSPITALS	\$102,602.30	98 *	\$1,046.96	901	9.2	\$113.88
INPATIENT	\$40,938.02	4	\$10,234.51	20	5.0	\$2,046.90
OUTPATIENT	\$61,664.28	97	\$635.71	881	9.1	\$69.99
DENTAL SERVICES	\$206.04	4 *	\$51.51	6	1.5	\$34.34
PHARMACY	\$80,690.66	125 *	\$645.53	945	7.6	\$85.39
PART D - COPAYS	\$118.13	50 *	\$2.36	276	5.5	\$0.43
PHYSICIAN RELATED	\$50,330.66	158 *	\$318.55	1,720	10.9	\$29.26
PHYSICIAN	\$15.30	1	\$15.30	1	1.0	\$15.30
CLINIC	\$29,774.41	121	\$246.07	1,471	12.2	\$20.24
FAMILY PLANNING X-RAY AND LAB	\$194.32	1 15	\$194.32 \$637.86	1 125	1.0 8.3	\$194.32 \$76.54
NURSE PRACTITIONER	\$9,567.96 \$0.00	0	\$637.86	0	0.0	\$76.54
PODIATRY	\$244.45	11	\$22.22	16	1.5	\$15.28
CRNA SERVICES	\$0.00	0	\$0.00	0	0.0	\$0.00
RURAL HEALTH CLINICS	\$4,433.33	30	\$147.78	55	1.8	\$80.61
CASE MANAGEMENT	\$0.00	0	\$0.00	0	0.0	\$0.00
FED QUALIFIED HEALTH CARE	\$5,796.54	19	\$305.08	43	2.3	\$134.80
PSYCHOLOGIST SERVICES	\$304.35	5	\$60.87	8	1.6	\$38.04
IN-HOME SERVICES	\$42,909.99	30 *	\$1,430.33	7,733	257.8	\$5.55
HOME HEALTH SERVICES	\$0.00	0	\$0.00	0	0.0	\$0.00
ADULT DAY HEALTH CARE	\$786.24	1	\$786.24	252	252.0	\$3.12
AGED AND DISABLED WAIVER PERSONAL CARE	\$679.07	1	\$679.07	89	89.0	\$7.63
AIDS WAIVER	\$41,444.68 \$0.00	28	\$1,480.17 \$0.00	7,392 0	264.0 0.0	\$5.61 \$0.00
PHYSICAL DISABLED WAIVER	\$0.00	0	\$0.00	0	0.0	\$0.00
INDEPENDENT LIVING WAIVER	\$0.00	0	\$0.00	0	0.0	\$0.00
FAMILY CARE GIVING WAIVER	\$0.00	0	\$0.00	0	0.0	\$0.00
BRAIN INJURY WAIVER	\$0.00	0	\$0.00	0	0.0	\$0.00
REHAB AND SPECIALTY SERVICES	\$7,272.59	40 *	\$181.81	3,748	93.7	\$1.94
AUDIOLOGY SERVICES	\$0.00	0	\$0.00	0	0.0	\$0.00
OPTOMETRIC SERVICES	\$441.28	8	\$55.16	16	2.0	\$27.58
DURABLE MEDICAL EQUIPMENT	\$5,583.46	30	\$186.12	3,672	122.4	\$1.52
AMBULANCE SERVICES REHABILITATION CENTER	\$1,218.66 \$0.00	5	\$243.73 \$0.00	58 0	11.6 0.0	\$21.01 \$0.00
HOSPICE	\$0.00	0	\$0.00	0	0.0	\$0.00
NON-EMERGENCY TRANS	\$0.00	0	\$0.00	0	0.0	\$0.00
NON-PARTICIPATING PROV	\$0.00	0	\$0.00	0	0.0	\$0.00
COMPREHENSIVE DAY REHAB DISEASE MANAGEMENT	\$0.00 \$29.19	0 2	\$0.00 \$14.60	0	0.0	\$0.00 \$14.60
			·	-	1.0	Ş1 <del>4</del> .00
BUY-IN PREMIUMS PART-A	\$0.00 \$0.00	0 **	\$0.00 \$0.00			
PART-B	\$0.00	0	\$0.00			
MENTAL HEALTH SERVICES	\$833,441.34	158 *	\$5,274.95	33,293	210.7	\$25.03
PRIVATE HOME ICF/ID ID/DD WAIVER	\$0.00 \$720,271.61	0	\$0.00 \$8,184.90	23,690	0.0 269.2	\$0.00 \$30.40
PSYCH REHAB-PRIVATE	\$2,789.57	88	\$697.39	106	26.5	\$26.32
CSTAR - PRIVATE	\$90.90	2	\$45.45	5	2.5	\$18.18
TARGETED CASE MANAGEMENT	\$38,188.80	104	\$367.20	4,420	42.5	\$8.64
COMMUNITY SUPPORT WAIVER	\$29,199.59	14	\$2,085.69	4,914	351.0	\$5.94
CERT COMM BEHAV HLTH CLINC	\$42,900.87	31	\$1,383.90	158	5.1	\$271.52
PRIVATE PSYCH CARE UNDER AGE 22	\$0.00	0	\$0.00	0	0.0	\$0.00
STATE INSTITUTIONS	\$6,004.80	20 *	\$300.24	695	34.8	\$8.64
ICF/INTELLECTUAL DISABILITIES	\$0.00	0	\$0.00	0	0.0	\$0.00
MENTAL HOSPITAL PSYCH CARE UNDER AGE 22	\$0.00	0	\$0.00	0	0.0	\$0.00
PSYCH CARE UNDER AGE 22 PSYCH REHAB-PUBLIC	\$0.00 \$0.00	0	\$0.00 \$0.00	0	0.0	\$0.00 \$0.00
CSTAR - PUBLIC	\$0.00	0	\$0.00	0	0.0	\$0.00
TARGETED CASE MANAGEMENT	\$6,004.80	20	\$300.24	695	34.8	\$8.64
FSD CASE MANAGEMENT	\$0.00	0	\$0.00	0	0.0	\$0.00
EPSDT SERVICES	\$0.00	0 *	\$0.00	0	0.0	\$0.00
EPSDT SCREENINGS	\$0.00	0	\$0.00	0	0.0	\$0.00
EPSDT REFERRAL SERVICES EPSDT TARGETED CASE MGMT	\$0.00 \$0.00	0	\$0.00 \$0.00	0	0.0	\$0.00 \$0.00
MANAGED CARE PREMIUMS	\$0.00	0 *	\$0.00			
			·			
TOTAL	\$1,123,770.56	305 *	\$3,684.49			

<sup>\*</sup> Unduplicated total. \*\* Reci**រាភិទី ភិទី D/MHD Monthly Management Report** 

ELIGIBILITY CATEGORY: WOMEN WITH BREAST OR CERVICAL CANCER (BCCT) NUMBER OF ELIGIBLES ENROLLED ON 09/30/22: 2,257

	EXPENDITURES	RECIPIENTS	COST PER RECIPIENT	UNITS OF SERVICE	UNITS PER RECIPIENT	COST PER SERVICE
NURSING FACILITIES	\$0.00	0 *	\$0.00	0	0.0	\$0.00
	4000 400 40		41.071.05	2.22		****
HOSPITALS INPATIENT	\$830,132.42 \$90,849.43	653 *	\$1,271.26 \$7,570.79	8,207 42	12.6 3.5	\$101.15 \$2,163.08
OUTPATIENT	\$739,282.99	650	\$1,137.36	8,165	12.6	\$90.54
DENTAL SERVICES	\$1,420.79	13 *	\$109.29	39	3.0	\$36.43
			·			
PHARMACY	\$1,002,939.35	1,008 *	\$994.98	5,001	5.0	\$200.55
PART D - COPAYS	\$227.38	81 *	\$2.81	595	7.4	\$0.38
PHYSICIAN RELATED	\$245,598.60	947 *	\$259.34	7,659	8.1	\$32.07
PHYSICIAN	\$286.05	6	\$47.68	9	1.5	\$31.78
CLINIC FAMILY PLANNING	\$165,198.17 \$2,325.13	777 6	\$212.61 \$387.52	6,477	8.3 1.8	\$25.51 \$211.38
X-RAY AND LAB	\$24,328.97	177	\$137.45	11 655	3.7	\$37.14
NURSE PRACTITIONER	\$58.57	1	\$58.57	1	1.0	\$58.57
PODIATRY	\$935.38	12	\$77.95	21	1.8	\$44.54
CRNA SERVICES	\$0.00	0	\$0.00	0	0.0	\$0.00
RURAL HEALTH CLINICS	\$18,322.56	109	\$168.10	142	1.3	\$129.03
CASE MANAGEMENT	\$0.00	0	\$0.00	0	0.0	\$0.00
FED QUALIFIED HEALTH CARE	\$33,327.73	124	\$268.77	326	2.6	\$102.23
PSYCHOLOGIST SERVICES	\$816.04	8	\$102.01	17	2.1	\$48.00
IN-HOME SERVICES	\$242,538.12	154 *	\$1,574.92	47,238	306.7	\$5.13
HOME HEALTH SERVICES	\$1,403.47	5	\$280.69	66	13.2	\$21.26
ADULT DAY HEALTH CARE	\$4,272.80	1	\$4,272.80	560	560.0	\$7.63
AGED AND DISABLED WAIVER PERSONAL CARE	\$4,818.39 \$231,503.46	8 147	\$602.30 \$1,574.85	649 45,838	81.1 311.8	\$7.42 \$5.05
AIDS WAIVER	\$231,503.46	0	\$1,574.85	45,838	0.0	\$0.00
PHYSICAL DISABLED WAIVER	\$0.00	0	\$0.00	0	0.0	\$0.00
INDEPENDENT LIVING WAIVER	\$540.00	1	\$540.00	125	125.0	\$4.32
FAMILY CARE GIVING WAIVER	\$0.00	0	\$0.00	0	0.0	\$0.00
BRAIN INJURY WAIVER	\$0.00	0	\$0.00	0	0.0	\$0.00
REHAB AND SPECIALTY SERVICES	\$36,187.15	2,272 *	\$15.93	6,333	2.8	\$5.71
AUDIOLOGY SERVICES	\$0.00	0	\$0.00	0	0.0	\$0.00
OPTOMETRIC SERVICES	\$1,388.30	23	\$60.36	55	2.4	\$25.24
DURABLE MEDICAL EQUIPMENT	\$12,063.84	70	\$172.34	1,342	19.2	\$8.99
AMBULANCE SERVICES	\$8,675.18	18	\$481.95	224	12.4	\$38.73
REHABILITATION CENTER	\$0.00	0	\$0.00	0	0.0	\$0.00
HOSPICE	\$12,068.29	2 267	\$3,017.07	76	19.0	\$158.79
NON-EMERGENCY TRANS NON-PARTICIPATING PROV	\$1,783.81 \$0.00	2,267 0	\$0.79 \$0.00	4,625 0	2.0 0.0	\$0.39 \$0.00
COMPREHENSIVE DAY REHAB	\$0.00	0	\$0.00	0	0.0	\$0.00
DISEASE MANAGEMENT	\$207.73	4	\$51.93	11	2.8	\$18.88
BUY-IN PREMIUMS	\$0.00	0 **	\$0.00			
PART-A	\$0.00	0	\$0.00			
PART-B	\$0.00	0	\$0.00			
MENTAL HEALTH SERVICES	\$30,866.89	50 *	\$617.34	385	7.7	\$80.17
PRIVATE HOME ICF/ID	\$0.00	0	\$0.00	0	0.0	\$0.00
ID/DD WAIVER	\$0.00	0	\$0.00	0	0.0	\$0.00
PSYCH REHAB-PRIVATE	\$242.56	1	\$242.56	8	8.0	\$30.32
CSTAR - PRIVATE	\$3,390.44	4	\$847.61	271	67.8	\$12.51
TARGETED CASE MANAGEMENT	\$0.00	0	\$0.00	0	0.0	\$0.00
COMMUNITY SUPPORT WAIVER CERT COMM BEHAV HLTH CLINC	\$0.00 \$27,233.89	0	\$0.00	0	0.0	\$0.00
PRIVATE PSYCH CARE UNDER AGE 22	\$0.00	45 0	\$605.20 \$0.00	106 0	2.4 0.0	\$256.92 \$0.00
STATE INSTITUTIONS	ć0.00	0 *	\$0.00	0	0.0	\$0.00
ICF/INTELLECTUAL DISABILITIES	\$0.00 \$0.00	0 *	\$0.00	0	0.0	\$0.00
MENTAL HOSPITAL	\$0.00	0	\$0.00	0	0.0	\$0.00
PSYCH CARE UNDER AGE 22	\$0.00	0	\$0.00	0	0.0	\$0.00
PSYCH REHAB-PUBLIC	\$0.00	0	\$0.00	0	0.0	\$0.00
CSTAR - PUBLIC	\$0.00	0	\$0.00	0	0.0	\$0.00
TARGETED CASE MANAGEMENT FSD CASE MANAGEMENT	\$0.00 \$0.00	0	\$0.00 \$0.00	0	0.0	\$0.00 \$0.00
EPSDT SCREENINGS	\$1,601.39 \$0.00	7 *	\$228.77 \$0.00	331	47.3 0.0	\$4.84 \$0.00
EPSDT SCREENINGS  EPSDT REFERRAL SERVICES	\$1,601.39	7	\$228.77	331	47.3	\$4.84
EPSDT TARGETED CASE MGMT	\$0.00	0	\$0.00	0	0.0	\$0.00
MANAGED CARE PREMIUMS	\$0.00	0 *	\$0.00			
	·					
TOTAL	\$2,391,512.09	2,307 *	\$1,036.63			

<sup>\*</sup> Unduplicated total.

<sup>\*\*</sup> Reci**68**nts are not added to the total.

#### **ELIGIBILITY CATEGORY: PRESUMPTIVE ELIGIBILITY FOR KIDS** NUMBER OF ELIGIBLES ENROLLED ON 09/30/22: 593

	EXPENDITURES	RECIPIENTS	COST PER RECIPIENT	UNITS OF SERVICE	UNITS PER RECIPIENT	COST PER SERVICE
NURSING FACILITIES	\$0.00	0 *	\$0.00	0	0.0	\$0.00
HOSPITALS	Ć404.0E0.40	F1 *	Ć0 F07 03	470	0.4	ć4 042 22
INPATIENT	\$484,858.10 \$458,007.25	51 * 14	\$9,507.02 \$32,714.80	479 192	9.4 13.7	\$1,012.23 \$2,385.45
OUTPATIENT	\$26,850.85	41	\$654.90	287	7.0	\$93.56
	44.000.00	2 4	4=0.4.00			4
DENTAL SERVICES	\$1,009.63	2 *	\$504.82	15	7.5	\$67.31
PHARMACY	\$8,587.46	67 *	\$128.17	161	2.4	\$53.34
PART D - COPAYS	\$0.00	0 *	\$0.00	0	0.0	\$0.00
DUNCICIAN DELATED	\$457.405.40	120 *	44 200 25	2.245	25.7	450.07
PHYSICIAN RELATED PHYSICIAN	\$167,486.43 \$0.01	130 *	\$1,288.36 \$0.01	3,345	25.7 1.0	\$50.07 \$0.01
CLINIC	\$44,655.28	45	\$992.34	1,544	34.3	\$28.92
FAMILY PLANNING	\$194.30	4	\$48.58	4	1.0	\$48.58
X-RAY AND LAB	\$1,027.10	16	\$64.19	55	3.4	\$18.67
NURSE PRACTITIONER	\$0.00	0	\$0.00	0	0.0	\$0.00
PODIATRY CRNA SERVICES	\$0.00 \$0.00	0	\$0.00 \$0.00	0	0.0	\$0.00 \$0.00
RURAL HEALTH CLINICS	\$217.02	5	\$43.40	0	0.0	\$0.00
CASE MANAGEMENT	\$0.00	0	\$0.00	0	0.0	\$0.00
FED QUALIFIED HEALTH CARE	\$121,166.94	66	\$1,835.86	1,735	26.3	\$69.84
PSYCHOLOGIST SERVICES	\$225.78	3	\$75.26	6	2.0	\$37.63
IN-HOME SERVICES	\$0.00	0 *	\$0.00	0	0.0	\$0.00
HOME HEALTH SERVICES	\$0.00	0	\$0.00	0	0.0	\$0.00
ADULT DAY HEALTH CARE	\$0.00	0	\$0.00	0	0.0	\$0.00
AGED AND DISABLED WAIVER	\$0.00	0	\$0.00	0	0.0	\$0.00
PERSONAL CARE	\$0.00	0	\$0.00	0	0.0	\$0.00
AIDS WAIVER	\$0.00	0	\$0.00	0	0.0	\$0.00
PHYSICAL DISABLED WAIVER INDEPENDENT LIVING WAIVER	\$0.00 \$0.00	0	\$0.00 \$0.00	0	0.0	\$0.00 \$0.00
FAMILY CARE GIVING WAIVER	\$0.00	0	\$0.00	0	0.0	\$0.00
BRAIN INJURY WAIVER	\$0.00	0	\$0.00	0	0.0	\$0.00
REHAB AND SPECIALTY SERVICES	\$7,580.34	563 *	\$13.46	1,667	3.0	\$4.55
AUDIOLOGY SERVICES	\$0.00	0	\$0.00	0	0.0	\$0.00
OPTOMETRIC SERVICES	\$184.69	2	\$92.35	8	4.0	\$23.09
DURABLE MEDICAL EQUIPMENT	\$0.00	0	\$0.00	0	0.0	\$0.00
AMBULANCE SERVICES	\$7,046.99	4	\$1,761.75	199	49.8	\$35.41
REHABILITATION CENTER	\$0.00	0	\$0.00 \$0.00	0	0.0	\$0.00
HOSPICE NON-EMERGENCY TRANS	\$0.00 \$348.66	0 563	\$0.62	1,460	0.0 2.6	\$0.00 \$0.24
NON-PARTICIPATING PROV	\$0.00	0	\$0.00	0	0.0	\$0.00
COMPREHENSIVE DAY REHAB	\$0.00	0	\$0.00	0	0.0	\$0.00
DISEASE MANAGEMENT	\$0.00	0	\$0.00	0	0.0	\$0.00
BUY-IN PREMIUMS	\$0.00	0 **	\$0.00			
PART-A	\$0.00	0	\$0.00			
PART-B	\$0.00	0	\$0.00			
MENTAL HEALTH SERVICES	\$6,577.64	12 *	\$548.14	208	17.3	\$31.62
PRIVATE HOME ICF/ID	\$0.00	0	\$0.00	0	0.0	\$0.00
ID/DD WAIVER	\$0.00	0	\$0.00	0	0.0	\$0.00
PSYCH REHAB-PRIVATE	\$0.00	0	\$0.00 \$11.17	0	0.0	\$0.00
CSTAR - PRIVATE TARGETED CASE MANAGEMENT	\$11.17 \$1,624.32	1 2	\$812.16	188	1.0 94.0	\$11.17 \$8.64
COMMUNITY SUPPORT WAIVER	\$0.00	0	\$0.00	0	0.0	\$0.00
CERT COMM BEHAV HLTH CLINC	\$4,942.15	9	\$549.13	19	2.1	\$260.11
PRIVATE PSYCH CARE UNDER AGE 22	\$0.00	0	\$0.00	0	0.0	\$0.00
STATE INSTITUTIONS	\$0.00	0 *	\$0.00	0	0.0	\$0.00
ICF/INTELLECTUAL DISABILITIES	\$0.00	0	\$0.00	0	0.0	\$0.00
MENTAL HOSPITAL	\$0.00	0	\$0.00	0	0.0	\$0.00
PSYCH CARE UNDER AGE 22	\$0.00	0	\$0.00	0	0.0	\$0.00
PSYCH REHAB-PUBLIC	\$0.00	0	\$0.00	0	0.0	\$0.00
CSTAR - PUBLIC TARGETED CASE MANAGEMENT	\$0.00 \$0.00	0	\$0.00 \$0.00	0	0.0	\$0.00 \$0.00
FSD CASE MANAGEMENT	\$0.00	0	\$0.00	0	0.0	\$0.00
EDONT SERVICES	624 254 20	110 *	6102.20	220	3.0	ĆC4 FO
EPSDT SERVICES  EPSDT SCREENINGS	\$21,251.28 \$8,134.44	116 * 37	\$183.20 \$219.85	329 29	2.8 0.8	\$64.59 \$280.50
EPSDT REFERRAL SERVICES	\$13,116.84	92	\$142.57	300	3.3	\$43.72
EPSDT TARGETED CASE MGMT	\$0.00	0	\$0.00	0	0.0	\$0.00
MANAGED CARE PREMIUMS	\$0.00	0 *	\$0.00			
TOTAL	\$697,350.88	636 *	\$1,096.46			
IVIAL	88.0cc,160¢	030 *	\$1,096.46			

<sup>\*</sup> Unduplicated total. \*\* Reci**រាភិទី ភិទី D/MHD Monthly Management Report** 

ELIGIBILITY CATEGORY: INDEPENDENT FOSTER CARE CHILDREN AGE 18-26 NUMBER OF ELIGIBLES ENROLLED ON 09/30/22: 2,852

	EVDENDITUDES	DECIDIENTS	COST PER	UNITS OF	UNITS PER	COST PER
NURSING FACILITIES	\$0.00	RECIPIENTS  0 *	\$0.00	SERVICE 0	RECIPIENT 0.0	\$0.00
NURSING FACILITIES	\$0.00	0 *	\$0.00	U	0.0	\$0.00
HOSPITALS	\$229,769.45	237 *	\$969.49	1,280	5.4	\$179.51
INPATIENT	\$142,047.26	17	\$8,355.72	86	5.1	\$1,651.71
OUTPATIENT	\$87,722.19	230	\$381.40	1,194	5.2	\$73.47
DENTAL SERVICES	\$1,639.46	10 *	\$163.95	32	3.2	\$51.23
			·			
PHARMACY	\$376,323.60	557 *	\$675.63	1,781	3.2	\$211.30
PART D - COPAYS	\$30.11	19 *	\$1.58	80	4.2	\$0.38
PHYSICIAN RELATED	\$78,425.52	359 *	\$218.46	2,897	8.1	\$27.07
PHYSICIAN CLINIC	\$235.19 \$40,074.52	2 236	\$117.60 \$169.81	2,458	2.0 10.4	\$58.80 \$16.30
FAMILY PLANNING	\$6,080.50	55	\$110.55	58	1.0	\$10.84
X-RAY AND LAB	\$4,697.31	52	\$90.33	164	3.2	\$28.64
NURSE PRACTITIONER	\$0.00	0	\$0.00	0	0.0	\$0.00
PODIATRY	\$98.89	2	\$49.45	2	1.0	\$49.45
CRNA SERVICES	\$0.00	0	\$0.00	0	0.0	\$0.00
RURAL HEALTH CLINICS	\$8,502.50	46	\$184.84	62	1.3	\$137.14
CASE MANAGEMENT	\$0.00	0	\$0.00	0	0.0	\$0.00
FED QUALIFIED HEALTH CARE	\$16,523.37	43	\$384.26	106	2.5	\$155.88
PSYCHOLOGIST SERVICES	\$2,213.24	18	\$122.96	43	2.4	\$51.47
IN-HOME SERVICES	\$3,085.59	2 *	\$1,542.80	631	315.5	\$4.89
HOME HEALTH SERVICES	\$0.00	0	\$0.00	0	0.0	\$0.00
ADULT DAY HEALTH CARE	\$0.00	0	\$0.00	0	0.0	\$0.00
AGED AND DISABLED WAIVER	\$0.00	0	\$0.00	0	0.0	\$0.00
PERSONAL CARE	\$3,085.59	2	\$1,542.80	631	315.5	\$4.89
AIDS WAIVER	\$0.00	0	\$0.00	0	0.0	\$0.00
PHYSICAL DISABLED WAIVER	\$0.00	0	\$0.00	0	0.0	\$0.00
INDEPENDENT LIVING WAIVER	\$0.00	0	\$0.00	0	0.0	\$0.00
FAMILY CARE GIVING WAIVER	\$0.00	0	\$0.00	0	0.0	\$0.00
BRAIN INJURY WAIVER	\$0.00	0	\$0.00	0	0.0	\$0.00
REHAB AND SPECIALTY SERVICES	\$14,710.43	1,590 *	\$9.25	2,538	1.6	\$5.80
AUDIOLOGY SERVICES	\$0.00	0	\$0.00	0	0.0	\$0.00
OPTOMETRIC SERVICES	\$555.05	10	\$55.51	23	2.3	\$24.13
DURABLE MEDICAL EQUIPMENT	\$1,924.28	7	\$274.90	-112	-16.0	-\$17.18
AMBULANCE SERVICES	\$11,768.24	28	\$420.29	447	16.0	\$26.33
REHABILITATION CENTER HOSPICE	\$0.00 \$0.00	0	\$0.00 \$0.00	0	0.0	\$0.00 \$0.00
NON-EMERGENCY TRANS	\$447.55	1,563	\$0.29	2,179	1.4	\$0.00
NON-PARTICIPATING PROV	\$0.00	0	\$0.00	0	0.0	\$0.00
COMPREHENSIVE DAY REHAB	\$0.00	0	\$0.00	0	0.0	\$0.00
DISEASE MANAGEMENT	\$15.31	1	\$15.31	1	1.0	\$15.31
BUY-IN PREMIUMS	\$0.00	0 **	\$0.00			
PART-A	\$0.00	0	\$0.00			
PART-B	\$0.00	0	\$0.00			
MENTAL HEALTH SERVICES	\$2,029,250.31	233 *	\$8,709.23	38,083	163.5	\$53.28
PRIVATE HOME ICF/ID	\$0.00	0	\$0.00	0	0.0	\$0.00
ID/DD WAIVER	\$1,841,152.22	114	\$16,150.46	29,604	259.7	\$62.19
PSYCH REHAB-PRIVATE	\$12,313.25	5	\$2,462.65	322	64.4	\$38.24
CSTAR - PRIVATE	\$2,344.63	9	\$260.51	76	8.4	\$30.85
TARGETED CASE MANAGEMENT	\$55,054.08 \$7,934.32	115 5	\$478.73 \$1,586.86	6,372	55.4 259.4	\$8.64 \$6.13
COMMUNITY SUPPORT WAIVER CERT COMM BEHAV HLTH CLINC	\$1,934.32	104	\$1,586.86	1,297 412	4.0	\$6.12 \$268.09
PRIVATE PSYCH CARE UNDER AGE 22	\$0.00	0	\$0.00	0	0.0	\$0.00
STATE INSTITUTIONS	\$5,866.56	15 *	\$391.10	679	45.3	\$8.64
ICF/INTELLECTUAL DISABILITIES	\$0.00	0	\$0.00	0	0.0	\$0.00
MENTAL HOSPITAL	\$0.00	0	\$0.00	0	0.0	\$0.00
PSYCH CARE UNDER AGE 22	\$0.00	0	\$0.00	0	0.0	\$0.00
PSYCH REHAB-PUBLIC	\$0.00	0	\$0.00	0	0.0	\$0.00
CSTAR - PUBLIC	\$0.00	0	\$0.00	0	0.0	\$0.00
TARGETED CASE MANAGEMENT FSD CASE MANAGEMENT	\$5,866.56 \$0.00	15 0	\$391.10 \$0.00	679 0	45.3 0.0	\$8.64 \$0.00
EPSDT SERVICES  EPSDT SCREENINGS	\$11,650.00 \$0.00	27 *	\$431.48 \$0.00	4,800	177.8 0.0	\$2.43 \$0.00
EPSDT SCREENINGS EPSDT REFERRAL SERVICES	\$11,650.00	27	\$431.48	4,800	177.8	\$0.00
EPSDT TARGETED CASE MGMT	\$11,650.00	0	\$0.00	4,800	0.0	\$2.43 \$0.00
MANAGED CARE PREMIUMS	\$541,908.37	1,077 *	\$503.16			
MINISTED CARE I REMINIVIS	7.5.00£,1+c¢	1,077	\$303.10			
TOTAL	\$3,292,659.40	1,961 *	\$1,679.07			

<sup>\*</sup> Unduplicated total.

<sup>\*\*</sup> Reci**70**nts are not added to the total.

#### **ELIGIBILITY CATEGORY: SHOW ME HEALTHY BABIES** NUMBER OF ELIGIBLES ENROLLED ON 09/30/22: 4,664

			COST PER	UNITS OF	UNITS PER	COST PER
	EXPENDITURES	RECIPIENTS	RECIPIENT	SERVICE	RECIPIENT	SERVICE
NURSING FACILITIES	\$0.00	0 *	\$0.00	0	0.0	\$0.00
HOSPITALS	\$233,019.65	221 *	\$1,054.39	1,038	4.7	\$224.49
INPATIENT	\$193,653.17	23	\$8,419.70	190	8.3	\$1,019.23
OUTPATIENT	\$39,366.48	209	\$188.36	848	4.1	\$46.42
			·			·
DENTAL SERVICES	\$0.00	0 *	\$0.00	0	0.0	\$0.00
PHARMACY	\$80,525.23	709 *	\$113.58	1,441	2.0	\$55.88
PART D - COPAYS	\$0.00	0 *	\$0.00	0	0.0	\$0.00
PHYSICIAN RELATED	\$99,795.93	368 *	\$271.18	6,625	18.0	\$15.06
PHYSICIAN	\$1,193.98	3	\$397.99	4	1.3	\$298.50
CLINIC	\$32,302.65	79	\$408.89	5,841	73.9	\$5.53
FAMILY PLANNING	\$24,007.20	100	\$240.07	247	2.5	\$97.20
X-RAY AND LAB	\$5,010.91	39	\$128.48	187	4.8	\$26.80
NURSE PRACTITIONER	\$0.00	0	\$0.00	0	0.0	\$0.00
PODIATRY CRNA SERVICES	\$0.00	0	\$0.00	0	0.0	\$0.00
CRNA SERVICES RURAL HEALTH CLINICS	\$0.00 \$702.48	6	\$0.00 \$117.08	6	0.0 1.0	\$0.00 \$117.08
CASE MANAGEMENT	\$213.13	3	\$71.04	3	1.0	\$117.08
FED QUALIFIED HEALTH CARE	\$36.365.58	180	\$202.03	337	1.9	\$107.91
PSYCHOLOGIST SERVICES	\$0.00	0	\$0.00	0	0.0	\$0.00
	<del>-</del>	J.	\$5.50		0.0	\$0.00
IN-HOME SERVICES	\$0.00	0 *	\$0.00	0	0.0	\$0.00
HOME HEALTH SERVICES	\$0.00	0	\$0.00	0	0.0	\$0.00
ADULT DAY HEALTH CARE	\$0.00	0	\$0.00	0	0.0	\$0.00
AGED AND DISABLED WAIVER	\$0.00	0	\$0.00	0	0.0	\$0.00
PERSONAL CARE	\$0.00	0	\$0.00	0	0.0	\$0.00
AIDS WAIVER	\$0.00	0	\$0.00	0	0.0	\$0.00
PHYSICAL DISABLED WAIVER	\$0.00	0	\$0.00	0	0.0	\$0.00
INDEPENDENT LIVING WAIVER	\$0.00	0	\$0.00	0	0.0	\$0.00
FAMILY CARE GIVING WAIVER	\$0.00	0	\$0.00	0	0.0	\$0.00
BRAIN INJURY WAIVER	\$0.00	0	\$0.00	0	0.0	\$0.00
REHAB AND SPECIALTY SERVICES	\$298.83	2.486 *	\$0.12	4,000	1.6	\$0.07
AUDIOLOGY SERVICES	\$0.00	0	\$0.00	4,000	0.0	\$0.00
OPTOMETRIC SERVICES	\$0.00	0	\$0.00	0	0.0	\$0.00
DURABLE MEDICAL EQUIPMENT	\$0.00	0	\$0.00	0	0.0	\$0.00
AMBULANCE SERVICES	\$0.00	0	\$0.00	0	0.0	\$0.00
REHABILITATION CENTER	\$0.00	0	\$0.00	0	0.0	\$0.00
HOSPICE	\$0.00	0	\$0.00	0	0.0	\$0.00
NON-EMERGENCY TRANS	\$298.83	2,486	\$0.12	4,000	1.6	\$0.07
NON-PARTICIPATING PROV	\$0.00	0	\$0.00	0	0.0	\$0.00
COMPREHENSIVE DAY REHAB	\$0.00	0	\$0.00	0	0.0	\$0.00
DISEASE MANAGEMENT	\$0.00	0	\$0.00	0	0.0	\$0.00
BUY-IN PREMIUMS	\$0.00	0 **	\$0.00			
PART-A PART-B	\$0.00 \$0.00	0	\$0.00 \$0.00			
	φοιου	ŭ	ψ0.00			
MENTAL HEALTH SERVICES	\$2,004.87	4 *	\$501.22	91	22.8	\$22.03
PRIVATE HOME ICF/ID	\$0.00	0	\$0.00	0	0.0	\$0.00
ID/DD WAIVER PSYCH REHAB-PRIVATE	\$0.00 \$0.00	0	\$0.00 \$0.00	0	0.0	\$0.00 \$0.00
CSTAR - PRIVATE	\$0.00	0	\$0.00	0	0.0	\$0.00
TARGETED CASE MANAGEMENT	\$743.04	2	\$371.52	86	43.0	\$8.64
COMMUNITY SUPPORT WAIVER	\$0.00	0	\$0.00	0	0.0	\$0.00
CERT COMM BEHAV HLTH CLINC	\$1,261.83	2	\$630.92	5	2.5	\$252.37
PRIVATE PSYCH CARE UNDER AGE 22	\$0.00	0	\$0.00	0	0.0	\$0.00
STATE INSTITUTIONS	60.00	0 *	60.00		0.0	60.00
STATE INSTITUTIONS  ICF/INTELLECTUAL DISABILITIES	\$0.00		\$0.00	0	0.0	\$0.00
MENTAL HOSPITAL	\$0.00 \$0.00	0	\$0.00 \$0.00	0	0.0	\$0.00 \$0.00
PSYCH CARE UNDER AGE 22	\$0.00	0	\$0.00	0	0.0	\$0.00
PSYCH REHAB-PUBLIC	\$0.00	0	\$0.00	0	0.0	\$0.00
CSTAR - PUBLIC	\$0.00	0	\$0.00	0	0.0	\$0.00
TARGETED CASE MANAGEMENT	\$0.00	0	\$0.00	0	0.0	\$0.00
FSD CASE MANAGEMENT	\$0.00	0	\$0.00	0	0.0	\$0.00
EPSDT SERVICES	\$3,747.55	26 *	\$144.14	115	4.4	\$32.59
EPSDT SCREENINGS	\$472.38	3	\$157.46	4	1.3	\$118.10
EPSDT REFERRAL SERVICES	\$3,275.17	26	\$125.97	111	4.3	\$29.51
EPSDT TARGETED CASE MGMT	\$0.00	0	\$0.00	0	0.0	\$0.00
MANAGED CARE PREMIUMS	\$1,200,082.30	3,268 *	\$367.22			
TOTAL	\$1,619,474.36	3,546 *	\$456.70			

<sup>\*</sup> Unduplicated total. \*\* Reci**ានទ ភូទាវា/MHD Wonthly Management Report** 

**ELIGIBILITY CATEGORY: ADULT EXPANSION** NUMBER OF ELIGIBLES ENROLLED ON 09/30/22: 260,132

			COST PER	UNITS OF	UNITS PER	COST PER
	EXPENDITURES	RECIPIENTS	RECIPIENT	SERVICE	RECIPIENT	SERVICE
NURSING FACILITIES	\$452,427.35	51 *	\$8,871.12	198	3.9	\$2,284.99
HOSPITALS	\$25,060,763.56	16,310 *	\$1,536.53	180,325	11.1	\$138.98
INPATIENT	\$11,758,634.38	1,501	\$7,833.87	16,042	10.7	\$732.99
OUTPATIENT	\$13,302,129.18	15,685	\$848.08	164,283	10.5	\$80.97
DENITAL CERLUCIC	\$40.000.00	22.*	6244.67	472		450.54
DENTAL SERVICES	\$10,069.36	32 *	\$314.67	172	5.4	\$58.54
PHARMACY	\$26,015,090.31	61,991 *	\$419.66	218,075	3.5	\$119.29
PART D - COPAYS	\$1,149.68	334 *	\$3.44	1,672	5.0	\$0.69
PHYSICIAN RELATED	\$7,112,287.15	19,762 *	\$359.90	261,976	13.3	\$27.15
PHYSICIAN	\$9,663.46	41	\$235.69	99	2.4	\$97.61
CLINIC FAMILY PLANNING	\$5,287,253.96	10,055	\$525.83	235,795	23.5	\$22.42
X-RAY AND LAB	\$355,667.14 \$112,627.51	<u>4,561</u> 972	\$77.98 \$115.87	4,424 4,006	1.0 4.1	\$80.39 \$28.11
NURSE PRACTITIONER	\$112,627.51	0	\$0.00	4,006	0.0	\$0.00
PODIATRY	\$25,355.64	92	\$275.60	184	2.0	\$137.80
CRNA SERVICES	\$0.00	0	\$0.00	0	0.0	\$0.00
RURAL HEALTH CLINICS	\$198,418.05	781	\$254.06	1,331	1.7	\$149.07
CASE MANAGEMENT	\$174.57	1	\$174.57	1	1.0	\$174.57
FED QUALIFIED HEALTH CARE	\$1,110,914.30	4,706	\$236.06	15,826	3.4	\$70.20
PSYCHOLOGIST SERVICES	\$12,212.52	98	\$124.62	310	3.2	\$39.40
IN-HOME SERVICES	\$673,982.52	528 *	\$1,276.48	137,384	260.2	\$4.91
HOME HEALTH SERVICES	\$5,168.74	14	\$369.20	448	32.0	\$11.54
ADULT DAY HEALTH CARE	\$0.00	0	\$0.00	0	0.0	\$0.00
AGED AND DISABLED WAIVER PERSONAL CARE	\$0.00	0	\$0.00	0 136.936	0.0	\$0.00
AIDS WAIVER	\$668,813.78	514	\$1,301.19	,	266.4	\$4.88
PHYSICAL DISABLED WAIVER	\$0.00 \$0.00	0	\$0.00 \$0.00	0	0.0	\$0.00 \$0.00
INDEPENDENT LIVING WAIVER	\$0.00	0	\$0.00	0	0.0	\$0.00
FAMILY CARE GIVING WAIVER	\$0.00	0	\$0.00	0	0.0	\$0.00
BRAIN INJURY WAIVER	\$0.00	0	\$0.00	0	0.0	\$0.00
REHAB AND SPECIALTY SERVICES	\$1,280,999.96	232,336 *	\$5.51	486,362	2.1	\$2.63
AUDIOLOGY SERVICES	\$252.27	9	\$28.03	10	1.1	\$25.23
OPTOMETRIC SERVICES  DURABLE MEDICAL EQUIPMENT	\$4,655.72	65 85	\$71.63 \$627.70	152	2.3 39.2	\$30.63 \$16.00
AMBULANCE SERVICES	\$53,354.11 \$1,116,508.23	1,516	\$736.48	3,335 33,277	22.0	\$33.55
REHABILITATION CENTER	\$0.00	0	\$0.00	0	0.0	\$0.00
HOSPICE	\$22,432.11	5	\$4,486.42	132	26.4	\$169.94
NON-EMERGENCY TRANS	\$83,487.69	232,188	\$0.36	449,433	1.9	\$0.19
NON-PARTICIPATING PROV	\$0.00	0	\$0.00	0	0.0	\$0.00
COMPREHENSIVE DAY REHAB	\$0.00	0	\$0.00	0	0.0	\$0.00
DISEASE MANAGEMENT	\$309.83	4	\$77.46	23	5.8	\$13.47
BUY-IN PREMIUMS	\$0.00	0 **	\$0.00			
PART-A PART-B	\$0.00 \$0.00	0	\$0.00 \$0.00			
	,	ű	ψο.σσ			
MENTAL HEALTH SERVICES	\$5,372,649.69	5,940 *	\$904.49	91,300	15.4	\$58.85
PRIVATE HOME ICF/ID ID/DD WAIVER	\$0.00 \$3,704.40	7	\$0.00 \$529.20	0 648	0.0 92.6	\$0.00 \$5.72
PSYCH REHAB-PRIVATE	\$337,421.90	231	\$1,460.70	4,475	19.4	\$75.40
CSTAR - PRIVATE	\$896,061.68	1,926	\$465.24	57,872	30.0	\$15.48
TARGETED CASE MANAGEMENT	\$54,189.73	173	\$313.24	6,273	36.3	\$8.64
COMMUNITY SUPPORT WAIVER	\$30,378.86	9	\$3,375.43	6,376	708.4	\$4.76
CERT COMM BEHAV HLTH CLINC	\$4,050,893.12	3,761	\$1,077.08	15,656	4.2	\$258.74
PRIVATE PSYCH CARE UNDER AGE 22	\$0.00	0	\$0.00	0	0.0	\$0.00
STATE INSTITUTIONS	\$10,143.36	45 *	\$225.41	1,174	26.1	\$8.64
ICF/INTELLECTUAL DISABILITIES	\$0.00	0	\$0.00	0	0.0	\$0.00
MENTAL HOSPITAL	\$0.00	0	\$0.00	0	0.0	\$0.00
PSYCH CARE UNDER AGE 22	\$0.00	0	\$0.00	0	0.0	\$0.00
PSYCH REHAB-PUBLIC	\$0.00	0	\$0.00	0	0.0	\$0.00
CSTAR - PUBLIC	\$0.00	0	\$0.00	0	0.0	\$0.00
TARGETED CASE MANAGEMENT	\$10,143.36	45	\$225.41	1,174 0	26.1	\$8.64
FSD CASE MANAGEMENT	\$0.00	0	\$0.00	U	0.0	\$0.00
EPSDT SERVICES	\$282,030.57	668 *	\$422.20	2,870	4.3	\$98.27
EPSDT SCREENINGS	\$0.00	0	\$0.00	0	0.0	\$0.00
EPSDT REFERRAL SERVICES EPSDT TARGETED CASE MGMT	\$282,030.57	668	\$422.20	2,870 0	4.3 0.0	\$98.27 \$0.00
LEGUT TANGLILD CASE IVIGIVIT	\$0.00	U	\$0.00	U	0.0	\$0.00
MANAGED CARE PREMIUMS	\$112,195,500.95	229,495 *	\$488.88			
TOTAL	\$178,467,094.46	237,160 *	\$752.52			
	, , , , , , , , , , , , , , , , , , , ,	20.,200	y. JL.JL		1	

<sup>\*</sup> Unduplicated total.

\*\* Reci**ng** to the total.

**ELIGIBILITY CATEGORY: WOMEN'S HEALTH SERVICES** NUMBER OF ELIGIBLES ENROLLED ON 09/30/22: 12,456

	EXPENDITURES	RECIPIENTS	COST PER RECIPIENT	UNITS OF SERVICE	UNITS PER RECIPIENT	COST PER SERVICE
NURSING FACILITIES	\$0.00	0 *	\$0.00	SERVICE 0	0.0	\$0.00
		•				
HOSPITALS	\$3,293.50	34 *	\$96.87	74	2.2	\$44.51
INPATIENT OUTPATIENT	\$0.00 \$3,293.50	0 34	\$0.00 \$96.87	0 74	0.0	\$0.00 \$44.51
CONTRICT	ψ5)255150	<u> </u>	ψ30.07	, .	212	Ų 1 113 I
DENTAL SERVICES	\$0.00	0 *	\$0.00	0	0.0	\$0.00
PHARMACY	\$3,989.14	186 *	\$21.45	199	1.1	\$20.05
PART D - COPAYS	\$6.42	7 *	\$0.92	11	1.6	\$0.58
PHYSICIAN RELATED	\$42,939.12	343 *	\$125.19	560	1.6	\$76.68
PHYSICIAN	\$0.00	0	\$0.00	0	0.0	\$0.00
CLINIC	\$2,871.16	29	\$99.01	39	1.3	\$73.62
FAMILY PLANNING	\$28,631.16	259	\$110.55	318	1.2	\$90.04
X-RAY AND LAB	\$4,502.73	45	\$100.06	149	3.3	\$30.22
NURSE PRACTITIONER	\$0.00	0	\$0.00	0	0.0	\$0.00
PODIATRY  CRNA SERVICES	\$0.00 \$0.00	0	\$0.00 \$0.00	0	0.0	\$0.00 \$0.00
RURAL HEALTH CLINICS	\$557.25	4	\$139.31	4	1.0	\$139.31
CASE MANAGEMENT	\$0.00	0	\$0.00	0	0.0	\$0.00
FED QUALIFIED HEALTH CARE	\$6,376.82	30	\$212.56	50	1.7	\$127.54
PSYCHOLOGIST SERVICES	\$0.00	0	\$0.00	0	0.0	\$0.00
IN-HOME SERVICES	\$0.00	0 *	\$0.00	0	0.0	\$0.00
HOME HEALTH SERVICES	\$0.00	0	\$0.00	0	0.0	\$0.00
ADULT DAY HEALTH CARE	\$0.00	0	\$0.00	0	0.0	\$0.00
AGED AND DISABLED WAIVER	\$0.00	0	\$0.00	0	0.0	\$0.00
PERSONAL CARE	\$0.00	0	\$0.00	0	0.0	\$0.00
AIDS WAIVER PHYSICAL DISABLED WAIVER	\$0.00 \$0.00	0	\$0.00 \$0.00	0	0.0	\$0.00 \$0.00
INDEPENDENT LIVING WAIVER	\$0.00	0	\$0.00	0	0.0	\$0.00
FAMILY CARE GIVING WAIVER	\$0.00	0	\$0.00	0	0.0	\$0.00
BRAIN INJURY WAIVER	\$0.00	0	\$0.00	0	0.0	\$0.00
REHAB AND SPECIALTY SERVICES	\$0.00	0 *	\$0.00	0	0.0	\$0.00
AUDIOLOGY SERVICES	\$0.00	0	\$0.00	0	0.0	\$0.00
OPTOMETRIC SERVICES	\$0.00	0	\$0.00	0	0.0	\$0.00
DURABLE MEDICAL EQUIPMENT	\$0.00	0	\$0.00	0	0.0	\$0.00
AMBULANCE SERVICES	\$0.00 \$0.00	0	\$0.00	0	0.0	\$0.00 \$0.00
REHABILITATION CENTER HOSPICE	\$0.00	0	\$0.00 \$0.00	0	0.0	\$0.00
NON-EMERGENCY TRANS	\$0.00	0	\$0.00	0	0.0	\$0.00
NON-PARTICIPATING PROV	\$0.00	0	\$0.00	0	0.0	\$0.00
COMPREHENSIVE DAY REHAB	\$0.00	0	\$0.00	0	0.0	\$0.00
DISEASE MANAGEMENT	\$0.00	0	\$0.00	U	0.0	\$0.00
BUY-IN PREMIUMS	\$0.00 \$0.00	0 **	\$0.00 \$0.00			
PART-A PART-B	\$0.00	0	\$0.00			
MENTAL HEALTH SERVICES	\$0.00	0 *	\$0.00	0	0.0	\$0.00
PRIVATE HOME ICF/ID	\$0.00	0	\$0.00	0	0.0	\$0.00
ID/DD WAIVER	\$0.00	0	\$0.00	0	0.0	\$0.00
PSYCH REHAB-PRIVATE	\$0.00	0	\$0.00	0	0.0	\$0.00
CSTAR - PRIVATE TARGETED CASE MANAGEMENT	\$0.00 \$0.00	0	\$0.00	0	0.0	\$0.00 \$0.00
COMMUNITY SUPPORT WAIVER	\$0.00	0	\$0.00 \$0.00	0	0.0	\$0.00
CERT COMM BEHAV HLTH CLINC	\$0.00	0	\$0.00	0	0.0	\$0.00
PRIVATE PSYCH CARE UNDER AGE 22	\$0.00	0	\$0.00	0	0.0	\$0.00
STATE INSTITUTIONS	\$0.00	0 *	\$0.00	0	0.0	\$0.00
ICF/INTELLECTUAL DISABILITIES	\$0.00	0	\$0.00	0	0.0	\$0.00
MENTAL HOSPITAL	\$0.00	0	\$0.00	0	0.0	\$0.00
PSYCH CARE UNDER AGE 22	\$0.00	0	\$0.00	0	0.0	\$0.00
PSYCH REHAB-PUBLIC	\$0.00	0	\$0.00	0	0.0	\$0.00
CSTAR - PUBLIC	\$0.00	0	\$0.00	0	0.0	\$0.00
TARGETED CASE MANAGEMENT FSD CASE MANAGEMENT	\$0.00 \$0.00	0	\$0.00 \$0.00	0	0.0	\$0.00 \$0.00
EPSDT SERVICES	·	0 *				
EPSDT SERVICES  EPSDT SCREENINGS	\$0.00 \$0.00	0 *	\$0.00 \$0.00	0	0.0	\$0.00 \$0.00
EPSDT REFERRAL SERVICES	\$0.00	0	\$0.00	0	0.0	\$0.00
EPSDT TARGETED CASE MGMT	\$0.00	0	\$0.00	0	0.0	\$0.00
MANAGED CARE PREMIUMS	\$0.00	0 *	\$0.00			
TOTAL	\$50,228.18	519 *	\$96.78			
IVIAL	\$3U,428.18	213 .	370.78			

\* Unduplicated total. \*\* Recipients are not added to the total.

Note: The number of eligibles enrolled on the last day of the month is a point in time count of eligibles active on that date.