



### Monthly Management Report

**November 2022** 

### OUR MISSION

Empower Missourians to live safe, healthy, & productive lives



Missouri Department of SOCIAL SERVICES

### **TABLE OF CONTENTS**

Glossary		1
Tempora	ary Assistance	
Figure 1	Temporary Assistance Families	4
Figure 2	Temporary Assistance Payments	4
Table 1	Statewide Summary	5
Table 2	Applications	6-7
Table 3	Families and Payments	8-9
Table 4	Families and Persons	10-11
Table 5	Work Activities	12-13
Table 6	Drug Testing	14
SNAP		
Figure 3	SNAP Households	16
Figure 4	SNAP Benefits	16
Table 7	Statewide Participation Summary	17
Table 8	Applications	18-19
Table 9	Participation	20-21
Table 10	Persons	22-23
MO Heal	lthNet	
Table 11	Statewide Eligibility Summary	26-27
Table 12	MO HealthNet Applications How Received	28-29
Table 13	MAGI Applications	30-31
Table 14	Non-MAGI Applications	32-33
Table 15	MAGI Families	34-35
Table 16	MAGI Children	36-37
Table 17	MAGI Parents/Caretakers	38-39
Table 18	Non-MAGI Aged, Blind and Disabled	40-41

### **TABLE OF CONTENTS**

Table 19	Qualified Medicare Beneficiary, Specified Low-Income Medicare Beneficiary 4	2-43
Figure 5	MO HealthNet Recipients	44
Figure 6	MO HealthNet Payments	44
Table 20	MO HealthNet Persons Eligible at Month End	45
Figure 7	MO HealthNet Persons Eligible at Month End	45
Table 21	MO HealthNet Recipients and Payments4	6-72
Table 22	Womens's Health Services Recipients and Payments	73

#### Note

- Payment data is for informational purposes only and is not meant to provide an auditable account of expenditures.
- Observe caution in use of percentages when the base for computations is small, especially if observations total less than 100.

Missouri Department of Social Services is an Equal Opportunity Employer.

Services are provided on a non-discriminatory basis.

#### **GLOSSARY**

#### Definition of Categories of Assistance and Types of MO HealthNet Services

AIDS Acquired Immune Deficiency Syndrome
BCCT Breast & Cervical Cancer Treatment

BP Blind Pension

CHIP, SCHIP Children's Health Insurance Program
CRNA Certified Registered Nurse Anesthetist

CSTAR Comprehensive Substance Treatment and Rehabilitation

CWS Child Welfare Services
DSS Division of Social Services
DYS Division of Youth Services

EPSDT Early and Periodic Screening, Diagnosis and Treatment

FFM Federally Facilitated Marketplace

FSD Family Support Division

HDN Homeless, Dependent, Neglected

ICF/ID Intermediate Care Facilities for Individuals with Intellectual Disabilities

ID/DD Intellectually Disabled/ Developmentally Disabled

MAGI Modified Adjusted Gross Income
MHF MO HealthNet for Families

MHABD MO HealthNet for the Aged, Blind and Disabled

MHCC MO HealthNet for Children in Care

MHD MO HealthNet Division MHK MO HealthNet for Kids

MOCDD Missouri Children with Developmental Disabilities

MPW MO HealthNet for Pregnant Women

NC Nursing Care - Cash program for recipients in practical/professional homes,

domiciliary homes or boarding homes; NC-General Relief and NC-Aid to Blind Supplemental cases are included in the NC data and are not listed separately

PE Presumptive Eligibility

QMB Qualified Medicare Beneficiary

RCF Residential Care Facility

SAB Supplemental Aid to the Blind

SLMB Specified Low-Income Medicare Beneficiary
SNAP Supplemental Nutrition Assistance Program
SNF-ICF Skilled Nursing Facility-Intermediate Care Facility

SSI-SP Supplemental Security Income and State Supplementation

SP State Supplementation Only
TEB Transitional Employment Benefit

TMH Transitional MO HealthNet

UWHS Uninsured Women's Health Services

VENDOR Nursing Home/Other Institutions directly reimbursed by MO HealthNet

This page is intentionally left blank.

### **TEMPORARY ASSISTANCE**

Figure 1
Temporary Assistance Families

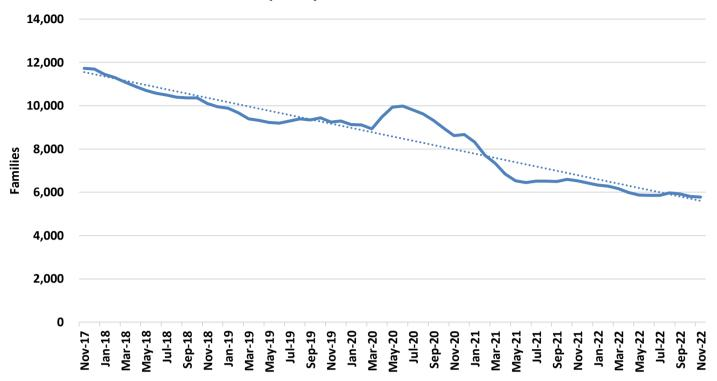
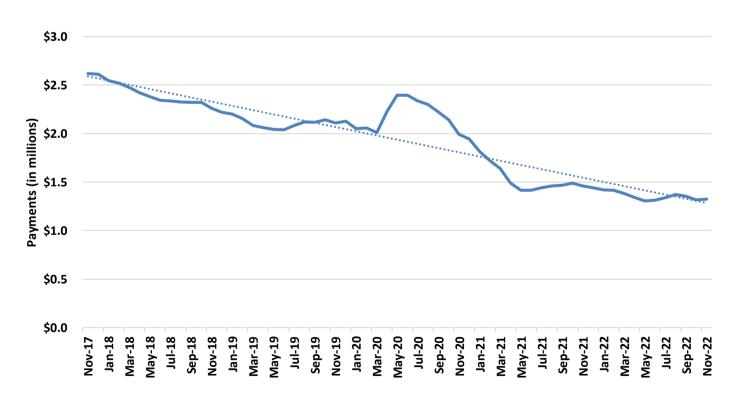


Figure 2
Temporary Assistance Payments



## TABLE 1 TEMPORARY ASSISTANCE NOVEMBER 2022

	NOV-2022	OCT-2022	SEP-2022	NOV-2021	CHANGE FROM LAST MONTH	CHANGE FROM 2 MONTHS AGO	CHANGE FROM LAST YEAR
*** TEMPORARY ASSISTANCE							
APPLICATIONS RECEIVED	1,534	1,638	1,567	2,677	-6.3%	-2.1%	-42.7%
APPLICATIONS APPROVED	458	482	485	541	-5.0%		-15.3%
APPLICATIONS REJECTED	911	992	1,262	1,902	-3.0% -8.2%		-52.1%
APPLICATIONS PENDING			i				
AVERAGE DAYS TO PROCESS	1,257 24	1,161 25	1,086 32	1,427 23	8.3% -2.6%		-11.9% 5.4%
REVIEWS COMPLETED	468	550	460	456	-14.9%	1.7%	2.6%
REVIEWS OVERDUE	9	19	45	45	-52.6%	-80.0%	-80.0%
CHILDREN ONLY							
FAMILIES	2,935	2,963	3,017	3,351	-0.9%	-2.7%	-12.4%
CHILDREN	5,168	5,210	5,312	5,886	-0.8%	-2.7%	-12.2%
PAYMENTS	\$577,180	\$579,281	\$591,159	\$653,881	-0.4%		-11.7%
ONE PARENT							
FAMILIES	2,672	2,667	2,734	3,039	0.2%	-2.3%	-12.1%
CHILDREN	4,996	4,968	5,054	5,367	0.6%		-6.9%
PARENTS/CARETAKERS	2,673	2,670			0.6%		-12.1%
PERSONS		1	2,737	3,042			
	7,669	7,638	7,791	8,409	0.4%		-8.8%
PAYMENTS	\$686,092	\$676,956	\$704,611	\$758,748	1.3%	-2.6%	-9.6%
TWO PARENTS							
FAMILIES	170	170	175	144	0.0%		18.1%
CHILDREN	452	455	460	342	-0.7%	-1.7%	32.2%
PARENTS/CARETAKERS	340	341	351	288	-0.3%	-3.1%	18.1%
PERSONS	792	796	811	630	-0.5%	-2.3%	25.7%
PAYMENTS	\$59,652	\$58,738	\$57,963	\$46,937	1.6%	2.9%	27.1%
ALL							
TOTAL FAMILIES	5,777	5,800	5,926	6,534	-0.4%	-2.5%	-11.6%
TOTAL CHILDREN	10,616	10,633	10,826	11,595	-0.2%	-1.9%	-8.4%
TOTAL PARENTS/CARETAKERS	3,013	3,011	3,088	3,330	0.1%	-2.4%	-9.5%
TOTAL PERSONS	13,629	13,644	13,914	14,925	-0.1%	-2.0%	-8.7%
TOTAL PAYMENTS	\$1,322,924	\$1,314,975	\$1,353,733	\$1,459,566	0.6%		-9.4%
AVERAGE PER FAMILY	\$229.00	\$226.72	\$228.44	\$223.38	1.0%	0.2%	2.5%
*** TEB							
APPLICATIONS APPROVED	54	53	60	114	1.9%	-10.0%	-52.6%
APPLICATIONS REJECTED	122	101	118	96	20.8%		27.1%
FANALLIEC	227	222	200	227	4.20/	0.40/	2.40/
FAMILIES	337	323	309	327	4.3%	1	3.1%
CHILDREN  PARENTS (CARETAKERS	661	637	610	627	3.8%		5.4%
PARENTS/CARETAKERS	324	317	307	319	2.2%		1.6%
PERSONS PAYMENTS	985 \$17,050	954 \$16,550	917 \$15,500	946 \$16,400	3.2% 3.0%		4.1% 4.0%
*** TA DIVERSION		-	-				
*** TA DIVERSION FAMILIES			^	0	0.0%	0.0%	0.0%
PAYMENTS	\$0 \$0	0 \$0	0 \$0	0 \$0			0.0%

### TABLE 2 TEMPORARY ASSISTANCE APPLICATIONS NOVEMBER 2022

	RECEIVED	APPROVED	REJECTED	PROCESSED
STATEWIDE	1,534	458	911	1,369
ADAIR	10	1	4	5
ANDREW	0	0	1	1
ATCHISON	0	0	0	0
AUDRAIN	8	3	5	8
BARRY	9	1	4	5
BARTON	0	0	0	0
BATES	7	2	6	8
BENTON	2	2	5	7
BOLLINGER	5	1	4	5
BOONE	39	22	18	40
BUCHANAN	33	11	16	27
BUTLER	20	10	17	27
CALDWELL				
CALLAWAY	0	0	3	3
	8	3	5	8
CAMDEN	10	5	8	13
CAPE GIRARDEAU	27	10	13	23
CARROLL	2	0	2	2
CARTER	0	0	1	1
CASS	20	5	12	17
CEDAR	2	0	3	3
CHARITON	3	1	0	1
CHRISTIAN	11	5	6	11
CLARK	1	0	2	2
CLAY	54	13	25	38
CLINTON	3	1	1	2
COLE	22	8	7	15
COOPER	3	1	3	4
CRAWFORD	3	2	2	4
DADE	2	0	0	0
DALLAS	8	2	5	7
DAVIESS	1	0	1	1
DE KALB	2	0	2	2
DENT	1	2	3	5
DOUGLAS	7	1	3	4
DUNKLIN	10	5	11	16
FRANKLIN	20	7	10	17
GASCONADE	3	0	0	0
GENTRY	1	0	0	0
GREENE	68	17	40	57
GRUNDY	2	1	1	2
HARRISON	4	1	1	2
HENRY	3	2		
			3	
HICKORY	4	0	3	3
HOLT	1	0	0	0
HOWARD	2	1	1	2
HOWELL	14	5	4	9
IRON	0	0	3	3
JACKSON	254	77	142	219
JASPER	35	9	16	25
JEFFERSON	28	4	20	24
JOHNSON	8	2	4	6
KNOX	0	0	0	0
LACLEDE	16	2	6	8
LAFAYETTE	7	1	1	2
LAWRENCE	10	6	4	10
LEWIS	3	1	1	2
LINCOLN	5	3	6	9

## TABLE 2 TEMPORARY ASSISTANCE APPLICATIONS NOVEMBER 2022

	RECEIVED	APPROVED	REJECTED	PROCESSED
LINN	1	0	2	2
LIVINGSTON	4	1	3	4
MACON	2	0	1	1
MADISON	5	1	3	4
MARIES	0	2	1	3
MARION	10		3	4
MCDONALD	4	1	4	5
MERCER	0	0	0	0
MILLER	7	4	2	6
MISSISSIPPI	8	4	7	11
MONITEAU	2	1	3	4
MONROE				
	1	0	0	0
MONTGOMERY	0	1	2	3
MORGAN	8	0	2	2
NEW MADRID	10	4	9	13
NEWTON	7	2	12	14
NODAWAY	0	0	3	3
OREGON	2	0	2	2
OSAGE	0	0	1	1
OZARK	5	0	3	3
PEMISCOT	14	6	4	10
PERRY	6	0	3	3
PETTIS	19	5	18	23
PHELPS	12	5	9	14
PIKE	2	0	1	1
PLATTE	22	5	17	22
POLK	5	2	5	7
PULASKI	10	2	7	9
PUTNAM	1	0	0	0
RALLS	1	0	1	1
RANDOLPH	10	2	5	7
RAY	1	0	2	2
REYNOLDS	2	1	0	1
RIPLEY	4	1	4	5
SALINE	10	2	5	7
SCHUYLER	1	0	0	0
SCOTLAND	0	0	0	0
SCOTT	23	2	12	14
SHANNON	0	0	1	1
SHELBY	0	0	0	0
ST CHARLES	43	13	21	34
ST CLAIR	43	0	1	1
ST FRANCOIS	19	5	10	
ST LOUIS CITY		<u>5</u> 44	74	
	158			
ST LOUIS COUNTY	196	67	144	211
STE GENEVIEVE	5	2	4	6
STODDARD	7	0	2	2
STONE	8	0	1	1
SULLIVAN	2	0	1	1
TANEY	6	1	8	
TEXAS	8	1	1	2
VERNON	8	4	3	7
WARREN	6	1	3	4
WASHINGTON	9	3	8	11
WAYNE	1	1	1	2
WEBSTER	7	2	2	4
WORTH	0	0	0	_
WRIGHT	4	1	4	5
NOT AVAILABLE	3	2	2	4

## TABLE 3 TEMPORARY ASSISTANCE FAMILIES AND PAYMENTS NOVEMBER 2022

	CHILD ONLY	ONE PARENT	TWO PARENT	TOTAL	TOTAL	AVE PAYMENT	TEB	TEB
	FAMILIES	FAMILIES	FAMILIES	FAMILIES	PAYMENTS	PER FAMILY	FAMILIES	PAYMENTS
STATEWIDE	2,935	2,672	170	5,777	\$1,322,924	ļ	337	\$17,050
ADAIR	7	9	0	16	\$3,750	<u> </u>	1	\$50
ANDREW	5	1	0	6	\$1,110		0	\$0
ATCHISON	0	2	0	2	\$476		0	\$0
AUDRAIN	15	12	0	27	\$6,250		2	\$100
BARRY	22	13	0	35	\$8,047		2	\$100
BARTON	3	3	0	6	\$1,189		1	\$50
BATES	8	7	0	15	\$3,697	<u> </u>	1	\$50
BENTON	14	6	0	20	\$4,737	<del></del>	2	\$100
BOLLINGER	4	2	1	7	\$1,510	<del> </del>	0	\$0
BOONE	78	67	5	150	\$34,419		9	\$450
BUCHANAN	63	41	2	106	\$23,525		4	\$200
BUTLER	55	32	1	88	\$20,219		3	\$150
CALDWELL	3	3	1	7	\$2,252	·	0	\$0
CALLAWAY	26	10	2	38	\$8,534		1	\$50
CAMDEN	13	9	1	23	\$4,582	<del> </del>	4	\$200
CAPE GIRARDEAU	46	49	1	96	\$21,433	<del></del>	4	\$200
CARROLL	7	1	0	8	\$1,490	ļi	0	\$0
CARTER	2	0	0	2	\$478		0	\$0
CASS	24	25	3	52	\$11,484	<del> </del>	2	\$100
CEDAR	10	5	0	15	\$3,161		1	\$50
CHARITON	3	0	2	5	\$1,010		0	\$0
CHRISTIAN	27	16	8	51	\$13,020		4	\$200
CLARK	1	5	0	6	\$2,177	<del> </del>	0	\$0
CLAY	58	71	6	135	\$32,007	<del></del>	14	\$700
CLINTON	4	4	0	8	\$1,919	<del> </del>	0	\$0
COLE	29	33	1	63	\$15,127		7	\$350
COOPER	6	10	0	16	\$4,380		1	\$50
CRAWFORD	24	6	0	30	\$5,628	<del></del>	2	\$100
DADE	2	4	0	6	\$1,480	·	1	\$50
DALLAS	12	6	0	18	\$3,626		0	\$0
DAVIESS	4	0	0	4	\$808	<del> </del>	0	\$0
DE KALB	4	3	0	7	\$1,462	<u> </u>	0	\$0
DENT	11	5	0	16	\$2,898	<del> </del>	2	\$100
DOUGLAS	6	5	1	12	\$2,966	·	2	\$100
DUNKLIN	67	34	1	102	\$23,366		2	\$100
FRANKLIN	40	31	2	73	\$16,318		2	\$150
GASCONADE	10	1	0	11	\$2,456		0	\$0
GENTRY	0	0	ļ	0	\$0	<u> </u>	1	\$50
GREENE	124	109	<del> </del>	242	\$58,084		22	\$1,100
GRUNDY	5	4		11	\$2,732	<u> </u>	1	\$50
HARRISON	11	6	ļ	18	\$3,816		0	\$0
HENRY	12	8	<u> </u>	22	\$4,747	·	1	\$50
HICKORY	4	2	1	7	\$1,365		1	\$50
HOLT	2	0		2	\$370	<del></del>	1	\$50
HOWARD	6	5	0	11	\$2,662		0	\$0
HOWELL	25	29	4	58	\$13,288		4	\$200
IRON	3	10	ļ	14	\$3,874	<u> </u>	0	\$0
JACKSON	341	469	<u> </u>	832	\$196,509	\\	50	\$2,550
JASPER	68	69	6	143	\$32,462	·	5	\$250
JEFFERSON	39	56	<u> </u>	96	\$23,672		0	\$0
JOHNSON	17	14		33	\$7,382		2	\$150
KNOX	0	2	0	2	\$859		0	\$0
LACLEDE	29	14		43	\$9,665		4	\$200
LAFAYETTE	18	16	h	34	\$7,518	<del></del>	3	\$150
LAWRENCE	15	21	2	38	\$9,356	<u> </u>	0	\$0
LEWIS	2	1	<u> </u>	4	\$1,085	<u> </u>	0	\$0
LINCOLN	24	19	0	43	\$10,029	\$233.23	0	\$0

## TABLE 3 TEMPORARY ASSISTANCE FAMILIES AND PAYMENTS NOVEMBER 2022

	CHILD ONLY FAMILIES	ONE PARENT FAMILIES	TWO PARENT FAMILIES	TOTAL FAMILIES	TOTAL PAYMENTS	AVE PAYMENT PER FAMILY	TEB FAMILIES	TEB PAYMENTS
LINN	7	4	0	11	\$1,895	\$172.27	0	\$0
LIVINGSTON	5	1	0	6	\$1,156	<del></del>	1	\$50
MACON	1	2	0	3	\$604	<del> </del>	0	\$0
MADISON	12	5	0	17	\$4,396	-	1	\$50
MARIES	1	3	1	5	\$1,727		0	\$0
MARION	25	13	1	39	\$8,675		2	\$100
MCDONALD	18	5	2	25	\$5,857		4	\$200
MERCER	0	0	0	0	\$0	<u> </u>	0	\$0
MILLER	25	8	0	33	\$6,837	\$207.18	1	\$50
MISSISSIPPI	20	16	0	36	\$8,300	<del></del>	1	\$50
MONITEAU	2	2	0	4	\$906	<del> </del>	0	\$0
MONROE	2	1	0	3	\$506		0	\$0
MONTGOMERY	4	3	0	7	\$1,943	\$277.57	0	\$0
MORGAN	16	7	0	23	\$5,415	ļ	1	\$50
NEW MADRID	18	6	1	25	\$5,295		6	\$300
NEWTON	26	19	2	47	\$10,138		4	\$200
			<del> </del>	47		<u> </u>		
NODAWAY	3 7	1	0		\$641	\$160.25	0	\$0 \$0
OREGON		9	0	16	\$3,403	\$212.69		
OSAGE	3	2	0	5	\$974		0	\$0 \$0
OZARK	6	8	1	15	\$3,221		0	\$0
PEMISCOT	41	36	2	79	\$18,036		4	\$200
PERRY	4	2	0	6	\$1,420	·	1	\$50
PETTIS	38	24	11	73	\$19,347	\$265.03	3	\$150
PHELPS	22	17	3	42	\$9,902	<u> </u>	1	\$50
PIKE	9	5	1	15	\$3,890	<del></del>	0	\$0
PLATTE	14	19	1	34	\$8,522	<del> </del>	1	\$50
POLK	15	10	1	26	\$5,940		1	\$50
PULASKI	22	13	0	35	\$6,704		2	\$100
PUTNAM	1	1	0	2	\$478	†	1	\$50
RALLS	3	0	0	3	\$662	\$220.67	0	\$0
RANDOLPH	13	9	0	22	\$4,878		3	\$150
RAY	8	8	1	17	\$3,787	\$222.76	1	\$50
REYNOLDS	2	6	1	9	\$2,367	\$263.00	0	\$0
RIPLEY	10	8	0	18	\$3,848	\$213.78	1	\$50
SALINE	21	10	2	33	\$7,963	\$241.30	0	\$0
SCHUYLER	0	1	0	1	\$288	\$288.00	0	\$0
SCOTLAND	0	2	1	3	\$873	\$291.00	0	\$0
SCOTT	52	40	0	92	\$19,789	\$215.10	2	\$100
SHANNON	9	6	2	17	\$4,574	\$269.06	0	\$0
SHELBY	2	0	0	2	\$272	\$136.00	0	\$0
ST CHARLES	48	47	1	96	\$21,458	\$223.52	6	\$300
ST CLAIR	8	1	0	9	\$1,830	\$203.33	0	\$0
ST FRANCOIS	55	25	0	80	\$17,502	\$218.78	4	\$250
ST LOUIS CITY	358	330	18	706	\$158,280	\$224.19	33	\$1,650
ST LOUIS COUNTY	389	434		836	\$186,344		69	\$3,450
STE GENEVIEVE	2	6		8	\$1,840	†	1	\$50
STODDARD	16	13	0	29	\$6,423		1	\$50
STONE	9	10	{	20	\$3,815		3	\$150
SULLIVAN	3	1	0	4	\$990		0	\$0
TANEY	15	18	<u> </u>	36	\$9,127	<u> </u>	3	\$150
TEXAS	8	7		19	\$4,576	·	2	\$100
VERNON	13	12		27	\$6,808	·	0	\$100
WARREN	17	14		32	\$7,031		1	\$50
WASHINGTON	19	6	<u> </u>	26	\$6,031	<u> </u>	1	\$50
	-							
WAYNE	8	5	0	13	\$2,530	<i></i>	1	\$50
WEBSTER	12	7	<del> </del>	19	\$4,005	ļi	0	\$0
WORTH	0	0	<u> </u>	0	\$0 \$2,530	<u> </u>	0	\$0
WRIGHT	10	8		18	\$3,530	·	0	\$0 \$50
NOT AVAILABLE	0	11	0	11	\$2,911	\$264.64	1	\$50

### TABLE 4 TEMPORARY ASSISTANCE FAMILIES AND PERSONS NOVEMBER 2022

			PARENTS/		TEB	TEB	TEB	TEB	TOTAL
	FAMILIES	CHILDREN	CARETAKERS	PERSONS	FAMILIES	CHILDREN	PARENTS/	PERSONS	TA & TEB
	RECEIVING	RECEIVING	RECEIVING	RECEIVING	RECEIVING	RECEIVING	CARETAKERS	RECEIVING	PERSONS
STATEWIDE	5,777	10,616	3,013	13,629	337	661	324	985	14,614
ADAIR	0	26	9	35	1	3	1	4	39
ANDREW	6	8	1	9	0	0	0	0	9
ATCHISON	2	3	2	5	0	0	0	0	5
AUDRAIN	27	51	12	63	2	5	2	7	70
BARRY	35	78	13	91	2	6	1	7	98
BARTON	6	8	3	11	1	2	1	3	14
BATES	15	24	7	31	1	2	1	3	34
BENTON	20	36	6	42	2	5	2	7	49
BOLLINGER	7	10	4	14	0	0	0	0	14
BOONE	150	273	76	349	9	19	8	27	376
BUCHANAN	106	199	45	244	4	9	4	13	257
BUTLER	88	169	34	203	3	5	3	8	211
CALDWELL	7	21	5	26	0	0	0	0	26
CALLAWAY	38	66	14	80	1	1	1	2	82
CAMDEN	23	49	11	60	4	12	4	16	76
CAPE GIRARDEAU	96	164		215	4	6	4	10	225
CARROLL	8	12		13	0	0	0	0	13
CARTER	2	5		-5	0	0	0	0	5
CASS	52	<u>5</u> 85	L	116	2	<u> </u>	2	7	123
CEDAR	15	21	5	26	1	1	1	2	28
CHARITON	5	9		13	0	0	0	0	13
CHRISTIAN	51	100	ļ	133	4	6	4	10	143
CLARK	6	18	<del></del>	23	0	0	0	0	23
CLAY	135	230	<u> </u>	313	14	22	14	36	349
CLINTON	8	14		18	0	0	0	0	18
COLE	63	110		145	7	8	7	15	160
COOPER	16	29	·	39	1	2	1	3	42
CRAWFORD	30	46		52	2	2	2		56
								4	
DALLAS	6 18	10		14	1	1	1	2	16
DALLAS		29	ļ	35 9	0	0	0	0	35
DAVIESS	7	9			0	0	0	0	9
DE KALB		12	ļ	15	0	0	0	0	15
DENT	16	20	1	25	2	4	2	6	31
DOUGLAS	12	27		34	2	5	2	7	41
DUNKLIN	102	198		234	2	2	2	4	238
FRANKLIN	73	125		160	2	2		4	164
GASCONADE	11	22	ļ	23	0	0	0	0	23
GENTRY	0	0		0	1	2	1	3	3
GREENE	242	463	(	590	22	45	25	70	660
GRUNDY	11	19	<u> </u>	27	1	3	0	3	30
HARRISON	18	31	<u> </u>	39	0	0		0	39
HENRY	22	39		51	1	2	1	3	54
HICKORY	7	9		13	1	3		4	17
HOLT	2	3		3	1	1	1	2	5
HOWARD	11	20	{	25	0	0	0	0	25
HOWELL	58	96	·	133	4	7	5	12	145
IRON	14	36	<u> </u>	48	0	0	0	0	48
JACKSON	832	1,609	513	2,122	50	107	47	154	2,276
JASPER	143	259	<u> </u>	340	5	15	5	20	360
JEFFERSON	96	181	(	239	0	0	0	0	239
JOHNSON	33	57	18	75	2	4	1	5	80
KNOX	2	4	2	6	0	0	0	0	6
LACLEDE	43	80	14	94	4	8	4	12	106
LAFAYETTE	34	61	16	77	3	5	2	7	84
LAWRENCE	38	74		99	0	0	0	0	99
LEWIS	4	7	ļ	10	0	0	0	0	10
LINCOLN	43	80	ļ	99	0	0	0	0	99

### TABLE 4 TEMPORARY ASSISTANCE FAMILIES AND PERSONS NOVEMBER 2022

	FAMILIES	CHILDREN	PARENTS/ CARETAKERS	PERSONS	TEB FAMILIES	TEB CHILDREN	TEB PARENTS/	TEB PERSONS	TOTAL TA & TEB
LININI	RECEIVING	RECEIVING	RECEIVING	RECEIVING	RECEIVING	RECEIVING	CARETAKERS	RECEIVING	PERSONS
LINN	11	15	4	19	0	0	0	0	19
LIVINGSTON	6	9		10	1	2	1	3	13
MACON	3	3	2	5	0	0	0	0	5
MADISON	17	38	5	43	1	2	1	3	46
MARIES	5	17	5	22	0	0	0	0	22
MARION	39 25	65	15	80	2	3	1	4	84 77
MCDONALD		55		64	4	9	4	13	
MERCER	0	0		0	0	0	0	0	0
MILLER	33	56		64	1	4	1	5	69
MISSISSIPPI	36	75	16	91	1	2	1	3	94
MONITEAU	4	7	2	9	0	0	0	0	9
MONROE	3 7	3	1	4	0	0	0	0	4
MONTGOMERY		17	3	20	0	0	0	0	20
MORGAN	23	49	7	56	1	2	1	3	59
NEW MADRID	25	48	8	56	6	12	6	18	74
NEWTON	47	78		101	4	9	4	13	114
NODAWAY	4	5	1	6	0	0	0	0	6
OREGON	16	24	9	33	0	0	0	0	33
OSAGE	5	6	2	8	0	0	0	0	8
OZARK	15	23	10	33	0	0	0	0	33
PEMISCOT	79	141	40	181	4	12	4	16	197
PERRY	6	12	2	14	1	3	1	4	18
PETTIS	73	178	46	224	3	7	3	10	234
PHELPS	42	72	23	95	1	2	1	3	98
PIKE	15	34	7	41	0	0	0	0	41
PLATTE	34	65	21	86	1	1	1	2	88
POLK	26	51	12	63	1	1	1	2	65
PULASKI	35	53	13	66	2	3	2	5	71
PUTNAM	2	4	1	5	1	1	1	2	7
RALLS	3	6		6	0	0	0	0	6
RANDOLPH	22	37	9	46	3	3	2	5	51
RAY	17	27	10	37	1	2	1	3	40
REYNOLDS	9	15	8	23	0	0	0	0	23
RIPLEY	18	31	8	39	1	1	1	2	41
SALINE	33	68	14	82	0	0	0	0	82
SCHUYLER	1	1	1	2	0	0	0	0	2
SCOTLAND	3	10		14	0	0		0	14
SCOTT	92	159	ł	199	2	4	2	6	205
SHANNON	17	35		45	0	0		0	45
SHELBY	2	2		2	0	0		0	2
ST CHARLES	96	176		225	6	8		14	239
ST CLAIR	9	15		16	0	0		0	16
ST FRANCOIS	80	129		154	4	9		13	167
ST LOUIS CITY	706	1,293	·	1,660	33	63	<u> </u>	95	1,755
ST LOUIS COUNTY	836	1,493		1,953	69	137	65	202	2,155
STE GENEVIEVE	8	16	ł	22	1	1	1	2	24
STODDARD	29	46	<u> </u>	59	1	1	1	2	61
STONE	20	41		53	3	7	3	10	63
SULLIVAN	4	10		11	0	0		0	11
TANEY	36	74		98	3	4		7	105
TEXAS	19	33	(	48	2	2		4	52
VERNON	27	48		64	0	0		0	64
WARREN	32	53		69	1	1	0	1	70
WASHINGTON	26	50		58	1	1	0	1	59
WAYNE	13	17	5	22	1	3		4	26
WEBSTER	19	36		43	0	0		0	43
WORTH	0	0		0	0	0		0	0
WRIGHT	18	27		35	0	0		0	35
NOT AVAILABLE	11	21	11	32	1	2	1	3	35

## TABLE 5 WORK ACTIVITIES OF PERSONS RECEIVING TEMPORARY ASSISTANCE AS OF NOVEMBER 30, 2022

	TOTAL	EDUCATION	VOC EDUC			JOB	IOR	
	PERSONS ENROLLED	RELATED TO EMPLOYMENT	AND TRAINING	CWEP/ AWEP	ON-THE-JOB TRAINING	SEARCH/ READINESS	JOB ENTRY	OTHER
STATEWIDE	390	22	47	11	0	147	164	38
ADAIR	3	0	0	0	0	1	2	1
ANDREW	0	0	0	0	0	0	0	0
ATCHISON	0	0	0	0	0	0	0	0
AUDRAIN	3	0	0	0	0	2	0	1
BARRY	4	0	0	0		0	2	2
BARTON	1	0	0	0		0	1	0
BATES	0	0	0	0	0	0	0	0
BENTON	2	0	0	0	0	0	2	0
BOLLINGER	0	0	0	0	0	0	0	0
BOONE	19	1	1	0	0	11	4	3
BUCHANAN	6	0	0	0	0	2	3	1
BUTLER	6	0	0	0	0	4	2	0
CALDWELL	0	0	0	0		0	0	0
CALLAWAY	3	0	0	0		3	0	0
CAMDEN	2	1	0	0		0	1	0
CAPE GIRARDEAU	6	2	0	0		0	3	1
CARROLL	0	0	0	0		0	0	0
CARTER	0	0	0	0		0	0	0
CASS	2	0	1	0		1	0	0
CEDAR	1	0	0	0		1	0	0
CHARITON	0	0	0	0		0	0	0
CHRISTIAN	8	4	2	0		0	5	0
CLARK	0	0	0	0		0	0	0
CLAY	11	0	1	0		4	4	3
CLINTON	2	0	1	0		1	0	0
COLE	6	1	0	0		2	2	1
COOPER	2	0	0	0		0	2	0
CRAWFORD	1	0	1	0		0	0	0
DADE	0	0	0	0		0	0	0
DALLAS	0	0	0	0		0	0	0
DAVIESS	0	0	0	0		0	0	0
DE KALB	0	0	0	0		0	0	0
DENT	2	0	0	0		1	1	0
DOUGLAS	3	0	0	0		1	2	0
DUNKLIN	6	0	1	0		4	0	1
FRANKLIN	1	0	0	0		0	0	
GASCONADE	0	0	0	0		0	0	0
GENTRY	1	0	0	0		0	1	0
GREENE	17	0	1	0		2	14	0
GRUNDY	3	0	0	0		3	0	0
HARRISON	1	0	0	0		1	0	0
HENRY	1	0	0	0		1	0	0
HICKORY	1	0	0	0		0	1	0
HOLT	1	0	0	0		0	1	0
HOWARD	1	0	0	0		1	0	0
HOWELL	4	0	0	0		1	2	2
IRON	0	0	0	0		0	0	0
JACKSON	85	0	14	10		31	42	1
JASPER	18	0	1	0		6	8	4
JEFFERSON	4	0	0	0		3	0	1
JOHNSON	5	0	3			3	2	0
KNOX	0	0	0	0		0	0	0
LACLEDE	4	0	0	0		3	1	0
LAFAYETTE	3	0	1	0		0	2	0
								0
	<del>-</del>							0
<u></u>								0
LAFAYETTE LAWRENCE LEWIS LINCOLN	3 1 0 3	0 0 0	1 0 0 2	0 0 0	0	0 0 0 2	2 1 0 0	

## TABLE 5 WORK ACTIVITIES OF PERSONS RECEIVING TEMPORARY ASSISTANCE AS OF NOVEMBER 30, 2022

	TOTAL	EDUCATION	VOC EDUC			JOB		
	PERSONS ENROLLED	RELATED TO EMPLOYMENT	AND TRAINING	CWEP/ AWEP	ON-THE-JOB TRAINING	SEARCH/ READINESS	JOB ENTRY	OTHER
LINN	0		0	0		0	0	0
LIVINGSTON	1		0	0		0	1	0
MACON	0		0	0		0	0	0
MADISON	2	0	0	0	0	0	1	1
MARIES	1	0	0	0	0	1	0	0
MARION	2	0	0	0		2	0	0
MCDONALD	5		0	0	0	0	4	1
MERCER	0		0	0	0	0	0	0
MILLER	3	-	0		0		2	0
				0		1		
MISSISSIPPI	1		0	0		2	0	0
MONITEAU	1		0	0		1	0	0
MONROE	0		0	0		0	0	0
MONTGOMERY	0		0	0	0	0	0	0
MORGAN	1		1	0		0	0	0
NEW MADRID	4	0	0	0	0	0	4	0
NEWTON	9	0	3	0	0	2	4	1
NODAWAY	0	0	0	0	0	0	0	0
OREGON	0	0	0	0	0	0	0	0
OSAGE	1	0	1	0	0	0	0	0
OZARK	0	0	0	0	0	0	0	0
PEMISCOT	7	0	2	0	0	2	2	1
PERRY	0	-	0	0		0	0	0
PETTIS	15	11	2	0	0	8	2	0
PHELPS	3		1	0	0	1	0	1
PIKE	1		0	0		0	0	1
PLATTE	7	0	0	0		1	2	4
								0
POLK	1		0	0		0	1	
PULASKI	1		0	0		1	0	0
PUTNAM	0	-	0	0		0	0	0
RALLS	0		0	0	0	0	0	0
RANDOLPH	2	0	0	0	0	0	1	1
RAY	0		0	0		0	0	0
REYNOLDS	1	ļ	0	0		1	0	0
RIPLEY	2		0	0	0	0	1	1
SALINE	1	0	0	0	0	1	0	0
SCHUYLER	0	0	0	0	0	0	0	0
SCOTLAND	1	0	0	0	0	0	1	0
SCOTT	0	0	0	0	0	0	0	0
SHANNON	1	0	0	0	0	1	0	0
SHELBY	0	0	0	0	0	0	0	0
ST CHARLES	2	0	0	0	0	2	0	0
ST CLAIR	0	0	0	0	0	0	0	0
ST FRANCOIS	5		0	0	0	2	3	0
ST LOUIS CITY	18	<u> </u>	4	0		5	9	0
ST LOUIS COUNTY	24	ļ	1	1	0	8	11	3
STE GENEVIEVE	2	<del> </del>	0	0		1	1	0
STODDARD	1		0	0		1	0	0
STONE	1		0	0		0	1	0
SULLIVAN	0		0	0		0	0	0
		ļ						
TANEY	2		0	0		0	1	0
TEXAS	0		0			0	0	0
VERNON	5	ļ	2	0		5	1	0
WARREN	0		0	0		0	0	0
WASHINGTON	1	0	0	0	0	1	0	0
WAYNE	0	0	0	0	0	0	0	0
WEBSTER	1	0	0	0	0	1	0	0
WORTH	0	0	0	0	0	0	0	0
WRIGHT	0	0	0	0	0	0	0	0

## TABLE 6 TEMPORARY ASSISTANCE DRUG TESTING NOVEMBER 2022

		CY 2022-				
	NOV-2022	TO-DATE	CY 2021	CY 2020	CY 2019	CY 2018
DRUG TESTING						
# OF DRUG TEST REFERRALS DUE TO SCREENING	3	49	55	57	105	121
# OF DRUG TEST REFERRALS DUE TO HIGHWAY PATROL MATCH	0	60	109	125	2	137
COUNT OF POSITIVE DRUG TESTS	0	0	3	2	1	4
COUNT OF NEGATIVE DRUG TESTS	1	15	13	36	12	47
COUNT OF DID NOT COOPERATE	0	0	1	0	0	0
COUNT OF NO SHOWS	22	78	141	203	62	192
COUNT OF UNABLE TO LOCATE	1	1	0	0	0	0
# PENDING TESTS BUT TA CASE CLOSES	0	5	1	4	16	5
TREATMENT						
# THAT WAIVED DRUG TEST AND IN TREATMENT	2	10	15	31	36	20
# IN TREATMENT FROM SCREENING & TESTED POSITIVE	0	6	4	6	4	4
# IN TREATMENT FROM HP MATCH & TESTED POSITIVE	0	1	1	1	0	4
# REFERRED THAT COMPLETED TREATMENT (CMP)	0	0	1	1	0	0
# REFERRED THAT DID NOT NEED TREATMENT (ACM)	0	0	0	0	0	8
# REFERRED THAT DID NOT COMPLETE TREATMENT (RFA,RET,RTC)	0	0	8	14	0	9
# REFERRED THAT TA CASE CLOSED PRIOR TO TREATMENT COMPLETION (CLO)	2	13	6	21	24	15
DISQUALIFICATIONS						
FAILED TO COOPERATE WITH MANDATORY SCREENING QUESTIONS (MSQ)	0	8	28	27	30	19
FAILED TO PROVIDE A VALID SAMPLE (DNC)	1	1	1	0	0	0
DID NOT SHOW-UP FOR DRUG TEST (DNS)	22	98	139	196	66	191
DRUG TEST RETURNED POSITIVE RESULT (DTP)	0	0	0	0	0	0
FAILURE TO PARTICIPATE IN MANDATORY TREATMENT (TRP)	0	4	12	9	0	9
FAILURE TO COMPLETE MANDATORY TREATMENT (TRC)	0	0	0	1	0	3
DRUG TEST RETURNED POSITIVE RESULT - 6 MONTHS (DP6)	0	0	0	0	0	2
DID NOT SHOW-UP FOR DRUG TEST - 6 MONTHS (6NS)	0	0	2	11	0	2
FAILED TO PROVIDE A VALID SAMPLE - 6 MONTHS (6FC)	0	0	0	0	0	0
VIOLATION OR MISUSE OF TA FUNDS BY PROTECTIVE PAYEE (PPV)	0	0	0	0	0	0

Note: The figures above represent outcomes reported throughout the month. A Temporary Assistance (TA) participant may be included in one or more of the reporting categores during a given month. The process of drug testing TA participants involves a number of steps. For example, a participant may be referred for testing one month, scheduled to test the following month, and receive test results the month after being tested. Thus, results will not equal referrals in any given month.

### **SNAP**

Figure 3
SNAP Households

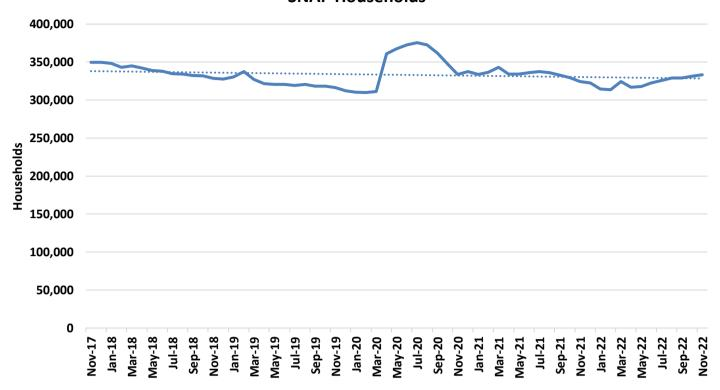
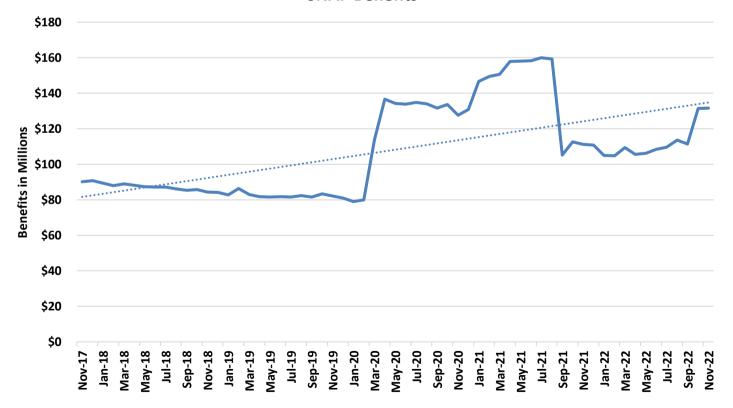


Figure 4
SNAP Benefits



## TABLE 7 SNAP PROGRAM PARTICIPATION NOVEMBER 2022

					CHANGE FROM	CHANGE FROM	CHANGE FROM
	NOV-2022	OCT-2022	SEP-2022	NOV-2021	LAST MONTH	2 MONTHS AGO	LAST YEAR
APPLICATIONS RECEIVED	51,817	54,076	50,051	52,261	-4.2%	3.5%	-0.8%
APPLICATIONS APPROVED	35,212	35,206	31,970	29,376	0.0%	10.1%	19.9%
APPLICATIONS REJECTED	16,919	17,069	17,555	25,536	-0.9%	-3.6%	-33.7%
APPLICATIONS EXPEDITED	12,561	13,412	11,677	12,192	-6.3%	7.6%	3.0%
AVERAGE DAYS TO PROCESS	14	14	15	21	2.5%	-3.6%	-31.8%
HOUSEHOLDS RECEIVING	333,138	331,637	329,243	324,287	0.5%	1.2%	2.7%
PERSONS RECEIVING	675,463	673,306	670,276	661,436	0.3%	0.8%	2.1%
CHILDREN	277,936	277,658	277,155	273,278	0.1%	0.3%	1.7%
DISABLED	96,462	96,704	96,764	103,098	-0.3%	-0.3%	-6.4%
ADULTS AGES 18-59	215,584	214,087	212,381	202,024	0.7%	1.5%	6.7%
ADULTS AGE 60+	85,481	84,857	83,976	83,036	0.7%	1.8%	2.9%
	in a second						
TOTAL BENEFITS ISSUED	\$131,603,681	\$131,410,666	\$111,349,389	\$111,226,423	0.1%	18.2%	18.3%
AVERAGE VALUE OF BENEFITS	Accommonance						
PER HOUSEHOLD	\$395.04	\$396.25	\$338.20	\$342.99	-0.3%	16.8%	15.2%
PER PERSON	\$194.83	\$195.17	\$166.12	\$168.16	-0.2%	17.3%	15.9%

## TABLE 8 SNAP APPLICATIONS NOVEMBER 2022

					EXPEDITED
	RECEIVED	APPROVED	REJECTED	PROCESSED	APPLICATIONS
STATEWIDE	51,817	35,212	16,919	52,131	12,561
ADAIR	172	108	76	184	31
ANDREW	78	48	28	76	23
ATCHISON	28	16	11	27	3
AUDRAIN	216	150	65	215	33
BARRY	360	241	102	343	56
BARTON	108	77	27	104	20
BATES	109	73	42	115	24
BENTON	178	123	64	187	44
BOLLINGER	136	84	41	125	29
BOONE	1,231	825	448	1,273	306
BUCHANAN	1,059	696	378	1,074	283
BUTLER	637	454	188	642	143
CALDWELL	61	41	14	55	10
CALLAWAY	293	183	103	286	59
CAMDEN	308	222	107	329	76
CAPE GIRARDEAU	708	461	263	724	159
CARROLL	59	47	24	71	8
CARTER	93	62	23	85	15
CASS	521	304	191	495	125
CEDAR	151	100	34	134	31
CHARITON	51	37	11	48	12
CHRISTIAN	450	285	164	449	84
CLARK	42	32	15	47	13
CLAY	1,289	765	475	1,240	272
CLINTON	118	69	28	97	20
COLE	535	369	180	549	146
COOPER	111	76	40	116	24
CRAWFORD	230	158	89	247	51
DADE	48	35	17	52	5
DALLAS	143	122	38	160	19
DAVIESS	50	37	15	52	3
DE KALB	35	23	17	40	7
DENT	147	129	51	180	28
DOUGLAS	120	89	43	132	19
DUNKLIN	591	425	176	601	118
FRANKLIN	725	473	232	705	168
GASCONADE	86	66	26	92	19
GENTRY	43	29	11	40	10
GREENE	2,663	1,772	911	2,683	644
GRUNDY	93	63	24	87	17
HARRISON	75	59	20	79	13
HENRY	230	158	76	234	46
HICKORY	74	45	16	61	11
HOLT	22	13	6	19	5
HOWARD	63	50	16	66	14
HOWELL	483	335	139	474	87
IRON	117	82	38	120	23
JACKSON	7,524	5,088	2,469	7,557	2,174
JASPER	1,367	894	407	1,301	301
JEFFERSON	1,264	868	445	1,313	315
JOHNSON	321	192	151	343	57
KNOX	22	14	7	21	5
LACLEDE	395	277	139	416	73
LAFAYETTE	222	130	79	209	48
LAWRENCE	377	243	125	368	98
LEWIS	54	30	23	53	10
LINCOLN	366	266	129	395	94
LINN	92	63	33	96	19
LIVINGSTON	108	63	50	113	15

# TABLE 8 SNAP APPLICATIONS NOVEMBER 2022

					EXPEDITED
	RECEIVED	APPROVED	REJECTED	PROCESSED	APPLICATIONS
MACON	102	62	30	92	19
MADISON	154	101	56	157	28
MARIES	43	26	23	49	4
MARION	302	217	107	324	73
MCDONALD	205	149	79	228	39
MERCER	15	13	7	20	8
MILLER	237	164	78	242	49
MISSISSIPPI	223	157	64	221	46
MONITEAU	78 71	59	32	91	15
MONROE	81	48 52	27 31	75 83	10 15
MONTGOMERY	203		55		40
MORGAN NEW MADRID	253	143 171	77	198 248	64
NEWTON	510	333	153	486	101
NODAWAY	100	69	32	101	15
OREGON	141	102	46	148	27
OSAGE	55	33	20	53	8
OZARK	102	68	27	95	15
PEMISCOT	340	236	91	327	86
PERRY	114	88	31	119	24
PETTIS	405	280	150	430	91
PHELPS	405	264	119	383	84
PIKE	127	87	32	119	28
PLATTE	343	201	151	352	79
POLK	245	162	82	244	48
PULASKI	398	232	157	389	82
PUTNAM	19	16	10	26	2
RALLS	50	34	19	53	12
RANDOLPH	240	161	84	245	43
RAY	148	80	53	133	20
REYNOLDS	98	67	10	77	18
RIPLEY	210	154	48	202	45
SALINE	217	139	65	204	39
SCHUYLER	28	18	10	28	1
SCOTLAND	24	11	8	19	0
SCOTT	580	417	162	579	127
SHANNON	128	90	32	122	21
SHELBY	44	29	11	40	9
ST CHARLES	1,084	721	445	1,166	270
ST CLAIR	91	74	23	97	14
ST FRANCOIS	751	512	251	763	173
ST LOUIS CITY	5,050	3,680	1,430	5,110	1,546
ST LOUIS COUNTY	7,624	5,311	2,397	7,708	2,005
STE GENEVIEVE	125	81	40	121	22
STODDARD	345	251	115	366	58
STONE	211	131	76	207	44
SULLIVAN	54	34	23	57	8
TANEY	563	354	194	548	118
TEXAS	222	161	63	224	41
VERNON	207	121	79	200	36
WARREN	198	142	61	203	43
WASHINGTON	324	209	89	298	65
WAYNE	159	116	46	162	25
WEBSTER	269	165	93	258	51
WORTH	15	6	9	15	0
WRIGHT	219	161	51	212	42
NOT AVAILABLE	16	10	5	15	0

## TABLE 9 SNAP PARTICIPATION NOVEMBER 2022

	HOUSEHOLDS	PERSONS	TOTAL BENEFITS ISSUED	AVERAGE BENEFITS PER HOUSEHOLD	AVERAGE BENEFITS PER PERSON
STATEWIDE	333,138	675,463	\$131,603,681	\$395.04	\$194.83
ADAIR	1,217	2,437	\$452,236	\$371.60	\$185.57
ANDREW	449	1,000	\$186,510	\$415.39	\$185.57
	166	355			
ATCHISON			\$63,635	\$383.34	\$179.25
AUDRAIN	1,328	2,700	\$511,262	\$384.99	\$189.36
BARRY	2,302	4,954	\$929,739	\$403.88	\$187.67
BARTON	678	1,497	\$275,877	\$406.90	\$184.29
BATES	768	1,570	\$295,505	\$384.77	\$188.22
BENTON	1,249	2,430	\$450,836	\$360.96	\$185.53
BOLLINGER	825	1,789	\$325,894	\$395.02	\$182.17
BOONE	7,737	15,664	\$3,062,938	\$395.88	\$195.54
BUCHANAN	6,605	13,269	\$2,617,614	\$396.31	\$197.27
BUTLER	4,379	8,725	\$1,657,647	\$378.54	\$189.99
CALDWELL	358	772	\$139,887	\$390.74	\$181.20
CALLAWAY	1,838	3,838	\$732,255	\$398.40	\$190.79
CAMDEN	1,642	3,424	\$654,604	\$398.66	\$191.18
CAPE GIRARDEAU	4,456	9,083	\$1,765,771	\$396.27	\$194.40
CARROLL	381	742	\$133,575	\$350.59	\$180.02
CARTER	523	1,170	\$209,266	\$400.13	\$178.86
CASS	3,259	6,836	\$1,311,813	\$402.52	\$178.80
CEDAR	959	2,001	\$367,205	\$382.90	\$183.51
CHARITON	290	599	\$99,592	\$343.42	\$166.26
CHRISTIAN	2,686	6,074	\$1,146,372	\$426.80	\$188.73
CLARK	297	698	\$118,445	\$398.80	\$169.69
CLAY	7,343	15,933	\$3,130,347	\$426.30	\$196.47
CLINTON	605	1,357	\$246,815	\$407.96	\$181.88
COLE	3,479	7,289	\$1,413,025	\$406.16	\$193.86
COOPER	725	1,455	\$268,623	\$370.51	\$184.62
CRAWFORD	1,612	3,349	\$611,225	\$379.17	\$182.51
DADE	399	807	\$142,222	\$356.45	\$176.24
DALLAS	998	2,140	\$385,390	\$386.16	\$180.09
DAVIESS	338	753	\$128,664	\$380.66	\$170.87
DE KALB	340	633	\$108,780	\$319.94	\$171.85
DENT	1,200	2,503	\$451,324	\$376.10	\$180.31
DOUGLAS	852	1,798	\$328,240	\$385.26	\$182.56
DUNKLIN	3,848	7,894	\$1,505,094	\$391.14	\$190.66
FRANKLIN	4,255	8,772	\$1,698,929	\$399.28	\$193.68
GASCONADE	576	1,202	\$206,343	\$358.23	\$193.08
GENTRY	234	486			
			\$91,015	\$388.95	\$187.27
GREENE	16,631	32,502	\$6,333,546	\$380.83	\$194.87
GRUNDY	583	1,207	\$207,995	\$356.77	\$172.32
HARRISON	448	969	\$169,812	\$379.05	\$175.24
HENRY	1,504	2,902	\$538,053	\$357.75	\$185.41
HICKORY	566	1,213	\$210,586	\$372.06	\$173.61
HOLT	168	358	\$61,854	\$368.18	\$172.78
HOWARD	369	792	\$144,076	\$390.45	\$181.91
HOWELL	3,459	7,373	\$1,350,029	\$390.29	\$183.10
IRON	880	1,754	\$328,604	\$373.41	\$187.35
JACKSON	46,709	94,647	\$19,114,920	\$409.23	\$201.96
JASPER	8,350	17,064	\$3,239,772	\$388.00	\$189.86
JEFFERSON	8,379	17,292	\$3,410,667	\$407.05	\$197.24
JOHNSON	1,780	3,657	\$696,276	\$391.17	\$190.40
KNOX	163	3,037	\$62,137	\$381.21	\$180.63
LACLEDE	2,402	5,246		\$407.92	\$186.77
		<del>-</del>	\$979,815		
LAFAYETTE	1,418	2,948	\$551,364	\$388.83	\$187.03
LAWRENCE	2,247	4,825	\$908,128	\$404.15	\$188.21
LEWIS	343	731	\$124,934	\$364.24	\$170.91
LINCOLN	2,405	5,211	\$1,018,506	\$423.50	\$195.45
LINN	646	1,287	\$230,379	\$356.62	\$179.00
LIVINGSTON	684	1,318	\$238,945	\$349.34	\$181.29

## TABLE 9 SNAP PARTICIPATION NOVEMBER 2022

	HOUSEHOLDS	PERSONS	TOTAL BENEFITS ISSUED	AVERAGE BENEFITS PER HOUSEHOLD	AVERAGE BENEFITS PER PERSON
MACON	635	1,315	\$231,530	\$364.61	\$176.07
MADISON	1,010	1,985	\$359,934	\$356.37	\$170.07
MARIES	339	696	\$134,239	\$395.98	\$192.87
MARION	1,862	3,702	\$697,438	\$374.56	\$188.39
MCDONALD	1,330	3,152	\$579,979	\$436.07	\$184.00
MERCER	123	253	\$44,786	\$364.12	\$177.02
MILLER	1,348	2,861	\$529,346	\$392.69	\$185.02
MISSISSIPPI	1,480	2,860	\$546,093	\$368.98	\$190.94
MONITEAU	465	1,061	\$185,237	\$398.36	\$174.59
MONROE	365	737	\$130,886	\$358.59	\$177.59
MONTGOMERY	598	1,191	\$222,691	\$372.39	\$186.98
MORGAN	1,298	2,734	\$502,746	\$387.32	\$183.89
NEW MADRID	1,713	3,318	\$632,029	\$368.96	\$190.49
NEWTON	3,122	7,034	\$1,309,406	\$419.41	\$186.15
NODAWAY	609	1,218	\$204,959	\$336.55	\$168.27
OREGON	1,105	2,269	\$413,781	\$374.46	\$182.36
OSAGE	306	648	\$120,029	\$392.25	\$185.23
OZARK	683	1,392	\$260,019	\$380.70	\$186.80
PEMISCOT	2,388	4,802	\$931,489	\$390.07	\$193.98
PERRY	752	1,560	\$302,301	\$402.00	\$193.78
PETTIS	2,725	5,915	\$1,117,513	\$410.10	\$188.93
PHELPS	2,480	4,859	\$924,838	\$372.92	\$190.34
PIKE	892	1,885	\$340,866	\$382.14	\$180.83
PLATTE	1,892	4,294	\$850,476	\$449.51	\$198.06
POLK	1,751	3,752	\$690,567	\$394.38	\$184.05
PULASKI	2,174	4,742	\$891,958	\$410.28	\$188.10
PUTNAM	213	401	\$67,822	\$318.41	\$169.13
RALLS	370	818	\$147,054	\$397.44	\$179.77
RANDOLPH	1,609	3,231	\$612,262	\$380.52	\$189.50
RAY	917	2,055	\$385,743	\$420.66	\$187.71
REYNOLDS	620	1,214	\$224,080	\$361.42	\$184.58
RIPLEY	1,362	2,792	\$513,709	\$377.17	\$183.99
SALINE	1,282	2,639	\$491,168	\$383.13	\$186.12
SCHUYLER	200	401	\$66,625	\$333.13	\$166.15
SCOTLAND	158	321	\$57,813	\$365.91	\$180.10
SCOTT	3,775	7,420	\$1,432,809	\$379.55	\$193.10
SHANNON	812	1,744	\$314,436	\$387.24	\$180.30
SHELBY	265	566	\$98,431	\$371.44	\$173.91
ST CHARLES	7,207	14,917	\$2,942,977	\$408.35	\$197.29
ST CLAIR	653	1,268	\$233,842	\$358.10	\$184.42
ST FRANCOIS	5,210	10,179	\$1,934,294	\$371.27	\$190.03
ST LOUIS CITY	35,198	62,399	\$12,779,722	\$363.08	\$204.81
ST LOUIS COUNTY STE GENEVIEVE	49,736	102,280	\$20,724,913	\$416.70	\$202.63
	620 2,313	1,312	\$242,362	\$390.91	\$184.73
STODDARD STONE		4,456	\$819,842	\$354.45	\$183.99
SULLIVAN	1,280 318	2,826 662	\$523,531 \$127,633	\$409.01 \$401.36	\$185.26 \$192.80
TANEY	3,251	6,646	\$1,264,604	\$388.99	\$192.80
TEXAS	1,552	3,284	\$589,182	\$379.63	\$179.41
VERNON	1,402	2,843	\$527,433	\$379.63	\$179.41
WARREN	1,402	2,943	\$527,433	\$412.78	\$185.52
WASHINGTON	2,238	4,564	\$866,607	\$387.22	\$189.88
WAYNE	1,157	2,241	\$415,812	\$359.39	\$185.55
WEBSTER			\$682,360	\$422.51	\$186.69
WORTH	1,615	3,655 169	\$29,475	\$422.51	\$174.41
WRIGHT	1,467	3,123	\$565,112	\$373.10	\$174.41
VVINGITI	81	3,123	\$42,845	\$528.95	\$180.95

### TABLE 10 SNAP PERSONS NOVEMBER 2022

	CHILDREN	DISABLED	ADULTS AGE 18-59	ADULTS AGE 60+	TOTAL PERSONS
STATEWIDE	277,936	96,462	215,584	85,481	675,463
ADAIR	927	446	775	289	2,437
ANDREW	413	131	322	134	1,000
ATCHISON	148	45	98	64	355
AUDRAIN	1,099	452	834	315	2,700
BARRY	2,050	652	1,541	711	4,954
BARTON	602	215	488	192	1,497
BATES	587	228	502	253	1,570
BENTON	869	445	685	431	2,430
BOLLINGER	707	254	577	251	1,789
BOONE	6,547	2,546	4,876	1,695	15,664
BUCHANAN	5,474	1,982	4,341	1,472	13,269
BUTLER	3,364	1,458	2,725	1,178	8,725
CALDWELL	310	110	252	100	772
CALLAWAY	1,574	629	1,220	415	3,838
CAMDEN	1,349	468	1,111	496	3,424
	- <del></del>				
CAPE GIRARDEAU	3,862	1,283	2,972	966	9,083
CARROLL	264	137	221	120	742
CARTER	483	168	358	161	1,170
CASS	2,985	895	2,148	808	6,836
CEDAR	761	338	605	297	2,001
CHARITON	242	102	161	94	599
CHRISTIAN	2,634	695	1,955	790	6,074
CLARK	317	96	207	78	698
CLAY	7,074	1,887	5,144	1,828	15,933
CLINTON	586	171	430	170	1,357
COLE	3,184	1,105	2,335	665	7,289
COOPER	587	246	404	218	1,455
CRAWFORD	1,293	552	1,062	442	3,349
DADE	298	142	228	139	807
DALLAS	829	362	621	328	2,140
DAVIESS	307	101	231	114	753
DE KALB	225	105	176	127	633
DENT	932	450	765	356	2,503
DOUGLAS	691	259	552	296	1,798
DUNKLIN	3,196	1,378	2,286	1,034	7,894
FRANKLIN	3,555	1,322	2,814	1,081	8,772
GASCONADE	449	214	371	168	1,202
GENTRY	203	76	137	70	486
GREENE	12,445	5,458	10,605	3,994	32,502
GRUNDY	460	212	366	169	1,207
HARRISON	391	163	248	167	969
HENRY	1,068	518	861	455	2,902
HICKORY	443	196	351	223	1,213
HOLT	141	51	111	55	358
HOWARD	330	121	240	101	792
HOWELL	2,886	1,183	2,304	1,000	7,373
IRON	618	310	558	268	1,754
JACKSON	41,298	11,192	31,454	10,703	94,647
JASPER	7,096	2,597	5,364	2,007	17,064
JEFFERSON	7,180	2,449	5,723	1,940	17,292
JOHNSON	1,466	554	1,245	392	3,657
KNOX	1,466	51	1,243	48	3,637
LACLEDE	2,184	809	1,577	676	5,246
	<del> </del>				
LAFAYETTE	1,233	478	886	351	2,948
LAWRENCE	1,975	727	1,522	601	4,825
LEWIS	292	125	206	108	731
LINCOLN	2,280	813	1,591	527	5,211
LINN	454	243	381	209	1,287
LIVINGSTON	500	230	384	204	1,318

### TABLE 10 SNAP PERSONS NOVEMBER 2022

			ADULTS	ADULTS	TOTAL
	CHILDREN	DISABLED	AGE 18-59	AGE 60+	PERSONS
MACON	511	202	432	170	1,315
MADISON	706	335	614	330	1,985
MARIES	254	138	204	100	696
MARION	1,435	650	1,138	479	3,702
MCDONALD	1,467	365	971	349	3,152
MERCER	101	34	69	49	253
MILLER	1,163	406	868	424	2,861
MISSISSIPPI	1,105	415	872	468	2,860
MONITEAU	458	151	319	133	1,061
MONROE	287	132	209	109	737
MONTGOMERY	455	207	363	166	1,191
MORGAN	1,042	434	814	444	2,734
NEW MADRID	1,282	551	1,001	484	3,318
NEWTON	3,060	862	2,311	801	7,034
NODAWAY	476	216	356	170	1,218
OREGON	806	428	662	373	2,269
OSAGE	257	103	213	75	648
OZARK	487	211	455	239	1,392
PEMISCOT	1,986	776	1,429	611	4,802
PERRY	644	233	484	199	1,560
PETTIS	2,655	773	1,722	765	5,915
PHELPS	1,827	843	1,512	677	4,859
PIKE	782	286	526	291	1,885
PLATTE	2,081	453	1,367	393	4,294
POLK	1,462	656	1,107	527	3,752
PULASKI	1,969	683	1,565	525	4,742
PUTNAM	142	60	111	88	401
RALLS	344	132	252	90	818
RANDOLPH	1,277	544	995	415	3,231
RAY	910	273	634	238	2,055
REYNOLDS	428	200	375	211	1,214
RIPLEY	1,050	446	859	437	2,792
SALINE	1,114	444	765	316	2,639
SCHUYLER	141	72	115	73	401
SCOTLAND	116	58	101	46	321
SCOTT	2,974	1,254	2,204	988	7,420
SHANNON	650	215	568	311	1,744
SHELBY	236	90	172	68	566
ST CHARLES	6,477	2,155	4,548	1,737	14,917
ST CLAIR	445	225	355	243	1,268
ST FRANCOIS	3,768	1,888	3,191	1,332	10,179
ST LOUIS CITY	23,157	8,896	20,320	10,026	62,399
ST LOUIS COUNTY	44,803	12,211	33,768	11,498	102,280
STE GENEVIEVE	548	202	395	167	1,312
STODDARD	1,647	779	1,326	704	4,456
STONE	1,151	354	935	386	2,826
SULLIVAN	277	101	195	89	662
TANEY	2,574	910	2,181	981	6,646
TEXAS	1,277	526	1,000	481	3,284
VERNON	1,076	548	869	350	2,843
WARREN	1,276	440	886	341	2,943
WASHINGTON	1,711	793	1,459	601	4,564
WAYNE	762	429	652	398	2,241
WEBSTER	1,574	506	1,121	454	3,655
WORTH	71	22	48	28	169
WRIGHT	1,225	494	919	485	3,123
NOT AVAILABLE	119	27	71	483	221
INOT AVAILABLE	119	27	/1	4	221

This page is intentionally left blank.

### **MO HEALTHNET**

## TABLE 11 MO HEALTHNET ELIGIBILITY NOVEMBER 2022

	NOV-2022	OCT-2022	SEP-2022	NOV-2021	CHANGE FROM LAST MONTH	CHANGE FROM 2 MONTHS AGO	CHANGE FROM LAST YEAR
** APPLICATIONS		000					
MAGI							
APPLICATIONS RECEIVED	26,919	14,962	15,591	38,001	79.9%	72.7%	-29.2%
APPLICATIONS APPROVED	11,951	11,417	17,311	7,286	4.7%	-31.0%	64.0%
APPLICATIONS REJECTED	4,688	3,167	4,473	2,195	48.0%	4.8%	113.6%
APPLICATIONS WITHDRAWN	5,204	5,157	9,142	4,434	0.9%	-43.1%	17.4%
APPLICATIONS PENDING	6,575	3,081	6,018	40,479	113.4%	9.3%	-83.8%
AVERAGE DAYS TO PROCESS	8	17	41	44	-51.0%	-80.2%	-81.5%
NON-MAGI							
APPLICATIONS RECEIVED	7,432	6,931	8,077	5,481	7.2%	-8.0%	35.6%
APPLICATIONS APPROVED	2,032	2,272	2,329	2,112		-12.8%	-3.8%
APPLICATIONS REJECTED	3,596	3,968	4,878	4,151		-26.3%	-13.4%
APPLICATIONS PENDING	9,345	7,661	7,145	9,281	22.0%	30.8%	0.7%
AVERAGE DAYS TO PROCESS	54	57	70	69	-4.4%	-22.9%	-21.7%
мнсс							
APPLICATIONS RECEIVED	54	81	78	67	-33.3%	-30.8%	-19.4%
APPLICATIONS APPROVED	57	65	74	61	-12.3%	-23.0%	-6.6%
DEPT. OF MENTAL HEALTH	0	0	0	0	0.0%	0.0%	0.0%
JUVENILE COURT	17	17	29	21	0.0%	-41.4%	-19.0%
DIV. OF YOUTH SERVICES	40	48	45	40	-16.7%	-11.1%	0.0%
VOLUNTARY PLACEMENTS	0	0	0	0	0.0%	0.0%	0.0%
APPLICATIONS REJECTED	5	7	3	5	-28.6%	66.7%	0.0%
APPLICATIONS PENDING	7	15	6	5	-53.3%	16.7%	40.0%
** PERSONS ELIGIBLE/PAYMENTS							
MHK NON-CHIP POVERTY CHILDREN	331,608	331,279	330,374	336,926	0.1%	0.4%	-1.6%
MHK CHIP NO COST CHILDREN	381	439	449	638	-13.2%	-15.1%	-40.3%
MHK CHIP PREMIUM CHILDREN	28,777	28,688	28,568	32,483	0.3%	0.7%	-11.4%
MHF PARENTS/CARETAKERS	111,873	111,533	110,048	97,405	0.3%	1.7%	14.9%
MHF CHILDREN	222,971	222,703	221,527	204,277	0.1%	0.7%	9.2%
TMH PARENTS/CARETAKERS	35	57	52	9	-38.6%	-32.7%	288.9%
TMH CHILDREN	191	220	186	35	-13.2%	2.7%	445.7%
MHK/MHF/TMH FAMILIES	328,841	327,658	325,419	304,903	0.4%	1.1%	7.9%
MHK/MHF/TMH PARENTS/CARETAKERS	111,908	111,590	110,100	97,414	0.3%	1.6%	14.9%
MHK/MHF/TMH CHILDREN	583,928	583,329	581,104	574,359	0.1%	0.5%	1.7%
NEWBORNS	109,372	106,274	103,503	80,204	2.9%	5.7%	36.4%
SHOW ME HEALTHY BABIES	5,342	5,212	5,177	6,190	2.5%	3.2%	-13.7%
PE FOR KIDS	268	267	350	226	0.4%	-23.4%	18.6%
MO HEALTHNET FOR PREG WOMEN	35,582	35,606	36,878	66,379	-0.1%	-3.5%	-46.4%
ADULT EXPANSION	288,352	277,765	263,380	21,394	3.8%	9.5%	247.8%

## TABLE 11 MO HEALTHNET ELIGIBILITY NOVEMBER 2022

	NOV-2022	OCT-2022	SEP-2022	NOV-2021	CHANGE FROM LAST MONTH	CHANGE FROM 2 MONTHS AGO	CHANGE FROM LAST YEAR
** PERSONS ELIGIBLE/PAYMENTS							
EXTENDED WOMEN'S HEALTH	4,719	4,754	4,798	10,929	-0.7%	-1.6%	-56.8%
UNINSURED WOMEN'S HEALTH	9,415	9,394	9,424	33,379	0.2%	-0.1%	-71.8%
BCCT	2,234	2,227	2,236	2,293	0.3%	-0.1%	-2.6%
BCCT-PRESUMPTIVE ELIGIBILITYS	20	32	31	37	-37.5%	-35.5%	-45.9%
мнсс	1,597	1,566	1,548	1,286	2.0%	3.2%	24.2%
DEPT. OF MENTAL HEALTH	0	0	0	0	0.0%	0.0%	0.0%
JUVENILE COURT	143	142	157	167	0.7%	-8.9%	-14.4%
DIV. OF YOUTH SERVICES	1,454	1,424	1,391	1,119	2.1%	4.5%	29.9%
VOLUNTARY PLACEMENTS	0	0	0	0	0.0%	0.0%	0.0%
SSI-SP	15	15	15	16	0.0%	0.0%	-6.3%
SSI-SP PAYMENTS	\$364	\$364	\$364	\$333	0.0%	0.0%	9.3%
SP ONLY	5	5	5	5	0.0%	0.0%	0.0%
SP ONLY PAYMENTS	\$296	\$296	\$296	\$296	0.0%	0.0%	0.0%
BLIND PENSION	2,480	2,490	2,510	2,601	-0.4%	-1.2%	-4.7%
BLIND PENSIONS PAYMENTS	\$1,859,054	\$1,866,240	\$1,879,740	\$1,949,250	-0.4%	-1.1%	-4.6%
SUPPLEMENTAL AID TO BLIND	1,007	1,012	1,016	1,047	-0.5%	-0.9%	-3.8%
SUPPLEMENTAL AID TO BLIND PYMTS	\$623,335	\$624,936	\$627,842	\$642,549	-0.3%	-0.7%	-3.0%
SPENDDOWN	30,724	30,829	30,851	31,855	-0.3%	-0.4%	-3.6%
NON-SPENDDOWN	181,854	181,709	181,391	177,952	0.1%	0.3%	2.2%
TICKET TO WORK NON-PREMIUM	392	390	384	379	0.5%	2.1%	3.4%
TICKET TO WORK PREMIUM	1,713	1,721	1,732	1,860	-0.5%	-1.1%	-7.9%
NURSING CARE	6,493	6,505	6,503	6,610	-0.2%	-0.2%	-1.8%
RCF-II	4,746	4,793	4,798	4,837	-1.0%	-1.1%	-1.9%
RCF-I	1,620	1,585	1,582	1,649	2.2%	2.4%	-1.8%
SNF-ICF	127	127	123	124	0.0%	3.3%	2.4%
NURSING CARE PAYMENTS	\$1,952,182	\$1,964,239	\$1,968,885	\$1,980,946	-0.6%	-0.8%	-1.5%
RCF-II	\$1,578,881	\$1,599,417	\$1,605,665	\$1,606,608	-1.3%	-1.7%	-1.7%
RCF-I	\$323,102	\$314,843	\$315,001	\$326,281	2.6%	2.6%	-1.0%
SNF-ICF	\$50,199	\$49,979	\$48,219	\$48,057	0.4%	4.1%	4.5%
QMB	13,349	13,367	13,376	13,385	-0.1%	-0.2%	-0.3%
SLMB	23,223	23,205	23,162	23,017	0.1%	0.3%	0.9%
VENDOR	35,355	35,216	35,149	35,949	0.4%	0.6%	-1.7%

### TABLE 12 MAGI APPLICATIONS HOW RECEIVED NOVEMBER 2022

	FFM	ONLINE	PHONE	PAPER/FAX	TOTAL
STATEWIDE	13,927	8,345	1,907	2,740	26,919
ADAIR	61	38	6	28	133
ANDREW	38	13	7	3	61
ATCHISON	12	6	0	16	34
AUDRAIN	47	25	10	18	100
BARRY	93	58	18	24	193
BARTON	30	13	1	10	54
BATES	41	23	2	10	76
BENTON	45	43	10	30	128
BOLLINGER	23	43	4	19	50
BOONE	360	270	36	66	732
		_	<del>-</del>	63	
BUCHANAN	133	150	23		369
BUTLER	84	98	20	30	232
CALLANAN	24	13	3	6	46
CALLAWAY	84	54	22	16	176
CAMDEN	144	66	15	28	253
CAPE GIRARDEAU	155	72	22	63	312
CARROLL	14	15	3	3	35
CARTER	10	16	1	4	31
CASS	230	124	18	34	406
CEDAR	28	31	9	11	79
CHARITON	21	11	2	3	37
CHRISTIAN	184	105	20	34	343
CLARK	16	5	2	7	30
CLAY	568	271	76	62	977
CLINTON	32	17	4	7	60
COLE	119	92	23	27	261
COOPER	26	14	1	7	48
CRAWFORD	45	43	6	11	105
DADE	32	9	2	2	45
DALLAS	44	27	8	10	89
DAVIESS	16	8	2	4	30
DE KALB	12	9	0	6	27
DENT	33	25	2	17	77
DOUGLAS	20	20	2	16	58
DUNKLIN	53	44	13	40	150
FRANKLIN	232	154	22	37	445
GASCONADE	38	14	2	5	59
GENTRY	15	7	2	1	25
GREENE					1,404
GRUNDY	681	553 17	86	84 10	
HARRISON	16		2		45
	20	10	1	11	42
HENRY	44	37	5	11	97
HICKORY	20	22	4	5	51
HOLT	10	2	0	0	12
HOWARD	28	10	1	5	44
HOWELL	101	60	11	34	206
IRON	19	18	4	6	47
JACKSON	1,701	1,382	289	282	3,654
JASPER	266	196	50	80	592
JEFFERSON	467	208	66	55	796
JOHNSON	105	82	4	8	199
KNOX	10	4	1	5	20
LACLEDE	79	90	17	22	208
LAFAYETTE	63	41	12	7	123
LAWRENCE	104	62	12	32	210
LEWIS	20	6	3	5	34
LINCOLN	108	77	11	19	215
			0	8	35
	16	111	111		
LINN	16 24	11			
LINN LIVINGSTON	24	19	2	13	58
LINN					

### TABLE 12 MAGI APPLICATIONS HOW RECEIVED NOVEMBER 2022

	FFM	ONLINE	PHONE	PAPER/FAX	TOTAL
MARION	36	41	7	12	96
MCDONALD	52	51	8	10	121
MERCER	10	1	0	1	12
MILLER	68	44	6	21	139
MISSISSIPPI	28	24	5	17	74
MONITEAU	29	25	8	3	65
MONROE	11	11	5	4	31
MONTGOMERY	23	13	5	5	46
MORGAN	62	43	9	17	131
NEW MADRID	36	29	4	21	90
NEWTON	149	96	18	27	290
NODAWAY	39	20	7	6	72
OREGON	25	14	7	14	60
OSAGE	27	8	4	4	43
OZARK	23	6	5	8	42
PEMISCOT	40	19	9	21	89
PERRY	31	15	4	8	58
PETTIS	79	71	23	32	205
PHELPS	96	76	18	27	217
PIKE	32	17	2	12	63
PLATTE	257	102	18	17	394
POLK	44	37	13	17	111
PULASKI	88	67	7	27	189
PUTNAM	16	3	4	4	27
RALLS	22	13	4	6	45
RANDOLPH	38	40	6	19	103
RAY	45	14	4	17	80
REYNOLDS	4	6	0	5	15
RIPLEY	29	19	2	15	65
SALINE	41	32	8	17	98
SCHUYLER	6	5	1	4	16
SCOTLAND	11	0	3	1	15
SCOTT	78	35	14	31	158
SHANNON	30	14	4	11	59
SHELBY	11	7	2	3	23
ST CHARLES	822	266	57	54	1,199
ST CLAIR	20	13	4	8	45
ST FRANCOIS	137	81	33	52	303
ST LOUIS CITY	727	488	110	135	1,460
ST LOUIS COUNTY	2,558	964	308	301	4,131
STE GENEVIEVE	34	16	6	10	66
STODDARD	67	38	13	16	134
STONE	96	45	15	15	171
SULLIVAN	17	1	3	8	29
TANEY	175	117	32	27	351
TEXAS	42	31	5	21	99
VERNON	43	28	4	21	96
WARREN	62	45	10	10	127
WASHINGTON	59	28	8	28	123
WAYNE	26	30	3	14	73
WEBSTER	73	63	15	21	172
WORTH	4	0	0	2	6
WRIGHT	58	31	10	14	113
NOT AVAILABLE	143	90	13	18	264

### TABLE 13 MAGI APPLICATIONS NOVEMBER 2022

	RECEIVED	APPROVED	REJECTED	PROCESSED	WITHDRAWN
STATEWIDE	26,919	11,951	4,688	16,639	5,204
ADAIR	133	59	30	89	16
ANDREW	61	23	14	37	15
ATCHISON	34	17	6	23	6
AUDRAIN	100	49	17	66	20
BARRY	193	82	39	121	35
BARTON	54	19	8	27	10
BATES	76	36	12	48	15
BENTON	128	51	28	79	31
BOLLINGER	50	20	16	36	12
BOONE	732	366	106	472	131
BUCHANAN	369	170	64	234	69
BUTLER	232	101	38	139	53
CALDWELL	46	19	6	25	4
CALLAWAY	176	78	23	101	34
CAMDEN	253	111	34	145	46
CAPE GIRARDEAU	312	146	55	201	55
CARROLL	35	19	2	21	10
CARTER	31	15	5	20	9
CASS	406	176	68	244	81
CASS	79	35	10	45	21
		12		17	
CHARITON	37		5		9
CHRISTIAN	343	148	61	209	67
CLARK	30	14	6	20	5
CLAY	977	403	149	552	215
CLINTON	60	29	9	38	13
COLE	261	120	48	168	45
COOPER	48	20	10	30	9
CRAWFORD	105	47	16	63	11
DADE	45	19	10	29	6
DALLAS	89	42	14	56	18
DAVIESS	30	10	6	16	3
DE KALB	27	14	7	21	8
DENT	77	43	19	62	17
DOUGLAS	58	28	6	34	12
DUNKLIN	150	62	35	97	32
FRANKLIN	445	202	61	263	95
GASCONADE	59	28	11	39	16
GENTRY	25	11	8	19	4
GREENE	1,404	665	215	880	267
GRUNDY	45	17	6	23	13
HARRISON	42	17	7	24	3
HENRY	97	47	19	66	18
HICKORY	51	23	11	34	4
HOLT	12	7	1	8	2
HOWARD	44	18	5	23	10
HOWELL	206	106	33	139	34
IRON	47	24	6	30	15
JACKSON	3,654	1,673	690	2,363	699
JASPER	592	290	99	389	119
JEFFERSON	796	354	91	445	162
JOHNSON	199	106	21	127	28
KNOX	20	12	6	18	3
LACLEDE			32		
LAFAYETTE	208 123	100 45	20	132 65	41
LAWRENCE	210	85	38	123	19
					36
LEWIS	34	24	3	27	8
LINCOLN	215	91	32	123	53
LINN	35	18	7	25	7
LIVINGSTON	58	21	6	27	16
MACON	59	27	8	35	15
MADISON	55	27	7	34	11
MARIES	43	14	8	22	18

### TABLE 13 MAGI APPLICATIONS NOVEMBER 2022

	RECEIVED	APPROVED	REJECTED	PROCESSED	WITHDRAWN
MARION	96	57	12	69	14
MCDONALD	121	60	21	81	30
MERCER	12	8	1	9	5
MILLER	139	58	22	80	31
MISSISSIPPI	74	18	13	31	18
MONITEAU	65	30	7	37	18
MONROE	31	19	8	27	6
MONTGOMERY	46	23	6	29	6
MORGAN	131	56	25	81	22
NEW MADRID	90	43	16	59	18
NEWTON	290	130	63	193	42
NODAWAY	72	35	7	42	13
OREGON	60	24	15	39	10
OSAGE	43	17	13	30	8
OZARK	42	18	11	29	3
PEMISCOT	89	36	14	50	23
PERRY	58	23	13	36	18
PETTIS	205	92	32	124	49
PHELPS	217	86	34	120	48
PIKE	63	25	9	34	16
PLATTE	394	167	68	235	68
POLK	111	42	28	70	23
PULASKI	189	97	27	124	40
PUTNAM	27	15	2	17	7
RALLS	45	25	8	33	13
RANDOLPH	103	46	19	65	26
RAY	80	34	19	53	14
REYNOLDS	15	10	4	14	1
RIPLEY	65	24	13	37	15
SALINE	98	43	20	63	15
SCHUYLER	16	6	1	7	4
SCOTLAND	15	6	5	11	4
SCOTT	158	70	29	99	36
SHANNON	59	20	10	30	18
SHELBY	23	12	6	18	3
ST CHARLES	1,199	531	186	717	204
ST CLAIR	45	19	130	32	9
ST FRANCOIS	303	154	51	205	45
ST LOUIS CITY	1,460	693	249	942	260
ST LOUIS COUNTY	4,131		774		784
STE GENEVIEVE	4,131	1,727 27	13	2,501 40	16
STODDARD	134	68	22	90	27
STONE	171	71	37	108	32
SULLIVAN	29	11	5	16	8
TANEY	351	149	58	207	70
TEXAS	99	52	18	70	
VERNON	96	35	20	55	10 17
WARREN	127	48	20	69	
			19		19
WASHINGTON WAYNE	123	51		70	33
WEBSTER	73	40	8 27	48	17
	172	75		102	41
WORTH	6	3 48	1 18	4	2
WRIGHT	113			66	25
NOT AVAILABLE	264	19	114	133	41

### TABLE 14 NON-MAGI APPLICATIONS NOVEMBER 2022

STATEWIDE 7,422 2,032 3,596 5,622 ADDARDEW 30 10 18 228 ADDARDEW 22 6 15 22 ATCHISON 7 1 1 4 9 9 134 ADDARDEW 22 6 15 22 ATCHISON 7 1 1 4 9 9 134 ADDARDEW 37 7 20 2 22 ATCHISON 37 7 1 1 4 9 9 9 14 12 12 ADDARDEM 38 8 8 14 15 15 15 15 15 15 15 15 15 15 15 15 15		RECEIVED	APPROVED	REJECTED	PROCESSED
ADAR ANDREW 22 6 15 22 ATCHISON 7 1 4 4 5 AUDRAIN 37 7 20 27 AUDRAIN 37 7 20 32 AUDRAIN 37 7 20 32 AUDRAIN 38 8 8 14 BARRY 666 15 33 44 BARRY 666 15 32 33 44 BARRY 666 15 32 5 BARRY 666 15 32 44 BARRY 666 15 32 5 BARRY 67 13 5 BARRY 70 124 BARRY 70 124 BUCHANAN 127 31 55 88 BUTLER 70 24 33 55 BUTLER 70 24 33 55 BUTLER 70 24 33 55 BUTLER 70 24 33 35 CALLAWAY 32 14 23 33 CALLAWAY 32 14 23 33 CAPE GIRARDEAU 105 27 48 77 CARROLL 11 3 6 6 9 26 CARROLL 11 3 6 6 9 14 CARROLL 11 30 54 4 84 CEDAR 27 9 14 22 CALS 111 30 54 8 8 16 CALLAWAY 9 0 1 4 12 CHARK 9 0 0 4 1 12 CLINTON 8 2 2 6 6 8 CALLAWAY 9 1 1 1 1 1 1 1 1 1 1 1 1 1 1 1 1 1 1	STATEWIDE				5,628
ATCHISON  AUDRAIN  AUDRAIN  ATCHISON  AUDRAIN  ATCHISON  AUDRAIN  ATCHISON  AUDRAIN  ATCHISON  AUDRAIN  ATCHISON  AUDRAIN  ATCHISON  AUDRAIN  AUDRAIN  ATCHISON  AUDRAIN  BARTY  BUCHANAN  BUCHANAN  BUTLER  TOO  CALL AWAY  BUCHANAN  BUTLER  TOO  CALL AWAY  BUTLER  TOO  CAMPEN  BARTY  CARAMEN  BARTY  CARAMEN  BARTY  CARAMEN  CAPE GIRARDEAU  LOTS  LOTS	ADAIR				28
AUDRAIN  BARRY  66  15  33  48  BARRY  66  15  33  48  BARTON  10  8  8  8  10  22  33  BATES  24  4  4  13  11  31  22  33  BOLINGER  20  7  13  22  33  BOLINGER  20  7  13  55  88  BUTER  70  24  33  55  64  BUCHANAN  127  31  55  88  BUTER  70  24  33  55  64  BUCHANAN  127  31  55  88  BUTER  70  24  33  55  64  64  64  64  66  66  66  66  67  68  68  68  68  68	ANDREW	22	6	15	21
BARRY  66  67  67  68  68  68  68  68  68  68	ATCHISON	7	1	4	5
BARTON BATES  24 4 13 17 BATES  24 4 13 17 BATES  24 4 13 17 BATES  26 4 1 13 17 BOLLINGER  20 7 13 22 BOLLINGER  20 7 13 22 BOLLINGER  20 7 13 55 BOONE BUTLER  70 24 33 55 BATES  BUTLER  70 24 33 55 BATES  BUTLER  70 24 33 55 BATES  CALDWELL  12 5 2 2 5 CALLAWAY  32 14 23 33 CAMDEN  CARDEN  54 9 26 33 CAMDEN  CARGOLL  11 3 6 9 CARTER  10 3 10 11 CASS  111 30 54 BATES  CEDAR  27 9 14 22 CALARK  9 0 4 4 CARTON  CHARITON  8 2 6 6 8 CHRISTIAN  87 32 47 77 CLARK  9 0 4 4 CLAY  CLARK  9 0 0 4 6 CLAY  CLARY  CLARK  9 0 0 4 6 CLAY  CLARY  CL	AUDRAIN	37	7	20	27
BATES BENTON BENTON BOLLINGER  20 77 13 32 BOONE 157 44 70 114 BUCHANAN 127 31 155 88 BUTLER 70 24 33 55 CALIDWELL 112 5 2 7 CALIDWELL 112 5 2 7 CALIDWELL 112 5 2 7 CALIDWELL 113 6 CARPER CARPORL 105 CAPE GIRARDEAU 105 CAPE GIRARDEAU 105 CAPE GIRARDEAU 101 3 6 CEDAR 27 CHARITON 8 7 CEDAR 27 CHARITON 8 7 CLARK 9 0 0 4 22 CHARITON 15 8 8 8 10 CLARK 9 0 0 4 0 4 0 CLARK 9 0 0 4 0 1 0 1 1 1 3 0 5 COLE 74 22 36 5 5 CRAWFORD 34 15 COOPER 26 5 8 31 CRAWFORD 34 15 CRAWFORD 34 16 CRAWFORD 34 17 18 18 9 9 18 18 19 10 CRAWFORD 34 18 9 19 11 14 12 15 15 16 17 17 18 18 18 18 19 19 17 18 18 18 18 19 19 17 18 18 18 18 18 18 19 19 19 17 18 18 18 18 18 18 18 18 18 18 18 18 18	BARRY	66	15	33	48
BENTON	BARTON	10	8	8	16
BOLINGER         20         7         13         26           BOONE         157         44         70         114           BUCHANAN         127         31         55         88           BUTLER         70         24         33         55           CALDWELL         12         5         2         7           CALLWAY         32         14         23         33           CAMDEN         54         9         26         33           CAPE GIRARDEAU         105         27         48         75           CARROLL         11         3         6         5           CARROLL         11         3         0         12           CARROLL         11         3         0         4         2           CHARITON         8         2         6         6         8           CLAY         <	BATES	24	4	13	17
BOONE	BENTON	48	10	22	32
BUCHANAN 127 31 55 86 BUTLER 70 24 33 55 CALDWELL 12 5 2 7 CALLAWAY 32 14 23 33 CAMDEN 54 9 26 33 CAMDEN 54 9 26 33 CAMDEN 55 7 48 77 CARROLL 111 3 6 6 9 CARTER 10 3 10 13 CARTER 10 3 10 13 CARTER 10 3 10 13 CEDAR 27 9 14 22 CHARITON 8 2 6 6 8 CHRISTIAN 87 32 47 75 CLARK 9 0 0 4 22 CLARK 9 0 0 4 22 CLARK 9 0 0 4 22 CLINTON 15 8 8 8 8 16 COLE 74 22 36 56 CRAWFORD 34 15 20 33 CARDEN 11 3 0 0 3 CRAWFORD 34 15 20 33 DADE 11 3 0 0 3 DADE 11 3 0 0 3 DALLAS 42 9 15 20 DALLAS 11 2 8 11 CRAWFORD 34 15 10 2 8 11 CRAWFORD 34 15 20 33 DALLAS 42 9 15 20 DALLAS 44 18 9 9 9 18 DENT 46 18 12 33 DOUGLAS 22 11 6 17 DUNKLIN 44 18 26 44 FRANKLIN 117 45 55 100 GASCONADE 20 11 14 22 GREENE 437 123 169 292 GREENE 437 124 124 124 124 124 124 124 124 124 124	BOLLINGER	20	7	13	20
BUTLER	BOONE	157	44	70	114
CALDWELL  CALLAWAY  32  14  23  33  CALLAWAY  32  14  23  33  CAPE GIRARDEAU  105  CARRER  10  3  6  5  CARTER  10  3  3  10  11  CASS  111  30  54  84  CEDAR  27  9  14  23  CEDAR  17  CEDAR  27  9  14  22  6  CHARITON  8  2  6  CHARITON  8  2  6  CHARITON  8  2  6  CHARITON  8  10  CLARK  9  00  4  4  6  CLARK  9  00  4  6  CLAY  CLARK  9  00  4  6  CLOLE  74  22  36  58  COOPER  COOPER  26  5  8  11  30  COLE  74  22  36  58  CROOPER  26  5  8  11  11  30  30  33  30  30  30  30  30	BUCHANAN	127	31	55	86
CALLAWAY 32 14 23 37 CAMDEN 54 9 26 33 CAMDEN 54 9 26 33 CAMDEN 54 9 26 33 CARGERARDEAU 105 27 48 77 CARROLL 11 3 6 6 59 CASS 111 30 54 88 CEDAR 27 9 14 22 CHARITON 8 2 2 6 8 CEDAR 87 32 47 77 CLARK 9 0 0 4 6 6 6 CLAY 243 42 111 155 CLARK 9 0 0 4 6 6 58 CLINTON 15 8 8 8 16 COLE 74 22 36 58 COOPER 26 5 8 11 COUE 74 22 36 58 CARWFORD 34 15 20 33 DADE 11 3 0 0 5 DALLAS 42 9 15 20 33 DADE 11 3 0 0 5 DALLAS 42 9 15 20 33 DADE 11 3 0 5 DALLAS 42 9 15 22 DAVIESS 11 2 8 11 DENT 46 18 12 30 DE KALB 18 9 9 9 11 DENT 46 18 12 30 DOUGLAS 22 11 6 17 DUNKLIN 44 18 26 44 FRANKLIN 117 45 55 100 GASCONADE 20 11 14 25 GRENER 437 123 1669 29 GRENDY 17 8 6 11 GRENER 437 123 169 29 GRENDY 17 8 6 11 GRENER 437 123 169 29 GRENDY 17 8 6 11 GRENER 437 123 169 29 GRENDY 17 8 6 11 HARRISON 10 0 3 3 5 GRENER 437 123 169 29 GRENDY 17 8 6 11 HARRISON 10 0 3 3 5 HARRISON 10 10 1 3 6 HARRISON 10 1 1 3 6 HOWARD 6 12 8 10 HARRISON 10 1 1 3 6 HARRISON 10 1 1 1 1 1 1 1 1 1 1 1 1 1 1 1 1 1 1	BUTLER	70	24	33	57
CAMDEN 54 9 26 35 CAPE GIRARDEAU 105 27 48 75 CARROLL 11 3 6 5 5 CARTER 10 3 10 11 CASTS 111 30 54 86 CEDAR 27 9 14 22 CHARITON 8 2 2 6 8 8 CHRISTIAN 87 32 47 77 CLIARK 9 0 0 4 4 6 6 6 6 6 6 6 6 6 6 6 6 6 6 6 6	CALDWELL	12	5	2	7
CAPE GIRARDEAU 105 27 48 75 CARROLL 111 3 6 6 9 CARTER 100 3 100 11 CASS 1111 300 54 84 CEDAR 27 9 14 25 CEDAR 27 9 14 25 CEDAR 37 77 9 14 25 CHARITON 8 2 2 6 6 86 CHRISTIAN 87 32 47 75 CLARK 9 0 0 4 2 CLAY 243 42 111 15 COLE 74 22 36 56 COOPER 26 5 8 16 COOPER 26 5 8 12 COOPER 27 9 15 22 COOPER 26 6 5 8 12 COOPER 26 6 5 8 12 COOPER 26 6 5 8 12 COOPER 26 6 12 COOPER 26 75 COOPER 26 7	CALLAWAY	32	14	23	37
CARROLL 11 3 6 9 9 9 14 CARTER 10 3 10 3 10 10 13 10 10 10 10 10 10 13 10 10 10 10 10 10 10 10 10 10 10 10 10	CAMDEN		9	26	35
CARTER 10 3 10 13 CASS 1111 30 54 88 CEDAR 27 9 14 22 CHARITON 8 2 2 6 8 8 CHRISTIAN 87 32 47 75 CLARK 9 0 0 4 4 24 CLAY 243 42 1111 155 CLINTON 15 8 8 8 8 16 CCLY 243 42 1111 155 CLINTON 15 8 8 8 8 16 COLE 74 22 36 56 COOPER 26 5 8 11 CRAWFORD 34 15 20 33 DADE 11 3 0 0 3 DADE 11 3 0 0 3 DALLAS 42 9 15 20 DALLAS 42 9 15 22 DAVIESS 11 2 8 11 DE KALB 18 9 9 9 15 DENT 46 18 12 30 DUNKLIN 44 18 26 44 FRANKLIN 117 45 55 5 DUNKLIN 44 18 26 44 FRANKLIN 117 45 555 100 GASCONADE 20 11 14 25 GRENTY 10 2 3 169 GRENTY 10 2 3 169 GRENTY 10 0 3 3 3 GRENNDY 17 8 6 11 HARRISON 10 0 3 3 3 GRENNDY 17 8 6 12 HARRISON 10 0 3 3 3 HENRY 33 4 16 22 HOWARD 6 2 8 10 HOWARD 6 7 20 33 55 HOWARD 6 2 8 10 HOWARD 6 7 20 33 55 HOWARD 6 12 HOWARD 6 7 20 33 55 HOWARD 6 12 HOWARD 6 7 20 33 55 HOWARD 6 12 HOWARD 6 12 8 10 HOWARD 7 11 3 42 HOWARD 7 12 8 6 14 HARRISON 10 1 1 3 4 12 HOWARD 6 12 8 10 HOWARD 7 12 8 6 14 HARRISON 10 1 1 3 4 12 HARRISON 10 1 1 3 4 14 HARRISON 10 1 1 3 14 HARRISON 10 1 1 3 1 14 HARRISON 10 1 1 1 3 1 14 HARRISON 10 1 1 1 3 14 HARRISON 10 1 1 1 3 1 14 HARRISON 10 1 1 1 1 1 1 1 1 1 1 1 1 1 1 1 1 1 1	CAPE GIRARDEAU	105	27	48	75
CASS 111 30 54 84 64 CEDAR 27 9 14 22 6 8 6 86 CEDAR 27 9 14 22 6 6 86 CEDAR 27 9 14 22 6 6 86 CHARITON 8 2 2 6 6 86 CHARITON 8 2 2 6 6 86 CHARITON 87 32 47 79 6 CLARK 9 0 0 4 4 2 2 111 155 6 5 100 CEDAR 20 2 36 5 8 11		11		6	9
CEDAR         27         9         14         23           CHARITON         8         2         6         8           CHRISTIAN         87         32         47         75           CLARK         9         0         4         2           CLAY         243         42         111         155           CLINTON         15         8         8         16           COLE         74         22         36         55           COUE         74         22         36         55           COOPER         26         5         8         13           CRAWFORD         34         15         20         33           DADE         11         3         0         3         15           DAWESS         11         2         8         11         2         8         11         15         20         3         15         22         20         11         18         12         3         11         11         2         8         11         11         14         18         12         3         11         14         14         14         18         12		10	3	10	13
CHARITON         8         2         6         8           CHRISTIAN         87         32         47         75           CLARK         9         0         4         2           CLAY         243         42         111         155           CLINTON         15         8         8         16           COLE         74         22         36         55           COOPER         26         5         8         11           CRAWFORD         34         15         20         33           DADE         11         3         0         3           DAULESS         42         9         15         22           BAVIESS         11         2         8         11           DENT         46         18         12         33           DENT         46         18         12	CASS		30	54	84
CHRISTIAN         87         32         47         75           CLARK         9         0         4         2           CLAY         243         42         111         15           CLINTON         15         8         8         16           COLE         74         22         36         58           COOPER         26         5         8         13           COOPER         26         5         8         13           CRAWFORD         34         15         20         33           DADE         11         3         0         3           DALLAS         42         9         15         22           DAVIESS         11         2         8         10           DE KALB         18         9         9         18           DENT         46         18         12         30           DOUGLAS         22         11         6         17           DUNKLIN         44         18         26         4           FRANKLIN         117         45         55         10           GASCONADE         20         11         14	CEDAR	27	9	14	23
CLARK         9         0         4         4           CLAY         243         42         111         155           CUINTON         15         8         8         16           COLE         74         22         36         55           COOPER         26         5         8         13           CRAWFORD         34         15         20         35           DADE         11         3         0         5         22           DALLAS         42         9         15         22         20           DAVIESS         11         2         8         10         10         20         35         10         10         12         8         10         10         12         8         10         11         11         2         8         10         10         12         8         10         10         12         13         10         12         13         10         12         13         10         12         13         14         14         12         13         14         14         14         14         14         14         14         14         14	CHARITON	8	2	6	8
CLAY         243         42         111         153           CLINTON         15         8         8         16           COLE         74         22         36         58           CCOOPER         26         5         8         13           CRAWFORD         34         15         20         33           DADE         11         3         0         3           DALIAS         42         9         15         26           DAVIESS         11         2         8         16           DEWAILB         18         9         9         16           DENT         46         18         12         36           DOUGLAS         22         11         6         17           DUNKLIN         44         18         26         42           DUNKLIN         44         18         26         42           DUNKLIN         44         18         26         42           GRANDIN         117         45         55         10           GASCONADE         20         11         14         25           GRUNDY         17         8	CHRISTIAN	87	32	47	79
CLINTON         15         8         8         16           COLE         74         22         36         58           COOPER         26         5         8         15           CRAWFORD         34         15         20         33           DADE         11         3         0         3           DALLAS         42         9         15         22           DAVIESS         11         2         8         10           DE KALB         18         9         9         9         18           DENT         46         18         12         30           DOUGLAS         22         11         6         17           DUNKLIN         44         18         26         47           FRANKLIN         117         45         55         10           GASCONADE         20         11         14         25           GRENTRY         10         2         3         5           GREUNDY         17         8         6         12           HARRISON         10         0         3         3           HEIKORY         22         2	CLARK	9	0	4	4
COLE         74         22         36         58           COOPER         26         5         8         13           CRAWFORD         34         15         20         35           DADE         11         3         0         35           DALLAS         42         9         15         22           DAVIESS         11         2         8         10           DE KALB         18         9         9         16           DENT         46         18         12         30           DOUGLAS         22         11         6         17           DUNKLIN         44         18         26         44           FRANKLIN         117         45         55         100           GASCONADE         20         11         14         25           GRENTY         10         2         3         5           GREENE         437         123         169         29           GRUNDY         17         8         6         12           HARRISON         10         0         3         3           HEINTY         33         4 <t< td=""><td>CLAY</td><td>243</td><td>42</td><td>111</td><td>153</td></t<>	CLAY	243	42	111	153
COOPER         26         5         8         13           CRAWFORD         34         15         20         35           DADE         11         3         0         3           DALLAS         42         9         15         24           DAVIESS         11         2         8         10           DE KALB         18         9         9         9         18           DENT         46         18         12         3         3           DOUGLAS         22         11         6         17         3         4         6         17         3         4         6         17         3         4         6         17         3         4         4         18         26         4         4         4         18         26         4         4         4         18         26         4         4         4         4         18         26         4	CLINTON	15	8	8	16
CRAWFORD         34         15         20         35           DADE         11         3         0         3           DALLAS         42         9         15         22           DAVIESS         11         2         8         10           DE KALB         18         9         9         18           DENT         46         18         12         30           DOUGLAS         22         11         6         17           DUNKLIN         44         18         26         44           FRANKLIN         117         45         55         100           GASCONADE         20         11         14         22           GENTRY         10         2         3         5           GREENE         437         123         169         292           GRUNDY         17         8         6         12           HARRISON         10         0         3         3           HENRY         33         4         16         20           HICKORY         22         2         8         10           HOUT         5         5	COLE	74	22	36	58
DADE         11         3         0         3           DALLAS         42         9         15         24           DE KALB         18         9         9         18           DE KALB         18         9         9         18           DENT         46         18         12         30           DOUGLAS         22         11         6         17           DUNKLIN         44         18         26         44           FRANKLIN         117         45         55         100           GASCONADE         20         11         14         25           GENTRY         10         2         3         55           GREENE         437         123         169         292           GRUNDY         17         8         6         12           HARRISON         10         0         3         3           HEICKORY         22         2         8         10           HOUT         5         5         4         5           HOWARD         6         2         8         10           HOWELL         67         20         33<	COOPER	26	5	8	13
DALLAS         42         9         15         22           DAVIESS         11         2         8         10           DE KALB         18         9         9         18           DENT         46         18         12         30           DENT         46         18         12         30           DUNKLIN         44         18         26         44           FRANKLIN         117         45         55         100           GASCONADE         20         11         14         25           GENTRY         10         2         3         65           GREENE         437         123         169         292           GRUNDY         17         8         6         12           HARRISON         10         0         3         3         3           HENRY         33         4         16         20           HICKORY         22         2         8         10           HOWARD         6         2         8         10           HOWELL         67         20         33         53           IRON         19	CRAWFORD	34	15	20	35
DAVIESS         11         2         8         10           DE KALB         18         9         9         18           DENT         46         18         12         33           DOUGLAS         22         11         6         17           DUNKLIN         44         18         26         44           FRANKLIN         117         45         55         10           GASCONADE         20         11         14         25           GENTRY         10         2         3         5           GREENE         437         123         169         29           GRUNDY         17         8         6         14           HARRISON         10         0         3         3           HENRY         33         4         16         20           HICKORY         22         2         8         10           HOWARD         6         2         8         10           HOWELL         67         20         33         72           JASPER         192         58         86         144           JEFFERSON         204         58	DADE	11	3	0	3
DE KALB         18         9         9         18           DENT         46         18         12         30           DOUGLAS         22         11         6         17           DUNKLIN         44         18         26         44           FRANKLIN         117         45         55         100           GASCONADE         20         11         14         25           GASCONADE         20         11         14         25           GENTRY         10         2         3         5           GREENE         437         123         169         292           GRUNDY         17         8         6         14           HARRISON         10         0         3         3           HENRY         33         4         16         20           HICKORY         22         2         8         10           HOWARD         6         2         8         11           HOWARD         6         2         8         16           HOWELL         67         20         33         53           IRON         19         9         <	DALLAS	42	9	15	24
DENT         46         18         12         30           DOUGLAS         22         11         6         17           DUNKLIN         44         18         26         44           FRANKLIN         117         45         55         100           GASCONADE         20         11         14         25           GENTRY         10         2         3         5           GREENE         437         123         169         292           GRUNDY         17         8         6         14           HARRISON         10         0         3         3           HENRY         33         4         16         20           HICKORY         22         2         8         10           HOUT         5         5         4         16           HOWARD         6         2         8         10           HOWELL         67         20         33         53           IRON         19         9         7         16           JASPER         192         58         86         144           JEFFERSON         204         58	DAVIESS	11	2	8	10
DOUGLAS         22         11         6         17           DUNKLIN         44         18         26         44           FRANKLIN         117         45         55         100           GASCONADE         20         11         14         25           GENTRY         10         2         3         5           GREENE         437         123         169         292           GRUNDY         17         8         6         14           HARRISON         10         0         3         3           HENRY         33         4         16         20           HICKORY         22         2         8         10           HOUT         5         5         4         6           HOWARD         6         2         8         10           HOWARD         6         2         8         10           HOWELL         67         20         33         53           IRON         19         9         7         16           JASPER         192         58         86         144           JEFFERSON         204         58 <t< td=""><td>DE KALB</td><td>18</td><td>9</td><td>9</td><td>18</td></t<>	DE KALB	18	9	9	18
DUNKLIN         44         18         26         44           FRANKLIN         117         45         55         100           GASCONADE         20         11         14         25           GENTRY         10         2         3         5           GRENENE         437         123         169         292           GRUNDY         17         8         6         12           HARRISON         10         0         3         3           HENRY         33         4         16         20           HICKORY         22         2         2         8         10           HOWARD         6         2         8         10           HOWELL         67         20         33         53           IRON         19         9         7         16           JACKSON         960         233         493         726           JASPER         192         58         86         144           JEFFERSON         204         58         102         160           JOHNSON         39         22         24         46           KNOX         10<	DENT	46	18	12	30
FRANKLIN         117         45         55         100           GASCONADE         20         11         14         25           GENTRY         10         2         3         55           GREENE         437         123         169         292           GRUNDY         17         8         6         12           HARRISON         10         0         3         3           HENRY         33         4         16         20           HICKORY         22         2         8         10           HOUT         5         5         4         10           HOWARD         6         2         8         10           HOWELL         67         20         33         53           IRON         19         9         7         16           JASPER         192         58         86         144           JEFFERSON         204         58         102         160           JOHNSON         39         22         24         46           KNOX         10         1         3         4           LACLEDE         63         20	DOUGLAS	22	11	6	17
GASCONADE 20 11 14 25 GENTRY 10 2 3 55 GREENE 437 123 169 292 GRUNDY 17 8 6 6 14 HARRISON 10 0 3 3 3 3 HENRY 33 4 16 20 HICKORY 22 2 2 8 10 HOLT 5 5 5 4 9 HOWARD 6 2 8 10 HOWELL 67 20 33 55 IRON 19 9 7 16 JACKSON 960 233 493 726 JASPER 192 58 86 144 JEFFERSON 204 58 102 160 JOHNSON 39 22 24 4 46 KNOX 10 1 3 3 4 LACLEDE 63 20 26 46 LAFAYETTE 42 17 28 45 LAWRENCE 69 18 27 45 LINN 112 6 9 15 LIVINGSTON 28 5 6 11 MACON 15 4 12 16 MACON 16 0 4 9 113	DUNKLIN	44	18	26	44
GENTRY 10 2 3 5 5 6 12 6 12 6 12 6 12 6 12 6 12 6 12	FRANKLIN	117	45	55	100
GREENE         437         123         169         292           GRUNDY         17         8         6         12           HARRISON         10         0         3         3           HENRY         33         4         16         20           HICKORY         22         2         8         10           HOLT         5         5         4         9           HOWARD         6         2         8         10           HOWELL         67         20         33         53           IRON         19         9         7         16           JACKSON         960         233         493         726           JASPER         192         58         86         144           JEFFERSON         204         58         102         160           JOHNSON         39         22         24         46           KNOX         10         1         3         4           LACLEDE         63         20         26         46           LAFAYETTE         42         17         28         45           LEWIS         13         8	GASCONADE	20	11	14	25
GRUNDY         17         8         6         14           HARRISON         10         0         3         3           HENRY         33         4         16         20           HICKORY         22         2         8         10           HOLT         5         5         4         9           HOWARD         6         2         8         10           HOWELL         67         20         33         53           IRON         19         9         7         16           JACKSON         960         233         493         726           JASPER         192         58         86         144           JEFFERSON         204         58         102         160           JOHNSON         39         22         24         46           KNOX         10         1         3         4           LACLEDE         63         20         26         46           LAFAYETTE         42         17         28         45           LEWIS         13         8         6         14           LINN         12         6         9 </td <td>GENTRY</td> <td>10</td> <td>2</td> <td>3</td> <td>5</td>	GENTRY	10	2	3	5
HARRISON 10 0 3 5 5 1 10 10 10 10 10 10 10 10 10 10 10 10 1	GREENE	437	123	169	292
HENRY         33         4         16         20           HICKORY         22         2         8         10           HOLT         5         5         4         9           HOWARD         6         2         8         10           HOWELL         67         20         33         53           IRON         19         9         7         16           JACKSON         960         233         493         726           JASPER         192         58         86         144           JEFFERSON         204         58         102         160           JOHNSON         39         22         24         46           KNOX         10         1         3         4           LACLEDE         63         20         26         46           LAFAYETTE         42         17         28         45           LAWRENCE         69         18         27         45           LEWIS         13         8         6         12           LINN         12         6         9         15           LIVINGSTON         28         5	GRUNDY	17	8	6	14
HICKORY	HARRISON	10	0	3	3
HOLT         5         5         4         9           HOWARD         6         2         8         10           HOWELL         67         20         33         53           IRON         19         9         7         16           JACKSON         960         233         493         726           JASPER         192         58         86         144           JEFFERSON         204         58         102         160           JOHNSON         39         22         24         46           KNOX         10         1         3         4           LACLEDE         63         20         26         46           LAFAYETTE         42         17         28         45           LAWRENCE         69         18         27         45           LEWIS         13         8         6         14           LINOLIN         56         15         32         47           LINN         12         6         9         15           LIVINGSTON         28         5         6         13           MACON         15         4	HENRY	33		16	20
HOWARD         6         2         8         10           HOWELL         67         20         33         53           IRON         19         9         7         16           JACKSON         960         233         493         726           JASPER         192         58         86         144           JEFFERSON         204         58         102         160           JOHNSON         39         22         24         46           KNOX         10         1         3         4           LACLEDE         63         20         26         46           LAFAYETTE         42         17         28         45           LAWRENCE         69         18         27         45           LEWIS         13         8         6         12           LINCOLN         56         15         32         47           LINN         12         6         9         15           LIVINGSTON         28         5         6         13           MACON         15         4         12         16           MADISON         16         4	HICKORY			8	10
HOWELL 67 20 33 53 53 1RON 19 9 7 16 16 17 18 18 18 18 18 18 18 18 18 18 18 18 18				4	9
IRON         19         9         7         16           JACKSON         960         233         493         726           JASPER         192         58         86         144           JEFFERSON         204         58         102         160           JOHNSON         39         22         24         46           KNOX         10         1         3         4           LACLEDE         63         20         26         46           LAFAYETTE         42         17         28         45           LAWRENCE         69         18         27         45           LEWIS         13         8         6         14           LINCOLN         56         15         32         47           LINN         12         6         9         15           LIVINGSTON         28         5         6         13           MACON         15         4         12         16           MADISON         16         4         9         13	HOWARD		2	8	10
JACKSON         960         233         493         726           JASPER         192         58         86         144           JEFFERSON         204         58         102         160           JOHNSON         39         22         24         46           KNOX         10         1         3         4           LACLEDE         63         20         26         46           LAFAYETTE         42         17         28         45           LAWRENCE         69         18         27         45           LEWIS         13         8         6         14           LINCOLN         56         15         32         47           LINN         12         6         9         15           LIVINGSTON         28         5         6         13           MACON         15         4         12         16           MADISON         16         4         9         13	HOWELL	67	20	33	53
JASPER         192         58         86         144           JEFFERSON         204         58         102         160           JOHNSON         39         22         24         46           KNOX         10         1         3         4           LACLEDE         63         20         26         46           LAFAYETTE         42         17         28         45           LAWRENCE         69         18         27         45           LEWIS         13         8         6         14           LINCOLN         56         15         32         47           LINN         12         6         9         15           LIVINGSTON         28         5         6         13           MACON         15         4         12         16           MADISON         16         4         9         13	IRON	19	9	7	16
JEFFERSON         204         58         102         160           JOHNSON         39         22         24         46           KNOX         10         1         3         4           LACLEDE         63         20         26         46           LAFAYETTE         42         17         28         45           LAWRENCE         69         18         27         45           LEWIS         13         8         6         14           LINCOLN         56         15         32         47           LINN         12         6         9         15           LIVINGSTON         28         5         6         13           MACON         15         4         12         16           MADISON         16         4         9         13	JACKSON	960	233	493	726
JOHNSON         39         22         24         46           KNOX         10         1         3         4           LACLEDE         63         20         26         46           LAFAYETTE         42         17         28         45           LAWRENCE         69         18         27         45           LEWIS         13         8         6         12           LINCOLN         56         15         32         47           LINN         12         6         9         15           LIVINGSTON         28         5         6         11           MACON         15         4         12         16           MADISON         16         4         9         13	JASPER	192	58	86	144
KNOX         10         1         3         4           LACLEDE         63         20         26         46           LAFAYETTE         42         17         28         45           LAWRENCE         69         18         27         45           LEWIS         13         8         6         14           LINCOLN         56         15         32         47           LINN         12         6         9         15           LIVINGSTON         28         5         6         11           MACON         15         4         12         16           MADISON         16         4         9         13	JEFFERSON	204	58	102	160
LACLEDE       63       20       26       46         LAFAYETTE       42       17       28       45         LAWRENCE       69       18       27       45         LEWIS       13       8       6       14         LINCOLN       56       15       32       47         LINN       12       6       9       15         LIVINGSTON       28       5       6       11         MACON       15       4       12       16         MADISON       16       4       9       13		39	22		46
LAFAYETTE       42       17       28       45         LAWRENCE       69       18       27       45         LEWIS       13       8       6       14         LINCOLN       56       15       32       47         LINN       12       6       9       15         LIVINGSTON       28       5       6       11         MACON       15       4       12       16         MADISON       16       4       9       13	}	10	1	3	4
LAWRENCE       69       18       27       45         LEWIS       13       8       6       12         LINCOLN       56       15       32       47         LINN       12       6       9       15         LIVINGSTON       28       5       6       11         MACON       15       4       12       16         MADISON       16       4       9       13	LACLEDE				46
LEWIS     13     8     6     14       LINCOLN     56     15     32     47       LINN     12     6     9     15       LIVINGSTON     28     5     6     11       MACON     15     4     12     16       MADISON     16     4     9     13					45
LINCOLN         56         15         32         47           LINN         12         6         9         15           LIVINGSTON         28         5         6         11           MACON         15         4         12         16           MADISON         16         4         9         13			18	27	45
LINN     12     6     9     15       LIVINGSTON     28     5     6     11       MACON     15     4     12     16       MADISON     16     4     9     13	LEWIS	13	8	6	14
LIVINGSTON         28         5         6         11           MACON         15         4         12         16           MADISON         16         4         9         13	LINCOLN	56	15	32	47
MACON     15     4     12     16       MADISON     16     4     9     13	LINN	12	6	9	15
MADISON 16 4 9 13	LIVINGSTON	28	5	6	11
	MACON	15	4	12	16
MARIES 9 5 4 9	MADISON	16	4	9	13
	MARIES	9	5	4	9

# TABLE 14 NON-MAGI APPLICATIONS NOVEMBER 2022

	RECEIVED	APPROVED	REJECTED	PROCESSED
MARION	31	11	23	34
MCDONALD	49	4	20	24
MERCER	2	2	4	6
MILLER	33	11	15	26
MISSISSIPPI	18	11	19	30
MONITEAU	15	4	9	13
MONROE	15	5	2	7
MONTGOMERY	18	9	12	21
MORGAN	42	12	23	35
NEW MADRID	32	4	9	13
NEWTON	83	29	30	59
NODAWAY	20		11	17
OREGON	15	6 7	12	
<u> </u>				19
OSAGE	22	4	4	8
OZARK	15	10	5	15
PEMISCOT	31	8	26	34
PERRY	14	5	7	12
PETTIS	64	19	25	44
PHELPS	65	23	32	55
PIKE	24	10	6	16
PLATTE	75	17	48	65
POLK	33	10	15	25
PULASKI	46	15	29	44
PUTNAM	6	0	1	1
RALLS	12	1	7	8
RANDOLPH	35	10	18	28
RAY	36	10	17	27
REYNOLDS	8	4	9	13
RIPLEY	28	15	11	26
SALINE	35	6	24	30
SCHUYLER	4	0	1	1
SCOTLAND	1	1	0	1
SCOTT	44	10	34	44
SHANNON	19	8	9	17
SHELBY	5	3	1	4
ST CHARLES	255	48	118	166
ST CLAIR	13	4	8	12
ST FRANCOIS	116	41	54	95
ST LOUIS CITY	390	99	237	336
ST LOUIS COUNTY	1,012	219	449	668
STE GENEVIEVE	18	3	9	
STODDARD	42	16	21	
STONE	44	11	14	
SULLIVAN	11	4	9	
TANEY	95	24	42	
TEXAS	39	21	20	
VERNON	35	15	15	
WARREN	34	9	12	
WASHINGTON	48	18	23	
WAYNE	27	9	10	
WEBSTER	55	7	26	
WORTH	2	0	0	
WRIGHT	40	12	15	
NOT AVAILABLE	0	0		
INOT AVAILABLE	U	U	U	0

#### TABLE 15 MAGI FAMILIES NOVEMBER 2022

	NON-CHIP CHILD	NON-CHIP		CHIP/NON-CHIP	CHIP/NON-CHIP	
	AND PARENT FAMILIES	CHILD ONLY FAMILIES	CHIP	CHILD AND PARENT FAMILIES	CHILD ONLY FAMILIES	TOTAL FAMILIES
STATEWIDE			FAMILIES 15.066	339		
ADAIR	<b>102,115</b>	<b>209,389</b> 889	<b>15,966</b> 86	1	<b>1,032</b>	<b>328,841</b> 1,350
ANDREW	165	424	39	1	2	631
ATCHISON	60	162	20	1	2	245
AUDRAIN	480	1,017	66	3	6	1,572
BARRY	686	1,710	104	2	7	2,509
BARTON	220	569	32	0	5	2,509 826
BATES	282	605	38	0	2	927
BENTON	335	752	59	1	3	1,150
BOLLINGER	222	508	39	1	1	771
BOONE	2,407	4,893	406	9	19	7,734
BUCHANAN	1,859	3,505	208	2	18	5,592
BUTLER	1,153	2,264	155	1	13	3,586
	1,153	2,264	26	2	13	,
CALLAWAY	648		111	5	15	439
CALLAWAY	662	1,478	156	1	10	2,257
CAMDEN CAPE GIRARDEAU	1,136	1,625 2,690	232		15	2,454 4,077
	,	,		4		,
CARROLL	126	328	28	3	2	487
CARTER	165	326	22	0	1	514
CASS	1,374	3,060	342	7	31	4,814
CEDAR	318	610	48	1	4	981
CHARITON	107	208	28	0	2	345
CHRISTIAN	1,298	3,234	425	8	27	4,992
CLARK	109	247	21	1	2	380
CLAY	3,187	6,413	586	18	51	10,255
CLINTON	297	574	40	3	5	919
COLE	1,125	2,393	173	2	8	3,701
COOPER	212	607	45	2	1	867
CRAWFORD	506	1,050	93	1	5	1,655
DADE	125	290	28	0	2	445
DALLAS	333	731	66	0	5	1,135
DAVIESS	106	327	42	0	3	478
DE KALB	111	259	38	0	5	413
DENT	327	723	63	2	2	1,117
DOUGLAS	284	618	53	0	2	957
DUNKLIN	986	1,666	89	2	7	2,750
FRANKLIN	1,559	3,211	262		11	5,048
GASCONADE	210	480	58		7	757
GENTRY	80	247	22	2	1	352
GREENE	4,897	10,594	875	23	44	16,433
GRUNDY	179	377	26			584
HARRISON	139	353	25	0	5	522
HENRY	453	901	88		6	1,452
HICKORY	163	344	19			530
HOLT	54	134	10		0	199
HOWARD	126	339	34		1	502
HOWELL	996	2,114	186		8	3,306
IRON	235	457	30		3	726
JACKSON	14,573	26,890	1,780		129	43,418
JASPER	2,484	6,087	349		34	8,965
JEFFERSON	3,269	6,283	542	25	26	10,145
JOHNSON	688	1,352	123	1	9	2,173
KNOX	54	154	15		2	226
LACLEDE	826	1,741	155	3	6	2,731
LAFAYETTE	561	1,088	111	4	9	1,773
LAWRENCE	764	1,849	112	4	8	2,737
LEWIS	144	304	36	0	1	485
LINCOLN	1,038	1,829	189	4	14	3,074
LINN	205	497	37	1	5	745
	220	F20	36	0	0	786
LIVINGSTON	230	520				
LIVINGSTON MACON	239	602	64		6	912
				1		

#### TABLE 15 MAGI FAMILIES NOVEMBER 2022

MCDONAID MERCER MERCER MERCER MERCER MERCER MERCER MERCER MERCER MILLER MILLER MILLER MORTECH MISSISSPPI MORTECH MISSISSPPI MONTECH MISSISSPPI MORTECH		NON-CHIP CHILD	NON-CHIP		CHIP/NON-CHIP	CHIP/NON-CHIP	
MARIGION 551 1,135 92 0 8 1,766 MCDONALD 566 1,297 50 0 3 1,1916 MERCER 45 81 16 0 0 1 142 MILLER 507 1,129 104 1 13 1,754 MISSISSIPPI 374 624 42 0 0 2 992 MONITEAU 189 533 59 1 3 788 MONROC 136 1315 34 0 1 2 627 MONITEAU 189 533 59 1 0 1 3 788 MONROC 136 1315 34 0 1 2 627 MONITEAU 189 533 59 1 1 3 788 MONROC 136 1315 34 0 1 2 627 MONROC 136 1315 34 0 1 1 2 627 MONROC 136 1315 34 0 1 1 2 627 MONROC 136 1315 34 0 1 1 2 627 MONROC 136 1315 34 0 1 1 2 627 MONROC 136 1315 34 0 1 1 1 1 1 1 1 1 1 1 1 1 1 1 1 1 1 1		AND PARENT	CHILD ONLY	CHIP	CHILD AND	CHILD ONLY	TOTAL
MCDONAID   566   1,297   50   0   3   1,916   MERCER   45   81   16   0   0   142   MILLER   507   1,129   104   1   13   1,754   MISSISPIP   324   624   42   0   2   992   MISSISPIP   324   624   42   0   1   3   3785   MONROE   136   315   34   0   1   486   MONTEOMEY   184   400   40   1   2   627   MORGAN   388   878   102   2   7   1,377   MORGEN   1,138   2,719   204   1   13   4,075   MORGEN   1,138   2,719   204   1   13   4,075   MORGON   1,138   2,719   204   1   13   4,075   MODAWAY   204   443   53   4   5   709   MORGON   274   591   46   1   4   5   709   MORGON   274   591   46   1   4   916   MOSAGEN   379   MOSAGEN   379   355   50   0   2   1,580   MOSAGEN   379   MOSAGEN   379   355   50   0   2   1,580   MOSAGEN   379   MOSAGEN   379   355   50   0   2   1,580   MOSAGEN   379   MOSAGEN   379   365   50   0   2   1,580   MOSAGEN   379   MOSAGEN   379   348   4   10   3,209   MOSAGEN   379   348   349   4   349   3,209   MOSAGEN   379   348   4   3   3,200   3   3,300   MOSAGEN   379   348   349		FAMILIES	FAMILIES	FAMILIES	PARENT FAMILIES	FAMILIES	FAMILIES
MERICER	MARION	531	1,135	92	0	8	1,766
MILLER   507	MCDONALD	566	1,297	50	0	3	1,916
MISSISSIPIP         324         624         42         0         2         992           MONTCOL         189         533         59         1         3         788           MONTCOL         136         315         34         0         1         466           MONTCOMERY         184         400         40         1         2         627           NEW MADRID         379         775         41         0         1         1,196           NEWTON         1,138         2,719         204         1         13         4,075           NDAWAY         204         443         53         4         5         709           OSAGE         107         282         31         1         1         422           OZARK         197         453         31         0         1         682           PEMISCOT         573         955         50         0         2         1,580           PERTIS         686         2,79         148         4         10         3,29           PERTIS         686         2,79         148         4         10         3,29           PIETIS	MERCER	45	81	16	0	0	142
MONITEAU   189   533   59   1   3   785   MONROC   136   315   34   0   1   486   MONTGOMERY   184   400   40   1   2   627   MORGAN   388   878   102   2   7   1,377   MORGAN   379   379   341   0   1   1,384   4,075   MORGAN   443   33   34   5   709   MORGAN   204   443   33   34   5   709   MORGAN   274   591   46   1   4   916   MORGAN   197   453   31   0   1   682   MORGAN   197   453   48   4   10   3,209   MORGAN   40   40   40   40   40   40   40   4	MILLER	507	1,129	104	1	13	1,754
MONROE         136         315         34         0         1         486           MONTGOMERY         184         400         40         1         2         627           MORGAN         388         878         102         2         7         1,377           NEW MADRID         379         775         41         0         1         1,26           NEWTON         1,138         2,719         204         1         13         4,075           NODAWAY         204         443         53         4         5         709           OSAGE         107         282         31         1         1         4         91           OSAGE         107         282         31         0         1         622         90           OSAGE         107         282         31         0         1         622         90           PERISCOT         573         955         50         0         2         1,580         91         1         4         4         0         3,209         90         1         2         92         90         1         1         52         9         90         1	MISSISSIPPI	324	624	42	0	2	992
MONTGOMERY   184   400   40   1   2   627   MORGAN   388   878   102   2   7   1.377   1.375   41   0   1   1.156   1.375	MONITEAU	189	533	59	1	3	785
MORGAN   388   878   102   2   7   1,377   1	MONROE	136	315	34	0	1	486
NEWTON 1,138 2,719 204 1 1 13 4,075 NODAWAY 204 443 53 4 5 709 OREGON 274 591 46 1 4 916 OREGON 274 591 46 1 1 4 916 OREGON 274 591 46 1 1 4 916 OREGON 274 591 47 1 1 1 4 920 OZARK 197 453 31 0 0 1 682 PERINY 251 627 58 2 2 2 940 PERINY 251 62 2 3 2 3 3 5.50 PERINY 251 62 2 3 2 3 3 3.50 PERINY 251 62 2 3 2 3 3 3 3 5.50 PERINY 251 62 2 3 2 3 3 3 5.50 PERINY 251 62 2 3 2 3 3 3 5.50 PERINY 251 62 2 3 3 2 3 3 5.50 PERINY 251 62 2 3 3 2 3 5.50 PERINY 251 62 2 3 3 2 3 5.50 PERINY 251 62 2 3 3 3 3 5.50 PERINY 251 62 2 3 3 3 3 5.50 PERINY 251 62 2 3 3 3 3 5.50 PERINY 251 62 3 3 5 5 5 9 5 5 5 5 9 5 5 5 5 5 9 5 5 5 5	MONTGOMERY	184	400	40	1	2	627
NewTon	MORGAN	388	878	102	2	7	1,377
NODAWAY	NEW MADRID	379	775	41	0	1	1,196
OREGON         274         591         46         1         4         916           OSAGE         107         282         31         1         1         422           OZARK         197         453         31         0         1         682           PEMISCOT         573         955         50         0         2         1,580           PERISCOT         573         955         50         0         2         1,580           PERISCOT         573         955         50         0         2         940           PETTIS         868         2,179         148         4         10         3,209           PIKE         298         653         47         1         4         1,003           PIKE         298         653         47         1         4         1,039           PLITAM         1077         2,133         220         3         23         3,506           POLK         541         1,294         104         2         7         1,948           PULASKI         771         1,550         102         1         4         2,428           PUTNAM         6	NEWTON	1,138	2,719	204	1	13	4,075
OSAGE         107         282         31         1         1         422           OZARK         197         453         31         0         1         682           PEMISCOT         573         955         50         0         2         1,588           PERRY         251         627         58         2         2         940           PETTIS         868         2,179         148         4         10         3,209           PIKE         298         653         47         1         4         1,003           PIKE         298         653         47         1         4         1,003           POLK         541         1,294         104         2         7         1,948           PULASKI         771         1,550         102         1         4         2,428           PULASKI         771         1,550         102         1         4         2,428           PULASKI         771         1,550         102         1         4         2,428           PULASKI         772         310         25         0         3         465           RALIS         127	NODAWAY	204	443	53	4	5	709
OZARK         197         453         31         0         1         682           PEMISCOT         573         955         50         0         2         1,580           PERRY         251         627         58         2         2         940           PETTIS         8668         2,179         148         4         10         3,209           PHELPS         755         1,680         128         0         11         2,574           PIKE         298         653         47         1         4         1,003           PLITE         1,077         2,183         220         3         23         3,506           POLK         541         1,294         104         2         7         1,948           PUTNAM         61         174         16         0         1         252           RALIS         127         310         25         0         3         465           RANDOLPH         492         1,002         65         4         5         1,568           RAY         402         733         50         2         6         1,213           REYNOLDS         1	OREGON	274	591	46	1	4	916
PEMISCOT         573         955         50         0         2         1,580           PERRY         251         627         58         2         2         940           PETTIS         868         2,179         148         4         10         3,209           PHELPS         755         1,680         128         0         11         2,574           PIKE         298         653         47         1         4         1,003           PLATTE         1,077         2,183         220         3         23         3,506           POLK         541         1,294         104         2         7         1,948           PULASKI         771         1,550         102         1         4         2,428           PULNAM         61         174         16         0         1         2,288           RALI	OSAGE	107	282	31	1	1	422
PERRY PETRIS  868  2,179  148  4  10  3,209  PHELPS 755  1,680  128  0  11  2,574  PIKE 298  653  47  1  4  1,003  PLATTE 1,077  2,183  220  3  23  3,506  POK 541  1,294  104  2  7  1,948  PULNASKI 771  1,550  102  1  4  2,428  PULNAM 61  174  16  0  1  252  RALLS  127  3310  25  0  3  455  RANDOLPH 492  1,002  65  4  5  1,213  REYNOLDS  143  298  19  0  0  460  RIPLEY 336  SCHUYLER  44  131  22  0  0  14  13  23  368  SCHUYLER  44  131  22  0  0  197  SCOTIAND 53  SCHUYLER  44  131  22  0  0  197  SCOTIAND 53  ST CHARLES 3,173  6,946  709  15  ST CHARLES 3,173  6,946  709  15  ST CHARLES 3,173  ST CHARLES 3,174  ST LOUIS CUIVY  1,407	OZARK	197	453	31	0	1	682
PETIIS	PEMISCOT	573	955	50	0	2	1,580
PHELPS	PERRY	251	627	58	2	2	940
PIKE         298         653         47         1         4         1,003           PLATITE         1,077         2,183         220         3         23         3,506           POLK         541         1,294         104         2         7         1,948           PULASKI         771         1,550         102         1         4         2,428           PUTNAM         61         174         16         0         1         252           RALIS         127         310         25         0         3         465           RANDOLPH         492         1,002         65         4         5         1,568           RAY         402         753         50         2         6         1,213           REYNOLDS         143         298         19         0         0         460           RIPLEY         336         715         62         1         3         1,117           SALINE         426         971         62         0         4         1,463           SCHUYLER         44         131         22         0         0         197           SCOTLAND         5	PETTIS	868	2,179	148	4	10	3,209
PLATTE	PHELPS	755	1,680	128	0	11	2,574
POLK         541         1,294         104         2         7         1,948           PULASKI         771         1,550         102         1         4         2,428           PUTNAM         61         174         16         0         1         252           RALLS         127         310         25         0         3         465           RANDOLPH         492         1,002         65         4         5         1,588           RAY         402         753         50         2         6         1,213           REYNOLDS         143         298         19         0         0         460           RIPLEY         336         715         62         1         3         1,117           SALINE         426         971         62         0         4         1,463           SCHUYLER         44         131         22         0         0         197           SCOTLAND         53         158         24         1         1         237           SCOTT         935         1,932         121         2         8         2,998           SHANNON         189 <td>PIKE</td> <td>298</td> <td>653</td> <td>47</td> <td>1</td> <td>4</td> <td>1,003</td>	PIKE	298	653	47	1	4	1,003
PULASKI         771         1,550         102         1         4         2,428           PUTNAM         61         174         16         0         1         252           RALLS         127         310         25         0         3         465           RANDOLPH         492         1,002         65         4         5         1,568           RAY         402         753         50         2         6         1,213           REYNOLDS         143         298         19         0         0         0         460           RIPLEY         336         715         62         1         3         1,117           SALINE         426         971         62         0         4         1,463           SCHUYLER         44         131         22         0         0         197           SCOTTAND         53         158         24         1         1         237           SCOTT         935         1,932         121         2         8         2,998           SHANNON         189         440         34         0         5         668           SHELBY	PLATTE	1,077	2,183	220	3	23	3,506
PUTNAM         61         174         16         0         1         252           RALLS         127         310         25         0         3         465           RANDOLPH         492         1,002         65         4         5         1,568           RAY         402         753         50         2         6         1,213           REYNOLDS         143         298         19         0         0         460           RIPLEY         336         715         62         1         3         1,117           SALINE         426         971         62         0         4         1,463           SCHUYLER         44         131         22         0         0         197           SCOTTAND         53         158         24         1         1         237           SCOTT         935         1,932         121         2         8         2,998           SHANNON         189         440         34         0         5         668           SHELBY         105         267         32         0         0         404           ST CLAIR         162	POLK	541	1,294	104	2	7	
RALLS 127 310 25 0 3 465 RANDOLPH 492 1,002 65 4 5 1,568 RAY 402 753 50 2 6 1,213 REYNOLDS 143 298 19 0 0 0 460 RIPLEY 336 715 62 1 3 1,117 SALINE 426 971 62 0 4 1,463 SCHUYLER 44 131 22 0 0 0 197 SCOTLAND 53 158 24 1 1 1 237 SCOTT 935 1,932 121 2 8 2,998 SHANNON 189 440 34 0 5 668 SHELBY 105 267 32 0 0 0 40 ST CHARLES 3,173 6,946 709 15 40 10,883 ST CLAIR 162 387 22 2 3 566 ST FRANCOIS 1,417 2,697 212 3 8 4,337 ST LOUIS CITY 6,843 11,950 454 7 20 19,274 ST LOUIS COUNTY 14,407 27,644 1,842 33 84 44,010 STE GENEVIEVE 237 454 40 0 2 733 STODARD 593 1,285 141 3 6 2,028 STONE 520 1,091 107 1 5 7,724 VERNON 403 877 80 2 5 1,367 VERNON 403 877 80 2 5 1,367 VERNON 589 1,137 102 59 0 4 1,735 VASHINGTON 570 1,102 59 0 4 1,735 VASHINGTON 570 1,102 59 0 4 1,735 VASHINGTON 570 1,102 59 0 4 2,93 VASHINGTON 570 1,102 59 0 4 2,93 VASHINGTON 675 1,027 81 U1 1 1,595 VARIGHT 475 1,027 81 U1 1,11 1,595 VARIGHT 475 1,027 81 U1 1 1 1,595 VARIGHT 475 1,027 81 U1 1 1 1,595 VARIGHT 475 1,027 81 U1 1 1 1,595	PULASKI	771	1,550	102	1	4	2,428
RANDOLPH 492 1,002 65 4 5 1,568 RAY 402 753 50 2 6 1,213 REYNOLDS 143 298 19 0 0 0 460 RIPLEY 336 715 62 1 3 1,117 SALINE 426 971 62 0 4 1,463 SCHUYLER 44 131 22 0 0 0 197 SCOTLAND 53 158 24 1 1 1 237 SCOTT 935 1,932 121 2 8 8, 2,998 SHANNON 189 440 34 0 5 668 SHELBY 105 267 32 0 0 0 404 45 ST CHARLES 3,173 6,946 709 15 40 10,883 ST CLAIR 162 387 22 2 3 3 576 ST FRANCOIS 1,417 2,697 212 3 8 4,337 ST LOUIS CTIY 6,843 11,950 454 7 20 19,274 5T LOUIS COUNTY 14,407 27,644 1,842 33 84 44,010 STE GENEVIEVE 237 454 40 0 2 733 STODDARD 593 1,285 141 3 6 2,028 STONE 520 1,091 107 11 2,716 236 11 288 299 WRISHT 12 1,959 49 49 49 2,445 WRISHT 10 11 1,595 40 11 11 1,595 40 11 11 1,595 40 11 11 1,595 40 11 11 1,595 11 11 1,595 11 11 1,595 11 11 1,595 11 11 1,595 11 11 1,595 11 11 1,595 11 11 1,595 11 11 1,595	PUTNAM	61	174	16	0	1	252
RAY 402 753 50 2 6 1,213 REYNOLDS 143 298 19 0 0 0 460 RIPLEY 336 715 62 1 3 1,117 SALINE 426 971 62 0 4 1,463 SCHUYLER 44 131 22 0 0 0 197 SCOTLAND 53 158 24 1 1 1 237 SCOTT 935 1,932 121 2 8 2,998 SHANNON 189 440 34 0 5 668 SHELBY 105 267 32 0 0 0 404 ST CHARLES 3,173 6,946 709 15 40 10,883 ST CLAIR 162 387 22 2 3 576 ST FRANCOIS 1,417 2,697 212 3 8 4,337 ST LOUIS CITY 6,843 11,950 454 7 20 19,274 ST LOUIS COUNTY 14,407 27,644 1,842 33 84 44,010 STE GENEVIEVE 237 454 40 0 0 2 733 STODBARD 593 1,285 141 3 6 2,028 STONE 520 1,091 107 1 5 1,724 SULLIVAN 111 267 23 0 0 0 401 TANEY 1,071 2,716 236 1 122 4,036 TEXAS 472 1,018 73 102 1 10 1,839 WASHINGTON 570 1,102 59 0 4 1,735 WAYNE 283 570 27 1 4 885 WEBSTER 688 1,597 147 4 9 2,445 WORTH 23 60 5 1,027 81 UNIT 1,595 WORTH 23 63 5 0 2 9 9 WRIGHT 475 1,027 81 UNIT 1,1595 WORTH 23 63 5 0 2 9 9 WRIGHT 475 1,027 81	RALLS	127	310	25	0	3	
RAY	RANDOLPH	492	1,002	65	4	5	1,568
RIPLEY 336 715 62 1 3 1,117 SALINE 426 971 62 0 4 4 1,463 SCHUYLER 44 131 22 0 0 0 197 SCOTLAND 53 158 24 1 1 1 237 SCOTT 935 1,932 121 2 8 2,998 SHANNON 189 440 34 0 5 668 SHELBY 105 267 32 0 0 0 444 ST CHARLES 3,173 6,946 709 15 40 10,883 ST CLAIR 162 387 22 2 3 576 ST FRANCOIS 1,417 2,697 212 3 8 4,337 ST LOUIS CITY 6,843 11,950 454 7 20 19,274 ST LOUIS COUNTY 14,407 27,644 1,842 33 84 44,010 STE GENEVIEVE 237 454 40 0 2 733 STODDARD 593 1,285 141 3 6 2,028 STONE 520 1,091 107 1 5 1,724 SULLIVAN 111 267 23 0 0 0 401 TANEY 1,071 2,716 236 1 12 4,036 TEXAS 472 1,018 77 80 2 5 1,367 WARREN 589 1,137 102 1 10 1,839 WASHINGTON 570 1,102 59 0 4 4 1,735 WASHER 688 1,597 147 4 9 2,445 WORTH 23 668 1,597 147 4 9 2,445 WORTH 23 668 50 0 2 93 WRIGHT 475 1,027 81 11 1,595	RAY	402	753	50	2	6	
SALINE         426         971         62         0         4         1,463           SCHUYLER         44         131         22         0         0         197           SCOTTAND         53         158         24         1         1         237           SCOTT         935         1,932         121         2         8         2,998           SHANNON         189         440         34         0         5         668           SHELBY         105         267         32         0         0         404           ST CHARLES         3,173         6,946         709         15         40         10,883           ST CLAIR         162         387         22         2         3         576           ST RANCOIS         1,417         2,697         212         3         8         4,337           ST LOUIS CITY         6,843         11,950         454         7         20         19,274           ST CEGENEVIEVE         237         454         40         0         2         733           STODDARD         593         1,285         141         3         6         2,028	REYNOLDS	143	298	19	0	0	460
SALINE         426         971         62         0         4         1,463           SCHUYLER         44         131         22         0         0         197           SCOTT         935         1,932         121         2         8         2,998           SHANNON         189         440         34         0         5         668           SHELBY         105         267         32         0         0         0         404           ST CHARLES         3,173         6,946         709         15         40         10,883           ST CLAIR         162         387         22         2         3         576           ST FRANCOIS         1,417         2,697         212         3         8         4,337           ST LOUIS CITY         6,843         11,950         454         7         20         19,274           ST LOUIS COUNTY         14,407         27,644         1,842         33         84         44,010           STE GENEVIEVE         237         454         40         0         2         733           STONE         520         1,091         107         1         5	RIPLEY	336	715	62	1	3	1,117
SCOTLAND         53         158         24         1         1         237           SCOTT         935         1,932         121         2         8         2,998           SHANNON         189         440         34         0         5         668           SHELBY         105         267         32         0         0         0         404           ST CHARLES         3,173         6,946         709         15         40         10,883           ST CLAIR         162         387         22         2         2         3         576           ST FRANCOIS         1,417         2,697         212         3         8         4,337           ST LOUIS CITY         6,843         11,950         454         7         20         19,274           ST LOUIS COUNTY         14,407         27,644         1,842         33         84         44,010           STE GENEVIEVE         237         454         40         0         2         733           STODDARD         593         1,285         141         3         6         2,028           STONE         520         1,091         107         1 <td>SALINE</td> <td>426</td> <td>971</td> <td>62</td> <td>0</td> <td>4</td> <td></td>	SALINE	426	971	62	0	4	
SCOTT         935         1,932         121         2         8         2,998           SHANNON         189         440         34         0         5         668           SHELBY         105         267         32         0         0         404           ST CHARLES         3,173         6,946         709         15         40         10,883           ST CLAIR         162         387         22         2         3         576           ST FRANCOIS         1,417         2,697         212         3         8         4,337           ST LOUIS CITY         6,843         11,950         454         7         20         19,274           ST LOUIS COUNTY         14,407         27,644         1,842         33         84         44,010           STE GENEVIEVE         237         454         40         0         0         2         733           STONE         520         1,091         107         1         5         1,724           SULLIVAN         111         267         23         0         0         401           TEXAS         472         1,018         73         1         6	SCHUYLER	44	131	22	0	0	197
SHANNON         189         440         34         0         5         668           SHELBY         105         267         32         0         0         404           ST CHARLES         3,173         6,946         709         15         40         10,883           ST CLAIR         162         387         22         2         3         576           ST FRANCOIS         1,417         2,697         212         3         8         4,337           ST LOUIS CITY         6,843         11,950         454         7         20         19,274           ST LOUIS COUNTY         14,407         27,644         1,842         33         84         44,010           STE GENEVIEVE         237         454         40         0         2         733           STODDARD         593         1,285         141         3         6         2,028           STONE         520         1,091         107         1         5         1,724           SULLIVAN         111         267         23         0         0         401           TANEY         1,071         2,716         236         1         12         4	SCOTLAND	53	158	24	1	1	237
SHANNON         189         440         34         0         5         668           SHELBY         105         267         32         0         0         404           ST CHARLES         3,173         6,946         709         15         40         10,883           ST CLAIR         162         387         22         2         2         3         576           ST FRANCOIS         1,417         2,697         212         3         8         4,337           ST LOUIS CITY         6,843         11,950         454         7         20         19,274           ST LOUIS COUNTY         14,407         27,644         1,842         33         84         44,010           STE GENEVIEVE         237         454         40         0         2         733           STODDARD         593         1,285         141         3         6         2,028           STONE         520         1,091         107         1         5         1,724           SULLIVAN         111         267         23         0         0         401           TANEY         1,071         2,716         236         1         12	SCOTT	935	1,932	121	2	8	2,998
ST CHARLES         3,173         6,946         709         15         40         10,883           ST CLAIR         162         387         22         2         3         576           ST FRANCOIS         1,417         2,697         212         3         8         4,337           ST LOUIS CITY         6,843         11,950         454         7         20         19,274           ST LOUIS COUNTY         14,407         27,644         1,842         33         84         44,010           STE GENEVIEVE         237         454         40         0         2         733           STODDARD         593         1,285         141         3         6         2,028           STONE         520         1,091         107         1         5         1,724           SULLIVAN         111         267         23         0         0         401           TANEY         1,071         2,716         236         1         12         4,036           TEXAS         472         1,018         73         1         6         1,570           VERNON         403         877         80         2         5         <	SHANNON	189	·	34	0		
ST CLAIR         162         387         22         2         3         576           ST FRANCOIS         1,417         2,697         212         3         8         4,337           ST LOUIS CITY         6,843         11,950         454         7         20         19,274           ST LOUIS COUNTY         14,407         27,644         1,842         33         84         44,010           STE GENEVIEVE         237         454         40         0         2         733           STODDARD         593         1,285         141         3         6         2,028           STONE         520         1,091         107         1         5         1,724           SULLIVAN         111         267         23         0         0         401           TANEY         1,071         2,716         236         1         12         4,036           TEXAS         472         1,018         73         1         6         1,570           VERNON         403         877         80         2         5         1,367           WASHINGTON         570         1,102         59         0         4         1,7	SHELBY	105	267	32	0	0	404
ST CLAIR         162         387         22         2         3         576           ST FRANCOIS         1,417         2,697         212         3         8         4,337           ST LOUIS CITY         6,843         11,950         454         7         20         19,274           ST LOUIS COUNTY         14,407         27,644         1,842         33         84         44,010           STE GENEVIEVE         237         454         40         0         2         733           STODDARD         593         1,285         141         3         6         2,028           STONE         520         1,091         107         1         5         1,724           SULLIVAN         111         267         23         0         0         401           TANEY         1,071         2,716         236         1         12         4,036           TEXAS         472         1,018         73         1         6         1,570           VERNON         403         877         80         2         5         1,367           WASHINGTON         570         1,102         59         0         4         1,7	ST CHARLES	3,173	6,946	709	15	40	10,883
ST FRANCOIS         1,417         2,697         212         3         8         4,337           ST LOUIS CITY         6,843         11,950         454         7         20         19,274           ST LOUIS COUNTY         14,407         27,644         1,842         33         84         44,010           STE GENEVIEVE         237         454         40         0         2         733           STODDARD         593         1,285         141         3         6         2,028           STONE         520         1,091         107         1         5         1,724           SULLIVAN         111         267         23         0         0         401           TANEY         1,071         2,716         236         1         12         4,036           TEXAS         472         1,018         73         1         6         1,570           VERNON         403         877         80         2         5         1,367           WASHINGTON         570         1,102         59         0         4         1,735           WAYNE         283         570         27         1         4         885<	ST CLAIR	162	387	22		3	576
ST LOUIS CITY         6,843         11,950         454         7         20         19,274           ST LOUIS COUNTY         14,407         27,644         1,842         33         84         44,010           STE GENEVIEVE         237         454         40         0         0         2         733           STODDARD         593         1,285         141         3         6         2,028           STONE         520         1,091         107         1         5         1,724           SULLIVAN         111         267         23         0         0         401           TANEY         1,071         2,716         236         1         12         4,036           TEXAS         472         1,018         73         1         6         1,570           VERNON         403         877         80         2         5         1,367           WARREN         589         1,137         102         1         10         1,839           WAYNE         283         570         27         1         4         885           WEBSTER         688         1,597         147         4         9		1,417	2,697	212	3	8	4,337
STE GENEVIEVE         237         454         40         0         2         733           STODDARD         593         1,285         141         3         6         2,028           STONE         520         1,091         107         1         5         1,724           SULLIVAN         111         267         23         0         0         401           TANEY         1,071         2,716         236         1         12         4,036           TEXAS         472         1,018         73         1         6         1,570           VERNON         403         877         80         2         5         1,367           WARREN         589         1,137         102         1         10         1,839           WASHINGTON         570         1,102         59         0         4         1,735           WAYNE         283         570         27         1         4         885           WEBSTER         688         1,597         147         4         9         2,445           WORTH         23         63         5         0         2         93           WRIGHT <td>ST LOUIS CITY</td> <td>6,843</td> <td>·</td> <td>454</td> <td></td> <td></td> <td>19,274</td>	ST LOUIS CITY	6,843	·	454			19,274
STE GENEVIEVE         237         454         40         0         2         733           STODDARD         593         1,285         141         3         6         2,028           STONE         520         1,091         107         1         5         1,724           SULLIVAN         111         267         23         0         0         401           TANEY         1,071         2,716         236         1         12         4,036           TEXAS         472         1,018         73         1         6         1,570           VERNON         403         877         80         2         5         1,367           WARREN         589         1,137         102         1         10         1,839           WASHINGTON         570         1,102         59         0         4         1,735           WAYNE         283         570         27         1         4         885           WEBSTER         688         1,597         147         4         9         2,445           WORTH         23         63         5         0         2         93           WRIGHT <td>ST LOUIS COUNTY</td> <td>14,407</td> <td>·</td> <td></td> <td>33</td> <td>84</td> <td></td>	ST LOUIS COUNTY	14,407	·		33	84	
STODDARD         593         1,285         141         3         6         2,028           STONE         520         1,091         107         1         5         1,724           SULLIVAN         111         267         23         0         0         401           TANEY         1,071         2,716         236         1         12         4,036           TEXAS         472         1,018         73         1         6         1,570           VERNON         403         877         80         2         5         1,367           WARREN         589         1,137         102         1         10         1,839           WASHINGTON         570         1,102         59         0         4         1,735           WAYNE         283         570         27         1         4         885           WEBSTER         688         1,597         147         4         9         2,445           WORTH         23         63         5         0         2         93           WRIGHT         475         1,027         81         1         11         1,595			,	,			733
STONE         520         1,091         107         1         5         1,724           SULLIVAN         111         267         23         0         0         401           TANEY         1,071         2,716         236         1         12         4,036           TEXAS         472         1,018         73         1         6         1,570           VERNON         403         877         80         2         5         1,367           WARREN         589         1,137         102         1         10         1,839           WASHINGTON         570         1,102         59         0         4         1,735           WAYNE         283         570         27         1         4         885           WEBSTER         688         1,597         147         4         9         2,445           WORTH         23         63         5         0         2         93           WRIGHT         475         1,027         81         1         11         1,595	STODDARD			141	3	6	
SULLIVAN         111         267         23         0         0         401           TANEY         1,071         2,716         236         1         12         4,036           TEXAS         472         1,018         73         1         6         1,570           VERNON         403         877         80         2         5         1,367           WARREN         589         1,137         102         1         10         1,839           WASHINGTON         570         1,102         59         0         4         1,735           WAYNE         283         570         27         1         4         885           WEBSTER         688         1,597         147         4         9         2,445           WORTH         23         63         5         0         2         93           WRIGHT         475         1,027         81         1         11         1,595	STONE		·				
TANEY         1,071         2,716         236         1         12         4,036           TEXAS         472         1,018         73         1         6         1,570           VERNON         403         877         80         2         5         1,367           WARREN         589         1,137         102         1         10         1,839           WASHINGTON         570         1,102         59         0         4         1,735           WAYNE         283         570         27         1         4         885           WEBSTER         688         1,597         147         4         9         2,445           WORTH         23         63         5         0         2         93           WRIGHT         475         1,027         81         1         11         1,595	SULLIVAN		·	23	0		401
TEXAS         472         1,018         73         1         6         1,570           VERNON         403         877         80         2         5         1,367           WARREN         589         1,137         102         1         10         1,839           WASHINGTON         570         1,102         59         0         4         1,735           WAYNE         283         570         27         1         4         885           WEBSTER         688         1,597         147         4         9         2,445           WORTH         23         63         5         0         2         93           WRIGHT         475         1,027         81         1         11         1,595							
VERNON         403         877         80         2         5         1,367           WARREN         589         1,137         102         1         10         1,839           WASHINGTON         570         1,102         59         0         4         1,735           WAYNE         283         570         27         1         4         885           WEBSTER         688         1,597         147         4         9         2,445           WORTH         23         63         5         0         2         93           WRIGHT         475         1,027         81         1         11         1,595							
WARREN     589     1,137     102     1     10     1,839       WASHINGTON     570     1,102     59     0     4     1,735       WAYNE     283     570     27     1     4     885       WEBSTER     688     1,597     147     4     9     2,445       WORTH     23     63     5     0     2     93       WRIGHT     475     1,027     81     1     11     1,595							
WASHINGTON         570         1,102         59         0         4         1,735           WAYNE         283         570         27         1         4         885           WEBSTER         688         1,597         147         4         9         2,445           WORTH         23         63         5         0         2         93           WRIGHT         475         1,027         81         1         11         1,595						_	
WAYNE     283     570     27     1     4     885       WEBSTER     688     1,597     147     4     9     2,445       WORTH     23     63     5     0     2     93       WRIGHT     475     1,027     81     1     11     1,595							
WEBSTER     688     1,597     147     4     9     2,445       WORTH     23     63     5     0     2     93       WRIGHT     475     1,027     81     1     11     1,595							
WORTH         23         63         5         0         2         93           WRIGHT         475         1,027         81         1         11         1,595							
WRIGHT 475 1,027 81 1 11 1,595							,
	NOT AVAILABLE	7	8				16

#### TABLE 16 MAGI CHILDREN NOVEMBER 2022

	NON CHIP	CHIP	CHIP				SHOW ME	PE	TOTAL
	POVERTY	NON-PREMIUM	PREMIUM	MHF	TMH	NEWBORNS	HEALTHY BABIES	FOR KIDS	CHILDREN
STATEWIDE	331,608	381	28,777	222,971	191	109,372	5,342	268	698,910
ADAIR	1,424	2	158	814	1	502	40	1	2,942
ANDREW	707	0	62	358	0	210	6	0	1,343
ATCHISON	280		41	134	0	54	3	0	512
AUDRAIN	1,655	7	118	954	0	502	21	1	3,258
BARRY	3,019	<del> </del>	186	1,528	3	796	29	1	5,565
BARTON	949		59	516	0	277	9	0	1,811
BATES	1,030	ļ	63	529	0	294	8	2	1,930
BENTON	1,258	·	119	697	1	329	5	0	2,409
BOLLINGER	845		62	556	0	279	5	0	1,747
BOONE	7,731	10	729	5,228	7	2,489	146	29	16,369
BUCHANAN	5,280	<del> </del>	369	4,100	6	1,983	98	7	11,848
BUTLER	3,324	<del> </del>	275	2,416	9	1,396	18	0	7,441
CALDWELL	491	0	51	302	0	167	2	0	1,013
CALLAWAY	2,350	·	204	1,427	4	773	11	1	4,771
CAMDEN	2,648		284	1,291	0	710	36	2	4,972
CAPE GIRARDEAU	4,088	·	403	2,670	1	1,404	49	4	8,624
CARROLL	485	ļ	54	251	0	139	1	0	930
CARTER	560	<del> </del>	37	307	0	205	4	0	1,115
CASS	4,930	<del> </del>	660	2,926	2	1,361	68	1	9,956
CEDAR	1,117	0	92	639	2	361	2	2	2,215
CHARITON	361	0	46	206	0	112	0	0	725
CHRISTIAN	5,818	·	828	2,584	5	1,585	86	4	10,914
CLARK	423	3	40	240	0	110	3	0	819
CLAY	10,359		1,109	6,679	4	3,213	177	4	21,554
CLINTON	979		82	582	0	316	8	3	1,971
COLE	3,704		303	2,615	1	1,171	46	3	7,849
COOPER	1,002	1	72	469	0	296	10	0	1,850
CRAWFORD	1,720	<del> </del>	167	990	0	519	4	0	3,401
DADE	490		50	271	2	123	5	0	942
DALLAS	1,225	<del> </del>	130	703	0	357	12	2	2,429
DAVIESS	610	<del> </del>	87	274	0	170	5	2	1,148
DE KALB	417		65	223	0	140	4	0	849
DENT	1,215	ļ	113	743	3	334	6	2	2,419
DOUGLAS	1,028	<del> </del>	98	670	0	317	4	1	2,118
DUNKLIN	2,483		168	2,417	1	958	29	0	6,056
FRANKLIN	5,186	†	464	3,050	2	1,723	39	9	10,475
GASCONADE	767	ļ	103	438	0	216	6	2	1,538
GENTRY GREENE	448	ļ	49	183	0	126	3	0	809
GRUNDY	16,885 685	<del> </del>	1,560 39	10,311 354	5 0	6,334 193	300 5	15 0	35,429
HARRISON	603		50	313	0	131	5	0	1,277
		<del></del>					7	0	1,103
HENRY HICKORY	1,492 570	<del> </del>	167 43	875 322	1 0	514 170	3	0	3,057 1,108
HOLT	225	<del>                                     </del>	19	110	0	65	2	0	421
HOWARD	626	ļ	69	231	0	173	4	0	1,103
HOWELL	3,670		346	2,169	1	1,106	29	1	7,324
IRON	718	<del> </del>	45	462	0	221	4	0	1,453
JACKSON	41,631	ļ	3,151	34,432	20	13,774	1,250	39	94,361
JASPER	9,729	<u> </u>	652	5,648	5	2,928	235	6	19,207
JEFFERSON	9,709	<del> </del>	965	6,200	1	3,393	85	0	20,362
JOHNSON	2,218		246	1,314	2	734	31	2	4,549
KNOX	270	-	35	111	0	66	2	0	484
LACLEDE	2,925	ļ	289	1,704	1	1,043	27	1	5,995
LAFAYETTE	1,798	<del> </del>	210	1,125	0	575	17	1	3,727
LAWRENCE	3,217	<del> </del>	213	1,721	4	1,001	43	0	6,201
LEWIS	488		58	318	0	1,001	3	2	999
LINCOLN	3,052	·	376	1,992	4	999	22	5	6,450
LINN	740	<del> </del>	78	448	1	267	4	0	1,538
LIVINGSTON	845	ļ	73	433	0	304	3	0	1,658
FIVINGSTON		-	122	453	2	328	7	0	1,954
MACON	1,041	, ,					, ,		1 45/

#### TABLE 16 MAGI CHILDREN NOVEMBER 2022

NAMES		NON CHIP	CHIP	CHIP				SHOW ME	PE	TOTAL
MARIES   438		1	_		MHF	ТМН	NEWBORNS			
MARION  1.816  1.170  1.099  0.060  1.77  1.4  3.4696  MRCCRR  1.55  0.028  9.2  0.046  1.03  0.5888  1.8  0.3264  MRSSSSPPI  901  0.067  1.33  0.0588  1.8  0.0207  MSSSSSPPI  901  0.067  1.33  0.0588  1.8  0.0207  MSSSSSPPI  902  0.067  1.33  0.0588  1.8  0.0207  MSSSSSPPI  903  1.0229  1.1  1.000000000000000000000000000000	MARIES	433	0	50	255	0	133		1	872
MCDONALD	MARION			170		0		17	4	
MERCER 1.55 0 28 92 0 46 1 0 322  MILLER 1.552 0 201 1,035 0 588 18 0 0 2,076  MISSISPPI 901 0 6 67 733 0 367 8 0 2,076  MISSISSPPI 902 0 66 257 0 176 5 0 1,072  MONROE 524 0 665 257 0 176 5 0 1,072  MONROE 630 0 87 401 0 229 15 0 1,034  MORGAN 1.495 1 210 848 0 426 11 0 2,299  NEW MADDID 1.100 2 63 889 0 411 2 0 0 2,402  NEW MADDID 1.100 2 2 63 889 0 411 2 2 0 2,299  NEW MADDID 1.100 2 2 63 889 0 411 2 0 0 2,402  NEW MADDID 1.100 2 2 63 889 0 411 2 0 0 2,402  NEW MADDID 1.100 2 2 63 889 0 411 2 0 0 2,402  NEW MADDID 1.100 2 2 63 889 0 411 5 5 1 1,503  NEW MADDID 1.100 2 2 63 889 0 411 5 5 1 1,503  NEW MADDID 1.100 2 2 63 889 0 411 6 0 0 890  NEW MADDID 1.100 3 78 584 0 5 22 1,001 110 6 8 821  NEW MADDID 1.100 3 78 584 0 5 22 1,001 110 6 8 822  NEW MADDID 1.101 3 78 584 0 5 22 1 0 1,001 110 6 8 822  NEW MADDID 1.102 3 78 584 0 5 22 1 0 1,001 110 6 8 822  NEW MADDID 1.101 3 78 584 0 5 22 1 1 0 1,001 110 6 8 822  NEW MADDID 1.101 3 78 584 0 5 22 1 0 1,001 110 6 8 822  NEW MADDID 1.101 3 78 584 0 5 22 1 1 0 1,001 110 6 8 822  NEW MADDID 1.101 3 78 584 0 5 22 1 1 0 1,001 110 6 8 8 22 1 1,001 110 110 6 8 8 22 1 1,001 110 110 110 110 110 110 110 110			<del> </del>					57	12	
MILLER 1,852 0 201 1,035 0 588 18 0 3,694 MISSISSIPPI 901 0 67 733 0 367 8 0 2,076 MONITEAU 990 3 103 399 1 229 15 0 1,710 MONROG 524 0 65 257 0 176 5 0 1,027 MONTGOMERY 630 0 87 401 0 219 4 0 1,341 MORGAN 1,495 1 210 848 0 426 11 0 2,991 NEW MADRID 1,100 2 6 63 889 0 411 2 0 0,267 NEW MADRID 1,100 2 6 63 889 0 411 2 0 0,267 NEW MADRID 1,100 2 7 63 889 0 411 2 0 0,267 NEW MADRID 1,100 2 3 78 584 0 262 12 0 0 1,951 NEW MADRID 1,101 3 770 0 231 5 1 1,503 ONEGON 1,022 3 78 584 0 262 12 0 0 1,951 NEW MADRID 1,012 3 78 584 0 262 12 0 0 1,951 NEW MADRID 1,012 3 78 584 0 262 12 0 0 1,951 NEW MADRID 1,014 3 78 584 0 262 12 0 0 1,951 NEW MADRID 1,014 3 78 584 0 165 4 1 4 0 1,431 NEW MADRID 1,014 3 78 584 0 165 4 1 4 0 1,431 NEW MADRID 1,014 3 78 584 0 165 4 1 4 0 1,431 NEW MADRID 1,014 3 78 584 0 165 4 1 4 0 1,431 NEW MADRID 1,014 3 78 584 0 165 4 1 4 0 1,431 NEW MADRID 1,014 1 1 1 1 1 1 1 1 1 1 1 1 1 1 1 1 1 1	MERCER		<del> </del>	28			46	1	0	
MISSISSIPPI 901 0 67 733 0 367 8 0 2,076	MILLER	1,852	0		1,035	0	588	18	0	3,694
MONITEAU   960   3   103   399   1   229   15   0   1,710   1,710   1   1,711   1   1,111	MISSISSIPPI		<u> </u>			0			0	
MONTGOMERY   630	MONITEAU	960	3	103	399	1	229	15	0	
MONTGOMERY   630	MONROE	524	<u> </u>	65		0	176		0	1,027
NEW MADRID  1,100  2 63  889  0 411  2 0 2,467  NEWTON  4,598  2 400  2,402  2 1,301  110  6 8,821  NOOAWAY  780  0 1116  370  0 231  5 1 1,503  OREGON  1,012  3 78  584  0 262  12 0 1,951  OSAGE  451  2 55  231  0 145  6 0 890  OZARK  780  0 58  428  0 161  4 0 1,431  PERMISCOT  1,434  0 76  1,471  0 539  6 0 3,426  PERRY  978  0 108  5 8428  0 161  4 0 1,431  PERMISCOT  1,434  0 76  1,471  0 539  6 0 3,426  PERRY  978  0 108  5 821  1,517  2 1,109  80  2 7,379  PHELPS  2,551  1 232  1,547  4 838  49  12 5,234  PIKE  1,051  0 94  660  0 314  10 0 2,129  PUTHATE  3,447  7 403  2,135  0 102  7 1  7 1  7 1  7 1  7 1  7 1  7 1  8 1  8	MONTGOMERY	630	0		401	0	219		0	
NEW MADRID  1.100  2 63  889  0 411  2 0 2.467  NEWTON  4.598  2 400  2.402  2 1.301  110  6 8.821  NODAWAY  780  0 1.16  370  0 231  5 1 1.503  OREGON  1.012  3 78  584  0 262  12 0 1.951  OSAGE  451  2 55  231  0 1.45  6 0 890  OZARK  780  0 58  428  0 161  4 0 1.431  PERMISCOT  1.444  0 76  1.471  0 539  6 0 3.426  PERRY  978  0 108  5 8428  0 161  4 0 1.431  PERMISCOT  1.444  0 76  1.471  0 539  6 0 3.426  PERRY  978  0 108  5 838  0 302  13 2 1.941  PETTIS  3,740  8 281  2,157  2 1.109  80 2 7.379  PHELPS  2.551  1 232  1,547  4 838  49  12 5.234  PIKE  1.051  0 944  6600  0 3144  10 0 0 2.129  PULATR  3,447  7 403  2,258  1 1.75  1,666  3 3836  2 30  5 50  PUTNAM  200  0 31  1 131  0 90  1 0 157  PUTNAM  200  0 31  1 131  0 90  1 0 157  PUTNAM  200  0 31  1 131  0 90  1 0 543  RABLS  SANDOLPH  1,584  0 120  1,030  8 324  0 157  1,030  8 30  8 30  3 30  5 50  8 30	MORGAN	1,495	1	210	848	0	426	11	0	2,991
NODAWAY 780 0 116 370 0 231 5 1 1.503 OREGON 1,012 3 78 584 0 262 12 0 1.951 OSAGE 451 2 55 231 0 145 6 0 890 OZARK 780 0 58 428 0 161 4 0 1.431 PERMISCOT 1,1434 0 76 1,371 0 539 6 0 3.431 PERMISCOT 1,1434 0 76 1,371 0 539 6 0 3.431 PERMISCOT 1,1434 0 76 1,371 0 539 6 0 3.431 PERMISCOT 1,1434 0 76 1,371 0 539 6 0 3.431 PERMISCOT 1,1434 0 76 1,371 0 539 6 0 3.431 PERMISCOT 1,1434 0 76 1,371 0 539 6 0 3.431 PERMISCOT 1,1434 0 76 1,371 0 539 6 0 3.02 13 2 1,941 PERMISCOT 3,740 8 281 2,157 2 1,109 80 2 7,347 PHELPS 2,551 1 232 1,547 4 838 49 12 5,234 PIKE 1,051 0 94 660 0 314 10 0 0 2,129 PIKE 1,051 0 94 660 0 314 10 0 0 2,129 PIKE 1,051 0 94 660 0 314 10 0 0 2,129 PULASKI 2,268 2 208 1,230 0 655 19 0 4,322 PULASKI 2,263 1 1.75 1,666 3 836 23 0 5,067 PUTNAM 290 0 311 131 10 90 1 1 0 543 RALIS 509 3 48 279 0 157 4 3 1,033 RANDOLPH 1,584 0 120 1,030 0 570 8 0 3,312 RAY 1,171 0 992 765 0 413 5 0 2,444 REYNOLDS 456 0 38 324 0 182 5 0 1,003 RANDOLPH 1,1584 0 120 1,030 0 570 8 0 3,312 RAY 1,171 0 992 765 0 413 5 0 2,444 REYNOLDS 456 0 34 94 0 68 3 0 444 REYNOLDS 456 0 34 94 0 68 3 0 444 REYNOLDS 456 0 34 94 0 68 3 0 444 REYNOLDS 456 0 34 94 0 68 3 0 444 REYNOLDS 456 0 34 94 0 68 3 0 444 REYNOLDS 456 0 34 94 0 68 3 0 444 REYNOLDS 456 0 34 94 0 68 3 0 444 REYNOLDS 456 0 34 94 0 68 3 0 444 REYNOLDS 456 0 34 94 0 68 3 0 444 REYNOLDS 456 0 34 94 0 68 3 0 444 REYNOLDS 456 0 34 94 0 68 3 0 444 REYNOLDS 456 0 34 94 0 68 3 0 444 REYNOLDS 456 0 34 94 0 68 3 0 444 REYNOLDS 456 0 34 94 0 68 3 0 444 REYNOLDS 456 0 34 94 0 68 3 0 444 REYNOLDS 456 0 3 3 49 0 6 6 3 3 0 444 REYNOLDS 456 0 3 3 49 0 68 3 0 0 444 REYNOLDS 456 0 0 34 94 0 68 3 0 0 444 REYNOLDS 456 0 0 34 94 0 68 3 0 0 444 REYNOLDS 456 0 0 34 94 0 68 3 0 0 444 REYNOLDS 456 0 0 34 94 0 68 3 0 0 444 REYNOLDS 456 0 0 34 94 0 68 3 0 0 0 444 REYNOLDS 456 0 0 34 94 0 68 3 0 0 0 0 0 0 0 0 0 0 0 0 0 0 0 0 0 0	NEW MADRID		<del> </del>	63	889	0	411	2	0	
NODAWAY   780	NEWTON	4,598	<del> </del>	400	2,402	2	1,301	110	6	8,821
OREGON 1,012 3 78 584 0 262 12 0 1,951 OSAGE 451 2 55 231 0 145 6 0 0 890 OZARK 780 0 58 428 0 161 4 0 1,431 PEMISCOT 1,434 0 76 1,371 0 539 6 0 0 3,426 PERRY 978 0 108 538 0 302 13 2 1,362 PERRY 978 0 108 538 0 302 13 2 1,342 PETTIS 3,740 8 281 2,157 2 1,109 80 2 7,379 PHELPS 2,551 1 232 1,547 4 838 49 12 5,524 PIKE 1,051 0 94 660 0 314 10 0 2,129 PLATTE 3,447 7 403 2,155 0 1,022 71 0 7,105 POLK 2,208 2 208 1,230 0 655 19 0 4,322 PULASKI 2,363 1 175 1,666 3 836 23 0 5,067 PULASKI 2,363 1 175 1,666 3 836 23 0 5,067 PULASKI 2,363 1 175 1,666 3 836 23 0 5,067 PULASKI 2,363 1 175 1,666 3 836 23 0 5,067 PULASKI 2,363 1 175 1,666 3 836 23 0 5,067 PULASKI 2,363 1 175 1,666 3 836 23 0 5,067 PULASKI 3,344 0 120 1,330 0 570 8 0 3,312 RALLS 509 3 48 279 0 157 4 3 1,003 RALLS 609 3 48 279 0 157 4 3 1,003 RANDOLPH 1,584 0 120 1,030 0 570 8 0 3,312 RAY 1,171 0 92 765 0 413 5 0 2,446 REYNOLDS 456 0 38 324 0 182 5 0 1,003 REVEY 1,119 1 113 724 2 383 6 0 2,34 SALINE 1,603 3 102 939 1 407 15 1 3,071 SCHUYLER 245 0 34 94 0 68 3 0 0 1,003 SALINE 1,603 3 102 939 1 407 15 1 3,071 SCHUYLER 245 0 34 94 0 68 3 0 0 1,003 SCHUYLER 1,245 0 34 94 0 68 3 0 0 1,003 SCHUYLER 1,245 0 34 94 0 68 3 0 0 1,003 SCHUYLER 1,245 0 34 94 0 68 3 0 0 1,003 SCHUYLER 1,245 0 34 94 0 68 3 0 0 1,003 SCHUYLER 245 0 34 94 0 68 3 0 0 1,003 SCHUYLER 1,403 1 0 0 0 1,459 SHELEY 1,119 1 113 724 2 383 6 0 2,246 SCOTT 2,339 2 2 128 2,077 3 1,155 25 0 6,419 SHANNON 755 0 51 435 0 212 6 0 1,459 SHELEY 1,404 0 56 202 0 119 6 0 8 23 ST CHARRES 10,776 22 1,245 6,420 3 3,009 210 2 21,707 ST CLAIR 636 3 50 370 0 166 2 1 1,228 ST CHARRES 10,776 2 2 1,245 6,420 3 3,099 210 2 21,707 ST CLAIR 636 3 50 370 0 166 2 1 1,228 ST CHARRES 10,776 1 3,660 3 3,200 1 3,900 1 3,900 1 3,900 3 3,900	NODAWAY			116						
OSAGE 451 2 55 231 0 145 6 0 890 OZARK 780 0 58 428 0 161 4 0 1.431 PEMISCOT 1,434 0 76 1,371 0 539 6 0 0 3,426 PERRY 978 0 108 538 0 302 13 2 1,941 PEMISCOT 3,740 8 281 2,157 2 1,109 80 2 7,379 PHELPS 2,551 1 232 1,547 4 838 49 12 5,234 PIKE 1,051 0 94 660 0 314 10 0 0 2,129 PLATTE 3,447 7 403 2,155 0 1,022 71 0 7,105 POLK 2,208 2 208 1,230 0 655 19 0 4,322 PULASKI 2,363 1 175 1,666 3 836 23 0 5,067 PUTNAM 290 0 31 131 0 99 1 0 0 543 RALLS 509 3 1 48 279 0 1577 4 3 1,003 RANDOLPH 1,584 0 120 1,003 0 555 19 0 0 5,334 RALLS 509 3 1 48 279 0 1577 4 3 1,003 RANDOLPH 1,584 0 120 1,030 0 555 19 0 0 3,341 5 0 0 5 0 143 5 0 0 1,002 1 0 0 0 1 0 0 0 0 0 0 0 0 0 0 0 0 0			ļ					12	0	
OZARK         780         0         58         428         0         161         4         0         1.434           PERISCOT         1.434         0         76         1,371         0         539         6         0         3.426           PERIY         978         0         108         538         0         302         13         2         1,911           PETTIS         3,740         8         281         2,157         2         1,109         80         2         7,379           PIKE         1,051         0         94         660         0         314         10         0         2,129           PICATE         1,347         7         403         2,155         0         1,022         71         0         7,105           POLK         2,208         2         208         1,230         0         655         19         0         4,322           PULASKI         2,363         1         175         1,666         3         836         23         0         5,007           PUTMAM         290         3         48         279         0         157         4         3         1,003<							<u> </u>		0	
PEMISCOT			·						0	
PERRY	PEMISCOT	1,434	0		1,371	0	539	6	0	
PETTIS 3,740 8 281 2,157 2 1,109 80 2 7,379 PHELPS 2,551 1 232 1,547 4 838 49 12 5,234 PIKE 1,051 0 94 660 0 314 10 0 2,125 PLATTE 3,447 7 403 2,155 0 1,022 71 0 7,105 POLK 2,208 2 208 1,230 0 655 19 0 4,322 PULASKI 2,363 1 175 1,666 3 836 23 0 5,067 PUTNAM 290 0 31 131 0 90 1 0 157 4 3 1,003 RANDOLPH 1,584 0 120 1,030 0 5570 8 0 3,312 RALLS 509 3 848 279 0 157 4 3 5,032 RANDOLPH 1,584 0 120 1,030 0 570 8 0 3,312 RAY 1,171 0 92 765 0 413 5 0 0 2,448 REYNOLDS 456 0 38 324 0 182 5 0 0 1,005 RIPLEY 1,119 1 113 724 2 833 6 0 0 2,348 SALINE 1,603 3 102 939 1 407 15 1 3,007 SCHUYLER 245 0 34 94 0 68 3 0 0 2,348 SCOTLAND 252 1 45 128 0 53 1 0 480 SCOTT 2,339 2 2 18 2,077 3 1,155 25 0 6,419 SHAINNON 755 0 51 435 0 222 0 149 6 0 823 ST CHARLES 10,776 22 1,245 6,420 3 3,029 210 2 21,707 ST LOUIS CITY 17,323 10 708 16,145 16 6,23 38 14 4,477 ST LOUIS CIVITY 17,323 10 708 16,145 16 6,23 38 11 0 8,278 ST CLAIR 636 3 0 69 487 0 239 1 743 3 2 0 8,278 ST CLOUNTY 17,323 10 708 16,145 16 6,23 38 11 0 8,278 ST CLOUNTY 17,323 10 708 16,145 16 6,23 38 11 0 4,477 ST LOUIS CIVITY 17,323 10 708 16,145 16 6,23 38 11 0 4,477 ST LOUIS CIVITY 17,323 10 708 16,145 16 6,23 38 11 0 4,477 ST LOUIS CIVITY 17,323 10 708 16,145 16 6,23 38 11 0 4,477 ST LOUIS CIVITY 17,323 10 708 16,145 16 6,23 38 11 0 4,477 ST LOUIS CIVITY 17,323 10 708 16,145 16 6,23 38 11 4 4,477 ST LOUIS CIVITY 17,323 10 708 16,145 16 6,23 38 11 0 4,477 ST LOUIS CIVITY 17,323 10 708 16,145 16 6,23 38 11 4 4,477 ST LOUIS CIVITY 17,323 10 708 16,145 16 6,23 38 11 4 4,477 ST LOUIS CIVITY 17,323 10 708 16,145 16 6,23 38 11 0 4,477 ST LOUIS CIVITY 17,323 10 708 16,145 16 6,23 38 11 0 4,477 ST LOUIS CIVITY 17,323 10 708 16,145 16 6,23 38 11 0 4,477 ST LOUIS CIVITY 17,323 10 708 16,145 16 6,23 38 11 0 4,477 ST LOUIS CIVITY 17,323 10 708 16,145 16 6,23 38 11 0 4,477 ST LOUIS CIVITY 17,323 10 708 16,145 16 6,23 38 11 0 4,477 ST LOUIS CIVITY 17,323 10 708 16,145 16 6,23 38 11 0 4,477 ST LOUIS CIVITY 17,323 10 708 16,145 16 6,23 3 38 11 4 4,477 ST LOUIS CIVITY 17,323 10 708 16,145 16 6,	PERRY	<u> </u>						13	2	
PHELPS 2,551 1 232 1,547 4 838 49 12 5,234 PIKE 1,051 0 94 660 0 314 10 0 2,129 PIKTE 1,051 0 94 660 0 314 10 0 2,129 PIKTE 3,447 7 403 2,155 0 1,022 71 0 7,129 POLK 2,208 2 208 1,230 0 655 19 0 4,322 POLASKI 2,363 1 175 1,666 3 836 23 0 5,067 PUTNAM 290 0 31 131 0 90 1 1 0 543 RALLS 509 3 48 279 0 157 4 3 1,003 RANDOUPH 1,584 0 120 1,030 0 570 8 0 3,312 RAY 1,171 0 92 765 0 413 5 0 0 2,446 REYNOLDS 456 0 88 324 0 182 5 0 1,005 RIPLEY 1,119 1 113 724 2 383 6 0 0 2,348 RIPLEY 1,119 1 113 724 2 383 6 0 0 2,348 SALINE 1,603 3 102 939 1 407 15 1 3,071 SCHUYLER 245 0 34 94 0 668 3 1 0 0 444 SCOTIAND 252 1 45 128 0 53 1 1,055 25 0 6,419 SHANDON 755 0 1 4 3 5 0 0 1,495 SHANDON 755 0 1 4 3 1,003 3 102 939 1 1 407 15 1 3,071 SCHUYLER 2,939 2 218 2,077 3 1,155 25 0 6,419 SHANDON 755 0 1 4 35 0 0 14 3 5										
PIKE         1,051         0         94         660         0         314         10         0         2,129           PLATTE         3,447         7         403         2,155         0         1,022         71         0         7,105           POLK         2,208         2         208         1,230         0         655         19         0         4,352           PULNAKI         2,363         1         175         1,666         3         836         23         0         5,067           PUTNAM         290         0         31         131         0         90         1         0         543           RALIS         509         3         48         279         0         157         4         3         1,003           RANDOLPH         1,584         0         120         1,030         0         570         8         0         3,312           RAY         1,171         0         92         765         0         413         5         0         2,448           REYNOLDS         456         0         38         324         0         162         33         0         244 </td <td></td> <td></td> <td></td> <td></td> <td></td> <td></td> <td>ļ</td> <td></td> <td></td> <td></td>							ļ			
PLATTE			<del> </del>							
POLK         2,208         2         208         1,230         0         655         19         0         4,322           PULASKI         2,363         1         175         1,666         3         836         23         0         5,067           PUTNAM         290         0         31         131         0         90         1         0         533           RALIS         509         3         48         279         0         157         4         3         1,003           RALIS         509         3         48         279         0         157         4         3         1,003           RANDOLPH         1,584         0         120         1,030         0         570         8         0         3,312           RAY         1,171         0         92         765         0         413         5         0         2,446           REYNOLDS         456         0         38         324         0         182         5         0         1,005           SALINE         1,193         1         11         3,722         3         12         3         3         0         2,34			<del> </del>							
PULASKI         2,363         1         175         1,666         3         836         23         0         5,067           PUTNAM         290         0         31         131         0         90         1         0         543           RALIS         509         3         48         279         0         157         4         3         1,003           RANDOLPH         1,584         0         120         1,030         0         570         8         0         3,312           RAY         1,171         0         92         765         0         413         5         0         2,446           REYNOLDS         456         0         38         324         0         182         5         0         1,005           RIPLEY         1,119         1         113         724         2         383         6         0         2,348           SAILINE         1,603         3         102         939         1         407         15         1         3,071           SCOTTA         2,939         2         218         2,077         3         1,155         25         0         6,419			<del> </del>							
PUTNAM         290         0         31         131         0         90         1         0         543           RALLS         509         3         48         279         0         157         4         3         1,003           RANDOLPH         1,584         0         120         1,030         0         570         8         0         3,312           RAY         1,171         0         92         765         0         413         5         0         2,446           REYNOLDS         456         0         38         324         0         182         5         0         1,005           RIPLEY         1,119         1         113         724         2         2383         6         0         2,348           SALINE         1,603         3         102         939         1         407         15         1         3,071           SCHUYLER         245         0         34         94         0         68         3         0         444           SCOTTAND         252         1         45         128         0         53         1         0         480			<del> </del>							
RALLS         509         3         48         279         0         157         4         3         1,003           RANDOLPH         1,584         0         120         1,030         0         570         8         0         3,312           RAY         1,171         0         92         765         0         413         5         0         2,446           REYNOLDS         456         0         38         324         0         182         5         0         1,005           RIPLEY         1,119         1         113         724         2         383         6         0         2,348           SALINE         1,603         3         102         939         1         407         15         1         3,071           SCHUYLER         245         0         34         94         0         68         3         0         448           SCOTT         2593         2         218         2,077         3         1,155         25         0         6419           SHANNON         755         0         51         435         0         212         6         0         1,459									0	
RANDOLPH         1,584         0         120         1,030         0         570         8         0         3,312           RAY         1,171         0         92         765         0         413         5         0         2,446           REYNOLDS         456         0         38         324         0         182         5         0         1,005           RIPLEY         1,119         1         113         724         2         383         6         0         2,348           SALINE         1,603         3         102         939         1         407         15         1         3,071           SCHUYLER         245         0         34         94         0         68         3         0         448           SCOTT         2,939         2         218         2,077         3         1,155         25         0         6,19           SHANNON         755         0         51         435         0         212         6         0         1,459           SHELBY         440         0         56         202         0         119         6         0         1,459										
RAY			ļ					8		
REYNOLDS			<del> </del>							
RIPLEY 1,119 1 113 724 2 383 6 0 2,348 SALINE 1,603 3 102 939 1 407 15 1 3,071 SCHUYLER 245 0 34 94 0 68 3 3 0 444 SCOTLAND 252 1 45 128 0 53 1 0 649 SCOTT 2,939 2 2 18 2,077 3 1,155 25 0 6,419 SHANNON 755 0 51 435 0 212 6 0 0 1,459 SHELBY 440 0 56 20 119 6 0 0 883 ST CHARLES 10,776 222 1,245 6,420 3 3,029 210 2 21,709 ST CLAIR 636 3 50 370 0 166 2 0 1 1,228 ST FRANCOIS 4,080 4 347 2,794 2 1,535 29 0 8,791 ST LOUIS CITY 17,323 10 708 16,145 16 6,923 338 14 44,477 ST LOUIS COUNTY 41,527 51 3,060 32,304 30 14,591 782 28 92,373 STE GENEVIEVE 763 0 69 487 0 239 4 3 1,565 STODDARD 2,026 2 244 1,230 1 743 32 0 4,278 STONE 1,847 7 197 1,031 2 588 11 0 8,688 SULLIVAN 377 1 43 290 0 138 13 0 862 TANEY 4,405 6 410 2,163 6 1,319 88 6 8,403 TEXAS 1,753 0 146 1,018 0 522 10 52 3,451 VERNON 1,474 0 169 850 3 495 4 7 0 300 WASHINGTON 1,636 7 113 1,246 3 639 6 3 3 639 6 3 3,653 WASHINGTON 1,636 7 113 1,246 3 639 6 6 3 3,653 WASHINGTON 1,636 7 113 1,246 3 639 6 6 3 3,653 WASHINGTON 1,636 7 113 1,246 3 639 6 6 3 3,653 WASHINGTON 1,636 7 113 1,246 3 639 6 6 3 3,653 WASHINGTON 1,636 7 113 1,246 3 639 6 6 3 3,653 WASHINGTON 1,636 7 113 1,246 3 639 6 6 3 3,653 WASHINGTON 1,636 7 113 1,246 3 639 6 6 3 3,653 WASHINGTON 1,636 7 113 1,246 3 639 6 6 3 3,653 WASHINGTON 1,636 7 113 1,246 3 639 6 6 3 3,653 WASHINGTON 1,636 7 113 1,246 3 639 6 6 3 3,653 WASHINGTON 1,636 7 113 1,246 3 639 6 6 3 3,653 WASHINGTON 1,636 7 113 1,246 3 639 6 6 3 3,653 WASHINGTON 1,636 7 113 1,246 3 639 6 6 3 3,653 WASHINGTON 1,636 7 113 1,246 3 639 6 6 3 3,653 WASHINGTON 1,636 7 113 1,246 3 639 6 6 3 3,653 WASHINGTON 1,636 7 113 1,246 3 6 9 9 9 9 2 6 0 1,853 WASHINGTON 1,636 7 113 1,246 3 6 9 9 9 1 0 0 176 WRIGHT 1,773 1 1 61 101 1,091 3 585 14 1 1 3,668		<del></del>	<del> </del>							
SALINE         1,603         3         102         939         1         407         15         1         3,071           SCHUYLER         245         0         34         94         0         68         3         0         444           SCOTLAND         252         1         45         128         0         53         1         0         480           SCOTT         2,939         2         218         2,077         3         1,155         25         0         6,419           SHELBY         440         0         56         202         0         119         6         0         21,755           ST CHARLES         10,776         22         1,245         6,420         3         3,029         210         2         21,707           ST CHARLES         10,776         22         1,245         6,420         3         3,029         210         2         21,707           ST CLAIR         636         3         50         370         0         166         2         1         1,228           ST ERANCOIS         4,080         4         347         2,794         2         1,535         29 <td< td=""><td></td><td></td><td><del> </del></td><td></td><td></td><td></td><td></td><td></td><td>0</td><td></td></td<>			<del> </del>						0	
SCHUYLER         245         0         34         94         0         68         3         0         444           SCOTTAND         252         1         45         128         0         53         1         0         480           SCOTT         2,939         2         218         2,077         3         1,155         25         0         6,419           SHANNON         755         0         51         435         0         212         6         0         1,459           SHELBY         440         0         56         202         0         119         6         0         823           ST CHARLES         10,776         22         1,245         6,420         3         3,029         210         2         21,707           ST CHARLES         10,776         22         1,245         6,420         3         3,029         210         2         21,707           ST CHARLES         10,776         4,880         4         347         2,794         2         1,535         2.99         0         8,791           ST CHARLES         1,032         1         708         16,145         16         6,923										
SCOTLAND         252         1         45         128         0         53         1         0         480           SCOTT         2,939         2         218         2,077         3         1,155         25         0         6,419           SHANNON         755         0         51         435         0         212         6         0         1,459           SHELBY         440         0         56         202         0         119         6         0         1,459           ST CHARLES         10,776         22         1,245         6,420         3         3,029         210         2         21,707           ST CLAIR         636         3         50         370         0         166         2         1         1,228           ST FRANCOIS         4,080         4         347         2,794         2         1,535         29         0         8,791           ST LOUIS CITY         17,323         10         708         16,145         16         6,923         338         14         41,477           ST LOUIS COUNTY         41,527         51         3,060         32,304         30         14,591										
SCOTT         2,939         2         218         2,077         3         1,155         25         0         6,419           SHANNON         755         0         51         435         0         212         6         0         1,459           SHELBY         440         0         56         202         0         119         6         0         823           ST CHARLES         10,776         22         1,245         6,420         3         3,029         210         2         21,707           ST CHARLES         636         3         50         370         0         166         2         1         1,228           ST CHARLES         4,080         4         347         2,794         2         1,535         29         0         8,791           ST LOUIS COUNTY         17,323         10         708         16,145         16         6,923         338         14         41,477           ST LOUIS COUNTY         41,527         51         3,060         32,304         30         14,591         782         28         92,373           STE GENEVIEVE         763         0         69         487         0         2										
SHANNON         755         0         51         435         0         212         6         0         1,459           SHELBY         440         0         56         202         0         119         6         0         823           ST CHARLES         10,776         22         1,245         6,420         3         3,029         210         2         21,707           ST CLAIR         636         3         50         370         0         166         2         1         1,228           ST FRANCOIS         4,080         4         347         2,794         2         1,535         29         0         8,791           ST LOUIS CITY         17,323         10         708         16,145         16         6,923         338         14         41,477           ST LOUIS COUNTY         41,527         51         3,060         32,304         30         14,591         782         28         92,373           STE GENEVIEVE         763         0         69         487         0         239         4         3         1,565           STONE         1,847         7         197         1,031         2         588 <td></td> <td></td> <td>2</td> <td>218</td> <td>2.077</td> <td>3</td> <td></td> <td>25</td> <td>0</td> <td></td>			2	218	2.077	3		25	0	
SHELBY         440         0         56         202         0         119         6         0         823           ST CHARLES         10,776         22         1,245         6,420         3         3,029         210         2         21,707           ST CHARLES         636         3         50         370         0         166         2         1         1,228           ST FRANCOIS         4,080         4         347         2,794         2         1,535         29         0         8,791           ST LOUIS CITY         17,323         10         708         16,145         16         6,923         338         14         41,477           ST LOUIS COUNTY         41,527         51         3,060         32,304         30         14,591         782         28         92,373           STE GENEVIEVE         763         0         69         487         0         239         4         3         1,565           STODDARD         2,026         2         244         1,230         1         743         32         0         4,278           STOLILIVAN         377         1         43         290         0 <t< td=""><td></td><td></td><td>ļ</td><td></td><td></td><td></td><td></td><td></td><td></td><td></td></t<>			ļ							
ST CHARLES         10,776         22         1,245         6,420         3         3,029         210         2         21,707           ST CLAIR         636         3         50         370         0         166         2         1         1,228           ST FRANCOIS         4,080         4         347         2,794         2         1,535         29         0         8,791           ST LOUIS CITY         17,323         10         708         16,145         16         6,923         338         14         41,477           ST LOUIS COUNTY         41,527         51         3,060         32,304         30         14,591         782         28         92,373           STE GENEVIEVE         763         0         69         487         0         239         4         3         1,565           STODDARD         2,026         2         244         1,230         1         743         32         0         4,278           STONE         1,847         7         197         1,031         2         588         15         1         3,688           SULLIVAN         377         1         43         290         0	SHELBY			56	202	0		6	0	
ST CLAIR         636         3         50         370         0         166         2         1         1,228           ST FRANCOIS         4,080         4         347         2,794         2         1,535         29         0         8,791           ST LOUIS CITY         17,323         10         708         16,145         16         6,923         338         14         41,477           ST LOUIS COUNTY         41,527         51         3,060         32,304         30         14,591         782         28         92,373           STE GENEVIEVE         763         0         69         487         0         239         4         3         1,565           STODDARD         2,026         2         244         1,230         1         743         32         0         4,778           STONE         1,847         7         197         1,031         2         588         15         1         3,688           SULLIVAN         377         1         43         290         0         138         13         0         862           TEXAS         1,753         0         146         1,018         0         522									2	
ST FRANCOIS         4,080         4         347         2,794         2         1,535         29         0         8,791           ST LOUIS CITY         17,323         10         708         16,145         16         6,923         338         14         41,477           ST LOUIS COUNTY         41,527         51         3,060         32,304         30         14,591         782         28         92,373           STE GENEVIEVE         763         0         69         487         0         239         4         3         1,565           STODDARD         2,026         2         244         1,230         1         743         32         0         4,278           STONDE         1,847         7         197         1,031         2         588         15         1         3,688           SULLIVAN         377         1         43         290         0         138         13         0         862           TANEY         4,405         6         410         2,163         6         1,319         88         6         8,403           TEXAS         1,753         0         146         1,018         0         522<			<u> </u>							
ST LOUIS CITY         17,323         10         708         16,145         16         6,923         338         14         41,477           ST LOUIS COUNTY         41,527         51         3,060         32,304         30         14,591         782         28         92,373           STE GENEVIEVE         763         0         69         487         0         239         4         3         1,565           STODDARD         2,026         2         244         1,230         1         743         32         0         4,278           STONE         1,847         7         197         1,031         2         588         15         1         3,688           SULLIVAN         377         1         43         290         0         138         13         0         862           TANEY         4,405         6         410         2,163         6         1,319         88         6         8,403           TEXAS         1,753         0         146         1,018         0         522         10         2         3,451           VERNON         1,474         0         169         850         3         495			<u> </u>							
ST LOUIS COUNTY         41,527         51         3,060         32,304         30         14,591         782         28         92,373           STE GENEVIEVE         763         0         69         487         0         239         4         3         1,565           STODDARD         2,026         2         244         1,230         1         743         32         0         4,278           STONE         1,847         7         197         1,031         2         588         15         1         3,688           SULLIVAN         377         1         43         290         0         138         13         0         862           TANEY         4,405         6         410         2,163         6         1,319         88         6         8,403           TEXAS         1,753         0         146         1,018         0         522         10         2         3,451           VERNON         1,474         0         169         850         3         495         4         7         3,002           WASHINGTON         1,636         7         113         1,246         3         639         6						16		338	14	
STE GENEVIEVE         763         0         69         487         0         239         4         3         1,565           STODDARD         2,026         2         244         1,230         1         743         32         0         4,278           STONE         1,847         7         197         1,031         2         588         15         1         3,688           SULLIVAN         377         1         43         290         0         138         13         0         862           TANEY         4,405         6         410         2,163         6         1,319         88         6         8,403           TEXAS         1,753         0         146         1,018         0         522         10         2         3,451           VERNON         1,474         0         169         850         3         495         4         7         3,002           WASHINGTON         1,636         7         113         1,246         3         639         6         3         3,653           WAYNE         953         0         48         583         0         301         8         0	ST LOUIS COUNTY		<del> </del>	3,060			1		28	92,373
STODDARD         2,026         2         244         1,230         1         743         32         0         4,278           STONE         1,847         7         197         1,031         2         588         15         1         3,688           SULLIVAN         377         1         43         290         0         138         13         0         862           TANEY         4,405         6         410         2,163         6         1,319         88         6         8,403           TEXAS         1,753         0         146         1,018         0         522         10         2         3,451           VERNON         1,474         0         169         850         3         495         4         7         3,002           WARREN         1,838         4         202         1,280         0         524         31         1         3,880           WASHINGTON         1,636         7         113         1,246         3         639         6         3         3,653           WAYNE         953         0         48         583         0         301         8         0         <	STE GENEVIEVE	763	0	69	487	0		4	3	1,565
STONE         1,847         7         197         1,031         2         588         15         1         3,688           SULLIVAN         377         1         43         290         0         138         13         0         862           TANEY         4,405         6         410         2,163         6         1,319         88         6         8,403           TEXAS         1,753         0         146         1,018         0         522         10         2         3,451           VERNON         1,474         0         169         850         3         495         4         7         3,002           WASHINGTON         1,636         7         113         1,246         3         639         6         3         3,653           WAYNE         953         0         48         583         0         301         8         0         1,893           WEBSTER         2,894         8         293         1,394         0         919         26         0         5,534           WORTH         95         0         12         39         0         29         1         0         176	STODDARD	2,026	2	244	1,230	1		32	0	4,278
SULLIVAN         377         1         43         290         0         138         13         0         862           TANEY         4,405         6         410         2,163         6         1,319         88         6         8,403           TEXAS         1,753         0         146         1,018         0         522         10         2         3,451           VERNON         1,474         0         169         850         3         495         4         7         3,002           WARREN         1,838         4         202         1,280         0         524         31         1         3,880           WASHINGTON         1,636         7         113         1,246         3         639         6         3         3,653           WAYNE         953         0         48         583         0         301         8         0         1,893           WEBSTER         2,894         8         293         1,394         0         919         26         0         5,534           WORTH         95         0         12         39         0         29         1         0         176 <td>STONE</td> <td></td> <td></td> <td>197</td> <td></td> <td>2</td> <td>588</td> <td>15</td> <td>1</td> <td></td>	STONE			197		2	588	15	1	
TANEY       4,405       6       410       2,163       6       1,319       88       6       8,403         TEXAS       1,753       0       146       1,018       0       522       10       2       3,451         VERNON       1,474       0       169       850       3       495       4       7       3,002         WARREN       1,838       4       202       1,280       0       524       31       1       3,880         WASHINGTON       1,636       7       113       1,246       3       639       6       3       3,653         WAYNE       953       0       48       583       0       301       8       0       1,893         WEBSTER       2,894       8       293       1,394       0       919       26       0       5,534         WORTH       95       0       12       39       0       29       1       0       176         WRIGHT       1,773       1       161       1,091       3       585       14       1       3,629	SULLIVAN		<del> </del>				ļ	13	0	862
TEXAS         1,753         0         146         1,018         0         522         10         2         3,451           VERNON         1,474         0         169         850         3         495         4         7         3,002           WARREN         1,838         4         202         1,280         0         524         31         1         3,880           WASHINGTON         1,636         7         113         1,246         3         639         6         3         3,653           WAYNE         953         0         48         583         0         301         8         0         1,893           WEBSTER         2,894         8         293         1,394         0         919         26         0         5,534           WORTH         95         0         12         39         0         29         1         0         176           WRIGHT         1,773         1         161         1,091         3         585         14         1         3,629			<del> </del>				ļ			
VERNON         1,474         0         169         850         3         495         4         7         3,002           WARREN         1,838         4         202         1,280         0         524         31         1         3,880           WASHINGTON         1,636         7         113         1,246         3         639         6         3         3,653           WAYNE         953         0         48         583         0         301         8         0         1,893           WEBSTER         2,894         8         293         1,394         0         919         26         0         5,534           WORTH         95         0         12         39         0         29         1         0         176           WRIGHT         1,773         1         161         1,091         3         585         14         1         3,629			<del></del>				ļi			
WARREN       1,838       4       202       1,280       0       524       31       1       3,880         WASHINGTON       1,636       7       113       1,246       3       639       6       3       3,653         WAYNE       953       0       48       583       0       301       8       0       1,893         WEBSTER       2,894       8       293       1,394       0       919       26       0       5,534         WORTH       95       0       12       39       0       29       1       0       176         WRIGHT       1,773       1       161       1,091       3       585       14       1       3,629			<del> </del>							
WASHINGTON         1,636         7         113         1,246         3         639         6         3         3,653           WAYNE         953         0         48         583         0         301         8         0         1,893           WEBSTER         2,894         8         293         1,394         0         919         26         0         5,534           WORTH         95         0         12         39         0         29         1         0         176           WRIGHT         1,773         1         161         1,091         3         585         14         1         3,629								•	-	3,880
WAYNE       953       0       48       583       0       301       8       0       1,893         WEBSTER       2,894       8       293       1,394       0       919       26       0       5,534         WORTH       95       0       12       39       0       29       1       0       176         WRIGHT       1,773       1       161       1,091       3       585       14       1       3,629										
WEBSTER     2,894     8     293     1,394     0     919     26     0     5,534       WORTH     95     0     12     39     0     29     1     0     176       WRIGHT     1,773     1     161     1,091     3     585     14     1     3,629		~~ <del>\</del> ~~~~~~~~~~~~~~~~~~~~~~~~~~~~~~~~~~								~~~~~~
WORTH         95         0         12         39         0         29         1         0         176           WRIGHT         1,773         1         161         1,091         3         585         14         1         3,629			<del> </del>							
WRIGHT 1,773 1 161 1,091 3 585 14 1 3,629			<del> </del>				1			
			ļ				<u> </u>			
	NOT AVAILABLE		<del> </del>	0	15	0	6			31

# TABLE 17 MAGI PARENTS/ADULTS NOVEMBER 2022

STATEMBRE   11.873   35   35.582   4.719   9.415   288,352   44.99.67		MHF	ТМН	MPW	EXTENDED WOMEN'S HEALTH	UNINSURED WOMEN'S HEALTH	ADULT EXPANSION	TOTAL PARENTS/ ADULTS
ADANE ADANE ADANE ADANE ADANE ATCHISON A 61 O 20 A 3	STATEWIDE	-						
ANDREW 176 0 0 61 9 18 559 823 ALDORAIN 61 0 0 0 3 6 6 188 AZPR ALDORAIN 574 0 212 32 61 1,429 2,308 BARTON 799 1 277 38 62 1,983 BARTON 230 0 86 6 6 25 658 1,005 BARTON 330 0 186 6 6 25 658 1,005 BARTON 330 0 10 9 14 34 1,115 1,652 BENTON 330 0 10 10 14 34 1,115 1,652 BENTON 330 0 10 10 14 34 1,115 1,652 BENTON 330 0 10 10 14 34 1,115 1,652 BENTON 330 0 10 10 14 34 1,115 1,652 BENTON 340 0 17 25 633 1,015 BOONE 2,029 2 899 138 264 7,283 1,015 BOONE 2,029 2 899 138 264 7,283 1,015 BOONE 1,029 0 400 41 97 3,018 4,622 BUTLER 1,162 0 400 41 97 3,018 4,622 CALLAWAY 754 0 266 27 66 2,380 3,299 CARLGARROFAU 1,232 0 474 59 115 3,383 5,083 CARLGRAROFAU 1,232 0 474 59 115 3,383 5,083 CARTER 191 0 57 8 11 4 55 7,289 CARROLL 145 0 3 8 3 1 2 406 600 CARTER 191 0 57 8 14 4 55 7,289 CARROLL 146 0 40 1 1 1 1 1 1 1 1 1 1 1 1 1 1 1 1 1		<u> </u>						<u>-</u>
ATCHISTON 61 0 20 3 6 1 188 278  ARCHISTON 574 0 212 32 61 1.429  BARRY 799 1 267 38 62 1.983 3.350  BARTON 230 0 86 6 25 5.058 1.005  BARTS 314 0 9 96 16 24 752 1.202  BARTON 380 0 199 14 34 4 1.15 1.552  BOLLINGER 254 0 80 17 25 639 1.015  BOUNEGER 2,629 2 809 138 264 7.283 1.1155  BUCHARAM 2,033 0 748 90 1812 4.431 7.484  BUTLER 1,262 0 409 41 97 3.018 4.827  CALDWELL 161 0 54 77 9 361 592  CALLWAY 754 0 266 27 66 2,786 6.280 5.292  CAMDENN 752 1 251 22 56 2,207 3.288  CAMDENN 752 1 251 22 56 2,207 3.288  CAMDENN 752 1 251 22 56 2,207 3.288  CARGICLL 145 0 38 3 112 406 604  CARTER 191 0 57 8 14 451 722  CASS 1,496 0 426 73 139 3.564 5,608  CHARITON 119 0 36 3 18 276 442  CHARITON 119 0 36 3 18 277 88 14 451  CHARITON 119 0 36 37 4 145 3.006  CHARITON 119 0 37 21 21 21 21 21 21 21 21 21 21 21 21 21		<del></del>						823
BARRY 799 1 267 38 62 1.983 3.509 BARTEN 220 0 86 6 6 25 6.655 1.050 BATES 314 0 0 96 16 24 752 1.202 BENTON 380 0 109 14 34 1.115 1.652 BOILINGER 254 0 80 17 25 639 1.015 BOOME 2,629 2 809 188 264 7,283 11,125 BUCHANAN 2,033 0 748 99 182 4431 1.428 BUTER 1,262 0 409 41 97 3.018 4,827 CALDWELL 161 0 34 7 9 361 4.922 CALDWELL 161 0 54 7 9 361 4.922 CALDWELL 161 0 54 7 9 361 4.922 CALDWELL 161 0 54 7 9 361 4.922 CAMDEN 752 1 251 22 56 2,207 3.288 CARRONL 145 0 38 3 12 466 6.04 CARRER 191 0 57 8 8 14 451 722 CASS 1,496 0 426 73 130 3.564 6.063 CARRER 191 0 57 8 8 14 451 722 CASS 1,496 0 426 73 130 3.564 6.063 CHARITON 119 0 36 3 8 276 442 CHARITON 119 0 36 3 8 276 442 CHARITON 1,494 0 662 74 145 3,708 6.053 CLARK 121 0 41 6 7 289 1.150 CLARY 3,579 1 1,182 144 270 7,963 1.308 CLAY 3,579 1 1,183 1 1 1 1 1 1 1 1 1 1 1 1 1 1 1 1 1 1			0	20				278
BARTON 220 0 86 6 5 5 658 1,005 BARTS 314 0 96 16 24 752 1,202 BENTON 380 0 109 14 34 1,115 1,652 BOONE 2,629 2 809 138 264 7,283 1,1155 BOONE 2,629 2 809 138 264 7,283 1,1155 BOONE 1,620 0 409 41 97 3,018 4,877 BUTLER 1,262 0 409 41 97 3,018 4,877 CALLAWAY 754 0 266 77 9 361 592 CALLAWAY 754 0 266 77 66 2,180 3,293 CAMDEN 752 1 251 22 56 2,207 3,289 CARDERLU 1,232 0 474 59 115 3,383 5,263 CARROLL 1,123 0 474 59 115 3,383 5,263 CARROLL 1,145 0 38 3 3 12 406 604 CARRER 191 0 57 8 14 45 1,406 604 CARTER 191 0 57 8 14 45 1,406 604 CARTER 191 0 6 57 8 14 45 1,506 CEDAR 373 1 111 77 77 833 1,402 CHANITON 119 0 65 3 8 3 8 276 442 CHRISTIAN 1,494 0 632 74 145 3,708 6,053 CLARK 121 0 41 6 7 7 289 464 CLAY 3,529 1 1,182 144 270 7,963 13,089 CLOTON 3318 0 0 79 21 121 175 1,172 COLE 1,197 0 472 52 19 2,826 4,676 COPER 231 0 89 12 19 6,826 4,676 COPER 231 0 89 12 19 6,941 1,942 CRAWYORD 556 0 169 30 37 1,524 2,316 DADE 138 0 97 21 11 379 5,80 DALLAS 368 0 133 20 77 905 1,434 DADE 138 0 97 21 1 1,524 1,432 2,316 DADE 138 0 97 21 1 1,524 1,432 2,316 DADE 138 0 97 21 1 1,524 1,432 2,316 DADE 138 0 97 21 1 1,524 1,432 2,316 DADE 138 0 98 12 19 69 1,042 CRAWYORD 556 0 169 30 37 1,524 2,316 DADE 138 0 97 21 21 17 1,5175 1,177 COLE (1,197 0 472 52 19 6,826 4,676 COPER 231 0 89 12 19 69 1,042 CRAWYORD 566 0 169 30 37 1,524 2,316 DADE 138 0 97 21 21 17 1,51 1,77 COLE (1,197 0 472 52 19 6,826 4,676 COPER 231 0 89 12 19 69 1,042 CRAWYORD 566 0 169 30 37 1,524 2,316 DADE 138 0 97 21 22 17 1,032 1,538 DALLAS 368 0 133 0 2 77 905 1,434 DALLAS 368 0 133 0 2 77 905 1,434 DALLAS 368 0 133 0 37 1,524 2,316 DALLAS 368 0 133 0 2 77 905 1,434 DALLAS 368 0 133 0 0 125 16 0 25 73 905 1,434 DALLAS 368 0 133 0 0 125 16 0 25 73 905 1,434 DALLAS 368 0 0 13 3 0 0 0 0 0 0 0 0 0 0 0 0 0 0 0	AUDRAIN	574	0	212	32	61	1,429	2,308
BATES 314 0 9 96 16 24 752 1,202 BENTOM 380 0 109 14 34 1,115 1,652 BOLINIERE 254 0 80 17 25 639 1,015 BOOME 2,269 2 809 138 264 7,283 1,1,15 BUCHANAN 2,033 0 748 90 182 4431 1,484 BUTLER 1,262 0 409 41 97 3,018 4,827 CALDWELL 161 0 54 7 9 361 552 CALLAWAY 754 0 266 27 66 2,180 3,93 CAMDEN 752 1 251 22 56 2,207 3,289 CAMDEN 752 1 251 22 56 2,207 3,289 CARDEN 1,122 0 0 474 59 115 3,383 5,685 CARROLL 145 0 38 3 112 406 604 CARRET 191 0 57 8 14 451 72 1 CASS 11,496 0 757 8 14 451 72 1 CASS 11,496 0 476 73 139 3,564 5,698 CHARITON 119 0 56 3 8 2 77 27 2 88 1,407 CHARITON 119 0 56 3 8 2 77 27 28 8 1,407 CHARITON 119 0 56 3 8 2 77 27 28 8 1,407 CHARITON 119 0 56 3 8 2 77 27 28 8 1,407 CHARITON 119 0 56 3 8 2 77 27 28 8 1,407 CHARITON 119 0 56 3 8 2 77 27 28 8 1,407 CHARITON 119 0 652 74 16 155 3,308 5,603 CLARK 121 0 41 6 7 22 88 1,407 CLARK 121 0 41 6 7 289 406 CLARK 121 0 41 6 7 289 130 6,503 CLARK 121 0 41 6 7 289 1,503 CLARK 121 0 7 77 8 1 1,503 CLARK 121 0 7 77 8 1,503 CLARK 121 0 7 77 90 1,503 CLARK 121 0 7 77 7 11 5,503 CLARK 121 0 7 78 90 1,503 CLARK 12	BARRY	799	1	267	38	62	<del>-</del>	3,150
BENTON  800	BARTON	230	0	86	6	25	658	1,005
BOLINER	BATES	314	0	96	16	24	752	1,202
BOONE   2,629   2   809   138   264   7,283   11,125   BUCHANAM   2,033   0   748   90   182   4,431   7,484   BUTLER   1,262   0   409   41   97   3,018   4,827   CALLWELL   161   0   54   7   9   361   592   CALLAWAY   754   0   266   27   66   2,180   3,293   CALLAWAY   754   0   266   27   66   2,180   3,293   CAMDEN   752   1   251   22   56   2,207   3,383   CAPE GRANDEAU   1,232   0   474   59   115   3,383   5,64   CARROLL   145   0   38   3   12   406   604   CARTER   191   0   57   8   14   451   721   CASS   1,496   0   476   73   133   3,564   5,698   CARROLL   145   0   36   3   8   276   CHARITON   119   0   36   3   8   276   422   CHARITON   119   0   36   3   8   276   422   CHARITON   1,994   0   652   74   415   3,708   6,052   CLAY   3,529   1   1,182   144   270   7,963   13,08   CLOY   3,329   1   1,182   144   270   7,963   13,08   CLOTOR   1,197   0   472   52   129   2,826   4,676   COOPER   231   0   89   12   19   691   1,042   COOPER   231   0   89   12   19   691   1,042   COOPER   231   0   89   12   19   691   1,042   COOPER   338   0   43   9   11   379   580   CANAVFORD   556   0   169   30   37   1,524   2,316   CANAVFORD   556   0   57   8   11   315   510   CENT   374   0   98   52   14   382   586   CANAVFORD   556   0   69   57   8   11   315   510   CENT   374   0   98   5   21   14   382   586   CANAVESS   123   0   55   12   14   382   586   CANAVESS   123   0   57   8   11   315   510   CENT   374   0   98   5   21   14   382   586   CASCONADE   338   0   43   9   11   379   580   CANAVERS   335   0   125   16   25   739   1,404   CHANYORD   556   0   498   63   415   44,67   6,868   CASCONADE   339   1   72   12   12   677   1,013   CANAVERD   141   0   70   7   21   40   40   CANAVERD   141   0   70   7	BENTON	380	0	109	14	34		1,652
BUCHANAN    2,033   0	BOLLINGER	254		80	17	25	639	1,015
BUTLER 1,262 0 409 41 97 3,018 4,827 CALLOWELL 161 0 54 7 9 361 592 CALLOWELL 161 0 0 54 7 9 361 592 CALLOWAY 754 0 266 27 66 2,180 3,293 CALLOWAY 754 0 266 27 66 2,180 3,293 CARDON 752 1 251 22 56 2,207 3,289 CAPE GIRARDEAU 1,232 0 474 59 115 3,383 5,263 CARROL 145 0 38 3 12 406 604 CARROL 145 0 38 3 12 406 604 CARRER 191 0 57 8 114 451 721 CASS 1,496 0 426 73 139 3,564 5,698 CARROL 119 0 36 3 8 276 442 615 72 72 72 883 1,496 CARROL 119 0 36 3 8 276 442 615 73 139 3,564 5,698 CARROL 119 0 36 3 8 276 442 615 73 78 8 14 45 3,708 5,693 CARROL 119 0 36 3 8 276 442 615 74 74 75 75 8 75 75 75 75 75 75 75 75 75 75 75 75 75		<u> </u>						
CALDWELL 161 0 54 7 9 361 292 CAMDEN 752 1 1 251 22 56 2,707 3,289 CAMDEN 752 1 1 251 22 56 2,207 3,289 CAMDEN 752 1 1 251 22 56 2,207 3,289 CARROLL 145 0 38 3 112 406 604 CARTER 191 0 57 8 144 451 721 CASS 1,496 0 426 73 139 3,546 5,688 CEDAR 373 1 111 7 27 883 1,402 CHARITON 1119 0 36 37 8 14 451 3,708 6,693 CLARK 121 0 416 67 7 289 464 CLAY 3,529 1 1 1,182 144 270 7,963 1,089 1,080 COPER 231 0 472 COLE 1,197 0 472 52 129 2,826 4,676 COPER 231 0 89 12 11 137 9 138 0 140 CRAWFORD 156 0 169 30 37 1,524 2,316 CRAWFORD 156 0 169 30 37 1,524 2,316 CRAWFORD 156 0 169 30 37 1,524 2,316 CRAWFORD 157 0 472 12 12 17 137 137 9 138 0 138 0 131 0 139 0 130 139 130 139 130 130 130 130 130 130 130 130 130 130								
CALLAWAY CAMDEN 754 0 266 27 66 2,180 3,293 CAPE GIRARDEAU 1,232 0 474 59 115 3,383 3,263 CARROLL 115 0 38 3 112 406 604 CARROLL 155 0 38 3 112 406 604 CARTER 191 0 57 8 14 451 721 CASS 1,496 0 426 73 139 3,564 5,698 1,406 CHARITON 119 0 36 33 8 776 442 CHARITON 119 0 36 37 1 111 7 27 883 1,402 CHARITON 119 0 36 37 4 145 3,708 6,053 CLAPK 121 0 41 6 7 289 464 CLAPK 121 0 47 1,182 144 270 7,963 13,089 10,117 11,182 144 270 7,963 13,089 10,117 11,197 10,19								
CAMDEN 752 1 251 22 56 2,207 3,289 CARROLU 1,232 0 474 59 115 3,383 5,263 CARROLL 1,45 0 38 3 1 12 406 604 CARTER 1,19 0 57 8 14 451 721 CASS 1,496 0 426 73 139 3,564 5,698 CEDAR 373 1 1111 7 27 883 1,402 CEDAR 373 1 1111 7 27 883 1,402 CHARITON 1,19 0 36 3 8 8 776 442 CHRISTIAN 1,494 0 632 74 145 3,708 6,053 CLOAR (LAY 1,21 0 44 6 7 7 8 8 14 4 451 721 CLOR CHRISTIAN 1,494 0 632 74 145 3,708 6,053 CLOAR (LAY 3,529 1 1,182 144 270 7,963 13,089 CLOY CLOY CLOY 1,197 0 472 52 129 2,826 4,576 CLOY CLOY CLOY CLOY CLOY CLOY CLOY CRAWFORD 3,529 1 1,182 144 270 7,963 13,089 CLOY CRAWFORD 3,529 1 1,182 144 270 7,963 13,089 CLOY CRAWFORD 3,520 1 1,982 14 14 14 14 15 17 15 1,172 COLE 1,197 0 472 52 129 2,826 4,576 COPER 231 0 89 112 19 691 1,042 CRAWFORD 3,520 1 188 0 43 9 11 379 580 CARLOL CRAWFORD 3,520 1 188 0 43 9 11 379 580 CARLOL CRAWFORD 3,520 1 13 130 20 7 906 1,434 CALLES CRAWFORD 3,530 13 8 10 13 20 27 906 1,434 CALLES CRAWFORD 3,540 13 8 0 43 9 11 379 580 CALLES 1,23 0 55 12 14 3,82 5,86 CASCONADE 1,23 0 55 12 14 3,82 5,86 CASCONADE 1,24 0 9,98 5 21 1,082 1,580 COUGHAN 1,057 0 273 28 69 2,141 3,582 CARLOL CRAWFORD 3,74 0 9,98 5 21 1,082 1,580 COUNTY 3,74 0 9,98 5 21 1,082 1,580 COUNTY 3,74 0 9,98 5 21 1,082 1,580 COUNTY 3,74 0 9,98 5 12 1,082 1,580 COUNTY 3,74 0 9,98 5 12 1,082 1,580 COUNTY 3,74 0 9,98 5 12 1,082 1,580 CRANDLY 0 0 9,9 5 1 1,082 1,580 CRANDLY 0 0 1,09 1 1,0								
CAPE GIRARDEAU 1,232 0 474 59 115 3,383 5,265 CARROLL 145 0 38 3 1 12 406 600 CARTER 191 0 57 8 1 14 451 721 CASS 1,496 0 426 73 139 3,564 5,698 CECDAR 373 1 111 7 27 883 1,402 CHARITION 1119 0 36 3 8 276 442 CHARITION 1119 0 36 3 8 276 442 CHARITION 1119 0 36 3 8 276 442 CHARITION 1119 0 41 6 7 289 464 CHARITIAN 1,494 0 632 74 145 3,708 6,053 CLAY 3,529 1 1,182 144 270 7,963 13,089 CLAY 3,529 1 1,182 144 270 7,963 13,089 CLOY 3,318 0 97 21 121 715 1,172 COLE 1,197 0 472 52 129 2,826 4,676 COOPER 231 0 89 12 19 691 1,042 COOPER 231 0 55 12 14 382 COOPER 231 0 55 14 14 14 382 COOPER 231 0 55 14 14 14 14 14 14 14 14 14 14 14 14 14								
CARFOLL  ATTER  191  O  57  8  14  451  722  CASS  1,496  O  426  73  139  3,564  5,698  CEDAR  373  1  111  7  27  883  1,402  CHARITON  119  O  36  3  8  276  442  CHRISTIAN  1,494  O  632  74  1415  3,708  6,053  CLARK  121  O  41  6  7  289  464  CLAY  3,529  1  1,182  144  270  7,963  13,089  CLOTON  CLOTON  119  O  472  COLE  1,197  O  472  COLE  1,197  O  472  CRAWFORD  556  O  169  300  37  1,524  2,316  DADLE  138  O  413  O  413  O  413  O  414  O  526  DADLE  138  O  433  O  437  1,524  2,316  DADLES  138  O  433  O  437  1,524  2,316  DADLES  138  O  433  O  433  O  437  1,524  2,316  DADLES  138  O  433  O  555  121  141  382  DAVIESS  123  O  555  121  141  382  586  DEKALB  119  O  577  8  111  1315  510  DENT  374  O  0  0  498  55  121  1,092  1,1580  DOUGLAS  3355  O  125  16  25  739  1,244  DUNKIN  1,057  O  273  288  699  2,141  3,588  GASCONADE  239  1  1,795  O  447  CASONADE  249  388  GREENE  5,452  O  2420  633  140  641  155  O  161  161  172  175  176  177  178  179  179  170  170  170  170  170  170								
CARTER 191 0 57 8 14 451 721 CASS 1,496 0 0 426 73 139 3,564 5,698 CEDAR 373 1 1111 7 27 883 1,490 CHARTON 119 0 36 3 8 276 442 CHARTON 119 0 632 74 145 3,708 6,053 CLARK 121 0 41 6 7 289 464 CLAY 3,529 1 1,182 144 270 7,963 13,089 CLINTON 318 0 97 21 21 715 1,172 COLE 1,197 0 472 52 129 2,826 4,676 COOPER 231 0 89 12 19 691 1,042 CRAWFORD 556 0 169 30 37 1,524 2,316 DALLAS 368 0 113 20 27 906 1,434 DALLAS 368 0 113 50 15 12 14 382 586 DE KALB 119 0 57 8 11 1 1,182 1 14 382 586 DE KALB 119 0 57 8 11 1,182 1,510 DENT 374 0 98 5 21 1,082 1,580 DUINKLIN 1,057 0 273 28 69 2,141 3,568 RANNEN 1,055 0 498 63 145 4,667 6,868 GASCONADE 239 1 72 12 12 677 1,013 GRENTY 86 0 5 6 12 12 14 6,868 GRENE 5,452 0 2,420 263 503 15,945 (24,583 GRENE 5,452 0 2,420		<del></del>						
CASS								
CEDAR         373         1         111         7         27         883         1,402           CHARITION         119         0         36         3         8         276         442           CHARK         121         0         41         6         7         289         464           CLAY         3,529         1         1,182         144         270         7,963         13,089           CLINTON         318         0         97         21         21         715         1,172           COLE         1,197         0         472         52         129         2,826         4,676           COPER         231         0         89         12         19         691         1,042           COPER         231         0         89         12         19         691         1,042           CAMFORD         556         0         169         30         37         1,524         2,215           DADLIAS         368         0         113         20         27         906         1,434           DAVILLAS         368         0         113         20         27         906		<del></del>						
CHARITION 119 0 36 3 8 2.76 442 CRRISTIAN 1,494 0 632 74 145 3,708 6,053 CLARK 121 0 41 6 7 289 454 CLAY 3,529 1 1,182 144 270 7,963 13,089 CLINTON 318 0 97 21 21 715 1,172 COLE 1,197 0 472 52 129 2,826 4,676 COOPER 231 0 89 12 19 691 1,042 CRAWFORD 556 0 169 30 37 1,524 2,316 DADE 138 0 43 9 11 379 580 DALLAS 368 0 113 20 27 906 1,434 DAVIESS 123 0 55 12 14 382 586 DAVIESS 123 0 55 12 14 382 586 DEKALB 119 0 57 8 11 315 510 DENT 374 0 98 5 21 10,322 1,580 DOUGLAS 335 0 125 16 25 739 1,144 DOUNKIN 1,057 0 273 28 69 2,141 3,588 FRANKLIN 1,695 0 498 63 145 4,467 6,866 GASCONADE 239 1 72 12 12 12 677 1,016 GRITRY 86 0 35 8 10 249 388 GREENE 5,5452 0 2,420 263 503 15,945 4,468 GREENE 5,5452 0 2,420 263 503 15,945 1,934 HIKKORY 187 0 56 7 11 361 6 10 388 610 HENRY 187 0 56 7 11 55 14 1,022 1,580 DOUGLAS 187 0 56 7 11 55 14 1,024 1,035 GREENE 5,452 0 2,420 263 503 15,945 24,583 GRUNDY 204 0 65 6 7 11 554 81 HIKKORY 187 0 56 0 7 1 1 554 81 HIKKORY 187 0 56 0 30 30 30 66 186 3 0,34 1,357 2,212 LAWRENCE 866 0 317 30 81 8 82 2,204 3,789 LINKON 258 0 101 41 1 25 596 595 LINKON 258 0 101 41 1 25 596 595 LINKON 258 0 101 44 11 20 7 788 1,127								
CHRISTIAN  1,494  0 632  74 145  3,708  6,053  CLARK  121  0 41 6 7 289  464  CLAY  3,529  1 1,182  144  270  7,963  13,089  CLINTON  318  0 97  21 21  21 715  1,172  COLE  1,197  0 472  52  129  2,826  4,676  COOPER  231  0 88  12 19  691  1,042  CRAWFORD  556  0 169  30 37  1,524  2,316  DALLAS  368  0 113  0 55  12 14  382  DALLAS  368  0 113  20 27  906  1,434  DALLAS  DEKALB  119  0 57  8 11  315  510  DENT  374  0 98  5 21  1,082  1,520  DUNKIN  1,057  0 273  288  69  2,141  3,568  GASCONADE  239  1 72  12 12  12 677  1,013  668  GASCONADE  239  1 72  1 12  1 20  1 24  3 88  GREENE  5,452  0 2,420  263  503  15,945  4,458  6HARRISON  155  0 147  187  188  6HONDY  204  0 65  6 12  497  784  HARRISON  155  0 147  187  187  188  6HONDY  204  0 65  6 12  497  784  HARRISON  155  0 147  187  187  188  6HONDY  204  0 65  6 12  497  784  HARRISON  155  0 147  187  187  188  6HONDY  204  0 65  6 12  497  784  HARRISON  155  0 147  187  187  187  187  188  6HONDY  204  0 65  6 12  497  784  HARRISON  155  0 116  160  388  6HONDY  204  0 65  6 12  497  784  HARRISON  155  0 116  160  388  6HONDY  204  0 65  6 12  497  784  HARRISON  155  0 116  136  138  140  141  140  70  77  784  784  HOWARD  141  177  187  20  622  985  188  199  197  218  229  358  369  315,945  34,588  360  314  340  340  340  340  340  340  34		<u> </u>						
CLARK		<del></del>						
CLAY 3,529 1 1,182 144 270 7,963 13,089 CINTON 318 0 97 21 21 715 1,172 COLE 1,197 0 472 52 129 2,826 4,676 COPER 231 0 89 12 19 691 1,042 CAMPORD 556 0 169 30 37 1,524 2,316 DADE 138 0 43 9 11 379 580 DALLAS 368 0 113 20 27 906 1,434 DAVIESS 123 0 55 12 14 382 586 DE KALB 1119 0 57 8 11 1 315 510 DENT 3374 0 98 5 5 12 14 382 586 DE KALB 1119 0 57 8 11 1 315 510 DENT 3374 0 98 5 5 11 1 1 1 1 1 1 1 1 1 1 1 1 1 1 1 1		· · ·						
CLINTON   318   0   97   21   21   715   1.172   COLE   1,197   0   472   52   129   2,826   4,676   COOPER   231   0   89   12   19   691   1,042   CRAWFORD   556   0   169   30   37   1,524   2,316   DADE   138   0   43   9   11   379   580   DALLAS   368   0   113   20   27   906   1,434   DAVIESS   123   0   55   12   14   382   586   SO   SO   55   12   14   382   586   SO   SO   57   8   11   315   510   DENT   374   0   98   5   21   1,082   1,580   DENT   374   0   98   5   21   1,082   1,580   DUINKLIN   1,057   0   273   28   669   2,141   3,588   FRANKLIN   1,695   0   498   63   145   4,467   6,868   GASCONADE   239   1   72   12   12   12   677   1,013   GENTRY   86   0   35   8   10   249   388   GREENE   5,452   0   2,420   263   503   15,945   24,538   GRUNDY   204   0   65   6   12   497   784   HARRISON   155   0   51   6   10   388   610   10   117   22   41   1,240   1,931   HICKORY   187   0   56   7   11   554   815   MOWALL   1,150   1   361   63   91   2,752   4,148   MOWALL   1,150   1   361   63								
COLE 1,197 0 472 52 129 2,826 4,676 COOPER 231 0 89 12 19 691 1,042 CRAWFORD 556 0 169 30 37 1,524 2,316 DADE 138 0 43 9 11 379 580 DALLAS 368 0 113 20 27 906 1,434 DAVIESS 123 0 55 12 14 382 586 DE KALB 119 0 57 8 11 315 510 DENT 374 0 98 5 5 12 14 382 1586 DOUGLAS 335 0 125 16 25 739 1,224 DUNKLIN 1,057 0 273 28 69 2,141 3,568 FRANKLIN 1,057 0 498 63 145 4,467 6,868 GASCONADE 239 1 72 12 12 12 677 1,013 GENTRY 86 0 35 8 10 249 388 GREENE 5,452 0 2,420 263 503 15,945 24,583 GRUNDY 204 0 65 6 6 12 497 784 HARRISON 155 0 51 0 177 22 14 1,240 1,931 HICKORY 187 0 177 22 14 1,240 1,931 HICKORY 187 0 177 22 14 1,240 1,931 HICKORY 187 0 170 77 21 403 642 HOWARD 141 0 70 70 77 21 403 642 HOWARD 15,642 3 3 969 117 228 6,73 11,752 4,418 315 HICKORY 15,642 3 44,255 81 1,166 36,839 58,486 1,354 1,355 1,354 1,355 1,354 1,355 1,354 1,355 1,3								
COOPER 231 0 88 12 19 691 1,042 CRAWFORD 556 0 169 30 37 1,524 2,316 DADE 138 0 43 9 11 379 580 DALLAS 368 0 113 20 27 906 1,434 DAVIESS 123 0 55 12 14 382 586 DE KALB 119 0 57 8 11 315 510 DENT 374 0 98 5 121 1,082 1,580 DOUGLAS 335 0 125 16 25 739 1,244 DUNKLIN 1,057 0 273 28 69 2,141 3,588 GASCONADE 239 1 72 12 12 12 677 1,013 GENTRY 86 0 35 8 10 249 388 GREENE 5,452 0 2,420 263 503 15,945 24,583 GRUNDY 204 0 65 6 12 497 7,888 GREENE 5,452 0 2,420 263 503 15,945 24,583 GRUNDY 204 0 65 6 12 497 7,888 GRUNDY 204 0 65 6 7 11 554 815 HOLT 56 0 24 2 5 173 260 HOWARD 141 0 70 70 7 21 403 642 HOWARD 141 0 70 70 7 7 21 403 642 HOWARD 141 0 70 70 7 7 21 403 642 HOWELL 1,150 1 361 63 91 2,752 4,418 IRON 262 0 74 7 7 20 622 988 JACKSON 15,642 3 4,255 581 1,166 36,839 58,486 JASPER 2,725 3 969 117 228 6,733 10,775 JASPER 2,725 3 969 117 228 6,733 10,775 JASPER 2,725 3 969 117 228 6,733 10,755 JACKSON 15,642 3 4,255 581 1,166 36,839 58,486 JASPER 2,725 3 969 117 228 6,733 10,755 JACKSON 68 0 31 3 8 194 304 JASPER 2,725 3 969 117 228 6,733 10,755 JACKSON 68 0 31 3 8 194 304 JACKSON 68 0 31 3 3 8 194 304 JACKSON 15,642 0 340 46 58 2,279 3,649 JACKSON 2 68 0 31 1 3 3 8 88 2,204 3,789 JACKS		<del></del>						
CRAWFORD         556         0         169         30         37         1,524         2,316           DADE         138         0         43         9         11         379         580           DALLAS         368         0         113         20         27         906         1,434           DAVIESS         123         0         55         12         14         382         586           DEKALB         119         0         57         8         11         315         510           DENT         374         0         98         5         21         1,082         1,580           DOUGLAS         335         0         125         16         25         739         1,240           DUNKLIN         1,057         0         273         28         69         2,141         3,568           FRANKLIN         1,695         0         498         63         145         4,467         6,868           GASCONADE         239         1         72         12         12         12         677         1,013           GENTRY         86         0         35         8         10	<u> </u>							
DADE         138         0         43         9         11         379         580           DALIAS         368         0         113         20         27         906         1,434           DAVIESS         123         0         55         12         14         382         586           DENT         374         0         98         5         21         1,082         1,586           DENT         374         0         98         5         21         1,082         1,580           DOUGIAS         335         0         125         16         25         739         1,240           DUNKLIN         1,057         0         273         28         69         2,141         3,568           FRANKLIN         1,695         0         498         63         145         4,467         6,888           GASCONADE         239         1         72         12         12         12         677         1,013           GENTRY         86         0         35         8         10         249         388           GRENDY         204         0         65         6         12         49								
DALLAS         368         0         113         20         27         906         1,434           DAVIESS         123         0         55         12         14         382         586           DEK KALB         119         0         57         8         11         315         510           DENT         374         0         98         5         21         1,082         1,580           DOUGLAS         335         0         125         16         25         739         1,240           DUNKLIN         1,057         0         273         28         69         2,141         3,586           FRANKLIN         1,695         0         498         63         145         4,467         6,868           GASCONADE         239         1         72         12         12         677         1,013           GENTRY         86         0         35         8         10         249         388           GRENEE         5,452         0         2,420         263         503         15,945         24,583           GRUNDY         204         0         65         6         12         497 <td></td> <td><u> </u></td> <td></td> <td></td> <td></td> <td></td> <td></td> <td></td>		<u> </u>						
DAVIESS         123         0         55         12         14         382         586           DE KALB         119         0         57         8         11         315         510           DENT         374         0         98         5         21         1,082         1,580           DOUGLAS         335         0         125         16         25         739         1,240           DUNKIN         1,057         0         273         28         69         2,141         3,588           FRANKUN         1,695         0         498         63         145         4,467         6,888           GASCONADE         239         1         72         12         12         677         1,013           GENTRY         86         0         35         8         10         249         388           GREENE         5,452         0         2,242         263         503         15,945         24,583           GRUNDY         204         0         655         6         12         497         784           HARRISON         155         0         51         6         10         388								
DE KALB         119         0         57         8         11         315         510           DENT         374         0         98         5         21         1,082         1,580           DENT         374         0         98         5         21         1,082         1,580           DOUGLAS         335         0         125         16         25         739         1,240           DUNKLIN         1,057         0         273         28         69         2,141         3,568           FRANKLIN         1,695         0         498         63         145         4,467         6,868           GASCONADE         239         1         72         12         12         26         677         1,013           GENTRY         86         0         35         8         10         249         388           GRENDY         204         0         65         6         12         497         784           HARRISON         155         0         51         6         10         388         610           HENRY         511         0         117         22         41         1,		-	-	<u> </u>				· · · · · · · · · · · · · · · · · · ·
DENT         374         0         98         S         21         1,082         1,580           DOUGLAS         335         0         125         16         25         739         1,240           DUNKLIN         1,057         0         273         28         69         2,141         3,568           FRANKLIN         1,059         0         498         63         145         4,467         6,868           GASCONADE         239         1         72         12         12         12         677         1,013           GENTRY         86         0         35         8         10         249         388           GREENE         5,452         0         2,420         263         503         15,945         24,538           GRUNDY         204         0         65         6         12         497         784           HARRISON         155         0         51         6         10         388         610           HENRY         511         0         117         22         41         1,240         1,931           HICKORY         187         0         56         7         11 <td></td> <td></td> <td></td> <td><u> </u></td> <td></td> <td></td> <td></td> <td></td>				<u> </u>				
DOUGLAS         335         0         125         16         25         739         1,240           DUNKLIN         1,057         0         273         28         69         2,141         3,568           FRANKLIN         1,695         0         498         63         145         4,467         6,868           GASCONADE         239         1         72         12         12         12         677         1,013           GENTRY         86         0         35         8         10         249         388           GREENE         5,452         0         2,420         263         503         15,945         24,583           GRUNDY         204         0         65         6         12         497         784           HARRISON         155         0         51         6         10         388         610           HENRY         511         0         117         22         41         1,240         1,931           HOLT         187         0         56         7         11         554         815           HOUT         187         0         70         7         21	<u></u>	<u> </u>						
DUNKLIN         1,057         0         273         28         69         2,141         3,568           FRANKININ         1,695         0         498         63         145         4,467         6,868           GASCONADE         239         1         72         12         12         12         677         1,013           GENTRY         86         0         35         8         10         249         388           GRENE         5,452         0         2,420         263         503         15,945         24,583           GRUNDY         204         0         65         6         12         497         784           HARRISON         155         0         51         6         10         388         610           HENRY         511         0         117         22         41         1,240         1,931           HICKORY         187         0         56         7         11         554         815           HOLT         56         0         24         2         5         173         260           HOWARD         141         0         70         7         21         <		<del></del>						
FRANKLIN         1,695         0         498         63         145         4,467         6,868           GASCONADE         239         1         72         12         12         677         1,013           GENTRY         86         0         35         8         10         249         388           GREENE         5,452         0         2,420         263         503         15,945         24,583           GRUNDY         204         0         65         6         12         497         784           HARRISON         155         0         51         6         10         388         610           HENRY         511         0         117         22         41         1,240         1,931           HICKORY         187         0         56         7         11         554         815           HOLT         56         0         24         2         5         173         260           HOWARD         141         0         70         7         21         403         642           HOWELL         1,150         1         361         63         91         2,752 <td< td=""><td></td><td>-<del> </del></td><td></td><td></td><td></td><td></td><td></td><td></td></td<>		- <del> </del>						
GENTRY         86         0         35         8         10         249         388           GRENE         5,452         0         2,420         263         503         15,945         24,583           GRUNDY         204         0         65         6         12         497         784           HARRISON         155         0         51         6         10         388         610           HENRY         511         0         117         22         41         1,240         1,931           HICKORY         187         0         56         7         11         554         815           HOUT         56         0         24         2         5         173         260           HOWARD         141         0         70         7         21         403         642           HOWELL         1,150         1         361         63         91         2,752         4,418           IRON         262         0         74         7         20         622         985           JACKSON         15,642         3         4,255         581         1,166         36,839         58	FRANKLIN	1,695	0	498	63	145	4,467	6,868
GRENE         5,452         0         2,420         263         503         15,945         24,583           GRUNDY         204         0         655         6         12         497         784           HARRISON         155         0         51         6         10         388         610           HENRY         511         0         117         22         41         1,240         1,931           HICKORY         187         0         56         7         11         554         815           HOLT         56         0         24         2         5         173         260           HOWARD         141         0         70         7         21         403         622           HOWELL         1,150         1         361         63         91         2,752         4,118           IRON         262         0         74         7         20         622         985           JACKSON         15,642         3         4,255         581         1,166         36,839         58,486           JASPER         2,725         3         969         117         228         6,733	GASCONADE	239	1	72		12	677	1,013
GRUNDY         204         0         65         6         12         497         784           HARRISON         155         0         51         6         10         388         610           HENRY         511         0         117         22         41         1,240         1,931           HICKORY         187         0         56         7         11         554         815           HOLT         56         0         24         2         5         173         260           HOWARD         141         0         70         7         21         403         642           HOWELL         1,150         1         361         63         91         2,752         4,418           IRON         262         0         74         7         20         622         985           JACKSON         15,642         3         4,255         581         1,166         36,839         58,486           JASPER         2,725         3         969         117         228         6,733         10,775           JEFFERSON         3,583         2         1,022         142         272         8,432	GENTRY	86	0	35	8	10	249	388
HARRISON	GREENE	5,452	0	2,420	263	503	15,945	24,583
HENRY	GRUNDY	204	0	65	6	12	497	784
HICKORY	HARRISON	155	0	51	6	10	388	610
HOLT         56         0         24         2         5         173         260           HOWARD         141         0         70         7         21         403         642           HOWELL         1,150         1         361         63         91         2,752         4,418           IRON         262         0         74         7         20         622         985           JACKSON         15,642         3         4,255         581         1,166         36,839         58,486           JASPER         2,725         3         969         117         228         6,733         10,775           JEFFERSON         3,583         2         1,022         142         272         8,432         13,453           JOHNSON         764         0         240         30         66         1,863         2,993           KNOX         68         0         31         3         8         194         304           LACLEDE         926         0         340         46         58         2,279         3,649           LAFAYETTE         605         0         186         30         34 <t< td=""><td>HENRY</td><td>511</td><td>0</td><td>117</td><td>22</td><td>41</td><td>1,240</td><td>1,931</td></t<>	HENRY	511	0	117	22	41	1,240	1,931
HOWARD         141         0         70         7         21         403         642           HOWELL         1,150         1         361         63         91         2,752         4,418           IRON         262         0         74         7         20         622         985           JACKSON         15,642         3         4,255         581         1,166         36,839         58,486           JASPER         2,725         3         969         117         228         6,733         10,775           JEFFERSON         3,583         2         1,022         142         272         8,432         13,453           JOHNSON         764         0         240         30         66         1,863         2,963           KNOX         68         0         31         3         8         194         304           LACLEDE         926         0         340         46         58         2,279         3,649           LAFAYETTE         605         0         186         30         34         1,357         2,212           LAWRENCE         866         0         317         30         81 <td>HICKORY</td> <td>187</td> <td>0</td> <td>56</td> <td>7</td> <td>11</td> <td>554</td> <td>815</td>	HICKORY	187	0	56	7	11	554	815
HOWELL         1,150         1         361         63         91         2,752         4,418           IRON         262         0         74         7         20         622         985           JACKSON         15,642         3         4,255         581         1,166         36,839         58,486           JASPER         2,725         3         969         117         228         6,733         10,775           JEFFERSON         3,583         2         1,022         142         272         8,432         13,453           JOHNSON         764         0         240         30         66         1,863         2,963           KNOX         68         0         31         3         8         194         304           LACLEDE         926         0         340         46         58         2,279         3,649           LAWRENCE         866         0         317         30         81         2,193         3,487           LEWIS         161         0         40         5         16         355         577           LINCOLN         1,146         0         313         38         88	HOLT	56	0	24		5	173	260
IRON         262         0         74         7         20         622         985           JACKSON         15,642         3         4,255         581         1,166         36,839         58,486           JASPER         2,725         3         969         117         228         6,733         10,775           JEFFERSON         3,583         2         1,022         142         272         8,432         13,453           JOHNSON         764         0         240         30         66         1,863         2,963           KNOX         68         0         31         3         8         194         304           LACLEDE         926         0         340         46         58         2,279         3,649           LAFAYETTE         605         0         186         30         34         1,357         2,212           LAWRENCE         866         0         317         30         81         2,193         3,487           LIWIS         161         0         40         5         16         355         577           LINN         230         0         94         11         25	HOWARD	141	0			21	403	642
JACKSON         15,642         3         4,255         581         1,166         36,839         58,486           JASPER         2,725         3         969         117         228         6,733         10,75           JEFFERSON         3,583         2         1,022         142         272         8,432         13,453           JOHNSON         764         0         240         30         66         1,863         2,963           KNOX         68         0         31         3         8         194         304           LACLEDE         926         0         340         46         58         2,279         3,649           LAFAYETTE         605         0         186         30         34         1,357         2,212           LAWRENCE         866         0         317         30         81         2,193         3,487           LEWIS         161         0         40         5         16         355         577           LINCOLN         1,146         0         313         38         88         2,204         3,789           LIVINGSTON         257         0         124         16		<del></del>						4,418
JASPER         2,725         3         969         117         228         6,733         10,775           JEFFERSON         3,583         2         1,022         142         272         8,432         13,453           JOHNSON         764         0         240         30         66         1,863         2,963           KNOX         68         0         31         3         8         194         304           LACLEDE         926         0         340         46         58         2,279         3,649           LAFAYETTE         605         0         186         30         34         1,357         2,212           LAWRENCE         866         0         317         30         81         2,193         3,487           LEWIS         161         0         40         5         16         355         577           LINCOLN         1,146         0         313         38         88         2,204         3,789           LIVINGSTON         257         0         124         16         29         733         1,159           MACON         258         0         101         15         28		<del></del>						985
JEFFERSON         3,583         2         1,022         142         272         8,432         13,453           JOHNSON         764         0         240         30         66         1,863         2,963           KNOX         68         0         31         3         8         194         304           LACLEDE         926         0         340         46         58         2,279         3,649           LAFAYETTE         605         0         186         30         34         1,357         2,212           LAWRENCE         866         0         317         30         81         2,193         3,487           LEWIS         161         0         40         5         16         355         577           LINCOLN         1,146         0         313         38         88         2,204         3,789           LINN         230         0         94         11         25         596         956           LIVINGSTON         257         0         124         16         29         733         1,159           MACON         258         0         101         15         28         7	<u></u>	<del></del>		<del></del>				~~~~~~~~~~~~~~~~~~~~~~~~~~~~~~~~~~~~~~~
JOHNSON         764         0         240         30         66         1,863         2,963           KNOX         68         0         31         3         8         194         304           LACLEDE         926         0         340         46         58         2,279         3,649           LAFAYETTE         605         0         186         30         34         1,357         2,212           LAWRENCE         866         0         317         30         81         2,193         3,487           LEWIS         161         0         40         5         16         355         577           LINCOLN         1,146         0         313         38         88         2,204         3,789           LINN         230         0         94         11         25         596         956           LIVINGSTON         257         0         124         16         29         733         1,159           MACON         258         0         101         15         28         725         1,127           MADISON         274         0         104         11         20         728								
KNOX         68         0         31         3         8         194         304           LACLEDE         926         0         340         46         58         2,279         3,649           LAFAYETTE         605         0         186         30         34         1,357         2,212           LAWRENCE         866         0         317         30         81         2,193         3,487           LEWIS         161         0         40         5         16         355         577           LINCOLN         1,146         0         313         38         88         2,204         3,789           LINN         230         0         94         11         25         596         956           LIVINGSTON         257         0         124         16         29         733         1,159           MACON         258         0         101         15         28         725         1,127           MADISON         274         0         104         11         20         728         1,137								13,453
LACLEDE         926         0         340         46         58         2,279         3,649           LAFAYETTE         605         0         186         30         34         1,357         2,212           LAWRENCE         866         0         317         30         81         2,193         3,487           LEWIS         161         0         40         5         16         355         577           LINCOLN         1,146         0         313         38         88         2,204         3,789           LINN         230         0         94         11         25         596         956           LIVINGSTON         257         0         124         16         29         733         1,159           MACON         258         0         101         15         28         725         1,127           MADISON         274         0         104         11         20         728         1,137		<del></del>						
LAFAYETTE         605         0         186         30         34         1,357         2,212           LAWRENCE         866         0         317         30         81         2,193         3,487           LEWIS         161         0         40         5         16         355         577           LINCOLN         1,146         0         313         38         88         2,204         3,789           LINN         230         0         94         11         25         596         956           LIVINGSTON         257         0         124         16         29         733         1,159           MACON         258         0         101         15         28         725         1,127           MADISON         274         0         104         11         20         728         1,137	<b></b>							
LAWRENCE       866       0       317       30       81       2,193       3,487         LEWIS       161       0       40       5       16       355       577         LINCOLN       1,146       0       313       38       88       2,204       3,789         LINN       230       0       94       11       25       596       956         LIVINGSTON       257       0       124       16       29       733       1,159         MACON       258       0       101       15       28       725       1,127         MADISON       274       0       104       11       20       728       1,137		1				-		
LEWIS         161         0         40         5         16         355         577           LINCOLN         1,146         0         313         38         88         2,204         3,789           LINN         230         0         94         11         25         596         956           LIVINGSTON         257         0         124         16         29         733         1,159           MACON         258         0         101         15         28         725         1,127           MADISON         274         0         104         11         20         728         1,137							<del>-</del>	
LINCOLN         1,146         0         313         38         88         2,204         3,789           LINN         230         0         94         11         25         596         956           LIVINGSTON         257         0         124         16         29         733         1,159           MACON         258         0         101         15         28         725         1,127           MADISON         274         0         104         11         20         728         1,137								
LINN     230     0     94     11     25     596     956       LIVINGSTON     257     0     124     16     29     733     1,159       MACON     258     0     101     15     28     725     1,127       MADISON     274     0     104     11     20     728     1,137	<u></u>							
LIVINGSTON     257     0     124     16     29     733     1,159       MACON     258     0     101     15     28     725     1,127       MADISON     274     0     104     11     20     728     1,137		<del></del>						
MACON         258         0         101         15         28         725         1,127           MADISON         274         0         104         11         20         728         1,137		.{					<del></del>	
MADISON 274 0 104 11 20 728 1,137	<u></u>	<del></del>					<del>-</del>	
		<del></del>					<del>-</del>	
	MARIES	146	0	104 41	5	8	728 434	1,137

# TABLE 17 MAGI PARENTS/ADULTS NOVEMBER 2022

				EXTENDED WOMEN'S	UNINSURED WOMEN'S	ADULT	TOTAL PARENTS/
	MHF	TMH	MPW	HEALTH	HEALTH	EXPANSION	ADULTS
MARION	579	0	197	29	51	1,565	2,421
MCDONALD	656	0	208	20	41	1,281	2,206
MERCER	51	0	15	4	2	157	229
MILLER	557	0	177	29	53	1,478	2,294
MISSISSIPPI	349	0	93	17	32	800	1,291
MONITEAU	205	1	76	16	20	590	908
MONROE	161	0	42	9	11	379	602
MONTGOMERY	198	0	44	12	16	548	818
MORGAN	446	0	145	20	27	1,237	1,875
NEW MADRID	407	0	114	26	35	965	1,547
NEWTON	1,293	0	392	70	120	3,134	5,009
NODAWAY	223	0	73	13	28	566	903
OREGON	320	0	91	16	22	695	1,144
OSAGE	119	0	48	3	13	312	495
OZARK	246	0	61	7	23	644	981
PEMISCOT	598	0	136	31	41	1,262	2,068
PERRY	284	0	113	9	25	694	1,125
PETTIS	962	0	386	35	82	2,187	3,652
PHELPS	827	3	270	42	74	2,645	3,861
PIKE	345	0	99	16	29	769	1,258
PLATTE	1,202	2	394	56	90	2,545	4,289
POLK	635	0	222	27	48	1,578	2,510
PULASKI	848	0	290	37	69	2,060	3,304
PUTNAM	67	0	44	7	8	2,000	3,304
RALLS	138	0	46		13	416	
RANDOLPH	546	0	183	20	57		617
		0			17	1,461	2,267
RAY	431		121	20		903	1,492
REYNOLDS	163	0	51	8	11	453	686
RIPLEY	392	0	117	25	29	914	1,477
SALINE	480	0	141	22	41	994	1,678
SCHUYLER	50	0	34	2	10	167	263
SCOTLAND	68	0	20	2	5	163	258
SCOTT	994	0	379	38	103	2,224	3,738
SHANNON	217	0	70	9	16	586	898
SHELBY	117	0	47	2	9	294	469
ST CHARLES	3,457	1	1,087	185	294	8,812	13,836
ST CLAIR	190	0	54	12	16	572	844
ST FRANCOIS	1,598	1	467	55	131	4,085	6,337
ST LOUIS CITY	7,189	4	1,911	235	660	24,203	34,202
ST LOUIS COUNTY	15,311	5	4,276	591	1,417	42,106	63,706
STE GENEVIEVE	260	0	81	12	24	643	1,020
STODDARD	667	1	268	26	65	1,534	2,561
STONE	587	1	227	20	42	1,567	2,444
SULLIVAN	130	0	50	7	7	277	471
TANEY	1,215	0	581	74	105	3,744	5,719
TEXAS	550	0	185	24	34	1,370	2,163
VERNON	445	0	187	15	34	1,074	1,755
WARREN	644	0	173	18	43	1,493	2,371
WASHINGTON	652	0	181	15	46	1,579	2,473
WAYNE	325	0	81	18	28	843	1,295
WEBSTER	802	0	308	58	63	1,969	3,200
WORTH	30	0	11	1	0	90	132
WRIGHT	534	0	223	31	42	1,261	2,091
VVINIOITI	JJ4	U	223	31	42	1,201	2,031

# TABLE 18 NON-MAGI AGED, BLIND AND DISABLED NOVEMBER 2022

	SSI-SP,		NON-		TICKET TO		TOTAL
	SP ONLY	BP, SAB	SPENDDOWN	SPENDDOWN	WORK	NC, VENDOR	PERSONS
STATEWIDE	20	3,487	181,854	30,724	2,105	41,848	260,038
ADAIR	1	16	861	161	21	149	1,209
ANDREW	0	4	277	60	1	69	411
ATCHISON	0	2	128	37	3	45	215
AUDRAIN	0	18	917	201	10	155	1,301
BARRY	0	21	1,379	209	9	201	1,819
BARTON	0	4	409	86	6	144	649
BATES	0	11	517	132	7	119	786
BENTON	0	15	888	163	6	216	1,288
BOLLINGER	0	4	512	102	3	214	835
BOONE	0	62	4,195	784	90	521	5,652
BUCHANAN	0	45	3,473	580	42	641	4,781
BUTLER	1	34	2,671	428	20	588	3,742
CALDWELL	0	6	212	45	1	79	343
CALLAWAY	1	13	1,157	235	20	224	1,650
CAMDEN	0	15	1,126	258	14	177	1,590
CAPE GIRARDEAU	0	46	2,160	375	28	683	3,292
CARROLL	0	4	277	65	1	73	420
CARTER	0	2	372	77	7	89	547
CASS	0	42	1,766	347	23	519	2,697
CEDAR	0	6	638	105	5	172	926
CHARITON	0	5	196	41	1	149	392
CHRISTIAN	0	25	1,634	239	14	418	2,330
CLARK	0	6	164	37	1	48	256
CLAY	0	113	3,877	800	72	710	5,572
CLINTON	0	13	368	72	9	168	630
COLE	0	44	1,983	336	39	382	2,784
COOPER	0	9	479	119	9	174	790
CRAWFORD	0	22	1,051	199	6	278	1,556
DADE	0	4	270	50	1	24	349
DALLAS	0	13	721	123	3	171	1,031
DAVIESS DE KALB	0	3	218 277	37 58	7	40 111	300 457
DENT	0	10	835	149	8	163	
DOUGLAS	1	4	563	94	3	110	1,165 775
DUNKLIN	1	35	2,294	263	12	669	3,274
FRANKLIN	0	40	2,294	490	35	548	3,556
GASCONADE	0	9	410	79	7	151	656
GENTRY	0	2	165	70	8	38	283
GREENE	1	195	9,637	1,400	115	1,814	13,162
GRUNDY	0	5	400	82	7	150	644
HARRISON	1	5	336	90	5	63	500
HENRY	0	12	1,044	146	13	182	1,397
HICKORY	0	3	392	71	3	59	528
HOLT	0	1	116	22	4	42	185
HOWARD	0	5	300	67	6	51	429
HOWELL	0	18	2,136	302	12	477	2,945
IRON	1	11	590	88	2	298	990
JACKSON	2	548	21,259	3,323	214	4,129	29,475
JASPER	0	66	4,655	842	31	783	6,377
JEFFERSON	0	91	4,358	900	39	1,157	6,545
JOHNSON	0	23	979	178	9	262	1,451
KNOX	0	3	115	21	0	64	203
LACLEDE	0	31	1,475	243	11	213	1,973
LAFAYETTE	0	14	884	191	13	476	1,578
LAWRENCE	0	18	1,378	271	4	276	1,947
LEWIS	0	4	270	59	4	100	437
LINCOLN	1	18	1,316	276	18	413	2,042
LINN	0	2	489	90	7	136	724
LIVINGSTON	0	10	612	77	13	259	971
i l	-						
MACON	0	13	433	120	12	137	715

# TABLE 18 NON-MAGI AGED, BLIND AND DISABLED NOVEMBER 2022

MARIES	7 2,071 995 156 1,338 1,132 3 490 449 624 2 1,270 1,381 2,568 676 7 1,012 299
MARIES         1         4         229         45         1         64           MARION         1         13         1,257         229         24         547           MCDONALD         0         6         756         145         0         88           MERCER         0         0         101         18         3         34           MILLER         0         12         903         204         14         205           MISSISSIPPI         0         13         814         123         6         176           MONITEAU         0         3         352         67         0         66           MONROE         1         6         248         91         3         100           MONTGOMERY         0         11         393         81         0         133           MORGAN         0         11         930         165         12         152           NEW MADRID         0         14         909         158         1         295           NEWTON         0         27         1,766         355         19         401           NODAWAY         0	7 2,071 995 156 1,338 1,132 3 490 449 624 1,270 1,381 2,568 676 7 1,012 299
MCDONALD         0         6         756         145         0         88           MERCER         0         0         101         18         3         3           MILLER         0         12         903         204         14         205           MISSISSIPPI         0         13         814         123         6         176           MONTEAU         0         3         352         67         0         66           MONROE         1         6         248         91         3         100           MONTGOMERY         0         11         393         81         0         133           MORGAN         0         11         930         165         12         157           NEW MADRID         0         14         909         158         1         299           NEWTON         0         27         1,766         355         19         40           NODAWAY         0         10         457         99         7         103           OREGON         0         4         792         107         2         107           OSAGE         0         13 <td>3 995 1 156 1,338 1,132 3 490 0 449 0 624 1,270 0 1,381 2,568 676 1,012 299</td>	3 995 1 156 1,338 1,132 3 490 0 449 0 624 1,270 0 1,381 2,568 676 1,012 299
MCDONALD         0         6         756         145         0         88           MERCER         0         0         101         18         3         3           MILLER         0         12         903         204         14         205           MISSISSISPPI         0         13         814         123         6         176           MONITEAU         0         3         352         67         0         66           MONROE         1         6         248         91         3         100           MONTGOMERY         0         11         393         81         0         133           MORGAN         0         11         930         165         12         157           NEW MADRID         0         14         909         158         1         299           NEWTON         0         27         1,766         355         19         40           NODAWAY         0         10         457         99         7         103           OREGON         0         4         792         107         2         107           OSAGE         0         13 </td <td>3 995 1 156 1,338 1,132 3 490 0 449 0 624 1,270 0 1,381 2,568 676 1,012 299</td>	3 995 1 156 1,338 1,132 3 490 0 449 0 624 1,270 0 1,381 2,568 676 1,012 299
MILLER         0         12         903         204         14         205           MISSISSIPPI         0         13         814         123         6         176           MONITEAU         0         3         352         67         0         66           MONROE         1         6         248         91         3         100           MONTGOMERY         0         11         393         81         0         135           MORGAN         0         11         930         165         12         152           NEW MADRID         0         14         909         158         1         295           NEWTON         0         27         1,766         355         19         401           NODAWAY         0         10         457         99         7         103           OREGON         0         4         792         107         2         107           OSAGE         0         13         207         35         5         33           OZARK         0         4         466         58         0         287           PEMISCOT         0         14<	5 1,338 1,132 490 0 449 0 624 1,270 1,381 2,568 676 1,012 9 299
MISSISSIPPI         0         13         814         123         6         176           MONROE         1         6         248         91         3         100           MONROE         1         6         248         91         3         100           MONGMERY         0         11         393         81         0         135           MORGAN         0         11         930         165         12         152           NEW MADRID         0         14         909         158         1         299           NEWTON         0         27         1,766         355         19         400           NODAWAY         0         10         457         99         7         103           OREGON         0         4         792         107         2         107           OSAGE         0         13         207         35         5         3           OZARK         0         4         466         58         0         287           PEMISCOT         0         14         1,300         128         10         321           PERRY         0         7	5 1,132 8 490 0 449 0 624 1,270 1,381 2,568 6 676 7 1,012 9 299
MONITEAU         0         3         352         67         0         68           MONROE         1         6         248         91         3         100           MONTGOMERY         0         11         393         81         0         135           MORGAN         0         11         930         165         12         152           NEW MADRID         0         14         909         158         1         295           NEW TON         0         27         1,766         355         19         400           NODAWAY         0         10         457         99         7         103           OREGON         0         4         792         107         2         107           OSAGE         0         13         207         35         5         35           OZARK         0         4         466         58         0         28           PEMISCOT         0         14         1,300         128         10         32           PERRY         0         7         7476         135         18         16         32           PETTIS         0	3 490 449 624 1,270 1,381 2,568 676 1,012 299
MONROE         1         6         248         91         3         100           MONTGOMERY         0         11         393         81         0         139           MORGAN         0         11         930         165         12         152           NEW MADRID         0         14         909         158         1         295           NEWTON         0         27         1,766         355         19         400           NODAWAY         0         10         457         99         7         103           OREGON         0         4         792         107         2         107           OSAGE         0         13         207         35         5         33           OZARK         0         4         466         58         0         28           PEMISCOT         0         14         1,300         128         10         32           PERRY         0         7         476         135         18         16           PETTIS         0         26         1,638         300         24         635           PHELPS         0         23 <td>10 449 10 624 1,270 1,381 1,381 1,2,568 13 676 1,012 10 299</td>	10 449 10 624 1,270 1,381 1,381 1,2,568 13 676 1,012 10 299
MONTGOMERY         0         11         393         81         0         135           MORGAN         0         11         930         165         12         152           NEW MADRID         0         14         909         158         1         295           NEWTON         0         27         1,766         355         19         401           NODAWAY         0         10         457         99         7         103           OREGON         0         4         792         107         2         107           OSAGE         0         13         207         35         5         33           OZARK         0         4         466         58         0         28           PEMISCOT         0         14         1,300         128         10         32           PERRY         0         7         476         135         18         163           PETTIS         0         26         1,638         300         24         639           PHELPS         0         23         1,698         284         26         399           PIKE         0         16	624 2 1,270 3 1,381 2 2,568 6 676 7 1,012 9 299
MORGAN         0         11         930         165         12         152           NEW MADRID         0         14         909         158         1         299           NEWTON         0         27         1,766         355         19         401           NODAWAY         0         10         457         99         7         103           OREGON         0         4         792         107         2         107           OSAGE         0         13         207         35         5         35           OZARK         0         4         466         58         0         287           PEMISCOT         0         14         1,300         128         10         321           PERRY         0         7         476         135         18         163           PETTIS         0         26         1,638         300         24         639           PHELPS         0         23         1,698         284         26         395           PIKE         0         16         625         139         2         144           PULATTE         0         26	2 1,270 1,381 2,568 676 7 1,012 9 299
NEW MADRID         0         14         909         158         1         299           NEWTON         0         27         1,766         355         19         401           NODAWAY         0         10         457         99         7         103           OREGON         0         4         792         107         2         107           OSAGE         0         13         207         35         5         35           OZARK         0         4         466         58         0         287           PEMISCOT         0         14         1,300         128         10         321           PERRY         0         7         476         135         18         163           PETTIS         0         26         1,638         300         24         639           PHELPS         0         23         1,698         284         26         395           PIKE         0         16         625         139         2         145           POLK         1         11         1,212         216         14         335           PULASKI         0         14	9 1,381 2,568 676 1,012 9 299
NEWTON         0         27         1,766         355         19         400           NODAWAY         0         10         457         99         7         103           OREGON         0         4         792         107         2         107           OSAGE         0         13         207         35         5         39           OZARK         0         4         466         58         0         287           PEMISCOT         0         14         1,300         128         10         321           PERRY         0         7         476         135         18         163           PETTIS         0         26         1,638         300         24         639           PHELPS         0         23         1,698         284         26         395           PIKE         0         16         625         139         2         145           PLATTE         0         26         1,036         171         36         308           POLK         1         11         1,212         216         14         335           PULASKI         0         14<	2,568 676 1,012 299
NODAWAY         0         10         457         99         7         103           OREGON         0         4         792         107         2         107           OSAGE         0         13         207         35         5         39           OZARK         0         4         466         58         0         287           PEMISCOT         0         14         1,300         128         10         321           PERRY         0         7         476         135         18         163           PETTIS         0         26         1,638         300         24         639           PHELPS         0         23         1,698         284         26         395           PIKE         0         16         625         139         2         145           PLATTE         0         26         1,036         171         36         308           POLK         1         11         1,212         216         14         335           PULASKI         0         14         1,252         181         11         132           PUTNAM         0         6 </td <td>676 7 1,012 9 299</td>	676 7 1,012 9 299
OREGON         0         4         792         107         2         107           OSAGE         0         13         207         35         5         35           OZARK         0         4         466         58         0         287           PEMISCOT         0         14         1,300         128         10         321           PERRY         0         7         476         135         18         163           PETTIS         0         26         1,638         300         24         635           PHELPS         0         16         625         139         2         145           PLATTE         0         26         1,036         171         36         308           POLK         1         11         1,212         216         14         339           PULASKI         0 <t< td=""><td>1,012 299</td></t<>	1,012 299
OSAGE         0         13         207         35         5         39           OZARK         0         4         466         58         0         287           PEMISCOT         0         14         1,300         128         10         321           PERRY         0         7         476         135         18         163           PETTIS         0         26         1,638         300         24         639           PHELPS         0         23         1,698         284         26         395           PIKE         0         16         625         139         2         145           PLATTE         0         26         1,036         171         36         308           POLK         1         11         1,212         216         14         335           PULASKI         0         14         1,252         181         11         132           PUTNAM         0         6         151         48         1         43           RALLS         0         4         269         69         2         83           RAY         0         9	299
OZARK         0         4         466         58         0         287           PEMISCOT         0         14         1,300         128         10         321           PERRY         0         7         476         135         18         163           PETTIS         0         26         1,638         300         24         639           PHELPS         0         23         1,698         284         26         395           PIKE         0         16         625         139         2         145           PLATTE         0         26         1,036         171         36         308           POLK         1         11         1,212         216         14         339           PULASKI         0         14         1,252         181         11         13           PUTNAM         0         6         151         48         1         43           RALLS         0         4         269         69         2         83           RANDOLPH         0         13         1,089         200         11         386           RAY         0         9 <td>·</td>	·
PEMISCOT         0         14         1,300         128         10         321           PERRY         0         7         476         135         18         163           PETTIS         0         26         1,638         300         24         639           PHELPS         0         23         1,698         284         26         395           PIKE         0         16         625         139         2         145           PLATTE         0         26         1,036         171         36         308           POLK         1         11         1,212         216         14         339           PULASKI         0         14         1,252         181         11         132           PUTNAM         0         6         151         48         1         43           RALLS         0         4         269         69         2         83           RANDOLPH         0         13         1,089         200         11         386           RAY         0         9         515         125         11         128	815
PERRY         0         7         476         135         18         163           PETTIS         0         26         1,638         300         24         639           PHELPS         0         23         1,698         284         26         395           PIKE         0         16         625         139         2         145           PLATTE         0         26         1,036         171         36         308           POLK         1         11         1,212         216         14         339           PULASKI         0         14         1,252         181         11         132           PUTNAM         0         6         151         48         1         43           RALLS         0         4         269         69         2         83           RANDOLPH         0         13         1,089         200         11         386           RAY         0         9         515         125         11         128	- 515
PETTIS         0         26         1,638         300         24         639           PHELPS         0         23         1,698         284         26         395           PIKE         0         16         625         139         2         145           PLATTE         0         26         1,036         171         36         308           POLK         1         11         1,212         216         14         339           PULASKI         0         14         1,252         181         11         132           PUTNAM         0         6         151         48         1         43           RALLS         0         4         269         69         2         83           RANDOLPH         0         13         1,089         200         11         386           RAY         0         9         515         125         11         128	1,773
PHELPS         0         23         1,698         284         26         395           PIKE         0         16         625         139         2         145           PLATTE         0         26         1,036         171         36         308           POLK         1         11         1,212         216         14         335           PULASKI         0         14         1,252         181         11         132           PUTNAM         0         6         151         48         1         43           RALLS         0         4         269         69         2         83           RANDOLPH         0         13         1,089         200         11         386           RAY         0         9         515         125         11         128	
PIKE         0         16         625         139         2         145           PLATTE         0         26         1,036         171         36         308           POLK         1         11         1,212         216         14         335           PULASKI         0         14         1,252         181         11         132           PUTNAM         0         6         151         48         1         43           RALLS         0         4         269         69         2         83           RANDOLPH         0         13         1,089         200         11         386           RAY         0         9         515         125         11         128	2,627
PLATTE         0         26         1,036         171         36         308           POLK         1         11         1,212         216         14         335           PULASKI         0         14         1,252         181         11         132           PUTNAM         0         6         151         48         1         43           RALLS         0         4         269         69         2         83           RANDOLPH         0         13         1,089         200         11         386           RAY         0         9         515         125         11         128	1
POLK         1         11         1,212         216         14         335           PULASKI         0         14         1,252         181         11         132           PUTNAM         0         6         151         48         1         43           RALLS         0         4         269         69         2         83           RANDOLPH         0         13         1,089         200         11         386           RAY         0         9         515         125         11         128	927
PULASKI         0         14         1,252         181         11         132           PUTNAM         0         6         151         48         1         43           RALLS         0         4         269         69         2         83           RANDOLPH         0         13         1,089         200         11         386           RAY         0         9         515         125         11         128	1,577
PUTNAM         0         6         151         48         1         43           RALLS         0         4         269         69         2         83           RANDOLPH         0         13         1,089         200         11         386           RAY         0         9         515         125         11         128	1,793
RALLS     0     4     269     69     2     83       RANDOLPH     0     13     1,089     200     11     386       RAY     0     9     515     125     11     128	1,590
RANDOLPH         0         13         1,089         200         11         386           RAY         0         9         515         125         11         128	249
RAY 0 9 515 125 11 128	427
	1,699
DEVALOUES 0 4 430 C7 5	788
REYNOLDS 0 4 420 67 5 90	586
RIPLEY 0 11 926 143 1 199	1,280
SALINE 0 8 839 171 8 212	1,238
SCHUYLER         0         0         134         31         1         28	194
SCOTLAND 0 3 98 21 2 8	132
SCOTT 0 35 2,049 326 26 615	3,051
SHANNON   0   6   521   78   3   111	719
SHELBY 0 1 185 43 5 57	291
ST CHARLES 0 93 4,342 943 130 882	
ST CLAIR 0 12 454 86 5 77	634
ST FRANCOIS 1 68 3,312 532 29 1,082	5,024
ST LOUIS CITY 2 307 17,085 2,046 135 2,955	22,530
ST LOUIS COUNTY 1 590 21,924 3,567 296 5,958	32,336
STE GENEVIEVE         0         5         415         106         5         171	702
STODDARD 0 28 1,460 275 8 408	2,179
STONE 0 6 808 128 2 92	1,036
SULLIVAN 0 1 219 43 6 125	394
TANEY 0 31 1,855 246 21 297	2,450
TEXAS 0 10 1,072 180 4 197	1,463
VERNON         0         11         954         168         9         204	1,346
WARREN 0 18 825 156 11 95	
WASHINGTON 0 30 1,449 236 10 258	
WAYNE 1 15 837 150 1 156	
WEBSTER 0 20 1,100 156 6 251	
WORTH 0 0 41 20 5 22	
WRIGHT 0 14 993 132 7 166	
NOT AVAILABLE 0 0 29 2 0 2	

# TABLE 19 QUALIFIED MEDICARE BENEFICIARY, SPECIFIED LOW-INCOME MEDICARE BENEFICIARY NOVEMBER 2022

		QMB AND	TOTAL		SLMB AND	TOTAL
	QMB ONLY	MHABD	QMB PERSONS	SLMB ONLY	MHABD	SLMB PERSONS
STATEWIDE	13,349	102,016	115,365	23,223	16,772	39,995
ADAIR	59	525	584	90	73	163
ANDREW	30	160	190	49	32	81
ATCHISON	10	81	91	33	22	55
AUDRAIN	72	519	591	98	102	200
BARRY	130	760	890	250	98	348
BARTON	47	268	315	98	40	138
BATES	60	316	376	99	52	151
BENTON	96	568	664	154	82	236
BOLLINGER	34	364	398	59	60	119
BOONE	261	2,014	2,275	363	360	723
BUCHANAN	267	1,761	2,028	367	315	682
BUTLER	143	1,595	1,738	268	260	528
CALDWELL	34	136	170	38	25	63
CALLAWAY	176	638	814	168	98	266
CAMDEN	106	580	686	163	99	262
CAPE GIRARDEAU	137	1,353	1,490	270	254	524
CARROLL	18	182	200	42	31	73
CARTER	22	245	267	44	47	91
CASS	146	933	1,079	277	197	474
CEDAR	74	371	445	96	73	169
CHARITON	13	165	178	25	27	52
CHRISTIAN	134	920	1,054	302	155	457
CLARK	16	110	126	26	21	47
CLAY	306	1,934	2,240	523	372	895
CLINTON	40	203	243	60	51	111
COLE	145	1,051	1,196	208	204	412
COOPER	27	303	330	75	76	151
CRAWFORD	79	647	726	166	113	279
DADE	36	137	173	66	29	95
DALLAS	79	427	506	136	62	198
DAVIESS	16	125	141	50	18	68
DE KALB	22	212	234	54	33	87
DENT	40	496	536	88	73	161
DOUGLAS	69	357	426	114	43	157
DUNKLIN	119	1,434	1,553	214	207	421
FRANKLIN	204	1,369	1,573	459	236	695
GASCONADE	26	244	270	56	52	108
GENTRY	17	105	122	28	26	54
GREENE	714	5,000	5,714	1,340	733	2,073
GRUNDY	31	267	298	54	37	91
HARRISON	36	220	256	41	55	96
HENRY	65	568	633	152	85	237
HICKORY	56	229	285	94	36	130
HOLT	7	69	76	20	17	37
HOWARD	22	193	215	45	24	69
HOWELL	229	1,358	1,587	397	188	585
IRON	35	406	441	73	49	122
JACKSON	1,461	10,683	12,144	2,555	1,673	4,228
JASPER	409	2,550	2,959	596	434	1,030
JEFFERSON	405	2,375	2,780	687	450	1,137
JOHNSON	69	492	561	131	106	
KNOX	13	79	92	16	19	
LACLEDE	140	823	963	251	125	376
LAFAYETTE	54	598	652	140	124	
LAWRENCE	140	814	954	240	98	
LEWIS	25	173	198	39	27	66
LINCOLN	123	749	872	198	134	
LINN	41	286	327	67	60	
LIVINGSTON	30	368	398	60	58	
MACON	25	271	296	52	60	
MADISON	33	410	443	82	84	

TABLE 19
QUALIFIED MEDICARE BENEFICIARY, SPECIFIED LOW-INCOME MEDICARE BENEFICIARY
NOVEMBER 2022

	QMB ONLY	QMB AND MHABD	TOTAL QMB PERSONS	SLMB ONLY	SLMB AND MHABD	TOTAL SLMB PERSONS
MARIES	24	152	176	48	26	74
MARION	51	829	880	103	141	244
MCDONALD	91	392	483	128	69	197
MERCER	10	57	67	13	14	27
MILLER	74	547	621	159	104	263
MISSISSIPPI	37	491	528	79	90	169
MONITEAU	26	180	206	49	50	99
MONROE	22	172	194	29	42	71
MONTGOMERY	32	233	265	60	51	111
MORGAN	81	555	636	132	88	220
NEW MADRID	46	611	657	69	101	170
NEWTON	179	984	1,163	309	187	496
NODAWAY	66	261	327	66	50	116
OREGON	52	504	556	99	45	144
OSAGE	11	121	132	35	23	58
OZARK	53	344	397	85	51	136
PEMISCOT	52	811	863	113	107	220
PERRY	28	314	342	51	76	127
PETTIS	124	1,106	1,230	195	158	353
PHELPS	120	956	1,076	193	165	358
PIKE	48	388	436	83	83	166
PLATTE	83	486	569	137	119	256
POLK	93	751	844	194	117	311
PULASKI	80	569	649	145	80	225
PUTNAM	15	105	120	22	27	49
RALLS	15	176	191	23	29	52
RANDOLPH	75	692	767	107	113	220
RAY	37	291	328	85	62	147
REYNOLDS	28	257	285	40	44	84
RIPLEY	43	548	591	90	116	206
SALINE	-	494	538	96	66	
	44					162
SCHUYLER SCOTLAND	9 7	97 55	106 62	25 13	<u>8</u> 12	33 25
SCOTLAND	130			236	249	485
	33	1,244	1,374	69		
SHANNON		361	394		49	118
SHELBY	15	107	122	22	25	47
ST CHARLES	356	2,099	2,455	610	425	1,035
ST CLAIR	40	237	277	54	49	103
ST FRANCOIS	262	1,962	2,224	395	327	722
ST LOUIS CITY	862	9,338		1,320	1,189	2,509
ST LOUIS COUNTY	1,364	12,451	13,815	2,442	2,043	4,485
STE GENEVIEVE	29	268	297	57	63	~~~~~~~~~~~~~~~~~~~~~~~~~~~~~~~~~~~~~~~
STODDARD	107	982	1,089	194	172	366
STONE	87	447	534	205	61	266
SULLIVAN	17	180	197	39	31	70
TANEY	188	1,083	1,271	361	145	506
TEXAS	107	631	738	184	113	297
VERNON	77	542	619	126	96	222
WARREN	48	435	483	113	66	179
WASHINGTON	87	782	869	166	107	273
WAYNE	61	513	574	94	85	179
WEBSTER	130	618	748	258	74	332
WORTH	9	36	45	13	16	29
WRIGHT	111	572	683	180	77	257
NOT AVAILABLE	0	10	10	4	2	6

Figure 5
MO HealthNet Recipients

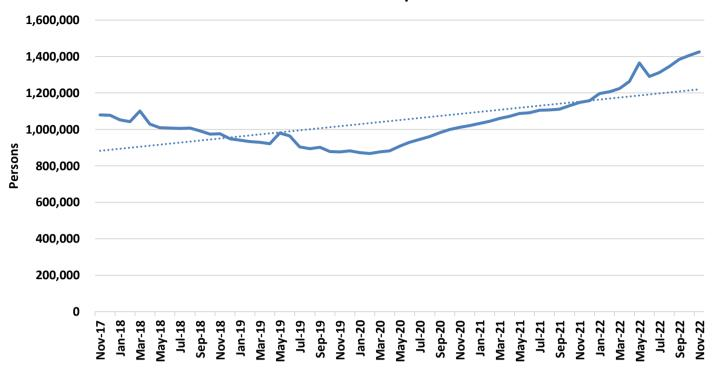


Figure 6
MO HealthNet Payments

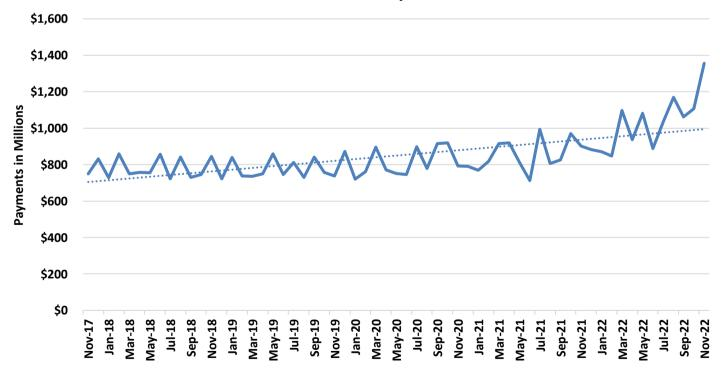
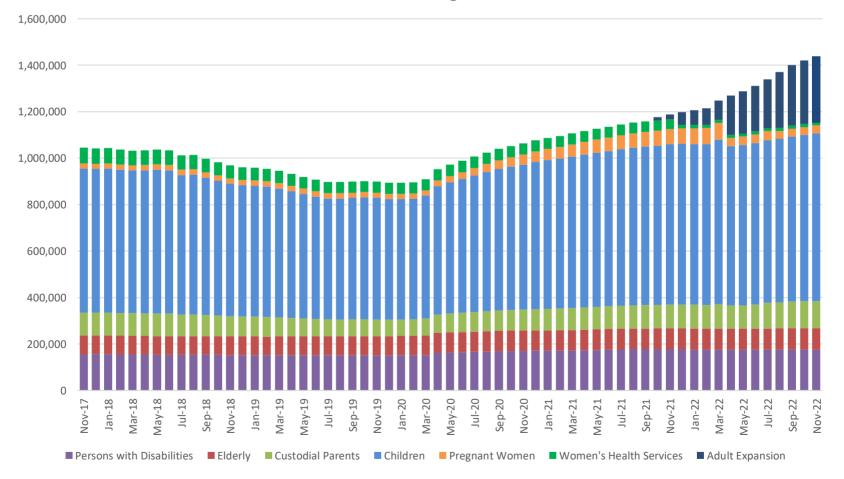


TABLE 20
MO HEALTHNET PERSONS ELIGIBLE AT MONTH END
NOVEMBER 2022

					CHANGE FROM	CHANGE FROM	CHANGE FROM
	NOV-30-2022	OCT-31-2022	SEP-30-2022	NOV-30-2021	LAST MONTH	2 MONTHS AGO	LAST YEAR
PERSONS WITH DISABILITIES	174,581	174,857	175,052	177,390	-0.2%	-0.3%	-1.6%
ELDERLY	93,997	93,649	93,254	90,727	0.4%	0.8%	3.6%
CUSTODIAL PARENTS	116,700	115,808	114,007	101,802	0.8%	2.4%	14.6%
CHILDREN	720,984	716,126	711,767	689,965	0.7%	1.3%	4.5%
PREGNANT WOMEN	34,660	33,357	33,490	65,442	3.9%	3.5%	-47.0%
ADULT EXPANSION	284,621	274,164	260,132	20,927	3.8%	9.4%	1260.1%
TOTAL	1,425,543	1,407,961	1,387,702	1,146,253	1.2%	2.7%	24.4%
WOMEN'S HEALTH SERVICES (WHS)	12,353	12,341	12,456	42,019	0.1%	-0.8%	-70.6%
TOTAL+WHS	1,437,896	1,420,302	1,400,158	1,188,272	1.2%	1.4%	17.8%

Note: Eligible persons who did not meet spenddown or who did not pay a premium are not included.

Figure 7
MO HealthNet Persons Eligible at Month End



#### **TABLE 21 MO HEALTHNET RECIPIENTS AND PAYMENTS - GRAND TOTAL NOVEMBER 2022**

**CAPITATION: 1,121,113** 

**ELIGIBILITY CATEGORY: ALL CATEGORIES** NUMBER OF ELIGIBLES ENROLLED ON 11/30/22: 1,425,543

	EXPENDITURES	RECIPIENTS	COST PER RECIPIENT	UNITS OF SERVICE	UNITS PER RECIPIENT	COST PER SERVICE
NURSING FACILITIES	\$100.419.031.20	21.773 *	\$4.612.09	186,533	8.6	\$538.34
NOTION OF TAILET IN ES	3100,413,031.20	21,//3	34,012.03	100,555	0.0	5556.5-
HOSPITALS	\$156,907,555.79	131,145 *	\$1,196.44	1,251,708	9.5	\$125.35
OUTPATIENT	\$61,553,759.54	128,577	\$478.73	1,170,676	9.1	\$52.58
			4			
DENTAL SERVICES	\$921,489.78	4,913 *	\$187.56	11,464	2.3	\$80.38
PHARMACY	\$178,565,115.63	380,511 *	\$469.28	1,714,497	4.5	\$104.15
PART D - COPAYS	\$189,367.09	38,715 *	\$4.89	319,463	8.3	\$0.59
PHYSICIAN RELATED	\$55,753,402.03	213,684 *	\$260.92	2,022,914	9.5	\$27.56
PHYSICIAN	\$445,656.74	3,866	\$115.28	9,004	2.3	\$49.50
CLINIC FAMILY PLANNING	\$40,090,615.46	153,811	\$260.65	1,756,758	11.4	\$22.82
FAMILY PLANNING X-RAY AND LAB	\$2,112,267.98 \$2,137,165.81	22,502 23,279	\$93.87 \$91.81	24,540 93,694	1.1 4.0	\$86.07 \$22.81
NURSE PRACTITIONER	\$16,185.56	176	\$91.81	331	1.9	\$22.81 \$48.90
PODIATRY	\$537,798.99	8,938	\$60.17	13,856	1.5	\$38.81
CRNA SERVICES	\$0.00	0,338	\$0.00	13,830	0.0	\$0.00
RURAL HEALTH CLINICS	\$3,079,147.37	31,091	\$99.04	39.099	1.3	\$78.75
CASE MANAGEMENT	\$5,748.05	73	\$78.74	69	1.0	\$83.31
FED QUALIFIED HEALTH CARE	\$6,909,407.43	31,585	\$218.76	75,288	2.4	\$91.77
PSYCHOLOGIST SERVICES	\$419,408.64	3,824	\$109.68	10,275	2.7	\$40.82
IN-HOME SERVICES	\$114,072,445.42	59,529 *	\$1,916.25	20,066,316	337.1	\$5.68
HOME HEALTH SERVICES	\$551,130.64	846	\$651.45	13,876	16.4	\$39.72
ADULT DAY HEALTH CARE	\$3,032,148.46	1,366	\$2,219.73	788,209	577.0	\$3.85
AGED AND DISABLED WAIVER	\$9,734,204.05	12,434	\$782.87	1,532,171	123.2	\$6.35
PERSONAL CARE	\$96,894,755.00	55,346	\$1,750.71	17,311,889	312.8	\$5.60
AIDS WAIVER	\$295,005.26	60	\$4,916.75	6,929	115.5	\$42.58
PHYSICAL DISABLED WAIVER	\$2,562,556.18	170	\$15,073.86	199,957	1,176.2	\$12.82
INDEPENDENT LIVING WAIVER	\$989,801.23	659	\$1,501.97	212,536	322.5	\$4.66
FAMILY CARE GIVING WAIVER	\$0.00	0	\$0.00	0	0.0	\$0.00
BRAIN INJURY WAIVER	\$12,844.60	7	\$1,834.94	749	107.0	\$17.15
REHAB AND SPECIALTY SERVICES	\$25,879,372.35	1,368,549 *	\$18.91	3,623,260	2.7	\$7.14
AUDIOLOGY SERVICES	\$12,684.86	430	\$29.50	798	1.9	\$15.90
OPTOMETRIC SERVICES	\$478,740.18	6,148	\$77.87	15,002	2.4	\$31.91
DURABLE MEDICAL EQUIPMENT	\$5,615,761.94	22,679	\$247.62	1,413,758	62.3	\$3.97
AMBULANCE SERVICES	\$6,375,279.92	15,369	\$414.81	307,964	20.0	\$20.70
REHABILITATION CENTER	\$17,989.27	112	\$160.62	2,618	23.4	\$6.87
HOSPICE	\$8,877,263.50	1,875	\$4,734.54	64,739	34.5	\$137.12
NON-EMERGENCY TRANS	\$4,452,063.30	1,365,233	\$3.26	1,816,277	1.3	\$2.45
NON-PARTICIPATING PROV	\$3,239.31	70	\$46.28	208	3.0	\$15.57
COMPREHENSIVE DAY REHAB	\$0.00	0	\$0.00	0	0.0	\$0.00
DISEASE MANAGEMENT	\$46,350.07	637	\$72.76	1,896	3.0	\$24.45
BUY-IN PREMIUMS	\$28,374,020.80	160,724 **	\$176.54			
PART-A	\$904,202.30	1,853	\$487.97			
PART-B	\$27,469,818.50	158,871	\$172.91			
MENTAL HEALTH SERVICES	\$254,935,166.21	70,610 *	\$3,610.47	6,936,883	98.2	\$36.75
PRIVATE HOME ICF/ID	\$653,605.21	72	\$9.077.85	2,680	37.2	\$243.88
ID/DD WAIVER	\$162,495,708.53	9,919	\$16,382.27	3,217,699	324.4	\$50.50
PSYCH REHAB-PRIVATE	\$5,180,202.82	2,537	\$2,041.86	187,982	74.1	\$27.56
CSTAR - PRIVATE	\$4,044,438.54	5,728	\$706.08	284,171	49.6	\$14.23
TARGETED CASE MANAGEMENT	\$7,268,469.71	19,112	\$380.31	840,963	44.0	\$8.64
COMMUNITY SUPPORT WAIVER	\$21,779,554.04	4,357	\$4,998.75	2,198,061	504.5	\$9.91
CERT COMM BEHAV HLTH CLINC	\$53,495,246.90	42,185	\$1,268.11	205,284	4.9	\$260.59
PRIVATE PSYCH CARE UNDER AGE 22	\$17,940.46	0	\$17,940.46	43	43.0	\$417.22
STATE INSTITUTIONS	\$15,476,510.76	6,214 *	\$2,490.59	218,338	35.1	\$70.88
ICF/INTELLECTUAL DISABILITIES	\$5,862,171.02	227	\$25,824.54	6,738	29.7	\$870.02
MENTAL HOSPITAL	\$2,612.97	1	\$2,612.97	3	3.0	\$870.99
PSYCH CARE UNDER AGE 22	\$102,012.60	2	\$51,006.30	60	30.0	\$1,700.21
PSYCH REHAB-PUBLIC	\$0.00	0	\$0.00	0	0.0	\$0.00
CSTAR - PUBLIC	\$0.00	0	\$0.00	0	0.0	\$0.00
TARGETED CASE MANAGEMENT FSD CASE MANAGEMENT	\$1,489,976.64 \$8,019,737.53	4,799 1,263	\$310.48 \$6,349.75	172,451 39,086	35.9 31.0	\$8.64 \$205.18
EPSDT SCREENINGS	\$13,769,998.33	19,919 *	\$691.30	1,371,071	68.8	\$10.04
EPSDT SCREENINGS	\$2,381,713.09	2,074	\$1,148.37	130,068	62.7	\$18.31
EPSDT REFERRAL SERVICES EPSDT TARGETED CASE MGMT	\$11,388,285.24 \$0.00	18,883	\$603.10 \$0.00	1,241,003	65.7 0.0	\$9.18 \$0.00
MANAGED CARE PREMIUMS	\$410,549,765.36	1,121,113 *	\$366.20			
70711	A4 255 242 245 ==	4 100 000 #	40.40			
* Undurificated total ** Recipients are not added	\$1,355,813,240.75	1,429,990 *	\$948.13			

<sup>\*</sup> Unduplicated total. \*\* Recipients are not added to the total.

Note: 1) Total expenditures do not include \$3,413,175.86

<sup>2)</sup> The number of eligibles enrolled on the last day of the month is a point in time count of eligibles active on that date.

<sup>3)</sup> Capitation information provides the number of unduplicated individuals for which a claim was paid/adjusted during the month.

<sup>6)</sup> Managed Care enrollment includes both current and prior period enrollment paid in this month. Enrollment may appear higher than previous reports due to prior period adjustments in the Managed Care rates.

DSS FSD/MHD Monthly Management Report

#### ELIGIBILITY CATEGORY: OLD AGE ASSISTANCE NUMBER OF ELIGIBLES ENROLLED ON 11/30/22: 80,978

	EXPENDITURES	RECIPIENTS	COST PER RECIPIENT	UNITS OF SERVICE	UNITS PER RECIPIENT	COST PER SERVICE
NURSING FACILITIES	\$64,643,666.16	14,594 *	\$4,429.47	128,935	8.8	\$501.37
	1		+			
HOSPITALS	\$14,066,310.95	18,015 *	\$780.81	239,285	13.3	\$58.78
INPATIENT OUTPATIENT	\$7,293,445.30 \$6,772,865.65	565 17,788	\$12,908.75 \$380.75	7,177	12.7 13.1	\$1,016.22 \$29.18
OUTATIENT	30,772,803.03	17,700	3380.73	232,108	13.1	323.10
DENTAL SERVICES	\$252,274.53	1,386 *	\$182.02	2,397	1.7	\$105.25
PHARMACY	\$4,799,342.50	11,939 *	\$401.99	123,674	10.4	\$38.81
PART D - COPAYS	\$78,775.40	15,728 *	\$5.01	129,320	8.2	\$0.61
PHYSICIAN RELATED	\$6,924,064.79	43,776 *	\$158.17	433,305	9.9	\$15.98
PHYSICIAN	\$86,043.01	1,028	\$83.70	3,519	3.4	\$24.45
CLINIC FAMILY PLANNING	\$5,452,870.98 \$448.41	36,010 6	\$151.43 \$74.74	389,509	10.8 0.8	\$14.00 \$89.68
X-RAY AND LAB	\$268,941.23	4,145	\$64.88	15,548	3.8	\$17.30
NURSE PRACTITIONER	\$4,276.15	45	\$95.03	115	2.6	\$37.18
PODIATRY	\$83.377.42	3,282	\$25.40	5,004	1.5	\$16.66
CRNA SERVICES	\$0.00	0	\$0.00	0	0.0	\$0.00
RURAL HEALTH CLINICS	\$538,025.27	8,170	\$65.85	11,964	1.5	\$44.97
CASE MANAGEMENT	\$0.00	0	\$0.00	0	0.0	\$0.00
FED QUALIFIED HEALTH CARE	\$445,573.64	2,963	\$150.38	5,372	1.8	\$82.94
PSYCHOLOGIST SERVICES	\$44,508.68	787	\$56.55	2,269	2.9	\$19.62
IN-HOME SERVICES	\$47.256.120.92	24,118 *	\$1,959.37	7,959,283	330.0	\$5.94
HOME HEALTH SERVICES	\$47,256,120.92	24,118 *	\$1,959.37	7,959,283	6.7	\$5.94 \$70.29
ADULT DAY HEALTH CARE	\$453,486.20	150	\$3,023.24	63,857	425.7	\$7.10
AGED AND DISABLED WAIVER	\$9,114,468.89	11,536	\$790.09	1,422,127	123.3	\$6.41
PERSONAL CARE	\$37,543,706.40	22,182	\$1,692.53	6,463,363	291.4	\$5.81
AIDS WAIVER	\$63,290.18	11	\$5,753.65	646	58.7	\$97.97
PHYSICAL DISABLED WAIVER	\$0.00	0	\$0.00	0	0.0	\$0.00
INDEPENDENT LIVING WAIVER	\$39,629.39	22	\$1,801.34	8,699	395.4	\$4.56
FAMILY CARE GIVING WAIVER	\$0.00	0	\$0.00	0	0.0	\$0.00
BRAIN INJURY WAIVER	\$0.00	0	\$0.00	0	0.0	\$0.00
REHAB AND SPECIALTY SERVICES	\$10,566,233.55	81,415 *	\$129.78	781,419	9.6	\$13.52
AUDIOLOGY SERVICES	\$3,200.25	148	\$21.62	246	1.7	\$13.01
OPTOMETRIC SERVICES	\$94,768.83	1,772	\$53.48	3,551	2.0	\$26.69
DURABLE MEDICAL EQUIPMENT	\$1.004.007.62	6,983	\$143.78	464,518	66.5	\$2.16
AMBULANCE SERVICES	\$1,084,114.84	4,749	\$228.28	89,016	18.7	\$12.18
REHABILITATION CENTER	\$9,132.48	56	\$163.08	1,631	29.1	\$5.60
HOSPICE	\$6,950,291.67	1,517	\$4,581.60	52,221	34.4	\$133.09
NON-EMERGENCY TRANS	\$1,415,286.91	80,618	\$17.56	169,897	2.1	\$8.33
NON-PARTICIPATING PROV	\$1,270.88	37	\$34.35	90	2.4	\$14.12
COMPREHENSIVE DAY REHAB	\$0.00	0	\$0.00	0	0.0	\$0.00
DISEASE MANAGEMENT	\$4,160.07	71	\$58.59	249	3.5	\$16.71
BUY-IN PREMIUMS	\$8,856,907.70	47,882 **	\$184.97			
PART-A	\$863,665.30	1,775	\$486.57			
PART-B	\$7,993,242.40	46,107	\$173.36			
MENTAL HEALTH SERVICES	\$19,552,295.50	3,446 *	\$5,673.91	377,960	109.7	\$51.73
PRIVATE HOME ICF/ID	\$82,058.15	3,440	\$11,722.59	377,900	46.6	\$251.71
ID/DD WAIVER	\$15,265,024.68	892	\$17,113.26	254,380	285.2	\$60.01
PSYCH REHAB-PRIVATE	\$515,223.84	257	\$2,004.76	21,532	83.8	\$23.93
CSTAR - PRIVATE	\$65,691.96	142	\$462.62	5,466	38.5	\$12.02
TARGETED CASE MANAGEMENT	\$387,720.68	864	\$448.75	44,796	51.9	\$8.66
COMMUNITY SUPPORT WAIVER	\$497,231.96	67	\$7,421.37	40,904	610.5	\$12.16
CERT COMM BEHAV HLTH CLINC	\$2,739,344.23	2,009	\$1,363.54	10,556	5.3	\$259.51
PRIVATE PSYCH CARE UNDER AGE 22	\$0.00	0	\$0.00	0	0.0	\$0.00
STATE INSTITUTIONS	\$1,944,346.25	263 *	\$7,392.95	9,431	35.9	\$206.17
ICF/INTELLECTUAL DISABILITIES	\$1,878,626.72	72	\$26.092.04	2,124	29.5	\$884.48
MENTAL HOSPITAL	\$2,612.97	1	\$2,612.97	3	3.0	\$870.99
PSYCH CARE UNDER AGE 22	\$0.00	0	\$0.00	0	0.0	\$0.00
PSYCH REHAB-PUBLIC	\$0.00	0	\$0.00	0	0.0	\$0.00
CSTAR - PUBLIC	\$0.00	0	\$0.00	0	0.0	\$0.00
TARGETED CASE MANAGEMENT	\$63,106.56	190	\$332.14	7,304	38.4	\$8.64
FSD CASE MANAGEMENT	\$0.00	0	\$0.00	0	0.0	\$0.00
EPSDT SERVICES	\$167,112.24	762 *	\$219.31	56,315	73.9	\$2.97
EPSDT SCREENINGS	\$0.00	0	\$0.00	0	0.0	\$0.00
EPSDT REFERRAL SERVICES	\$167,112.24	762	\$219.31	56,315	73.9	\$2.97
EPSDT TARGETED CASE MGMT	\$0.00	0	\$0.00	0	0.0	\$0.00
MANAGED CARE PREMIUMS	\$0.00	0 *	\$0.00			
TOTAL	\$179,107,450.49	85,829 *	\$2,086.79			

<sup>\*</sup> Unduplicated total.

<sup>\*\*</sup> Recipients are not added to the total.

### ELIGIBILITY CATEGORY: MO HEALTHNET FOR FAMILIES - ADULTS & CHILDREN NUMBER OF ELIGIBLES ENROLLED ON 11/30/22: 328,814

	EXPENDITURES	RECIPIENTS	COST PER RECIPIENT	UNITS OF SERVICE	UNITS PER RECIPIENT	COST PER SERVICE
NURSING FACILITIES	\$184,962.55	27 *	\$6,850.46	116	4.3	\$1,594.50
HOCDITALS	ÅC 0.55 220 00	46.067.*	4277.50	74.400	4.6	do4 42
HOSPITALS INPATIENT	\$6,065,329.00 \$2,967,404.94	16,067 * 258	\$377.50 \$11,501.57	74,488 2,432	4.6 9.4	\$81.43 \$1,220.15
OUTPATIENT	\$3,097,924.06	15,952	\$194.20	72,056	4.5	\$42.99
	79,097,192 1.00	13,332	<u> </u>	, 2,000	1.0	<u> </u>
DENTAL SERVICES	\$19,756.76	96 *	\$205.80	397	4.1	\$49.77
PHARMACY	\$28,623,035.52	85,912 *	\$333.17	252,104	2.9	\$113.54
PART D - COPAYS	\$993.12	288 *	\$3,45	1,879	6.5	\$0.53
PHYSICIAN RELATED	\$2,026,457.80	12,510 *	\$161.99	55,024	4.4	\$36.83
PHYSICIAN	\$6,447.69	69	\$93.44	35,024	1.6	\$58.09
CLINIC	\$997,911.85	3,788	\$263.44	41,429	10.9	\$24.09
FAMILY PLANNING	\$582,680.86	6,352	\$91.73	6,330	1.0	\$92.05
X-RAY AND LAB	\$46,437.27	605	\$76.76	2,013	3.3	\$23.07
NURSE PRACTITIONER	\$80.00	2	\$40.00	2	1.0	\$40.00
PODIATRY	\$5,520.78	58	\$95.19	80	1.4	\$69.01
CRNA SERVICES	\$0.00	0	\$0.00	0	0.0	\$0.00
RURAL HEALTH CLINICS	\$74,978.00	625	\$119.96	629	1.0	\$119.20
CASE MANAGEMENT	\$270.25	2 206	\$135.13	4 202	1.0	\$135.13
FED QUALIFIED HEALTH CARE PSYCHOLOGIST SERVICES	\$302,300.68 \$9,830.42	2,206 62	\$137.04 \$158.56	4,292 136	2.0	\$70.43 \$72.28
FJIGIOLOGIJI JENVICES	39,630.42	02	3136.30	130	2.2	3/2.28
IN-HOME SERVICES	\$448,912.79	256 *	\$1,753.57	86,388	337.5	\$5.20
HOME HEALTH SERVICES	\$12,817.31	16	\$801.08	538	33.6	\$23.82
ADULT DAY HEALTH CARE	\$3,182.40	2	\$1,591.20	1,020	510.0	\$3.12
AGED AND DISABLED WAIVER	\$173.88	2	\$86.94	28	14.0	\$6.21
PERSONAL CARE	\$428,278.84	239	\$1,791.96	83,839	350.8	\$5.11
AIDS WAIVER	\$0.00	0	\$0.00	0	0.0	\$0.00
PHYSICAL DISABLED WAIVER	\$0.00	0	\$0.00	0	0.0	\$0.00
INDEPENDENT LIVING WAIVER	\$4,460.36	4	\$1,115.09	963	240.8	\$4.63
FAMILY CARE GIVING WAIVER BRAIN INJURY WAIVER	\$0.00 \$0.00	0 0	\$0.00 \$0.00	0	0.0	\$0.00 \$0.00
	4001.100.70	205.150.4	44.00	074.600		40.00
REHAB AND SPECIALTY SERVICES	\$331,120.79	325,153 *	\$1.02	374,680	1.1	\$0.88
AUDIOLOGY SERVICES OPTOMETRIC SERVICES	\$363.50 \$7,505.11	<u>8</u> 85	\$45.44 \$88.30	12 223	1.5 2.6	\$30.29 \$33.66
DURABLE MEDICAL EQUIPMENT	\$147,864.37	201	\$735.64	8,610	42.8	\$17.17
AMBULANCE SERVICES	\$159,625.38	224	\$712.61	5,318	23.7	\$30.02
REHABILITATION CENTER	\$0.00	0	\$0.00	0	0.0	\$0.00
HOSPICE	\$0.00	0	\$0.00	0	0.0	\$0.00
NON-EMERGENCY TRANS	\$15,199.87	325,113	\$0.05	360,497	1.1	\$0.04
NON-PARTICIPATING PROV	\$0.00	0	\$0.00	0	0.0	\$0.00
COMPREHENSIVE DAY REHAB	\$0.00	0	\$0.00	0	0.0	\$0.00
DISEASE MANAGEMENT	\$562.56	8	\$70.32	20	2.5	\$28.13
BUY-IN PREMIUMS	\$14,968.80	91 **	\$164.49			
PART-A	\$0.00	0	\$0.00			
PART-B	\$14,968.80	91	\$164.49			
MENTAL HEALTH SERVICES	\$8,367,683.57	8,205 *	\$1,019.83	192,587	23.5	\$43.45
PRIVATE HOME ICF/ID	\$7,659.40	1	\$7,659.40	30	30.0	\$255.31
ID/DD WAIVER	\$157,889.11	79	\$1,998.60	8,947	113.3	\$17.65
PSYCH REHAB-PRIVATE  CSTAR - PRIVATE	\$122,343.41 \$651.124.32	141 1,141	\$867.68 \$570.66	3,148 52,009	22.3 45.6	\$38.86 \$12.52
TARGETED CASE MANAGEMENT	\$345,367.96	1,321	\$261.44	39,887	30.2	\$8.66
COMMUNITY SUPPORT WAIVER	\$561.786.75	140	\$4,012.76	63,466	453.3	\$8.85
CERT COMM BEHAV HLTH CLINC	\$6,521,512.62	5,741	\$1,135.95	25,100	4.4	\$259.82
PRIVATE PSYCH CARE UNDER AGE 22	\$0.00	0	\$0.00	0	0.0	\$0.00
STATE INSTITUTIONS	\$109,442.88	448 *	\$244.29	12,667	28.3	\$8.64
ICF/INTELLECTUAL DISABILITIES	\$0.00	0	\$0.00	12,667	0.0	\$0.00
MENTAL HOSPITAL	\$0.00	0	\$0.00	0	0.0	\$0.00
PSYCH CARE UNDER AGE 22	\$0.00	0	\$0.00	0	0.0	\$0.00
PSYCH REHAB-PUBLIC	\$0.00	0	\$0.00	0	0.0	\$0.00
CSTAR - PUBLIC	\$0.00	0	\$0.00	0	0.0	\$0.00
TARGETED CASE MANAGEMENT FSD CASE MANAGEMENT	\$109,442.88 \$0.00	448 0	\$244.29 \$0.00	12,667 0	28.3 0.0	\$8.64 \$0.00
	30.00	<u> </u>	30.00	, o	0.0	50.00
EPSDT SCREENINGS	\$2,248,312.71	3,802 *	\$591.35 \$1.747.70	206,891	54.4	\$10.87
EPSDT SCREENINGS EPSDT REFERRAL SERVICES	\$658,918.49	377	\$1,747.79	34,419	91.3	\$19.14
EPSDT REFERRAL SERVICES EPSDT TARGETED CASE MGMT	\$1,589,394.22 \$0.00	3,604	\$441.01 \$0.00	172,472 0	47.9 0.0	\$9.22 \$0.00
MANAGED CARE PREMIUMS	\$88,545,637.32	320,139 *	\$276.58			
TOTAL	\$136,986,613.61	328,602 *	\$416.88			

<sup>\*</sup> Unduplicated total.

<sup>\*\*</sup> Recipients are not added to the total.

### ELIGIBILITY CATEGORY: MO HEALTHNET FOR FAMILIES - ADULTS NUMBER OF ELIGIBLES ENROLLED ON 11/30/22: 111,659

	EXPENDITURES	RECIPIENTS	COST PER RECIPIENT	UNITS OF SERVICE	UNITS PER RECIPIENT	COST PEI SERVIC
NURSING FACILITIES	\$179,511.82	26 *	\$6,904.30	115	4.4	\$1,560.9
HOSPITALS	\$4,264,079.96	9,713 *	\$439.01	55,805	5.8	\$76.4
INPATIENT OUTPATIENT	\$1,932,208.15	184	\$10,501.13	1,821	9.9	\$1,061.0
OUTPATIENT	\$2,331,871.81	9,642	\$241.85	53,984	5.6	\$43.20
DENTAL SERVICES	\$8,795.90	41 *	\$214.53	133	3.2	\$66.1
PHARMACY	\$17.188.431.25	39,873 *	\$431.08	153,614	3.9	\$111.89
				133,017		
PART D - COPAYS	\$937.99	279 *	\$3.36	0	0.0	\$0.00
PHYSICIAN RELATED	\$1,538,011.29	8,145 *	\$188.83	44,069	5.4	\$34.9
PHYSICIAN	\$4,058.51	38	\$106.80	75	2.0	\$54.1
CLINIC	\$784,661.48	2,749	\$285.44	34,658	12.6	\$22.64
FAMILY PLANNING	\$398,017.03	3,845	\$103.52	3,743	1.0	\$106.3
X-RAY AND LAB	\$40,542.35	473	\$85.71	1,700	3.6	\$23.8
NURSE PRACTITIONER	\$0.00	0	\$0.00	0	0.0	\$0.00
PODIATRY	\$5,366.05	54	\$99.37	78	1.4	\$68.80
CRNA SERVICES	\$0.00	0	\$0.00	0	0.0	\$0.00
RURAL HEALTH CLINICS	\$54,892.85	441	\$124.47	465	1.0	\$118.0
CASE MANAGEMENT	\$270.25	2	\$135.13	2	1.0	\$135.1
FED QUALIFIED HEALTH CARE	\$242,537.65	1,571	\$154.38	3,240	2.1	\$74.8
PSYCHOLOGIST SERVICES	\$7,665.12	46	\$166.63	108	2.4	\$70.9
IN-HOME SERVICES	\$442.902.83	249 *	\$1,778.73	85,514	343.4	\$5.1
HOME HEALTH SERVICES	\$11.810.04	12	\$984.17	500	41.7	\$23.6
ADULT DAY HEALTH CARE	\$3.182.40	2	\$1,591.20	1,020	510.0	\$23.0. \$3.1
AGED AND DISABLED WAIVER	\$173.88	2	\$86.94	28	14.0	\$6.2
PERSONAL CARE	\$423,276.15	236	\$1,793.54	83,003	351.7	\$5.1
AIDS WAIVER	\$0.00	0	\$0.00	03,003	0.0	\$0.0
PHYSICAL DISABLED WAIVER	\$0.00	0	\$0.00	0	0.0	\$0.00
INDEPENDENT LIVING WAIVER	\$4,460.36	4	\$1,115.09	963	240.8	\$4.6
FAMILY CARE GIVING WAIVER	\$0.00	0	\$0.00	963	0.0	\$0.0
BRAIN INJURY WAIVER	\$0.00	0	\$0.00	0	0.0	\$0.00
			<u> </u>			<b>.</b>
REHAB AND SPECIALTY SERVICES	\$200,964.96	109,549 *	\$1.83	138,893	1.3	\$1.4
AUDIOLOGY SERVICES	\$20.60	1	\$20.60	1	1.0	\$20.60
OPTOMETRIC SERVICES	\$4,529.65	52	\$87.11	131	2.5	\$34.5
DURABLE MEDICAL EQUIPMENT	\$61,380.02	135	\$454.67	6,502	48.2	\$9.4
AMBULANCE SERVICES	\$126,611.65	193	\$656.02	4,101	21.3	\$30.8
REHABILITATION CENTER	\$0.00	0	\$0.00	0	0.0	\$0.00
HOSPICE	\$0.00	0	\$0.00	0	0.0	\$0.00
NON-EMERGENCY TRANS	\$8,187.00	109,515	\$0.07	128,147	1.2	\$0.0
NON-PARTICIPATING PROV	\$0.00	0	\$0.00	0	0.0	\$0.00
COMPREHENSIVE DAY REHAB	\$0.00	0	\$0.00	0	0.0	\$0.00
DISEASE MANAGEMENT	\$236.04	6	\$39.34	11	1.8	\$21.4
BUY-IN PREMIUMS	\$14,968.80	91 **	\$164.49			
PART-A	\$0.00	0	\$0.00			
PART-B	\$14,968.80	91	\$164.49			
MENTAL HEALTH SERVICES	\$2,694,549.64	3,131 *	\$860.60	61,463	19.6	\$43.84
PRIVATE HOME ICF/ID	\$0.00	0	\$0.00	01,403	0.0	\$0.00
ID/DD WAIVER	\$0.00	0	\$0.00	0	0.0	\$0.00
PSYCH REHAB-PRIVATE	\$93.680.24	86	\$1,089.31	2,319	27.0	\$40.4
CSTAR - PRIVATE	\$607,451.27	1,113	\$545.78	49,021	44.0	\$12.39
TARGETED CASE MANAGEMENT	\$10,549.44	31	\$340.30	1,221	39.4	\$8.6
COMMUNITY SUPPORT WAIVER	\$19,685.65	3	\$6,561.88	1,337	445.7	\$14.7
CERT COMM BEHAV HLTH CLINC	\$1,963,183.04	1,965	\$999.08	7,565	3.9	\$259.5
PRIVATE PSYCH CARE UNDER AGE 22	\$0.00	1,965	\$999.08	7,363	0.0	\$0.00 \$0.00
STATE INSTITUTIONS	\$1,650.24	12 *	\$137.52	191	15.9	\$8.6
ICF/INTELLECTUAL DISABILITIES	\$0.00	0	\$0.00	0	0.0	\$0.0
MENTAL HOSPITAL	\$0.00	0	\$0.00	0	0.0	\$0.0
PSYCH CARE UNDER AGE 22	\$0.00	0	\$0.00	0	0.0	\$0.0
PSYCH REHAB-PUBLIC	\$0.00	0	\$0.00	0	0.0	\$0.0
CSTAR - PUBLIC	\$0.00	0	\$0.00	0	0.0	\$0.0
TARGETED CASE MANAGEMENT FSD CASE MANAGEMENT	\$1,650.24 \$0.00	12 0	\$137.52 \$0.00	191	15.9 0.0	\$8.6 \$0.00
130 CASE MANAGEMENT	50.00	U	50.00	U	0.0	50.0
EPSDT SERVICES	\$23,192.88	82 *	\$282.84	328	4.0	\$70.7
EPSDT SCREENINGS	\$0.00	0	\$0.00	0	0.0	\$0.0
EPSDT REFERRAL SERVICES	\$23,192.88	82	\$282.84	328	4.0	\$70.7
EPSDT TARGETED CASE MGMT	\$0.00	0	\$0.00	0	0.0	\$0.00
MANAGED CARE PREMIUMS	\$40,966,349.21	107,231 *	\$382.04			

<sup>\*</sup> Unduplicated total.

<sup>\*\*</sup> Recipients are not added to the total.

 $<sup>\</sup>ensuremath{^{***}}$  MO HealthNet for Families activity for both parent and child are in the parent total.

### ELIGIBILITY CATEGORY: MO HEALTHNET FOR FAMILIES - CHILDREN NUMBER OF ELIGIBLES ENROLLED ON 11/30/22: 217,155

	EXPENDITURES	RECIPIENTS	COST PER RECIPIENT	UNITS OF SERVICE	UNITS PER RECIPIENT	COST PER SERVICE
NURSING FACILITIES	\$5,450.73	1 *	\$5,450.73	1	1.0	\$5,450.73
HOSPITALS	\$1,801,249.04	6,354 *	\$283.48	18,683	2.9	\$96.41
INPATIENT OUTPATIENT	\$1,035,196.79 \$766,052.25	74 6,310	\$13,989.15 \$121.40	611 18,072	8.3 2.9	\$1,694.27 \$42.39
OUTFAILENT	3700,032.23	0,310	3121.40	18,072	2.9	342.39
DENTAL SERVICES	\$10,960.86	55 *	\$199.29	264	4.8	\$41.52
PHARMACY	\$11,434,604.27	46,039 *	\$248.37	98,490	2.1	\$116.10
PART D - COPAYS	\$55.13	9 *	\$6.13	0	0.0	\$0.00
PHYSICIAN RELATED	\$488,446.51	4,365 *	\$111.90	10,955	2.5	\$44.59
PHYSICIAN	\$2,389.18	31	\$77.07	36	1.2	\$66.37
CLINIC	\$213,250.37	1,039	\$205.25	6,771	6.5	\$31.49
FAMILY PLANNING	\$184,663.83	2,507	\$73.66	2,587	1.0	\$71.38
X-RAY AND LAB	\$5,894.92	132	\$44.66	313	2.4	\$18.83
NURSE PRACTITIONER PODIATRY	\$80.00	2	\$40.00	2	1.0	\$40.00
CRNA SERVICES	\$154.73 \$0.00	0	\$38.68 \$0.00	2 0	0.5 0.0	\$77.37 \$0.00
RURAL HEALTH CLINICS	\$20,085.15	184	\$109.16	164	0.9	\$122.47
CASE MANAGEMENT	\$0.00	0	\$0.00	0	0.0	\$0.00
FED QUALIFIED HEALTH CARE	\$59,763.03	635	\$94.12	1,052	1.7	\$56.81
PSYCHOLOGIST SERVICES	\$2,165.30	16	\$135.33	28	1.8	\$77.33
IN-HOME SERVICES	\$6,009.96	7 *	\$858.57	874	124.9	\$6.88
HOME HEALTH SERVICES	\$1,007.27	4	\$251.82	38	9.5	\$26.51
ADULT DAY HEALTH CARE	\$0.00	0	\$0.00	0	0.0	\$0.00
AGED AND DISABLED WAIVER	\$0.00	0	\$0.00	0	0.0	\$0.00
PERSONAL CARE	\$5,002.69	3	\$1,667.56	836	278.7	\$5.98
AIDS WAIVER	\$0.00	0	\$0.00	0	0.0	\$0.00
PHYSICAL DISABLED WAIVER	\$0.00	0	\$0.00	0	0.0	\$0.00
INDEPENDENT LIVING WAIVER	\$0.00	0	\$0.00	0	0.0	\$0.00
FAMILY CARE GIVING WAIVER	\$0.00	0	\$0.00	0	0.0	\$0.00
BRAIN INJURY WAIVER	\$0.00	0	\$0.00	0	0.0	\$0.00
REHAB AND SPECIALTY SERVICES	\$130,155.83	215,604 *	\$0.60	235,787	1.1	\$0.55
AUDIOLOGY SERVICES	\$342.90	7	\$48.99	11	1.6	\$31.17
OPTOMETRIC SERVICES	\$2,975.46	33	\$90.17	92	2.8	\$32.34
DURABLE MEDICAL EQUIPMENT	\$86,484.35	66	\$1,310.37	2,108	31.9	\$41.03
AMBULANCE SERVICES	\$33,013.73	31	\$1,064.96	1,217	39.3	\$27.13
REHABILITATION CENTER	\$0.00	0	\$0.00	0	0.0	\$0.00
HOSPICE	\$0.00	0	\$0.00	0	0.0	\$0.00
NON-EMERGENCY TRANS	\$7,012.87	215,598	\$0.03	232,350	1.1	\$0.03
NON-PARTICIPATING PROV  COMPREHENSIVE DAY REHAB	\$0.00	0	\$0.00	0	0.0	\$0.00
DISEASE MANAGEMENT	\$0.00 \$326.52	0 2	\$0.00 \$163.26	0	0.0 4.5	\$0.00 \$36.28
JOD OF MIN GENERAL	<u> </u>		9109.20		7.0	230.20
BUY-IN PREMIUMS	\$0.00	0 **	\$0.00			
PART-A PART-B	\$0.00 \$0.00	0 0	\$0.00 \$0.00			
17,4(1)	70.00		30.00			
MENTAL HEALTH SERVICES	\$5,673,133.93	5,074 *	\$1,118.08	131,124	25.8	\$43.27
PRIVATE HOME ICF/ID	\$7,659.40	1	\$7,659.40	30	30.0	\$255.31
ID/DD WAIVER	\$157,889.11	79	\$1,998.60	8,947	113.3	\$17.65
PSYCH REHAB-PRIVATE  CSTAR - PRIVATE	\$28,663.17 \$43,673.05	55 28	\$521.15 \$1,559.75	829 2,988	15.1 106.7	\$34.58 \$14.62
TARGETED CASE MANAGEMENT	\$334,818.52	1,290	\$259.55	38,666	30.0	\$8.66
COMMUNITY SUPPORT WAIVER	\$542,101.10	137	\$3,956.94	62,129	453.5	\$8.73
CERT COMM BEHAV HLTH CLINC	\$4,558,329.58	3,776	\$1,207.18	17,535	4.6	\$259.96
PRIVATE PSYCH CARE UNDER AGE 22	\$0.00	0	\$0.00	0	0.0	\$0.00
CTATE INICTITUTIONS	¢107.702.64	426 *	6247.22	12.476	30.0	ĆO CA
STATE INSTITUTIONS  ICF/INTELLECTUAL DISABILITIES	\$107,792.64 \$0.00	436 * 0	\$247.23 \$0.00	12,476	28.6 0.0	\$8.64 \$0.00
MENTAL HOSPITAL	\$0.00	0	\$0.00	0	0.0	\$0.00 \$0.00
PSYCH CARE UNDER AGE 22	\$0.00	0	\$0.00	0	0.0	\$0.00
PSYCH REHAB-PUBLIC	\$0.00	0	\$0.00	0	0.0	\$0.00
CSTAR - PUBLIC	\$0.00	Ō	\$0.00	0	0.0	\$0.00
TARGETED CASE MANAGEMENT	\$107,792.64	436	\$247.23	12,476	28.6	\$8.64
FSD CASE MANAGEMENT	\$0.00	0	\$0.00	0	0.0	\$0.00
EPSDT SERVICES	\$2,225,119.83	3,720 *	\$598.15	206,563	55.5	\$10.77
EPSDT SCREENINGS	\$658,918.49	377	\$1,747.79	34,419	91.3	\$19.14
EPSDT REFERRAL SERVICES	\$1,566,201.34	3,522	\$444.69	172,144	48.9	\$9.10
EPSDT TARGETED CASE MGMT	\$0.00	0	\$0.00	0	0.0	\$0.00
LF3DT TARGETED CA3E WIGINT						
MANAGED CARE PREMIUMS	\$47,579,288.11	212,908 *	\$223.47			

<sup>\*</sup> Unduplicated total.

<sup>\*\*</sup> Recipients are not added to the total.

 $<sup>\</sup>ensuremath{^{***}}$  MO HealthNet for Families activity for both parent and child are in the parent total.

### ELIGIBILITY CATEGORY: PERMANENTLY & TOTALLY DISABLED NUMBER OF ELIGIBLES ENROLLED ON 11/30/22: 168,754

	EXPENDITURES	RECIPIENTS	COST PER RECIPIENT	UNITS OF SERVICE	UNITS PER RECIPIENT	COST PER SERVICE
NURSING FACILITIES	\$34,352,128.32	6,982 *	\$4,920.10	56,252	8.1	\$610.68
	4		4			4
HOSPITALS INPATIENT	\$81,388,013.21	48,349 *	\$1,683.34	601,670	12.4	\$135.27
OUTPATIENT	\$47,856,468.27 \$33,531,544.94	3,369 47,752	\$14,204.95 \$702.20	35,759 565,911	10.6 11.9	\$1,338.31 \$59.25
COTTATIENT	333,331,344.34	47,732	3/02.20	303,911	11.5	333.23
DENTAL SERVICES	\$546,431.76	2,914 *	\$187.52	7,145	2.5	\$76.48
PHARMACY	\$68,299,206.80	67,932 *	\$1,005.41	687,681	10.1	\$99.32
PART D - COPAYS	\$99,480.90	20,591 *	\$4.83	176,393	8.6	\$0.56
DUVCIOLANI DEL ATED	400 000 747 64	100 000 #	4000 = 4	1 101 501	10.5	400.00
PHYSICIAN RELATED PHYSICIAN	\$32,933,715.61	102,689 *	\$320.71	1,101,531	10.7	\$29.90
CLINIC	\$303,327.73 \$24,448,769.01	2,392 86,263	\$126.81 \$283.42	4,818 958,824	11.1	\$62.96 \$25.50
FAMILY PLANNING	\$189,387.95	1,794	\$105.57	3,105	1.7	\$60.99
X-RAY AND LAB	\$1,459,154.55	14,894	\$97.97	61,640	4.1	\$23.67
NURSE PRACTITIONER	\$11,294.63	119	\$94.91	203	1.7	\$55.64
PODIATRY	\$386,580.55	5,059	\$76.41	7,684	1.5	\$50.31
CRNA SERVICES	\$0.00	0	\$0.00	0	0.0	\$0.00
RURAL HEALTH CLINICS	\$2,055,672.10	18,985	\$108.28	22,891	1.2	\$89.80
CASE MANAGEMENT	\$32.09	1	\$32.09	1	1.0	\$32.09
FED QUALIFIED HEALTH CARE	\$3,769,730.92	15,025	\$250.90	35,565	2.4	\$106.00
PSYCHOLOGIST SERVICES	\$309,766.08	2,596	\$119.32	6,800	2.6	\$45.55
IN-HOME SERVICES	\$61,481,895.08	32,460 *	\$1,894.08	11,118,081	342.5	\$5.53
HOME HEALTH SERVICES	\$464,431.25	681	\$1,894.08	11,118,081	17.4	\$39.13 \$39.13
ADULT DAY HEALTH CARE	\$2,522,143.04	1,190	\$2,119.45	709,010	595.8	\$3.56
AGED AND DISABLED WAIVER	\$546,745.73	819	\$667.58	97,649	119.2	\$5.60
PERSONAL CARE	\$54,394,850.13	30,349	\$1,792.31	9,908,385	326.5	\$5.49
AIDS WAIVER	\$231,715.08	49	\$4,728.88	6,283	128.2	\$36.88
PHYSICAL DISABLED WAIVER	\$2,388,201.25	159	\$15,020.13	186,513	1,173.0	\$12.80
INDEPENDENT LIVING WAIVER	\$920,964.00	612	\$1,504.84	197,622	322.9	\$4.66
FAMILY CARE GIVING WAIVER	\$0.00	0	\$0.00	0	0.0	\$0.00
BRAIN INJURY WAIVER	\$12,844.60	7	\$1,834.94	749	107.0	\$17.15
REHAB AND SPECIALTY SERVICES	\$12,617,049.80	166,486 *	\$75.78	1,379,332	8.3	\$9.15
AUDIOLOGY SERVICES	\$4,952.26	201	\$24.64	376	1.9	\$13.17
OPTOMETRIC SERVICES	\$331,199.38	3,778	\$87.67	9,914	2.6	\$33.41
DURABLE MEDICAL EQUIPMENT	\$4,038,814.19	14,113	\$286.18	855,171	60.6	\$4.72
AMBULANCE SERVICES	\$3.537.042.85	7,980	\$443.24	160,356	20.1	\$22.06
REHABILITATION CENTER	\$6,618.26	46	\$143.88	785	17.1	\$8.43
HOSPICE	\$1,764,055.24	328	\$5,378.22	11,657	35.5	\$151.33
NON-EMERGENCY TRANS	\$2,896,052.72	165,289	\$17.52	339,578	2.1	\$8.53
NON-PARTICIPATING PROV	\$1,914.53	31	\$61.76	115	3.7	\$16.65
COMPREHENSIVE DAY REHAB	\$0.00	0	\$0.00	0	0.0	\$0.00
DISEASE MANAGEMENT	\$36,400.37	497	\$73.24	1,380	2.8	\$26.38
BUY-IN PREMIUMS	\$14,714,436.90	85.574 **	\$171.95			
PART-A	\$12,221.00	24	\$509.21			
PART-B	\$14,702,215.90	85,550	\$171.86			
MENTAL HEALTH SERVICES	\$189,945,194.42	36,064 *	\$5,266.89	5,437,484	150.8	\$34.93
PRIVATE HOME ICF/ID	\$544,464.26	62	\$8,781.68	2,262	36.5	\$240.70
ID/DD WAIVER	\$134,219,749.52	7,729	\$17,365.73	2,669,070	345.3	\$50.29
PSYCH REHAB-PRIVATE	\$3,689,636.69	1,754	\$2,103.56	152,435	86.9	\$24.20
CSTAR - PRIVATE	\$805,664.62	1,252	\$643.50	52,431	41.9	\$15.37
TARGETED CASE MANAGEMENT	\$5,007,657.60	12,212	\$410.06	579,590	47.5	\$8.64
COMMUNITY SUPPORT WAIVER	\$18,683,718.00	3,620	\$5,161.25	1,878,270	518.9	\$9.95
CERT COMM BEHAV HLTH CLINC	\$26,994,303.73	19,650	\$1,373.76	103,426	5.3	\$261.00
PRIVATE PSYCH CARE UNDER AGE 22	\$0.00	0	\$0.00	0	0.0	\$0.00
STATE INSTITUTIONS	\$4,936,519.02	2,959 *	\$1,668.31	114,912	38.8	\$42.96
ICF/INTELLECTUAL DISABILITIES	\$3,983,544.30	155	\$25,700.29	4,614	29.8	\$863.36
MENTAL HOSPITAL	\$0.00	0	\$0.00	7,017	0.0	\$0.00
PSYCH CARE UNDER AGE 22	\$0.00	0	\$0.00	0	0.0	\$0.00
PSYCH REHAB-PUBLIC	\$0.00	0	\$0.00	0	0.0	\$0.00
CSTAR - PUBLIC	\$0.00	0	\$0.00	0	0.0	\$0.00
TARGETED CASE MANAGEMENT FSD CASE MANAGEMENT	\$952,974.72 \$0.00	2,804 0	\$339.86 \$0.00	110,298	39.3	\$8.64 \$0.00
13D CASE IVIAINAGEIVIEIVI	50.00	U	30.00	U	0.0	\$0.00
EPSDT SERVICES	\$4,011,685.81	4,372 *	\$917.59	441,096	100.9	\$9.09
EPSDT SCREENINGS	\$105,747.36	189	\$559.51	5,211	27.6	\$20.29
EPSDT REFERRAL SERVICES EPSDT TARGETED CASE MGMT	\$3,905,938.45	4,320	\$904.15 \$0.00	435,885	100.9	\$8.96
	\$0.00	0	\$0.00	U	0.0	\$0.00
EL 301 MINGELED GAGE MONT						
MANAGED CARE PREMIUMS	\$0.00	0 *	\$0.00			

<sup>\*</sup> Unduplicated total.

<sup>\*\*</sup> Recipients are not added to the total.

ELIGIBILITY CATEGORY: AID TO THE BLIND NUMBER OF ELIGIBLES ENROLLED ON 11/30/22: 1,258

NURSING FACILITIES	\$115,783.53	24 1				
		21 *	\$5,513.50	188	9.0	\$615.87
HOSPITALS	\$259,954.67	312 *	\$833.19	2,767	8.9	\$93.95
INPATIENT	\$130,838.40	10	\$13.083.84	173	17.3	\$756.29
OUTPATIENT	\$129,116.27	309	\$417.85	2,594	8.4	\$49.77
DENTAL CEDWICE		27.*	4116.00	50	4.6	<b>472.26</b>
DENTAL SERVICES	\$4,322.62	37 *	\$116.83	59	1.6	\$73.26
PHARMACY	\$227,174.12	294 *	\$772.70	2,797	9.5	\$81.22
PART D - COPAYS	\$835.38	264 *	\$3.16	2,012	7.6	\$0.42
PHYSICIAN RELATED	\$182,860.29	757 *	\$241.56	14,992	19.8	\$12.20
PHYSICIAN	\$537.85	9	\$59.76	9	1.0	\$59.76
CLINIC FAMILY PLANNING	\$155,159.97	650	\$238.71	14,273	22.0	\$10.87
X-RAY AND LAB	\$481.53 \$4,236.22	9 61	\$53.50 \$69.45	10 290	1.1 4.8	\$48.15 \$14.61
NURSE PRACTITIONER	\$0.00	0	\$0.00	0	0.0	\$0.00
PODIATRY	\$1,357.73	47	\$28.89	65	1.4	\$20.89
CRNA SERVICES	\$0.00	0	\$0.00	0	0.0	\$0.00
RURAL HEALTH CLINICS	\$8,758.20	108	\$81.09	142	1.3	\$61.68
CASE MANAGEMENT	\$0.00	0	\$0.00	0	0.0	\$0.00
FED QUALIFIED HEALTH CARE	\$11,353.78	62	\$183.13	173	2.8	\$65.63
PSYCHOLOGIST SERVICES	\$975.01	14	\$69.64	30	2.1	\$32.50
IN-HOME SERVICES	\$1,248,149.19	604 *	\$2,066.47	223,941	370.8	\$5.57
HOME HEALTH SERVICES	\$3,109.81	4	\$777.45	28	7.0	\$111.06
ADULT DAY HEALTH CARE	\$32,176.72	15	\$2,145.11	9,338	622.5	\$3.45
AGED AND DISABLED WAIVER	\$62,339.34	64	\$974.05	10,940	170.9	\$5.70
PERSONAL CARE	\$1,075,183.74	577	\$1,863.40	196,537	340.6	\$5.47
AIDS WAIVER	\$0.00	0	\$0.00	0	0.0	\$0.00
PHYSICAL DISABLED WAIVER	\$64,391.99	3	\$21,464.00	4,924	1,641.3	\$13.08
INDEPENDENT LIVING WAIVER	\$10,947.59	10	\$1,094.76	2,174	217.4	\$5.04
FAMILY CARE GIVING WAIVER BRAIN INJURY WAIVER	\$0.00 \$0.00	0 0	\$0.00 \$0.00	0	0.0	\$0.00 \$0.00
	400 === 00		4.0.00	15.101		40.00
REHAB AND SPECIALTY SERVICES AUDIOLOGY SERVICES	\$62,557.36 \$2.141.35	1,454 *   8	\$43.02 \$267.67	16,104 17	11.1	\$3.88 \$125.96
OPTOMETRIC SERVICES	\$3,079.99	29	\$106.21	49	1.7	\$62.86
DURABLE MEDICAL EQUIPMENT	\$20.216.78	148	\$136.60	12.115	81.9	\$1.67
AMBULANCE SERVICES	\$12,317.79	67	\$183.85	917	13.7	\$13.43
REHABILITATION CENTER	\$222.94	2	\$111.47	41	20.5	\$5.44
HOSPICE	\$0.00	0	\$0.00	0	0.0	\$0.00
NON-EMERGENCY TRANS	\$24,488.50	1,447	\$16.92	2,962	2.1	\$8.27
NON-PARTICIPATING PROV	\$0.00	0	\$0.00	0	0.0	\$0.00
COMPREHENSIVE DAY REHAB DISEASE MANAGEMENT	\$0.00 \$90.01	0 3	\$0.00 \$30.00	0	0.0	\$0.00 \$30.00
					1.0	230.00
BUY-IN PREMIUMS PART-A	\$154,405.30 \$2,270.00	872 ** 5	\$177.07 \$454.00			
PART-B	\$152,135.30	867	\$175.47			
MENTAL HEALTH SERVICES	\$875,676.32	181 *	\$4,837.99	40,947	226.2	\$21.39
PRIVATE HOME ICF/ID	\$19,423.40	2	\$9,711.70	62	31.0	\$313.28
ID/DD WAIVER	\$544,886.57	36	\$15,135.74	15,917	442.1	\$34.23
PSYCH REHAB-PRIVATE	\$23,175.37	11	\$2,106.85	1,206	109.6	\$19.22
CSTAR - PRIVATE	\$4,156.04	8	\$519.51	232	29.0	\$17.91
TARGETED CASE MANAGEMENT	\$36,028.80	83	\$434.08	4,170	50.2	\$8.64
COMMUNITY SUPPORT WAIVER	\$163,138.02	37	\$4,409.14	19,041	514.6	\$8.57
CERT COMM BEHAV HLTH CLINC PRIVATE PSYCH CARE UNDER AGE 22	\$84,868.12 \$0.00	71 0	\$1,195.33 \$0.00	319	4.5	\$266.04 \$0.00
STATE INSTITUTIONS						
STATE INSTITUTIONS  ICF/INTELLECTUAL DISABILITIES	\$4,829.76 \$0.00	21 *	\$229.99 \$0.00	559	26.6	\$8.64 \$0.00
MENTAL HOSPITAL	\$0.00	0	\$0.00	0	0.0	\$0.00
PSYCH CARE UNDER AGE 22	\$0.00	0	\$0.00	0	0.0	\$0.00
PSYCH REHAB-PUBLIC	\$0.00	0	\$0.00	0	0.0	\$0.00
CSTAR - PUBLIC	\$0.00	o l	\$0.00	0	0.0	\$0.00
TARGETED CASE MANAGEMENT	\$4,829.76	21	\$229.99	559	26.6	\$8.64
FSD CASE MANAGEMENT	\$0.00	0	\$0.00	0	0.0	\$0.00
EPSDT SERVICES	\$14,920.54	17 *	\$877.68	3,721	218.9	\$4.01
EPSDT SCREENINGS	\$0.00	0	\$0.00	0	0.0	\$0.00
EPSDT REFERRAL SERVICES EPSDT TARGETED CASE MGMT	\$14,920.54 \$0.00	17 0	\$877.68 \$0.00	3,721	218.9	\$4.01 \$0.00
					<u> </u>	<b>90.00</b>
MANAGED CARE PREMIUMS	\$0.00	0 *	\$0.00			
TOTAL	\$3,151,469.08	1,486 *	\$2,120.77			

<sup>\*</sup> Unduplicated total.

<sup>\*\*</sup> Recipients are not added to the total.

### ELIGIBILITY CATEGORY: SPECIFIED LOW-INCOME MEDICARE BENEFICIARY NUMBER OF ELIGIBLES ENROLLED ON 11/30/22: 0

	EXPENDITURES	RECIPIENTS	COST PER RECIPIENT	UNITS OF SERVICE	3	COST PER SERVICE
NURSING FACILITIES	EXPENDITORES	RECIFICIO	RECIFIENT	JERVICE	RECIFIENT	JERVICE
HOSPITALS						
INPATIENT		***************************************				
OUTPATIENT						
DENTAL SERVICES						
PHARMACY						
PART D - COPAYS						
PHYSICIAN RELATED						
PHYSICIAN						
CLINIC FAMILY PLANNING						
X-RAY AND LAB						
NURSE PRACTITIONER PODIATRY						
CRNA SERVICES						
RURAL HEALTH CLINICS						
CASE MANAGEMENT						
FED QUALIFIED HEALTH CARE PSYCHOLOGIST SERVICES						
I SIGNOLOGISI SERVICES						
IN-HOME SERVICES						
HOME HEALTH SERVICES						
ADULT DAY HEALTH CARE						
AGED AND DISABLED WAIVER						
PERSONAL CARE						
AIDS WAIVER PHYSICAL DISABLED WAIVER						
INDEPENDENT LIVING WAIVER						
FAMILY CARE GIVING WAIVER						
BRAIN INJURY WAIVER						
REHAB AND SPECIALTY SERVICES						
AUDIOLOGY SERVICES						
OPTOMETRIC SERVICES						
DURABLE MEDICAL EQUIPMENT AMBULANCE SERVICES						
REHABILITATION CENTER						
HOSPICE						
NON-EMERGENCY TRANS						
NON-PARTICIPATING PROV						
COMPREHENSIVE DAY REHAB DISEASE MANAGEMENT						
BUY-IN PREMIUMS	\$1,935,805.00	10,997 **	\$176.03			
PART-A	\$11,800.00		\$536.36			
PART-B	\$1,924,005.00	10,975	\$175.31			
MENTAL HEALTH SERVICES						
PRIVATE HOME ICF/ID						
ID/DD WAIVER						
PSYCH REHAB-PRIVATE						
CSTAR - PRIVATE						
TARGETED CASE MANAGEMENT COMMUNITY SUPPORT WAIVER						
CERT COMM BEHAV HLTH CLINC						
PRIVATE PSYCH CARE UNDER AGE 22						
STATE INSTITUTIONS						
ICF/INTELLECTUAL DISABILITIES						
MENTAL HOSPITAL						
PSYCH CARE UNDER AGE 22 PSYCH REHAB-PUBLIC						
CSTAR - PUBLIC						
TARGETED CASE MANAGEMENT						
FSD CASE MANAGEMENT						
EPSDT SERVICES						
EPSDT SCREENINGS						
EPSDT REFERRAL SERVICES						
EPSDT TARGETED CASE MGMT						
MANACED CARE PRESSURE						
MANAGED CARE PREMIUMS						
TOTAL	\$1,935,805.00					
	31,333,003.00	L	L		1	

Note: SLMB Recipients do not receive MO HealthNet benefits. They only receive payment for Part A and B Medicare premiums.

### ELIGIBILITY CATEGORY: MO HEALTHNET FOR PREGNANT WOMEN (MHF INCOME LIMIT) NUMBER OF ELIGIBLES ENROLLED ON 11/30/22: 11,117

	EXPENDITURES	RECIPIENTS	COST PER RECIPIENT	UNITS OF SERVICE	UNITS PER RECIPIENT	COST PER SERVICE
NURSING FACILITIES	\$17,261.43	3 *	\$5,753.81	7	2.3	\$2,465.92
HOSPITALS	6002.457.02	4 602 *	d=====================================	0.000		<u> </u>
INPATIENT	\$892,157.83 \$610,366.30	1,603 * 73	\$556.56 \$8,361.18	8,038 435	5.0 6.0	\$110.99 \$1,403.14
OUTPATIENT	\$281.791.53	1,568	\$179.71	7,603	4.9	\$37.06
				,,,,,,,,,,,,,,,,,,,,,,,,,,,,,,,,,,,,,,,		
DENTAL SERVICES	\$1,637.94	11 *	\$148.90	32	2.9	\$51.19
PHARMACY	\$782,710.96	4.019 *	\$194.75	10,006	2.5	\$78.22
PART D - COPAYS	\$33.60	17 *	\$1.98	54	3.2	\$0.62
PHYSICIAN RELATED PHYSICIAN	\$427,782.31	1,765 *   33	\$242.37 \$213.39	19,468	11.0	\$21.97 \$320.09
CLINIC	\$7,041.96 \$185,436.44	723	\$256.48	22 17.180	23.8	\$10.79
FAMILY PLANNING	\$125,529.10	667	\$188.20	764	1.1	\$164.31
X-RAY AND LAB	\$20,314.39	163	\$124.63	625	3.8	\$32.50
NURSE PRACTITIONER	\$0.00	0	\$0.00	0	0.0	\$0.00
PODIATRY	\$402.32	7	\$57.47	5	0.7	\$80.46
CRNA SERVICES	\$0.00	0	\$0.00	0	0.0	\$0.00
RURAL HEALTH CLINICS	\$17,899.84	109	\$164.22	147	1.3	\$121.77
CASE MANAGEMENT	\$161.03	8	\$20.13 \$174.46	8 699	1.0	\$20.13 \$99.84
FED QUALIFIED HEALTH CARE PSYCHOLOGIST SERVICES	\$69,785.08 \$1,212.15	400 6	\$174.46	18	3.0	\$99.84 \$67.34
IN-HOME SERVICES	\$37,453.87	22 *	\$1,702.45	7,308	332.2	\$5.13
HOME HEALTH SERVICES	\$0.00	0	\$0.00	0	0.0	\$0.00
ADULT DAY HEALTH CARE	\$0.00	0	\$0.00	0	0.0	\$0.00
AGED AND DISABLED WAIVER PERSONAL CARE	\$0.00	0 22	\$0.00	7,160	0.0	\$0.00
AIDS WAIVER	\$36,670.14 \$0.00	0	\$1,666.82 \$0.00	7,160	325.5 0.0	\$5.12 \$0.00
PHYSICAL DISABLED WAIVER	\$0.00	0	\$0.00	0	0.0	\$0.00
INDEPENDENT LIVING WAIVER	\$783.73	1	\$783.73	148	148.0	\$5.30
FAMILY CARE GIVING WAIVER	\$0.00	0	\$0.00	0	0.0	\$0.00
BRAIN INJURY WAIVER	\$0.00	0	\$0.00	0	0.0	\$0.00
REHAB AND SPECIALTY SERVICES	\$25,385.11	11,750 *	\$2.16	19,347	1.6	\$1.31
AUDIOLOGY SERVICES	\$32.19	1	\$32.19	1	1.0	\$32.19
OPTOMETRIC SERVICES	\$974.53	10	\$97.45	29	2.9	\$33.60
DURABLE MEDICAL EQUIPMENT	\$889.85	10	\$88.99	125	12.5	\$7.12
AMBULANCE SERVICES	\$22,341.79	40	\$558.54	719	18.0	\$31.07
REHABILITATION CENTER	\$0.00	0	\$0.00	0	0.0	\$0.00
HOSPICE	\$0.00	0	\$0.00	0	0.0	\$0.00
NON-EMERGENCY TRANS	\$1,054.93	11,741	\$0.09	18,471	1.6	\$0.06
NON-PARTICIPATING PROV COMPREHENSIVE DAY REHAB	\$0.00 \$0.00	0 0	\$0.00 \$0.00	0	0.0	\$0.00 \$0.00
DISEASE MANAGEMENT	\$91.82	2	\$45.91	2	1.0	\$45.91
					2.0	<u> </u>
BUY-IN PREMIUMS	\$0.00	0 **	\$0.00			
PART-A PART-B	\$0.00 \$0.00	0 0	\$0.00 \$0.00			
MENTAL HEALTH SERVICES PRIVATE HOME ICF/ID	\$289,610.63	367 *	\$789.13	6,958	19.0	\$41.62
ID/DD WAIVER	\$0.00 \$18,751.32	0 2	\$0.00 \$9,375.66	553	0.0 276.5	\$0.00 \$33.91
PSYCH REHAB-PRIVATE	\$10,908.30	7	\$1,558.33	344	49.1	\$31.71
CSTAR - PRIVATE	\$62,172.10	158	\$393.49	4,541	28.7	\$13.69
TARGETED CASE MANAGEMENT	\$6,350.40	13	\$488.49	735	56.5	\$8.64
COMMUNITY SUPPORT WAIVER	\$947.18	1	\$947.18	37	37.0	\$25.60
CERT COMM BEHAV HLTH CLINC	\$190,481.33	196	\$971.84	748	3.8	\$254.65
PRIVATE PSYCH CARE UNDER AGE 22	\$0.00	0	\$0.00	0	0.0	\$0.00
STATE INSTITUTIONS	\$17.28	1 *	\$17.28	2	2.0	\$8.64
ICF/INTELLECTUAL DISABILITIES	\$0.00	0	\$0.00	0	0.0	\$0.00
MENTAL HOSPITAL	\$0.00	0	\$0.00	0	0.0	\$0.00
PSYCH CARE UNDER AGE 22	\$0.00	0	\$0.00	0	0.0	\$0.00
PSYCH REHAB-PUBLIC	\$0.00	0	\$0.00	0	0.0	\$0.00
CSTAR - PUBLIC	\$0.00	0	\$0.00	0	0.0	\$0.00
TARGETED CASE MANAGEMENT FSD CASE MANAGEMENT	\$17.28 \$0.00	1 0	\$17.28 \$0.00	2 0	2.0 0.0	\$8.64 \$0.00
EDED'T SEDVICES		55. *				
EPSDT SERVICES  EPSDT SCREENINGS	\$15,722.18 \$0.00	89 *	\$176.65 \$0.00	106	1.2	\$148.32 \$0.00
EPSDT REFERRAL SERVICES	\$15,722.18	89	\$176.65	106	1.2	\$148.32
EPSDT TARGETED CASE MGMT	\$0.00	0	\$0.00	0	0.0	\$0.00
MANAGED CARE PREMIUMS	\$5,493,446.50	10,982 *	\$500.22			
TOTAL	\$7,983,219.64	12,616 *	\$632.79			

<sup>\*</sup> Unduplicated total.

<sup>\*\*</sup> Recipients are not added to the total.

#### ELIGIBILITY CATEGORY: BLIND PENSION NUMBER OF ELIGIBLES ENROLLED ON 11/30/22: 2,483

	EXPENDITURES	RECIPIENTS	COST PER RECIPIENT	UNITS OF SERVICE	UNITS PER RECIPIENT	COST PER SERVICE
NURSING FACILITIES	\$141,497.60	27 *	\$5,240.65	461	17.1	\$306.94
UOSDITALIS	40.1.0.5.00		Å= 0 =		10.0	<b></b>
HOSPITALS INPATIENT	\$241,315.26 \$79,790.97	446 * 7	\$541.07 \$11,398.71	4,840 76	10.9 10.9	\$49.86 \$1,049.88
OUTPATIENT	\$161,524.29	442	\$365.44	4,764	10.8	\$33.91
JOHNSON	J101,327.23		3303.44	7,707	10.0	
DENTAL SERVICES	\$7,177.11	41 *	\$175.05	84	2.1	\$85.44
PHARMACY	\$130,070.02	961 *	\$135.35	10,733	11.2	\$12.12
PART D - COPAYS	\$0.00	0 *	\$0.00	0	0.0	\$0.00
PART D - COPATS	30.00		30.00	U	0.0	30.00
PHYSICIAN RELATED	\$180,965.67	1,048 *	\$172.68	9,452	9.0	\$19.15
PHYSICIAN	\$1,429.10	26	\$54.97	52	2.0	\$27.48
CLINIC	\$136,473.59	919	\$148.50	8,317	9.1	\$16.41
FAMILY PLANNING	\$38.71	1 70	\$38.71	200	1.0	\$38.71
X-RAY AND LAB	\$4,821.62	78	\$61.82	290	3.7	\$16.63
NURSE PRACTITIONER PODIATRY	\$18.55 \$8,250.16	1 75	\$18.55 \$110.00	422	1.0	\$18.55 \$19.55
CRNA SERVICES	\$0.00	0	\$0.00	0	5.6 0.0	\$0.00
RURAL HEALTH CLINICS	\$8,135.40	129	\$63.07	178	1.4	\$45.70
CASE MANAGEMENT	\$0.00	0	\$0.00	0	0.0	\$0.00
FED QUALIFIED HEALTH CARE	\$20,530.15	61	\$336.56	132	2.2	\$155.53
PSYCHOLOGIST SERVICES	\$1,268.39	18	\$70.47	59	3.3	\$21.50
IN-HOME SERVICES	\$1,480,405.88	829 *	\$1,785.77	265,524	320.3	\$5.58
HOME HEALTH SERVICES	\$0.00	0	\$0.00	203,324	0.0	\$0.00
ADULT DAY HEALTH CARE	\$0.00	0	\$0.00	0	0.0	\$0.00
AGED AND DISABLED WAIVER	\$785.89	1	\$785.89	103	103.0	\$7.63
PERSONAL CARE	\$1,479,619.99	813	\$1,819.95	265,421	326.5	\$5.57
AIDS WAIVER	\$0.00	0	\$0.00	0	0.0	\$0.00
PHYSICAL DISABLED WAIVER	\$0.00	0	\$0.00	0	0.0	\$0.00
INDEPENDENT LIVING WAIVER	\$0.00	0	\$0.00	0	0.0	\$0.00
FAMILY CARE GIVING WAIVER BRAIN INJURY WAIVER	\$0.00 \$0.00	0 0	\$0.00 \$0.00	0	0.0	\$0.00 \$0.00
DRAIN IN ORT WAIVER	50.00		30.00		0.0	50.00
REHAB AND SPECIALTY SERVICES	\$59,162.98	358 *	\$165.26	20,561	57.4	\$2.88
AUDIOLOGY SERVICES	\$124.22	8	\$15.53	10	1.3	\$12.42
OPTOMETRIC SERVICES	\$1,022.98	35	\$29.23	57	1.6	\$17.95
DURABLE MEDICAL EQUIPMENT	\$25,768.81 \$21,346.27	248 90	\$103.91 \$237.18	18,479 1,887	74.5 21.0	\$1.39 \$11.31
AMBULANCE SERVICES REHABILITATION CENTER	\$95.91	90	\$95.91	1,007	15.0	\$6.39
HOSPICE	\$10,621.70	5	\$2,124.34	96	19.2	\$110.64
NON-EMERGENCY TRANS	\$0.00	0	\$0.00	0	0.0	\$0.00
NON-PARTICIPATING PROV	\$0.00	0	\$0.00	0	0.0	\$0.00
COMPREHENSIVE DAY REHAB	\$0.00	0	\$0.00	0	0.0	\$0.00
DISEASE MANAGEMENT	\$183.09	4	\$45.77	17	4.3	\$10.77
BUY-IN PREMIUMS	\$0.00	0 **	\$0.00			
PART-A	\$0.00	0	\$0.00			
PART-B	\$0.00	0	\$0.00			
MENTAL HEALTH SERVICES	\$48,472.04	48 *	\$1,009.83	-426	0.0	\$0.00
PRIVATE HOME ICF/ID	\$0.00	0	\$0.00	0	0.0	\$0.00
ID/DD WAIVER	-\$4,184.39	0	\$0.00	-791	0.0	-\$5.29
PSYCH REHAB-PRIVATE	\$0.00	0	\$0.00	0	0.0	\$0.00
CSTAR - PRIVATE	\$0.00	0	\$0.00	0	0.0	\$0.00
TARGETED CASE MANAGEMENT	\$1,321.92	4	\$330.48	153	38.3	\$8.64
COMMUNITY SUPPORT WAIVER	\$0.00	0	\$0.00	0	0.0	\$0.00
CERT COMM BEHAV HLTH CLINC	\$51,334.51	44	\$1,166.69	212	4.8	\$242.14
PRIVATE PSYCH CARE UNDER AGE 22	\$0.00	0	\$0.00	0	0.0	\$0.00
STATE INSTITUTIONS	\$941.76	5 *	\$188.35	109	21.8	\$8.64
ICF/INTELLECTUAL DISABILITIES	\$0.00	0	\$0.00	0	0.0	\$0.00
MENTAL HOSPITAL	\$0.00	0	\$0.00	0	0.0	\$0.00
PSYCH CARE UNDER AGE 22	\$0.00	0	\$0.00	0	0.0	\$0.00
PSYCH REHAB-PUBLIC	\$0.00	0	\$0.00	0	0.0	\$0.00
CSTAR - PUBLIC	\$0.00	0   5	\$0.00	0	0.0	\$0.00
TARGETED CASE MANAGEMENT FSD CASE MANAGEMENT	\$941.76 \$0.00	0	\$188.35 \$0.00	109 0	21.8 0.0	\$8.64 \$0.00
EDED'T CEDWICES				1000		
EPSDT SCREENINGS	\$2,994.85 \$0.00	17 *   0	\$176.17 \$0.00	1,894	111.4	\$1.58 \$0.00
EPSDT SCREENINGS EPSDT REFERRAL SERVICES	\$2,994.85	17	\$176.17	1,894	111.4	\$1.58
EPSDT TARGETED CASE MGMT	\$0.00	0	\$0.00	0	0.0	\$0.00
MANAGED CADE DEFAMILINAS	40.00	<b>~</b>	<b>60.00</b>			
MANAGED CARE PREMIUMS	\$0.00	0 *	\$0.00			

<sup>\*</sup> Unduplicated total.

<sup>\*\*</sup> Recipients are not added to the total.

#### **ELIGIBILITY CATEGORY: FOSTER CARE**

NUMBER OF ELIGIBLES ENROLLED ON 11/30/22: 23,781

	EXPENDITURES	RECIPIENTS	COST PER RECIPIENT	UNITS OF SERVICE	UNITS PER RECIPIENT	COST PER SERVICE
NURSING FACILITIES	\$0.00	0 *	\$0.00	0	0.0	\$0.00
HOSPITALS	\$597,306.50	954 *	\$626.11	3,832	4.0	\$155.87
INPATIENT	\$356,404.60	31	\$11,496.92	179	5.8	\$1,991.09
OUTPATIENT	\$240,901.90	942	\$255.73	3,653	3.9	\$65.95
DENTAL SERVICES	\$12,943.32	59 *	\$219.38	227	3.9	\$57.02
PHARMACY	\$3,115,286.18	10,165 *	\$306.47	27,201	2.7	\$114.53
PART D - COPAYS	\$6.98	3 *	\$2.33	10	3.3	\$0.70
DUVOIOLAN DELATED	4000 500 00	1.100 #	A			400
PHYSICIAN RELATED PHYSICIAN	\$200,568.80	1,169 *	\$171.57	5,457	4.7	\$36.75
CLINIC	\$764.67 \$74,580.01	10 399	\$76.47 \$186.92	3,899	1.4 9.8	\$54.62 \$19.13
FAMILY PLANNING	\$39,588.06	493	\$80.30	501	1.0	\$79.02
X-RAY AND LAB	\$6,235.04	70	\$89.07	237	3.4	\$26.31
NURSE PRACTITIONER	\$0.00	0	\$0.00	0	0.0	\$0.00
PODIATRY	\$535.92	5	\$107.18	5	1.0	\$107.18
CRNA SERVICES	\$0.00	0	\$0.00	0	0.0	\$0.00
RURAL HEALTH CLINICS	\$24,311.46	167	\$145.58	180	1.1	\$135.06
CASE MANAGEMENT	\$0.00	0	\$0.00	0	0.0	\$0.00
FED QUALIFIED HEALTH CARE	\$43,800.11	123	\$356.10	452	3.7	\$96.90
PSYCHOLOGIST SERVICES	\$10,753.53	56	\$192.03	169	3.0	\$63.63
IN-HOME SERVICES	-\$16,358.27	1 *	-\$16,358.27	-1,999	0.0	-\$8.18
HOME HEALTH SERVICES	\$0.00	0	\$0.00	0	0.0	\$0.00
ADULT DAY HEALTH CARE	\$0.00	0	\$0.00	0	0.0	\$0.00
AGED AND DISABLED WAIVER	\$0.00	0	\$0.00	0	0.0	\$0.00
PERSONAL CARE	\$0.00	0	\$0.00	0	0.0	\$0.00
AIDS WAIVER	\$0.00	0	\$0.00	0	0.0	\$0.00
PHYSICAL DISABLED WAIVER	-\$16,358.27	1	-\$16,358.27	-1,999	0.0	-\$8.18
INDEPENDENT LIVING WAIVER	\$0.00	0	\$0.00	0	0.0	\$0.00
FAMILY CARE GIVING WAIVER	\$0.00	0	\$0.00	0	0.0	\$0.00
BRAIN INJURY WAIVER	\$0.00	0	\$0.00	0	0.0	\$0.00
REHAB AND SPECIALTY SERVICES	\$62,042.78	27,126 *	\$2.29	31,480	1.2	\$1.97
AUDIOLOGY SERVICES	\$145.85	3	\$48.62	6	2.0	\$24.31
OPTOMETRIC SERVICES	\$6,679.15	68	\$98.22	223	3.3	\$29.95
DURABLE MEDICAL EQUIPMENT	\$30,280.60	41	\$738.55	1,299	31.7	\$23.31
AMBULANCE SERVICES	\$18,133.10	8	\$2,266.64	668	83.5	\$27.15
REHABILITATION CENTER	\$165.67	1	\$165.67	6	6.0	\$27.61
HOSPICE	\$4,652.79	1	\$4,652.79	31	31.0	\$150.09
NON-EMERGENCY TRANS	\$1,723.97	27,125	\$0.06	29,238	1.1	\$0.06
NON-PARTICIPATING PROV	\$0.00	0	\$0.00	0	0.0	\$0.00
COMPREHENSIVE DAY REHAB DISEASE MANAGEMENT	\$0.00 \$261.65	0 8	\$0.00 \$32.71	9	0.0	\$0.00 \$29.07
DISEASE WANAGEWEIN	3201.03		332.71		1.1	323.07
BUY-IN PREMIUMS	\$0.00	0 **	\$0.00			
PART-A	\$0.00	0	\$0.00			
PART-B	\$0.00	0	\$0.00			
MENTAL HEALTH SERVICES	\$2,584,636.42	1,930 *	\$1,339.19	62,433	32.4	\$41.40
PRIVATE HOME ICF/ID	\$0.00	0	\$0.00	0	0.0	\$0.00
ID/DD WAIVER	\$401,170.28	70	\$5,731.00	7,712	110.2	\$52.02
PSYCH REHAB-PRIVATE	\$11,179.28	23	\$486.06	349	15.2	\$32.03
CSTAR - PRIVATE	\$21,605.55	16	\$1,350.35	1,442	90.1	\$14.98
TARGETED CASE MANAGEMENT COMMUNITY SUPPORT WAIVER	\$151,284.20	493	\$306.86	17,506	35.5	\$8.64
CERT COMM BEHAV HITH CLINC	\$239,084.11	86 1,422	\$2,780.05	28,679 6,702	333.5 4.7	\$8.34 \$259.98
PRIVATE PSYCH CARE UNDER AGE 22	\$1,742,372.54 \$17,940.46	1,422	\$1,225.30 \$17,940.46	43	43.0	\$417.22
	32/13/00:10		91/,919.19		13.0	
STATE INSTITUTIONS	\$1,446,625.14	412 *	\$3,511.23	12,532	30.4	\$115.43
ICF/INTELLECTUAL DISABILITIES	\$0.00	0	\$0.00	0	0.0	\$0.00
MENTAL HOSPITAL	\$0.00	0	\$0.00	0	0.0	\$0.00
PSYCH CARE UNDER AGE 22	\$51,006.30	1	\$51,006.30	30	30.0	\$1,700.21
PSYCH REHAB-PUBLIC CSTAR - PUBLIC	\$0.00 \$0.00	0   0	\$0.00 \$0.00	0	0.0	\$0.00 \$0.00
TARGETED CASE MANAGEMENT	\$35,190.72	158	\$222.73	4,073	25.8	\$8.64
FSD CASE MANAGEMENT	\$1,360,428.12	258	\$5,272.98	8,429	32.7	\$161.40
EPSDT SERVICES	¢4.054.303.50	4 270 *	6924.20	100.050	92.6	\$9.86
EPSDT SCREENINGS	\$1,054,393.58 \$118,744.03	1,279 *   172	\$824.39 \$690.37	106,956 6,759	83.6 39.3	\$9.86 \$17.57
EPSDT REFERRAL SERVICES	\$935,649.55	1,187	\$788.25	100,197	84.4	\$9.34
EPSDT TARGETED CASE MGMT	\$0.00	0	\$0.00	0	0.0	\$0.00
MANAGED CARE PREMIUMS	\$14,607,980.75	25,463 *	\$573.69			
TOTAL	\$23,665,432.18	27,372 *	\$864.59			

<sup>\*</sup> Unduplicated total.

\*\* Recipients are not added to the total.

### ELIGIBILITY CATEGORY: CHILD WELFARE SERVICES NUMBER OF ELIGIBLES ENROLLED ON 11/30/22: 244

	EXPENDITURES	RECIPIENTS	COST PER RECIPIENT	UNITS OF SERVICE	UNITS PER RECIPIENT	COST PER SERVICE
NURSING FACILITIES	\$0.00	0 *	\$0.00	0	0.0	\$0.00
HOCDITALS	664.257.00	20.*	62.044.00	100		4220.24
HOSPITALS INPATIENT	\$61,257.08 \$58,521.27	30 * 4	\$2,041.90 \$14,630.32	186 51	6.2 12.8	\$329.34 \$1,147.48
OUTPATIENT	\$2,735.81	26	\$105.22	135	5.2	\$20.27
	<u> </u>		<u> </u>		J.2	<u> </u>
DENTAL SERVICES	\$50.78	1 *	\$50.78	2	2.0	\$25.39
PHARMACY	\$17.730.96	118 *	\$150.26	326	2.8	\$54.39
PART D - COPAYS	\$0.00	0 *	\$0.00	0	0.0	\$0.00
FARI D - COFATS	50.00	0 -	30.00	U	0.0	30.00
PHYSICIAN RELATED	\$2,156.61	21 *	\$102.70	24	1.1	\$89.86
PHYSICIAN	\$0.00	0	\$0.00	0	0.0	\$0.00
CLINIC FAMILY PLANNING	\$1,015.34 \$113.66	11 6	\$92.30 \$18.94	10	0.9 0.8	\$101.53 \$22.73
X-RAY AND LAB	\$154.78	3	\$51.59	5	1.7	\$30.96
NURSE PRACTITIONER	\$0.00	0	\$0.00	0	0.0	\$0.00
PODIATRY	\$0.00	0	\$0.00	0	0.0	\$0.00
CRNA SERVICES	\$0.00	0	\$0.00	0	0.0	\$0.00
RURAL HEALTH CLINICS	\$211.41	1	\$211.41	1	1.0	\$211.41
CASE MANAGEMENT	\$0.00	0	\$0.00	0	0.0	\$0.00
FED QUALIFIED HEALTH CARE	\$661.42	2	\$330.71	3	1.5	\$220.47
PSYCHOLOGIST SERVICES	\$0.00	0	\$0.00	0	0.0	\$0.00
IN-HOME SERVICES	\$0.00	0 *	\$0.00	0	0.0	\$0.00
HOME HEALTH SERVICES	\$0.00	0	\$0.00	0	0.0	\$0.00
ADULT DAY HEALTH CARE	\$0.00	0	\$0.00	0	0.0	\$0.00
AGED AND DISABLED WAIVER	\$0.00	0	\$0.00	0	0.0	\$0.00
PERSONAL CARE	\$0.00	0	\$0.00	0	0.0	\$0.00
AIDS WAIVER	\$0.00	0	\$0.00	0	0.0	\$0.00
PHYSICAL DISABLED WAIVER	\$0.00	0	\$0.00	0	0.0	\$0.00
INDEPENDENT LIVING WAIVER	\$0.00	0	\$0.00	0	0.0	\$0.00
FAMILY CARE GIVING WAIVER BRAIN INJURY WAIVER	\$0.00 \$0.00	0 0	\$0.00 \$0.00	0	0.0 0.0	\$0.00 \$0.00
	4-70		40			450.00
REHAB AND SPECIALTY SERVICES	\$570.55	1 *	\$570.55	9	9.0	\$63.39
AUDIOLOGY SERVICES  OPTOMETRIC SERVICES	\$0.00 \$0.00	0 0	\$0.00 \$0.00	0	0.0	\$0.00 \$0.00
DURABLE MEDICAL EQUIPMENT	\$0.00	0	\$0.00	0	0.0	\$0.00
AMBULANCE SERVICES	\$570.55	1	\$570.55	9	9.0	\$63.39
REHABILITATION CENTER	\$0.00	0	\$0.00	0	0.0	\$0.00
HOSPICE	\$0.00	0	\$0.00	0	0.0	\$0.00
NON-EMERGENCY TRANS	\$0.00	0	\$0.00	0	0.0	\$0.00
NON-PARTICIPATING PROV	\$0.00	0	\$0.00	0	0.0	\$0.00
COMPREHENSIVE DAY REHAB	\$0.00	0	\$0.00	0	0.0	\$0.00
DISEASE MANAGEMENT	\$0.00	0	\$0.00	0	0.0	\$0.00
BUY-IN PREMIUMS	\$0.00	0 **	\$0.00			
PART-A	\$0.00	0	\$0.00			
PART-B	\$0.00	0	\$0.00			
MENTAL HEALTH SERVICES	\$24,499.26	18 *	\$1,361.07	174	9.7	\$140.80
PRIVATE HOME ICF/ID	\$0.00	0	\$0.00	0	0.0	\$0.00
ID/DD WAIVER	\$0.00	0	\$0.00	0	0.0	\$0.00
PSYCH REHAB-PRIVATE CSTAR - PRIVATE	\$0.00 \$0.00	0	\$0.00	0	0.0	\$0.00
TARGETED CASE MANAGEMENT	\$743.04	3	\$0.00 \$247.68	0 86	0.0 28.7	\$0.00 \$8.64
COMMUNITY SUPPORT WAIVER	\$0.00	0	\$0.00	0	0.0	\$0.00
CERT COMM BEHAV HLTH CLINC	\$23,756.22	16	\$1,484.76	88	5.5	\$269.96
PRIVATE PSYCH CARE UNDER AGE 22	\$0.00	0	\$0.00	0	0.0	\$0.00
STATE INSTITUTIONS	Ć0 075 04	4 *	¢3.460.00	00	22.0	ć442.22
STATE INSTITUTIONS  ICF/INTELLECTUAL DISABILITIES	\$9,875.94 \$0.00	4 *	\$2,468.99 \$0.00	88	22.0	\$112.23 \$0.00
MENTAL HOSPITAL	\$0.00	0	\$0.00	0	0.0	\$0.00
PSYCH CARE UNDER AGE 22	\$0.00	0	\$0.00	0	0.0	\$0.00
PSYCH REHAB-PUBLIC	\$0.00	0	\$0.00	0	0.0	\$0.00
CSTAR - PUBLIC	\$0.00	0	\$0.00	0	0.0	\$0.00
TARGETED CASE MANAGEMENT FSD CASE MANAGEMENT	\$0.00 \$9,875.94	0 4	\$0.00	0 88	0.0 22.0	\$0.00 \$112.23
13D CASE IVIAINAGEIVIENT	59,875.94	4	\$2,468.99	88	22.0	\$112.23
EPSDT SERVICES	\$3,303.39	11 *	\$300.31	1,779	161.7	\$1.86
EPSDT SCREENINGS	\$32.58	1	\$32.58	0	0.0	\$0.00
EPSDT REFERRAL SERVICES EPSDT TARGETED CASE MGMT	\$3,270.81 \$0.00	11 0	\$297.35 \$0.00	1,779 0	161.7 0.0	\$1.84 \$0.00
MANAGED CARE PREMIUMS	\$288,662.91	512 *	\$563.79			
			3.60رو			
TOTAL	\$408,107.48	555 *	\$735.33			

<sup>\*</sup> Unduplicated total.

<sup>\*\*</sup> Recipients are not added to the total.

**ELIGIBILITY CATEGORY: TITLE XIX - HDN** 

NUMBER OF ELIGIBLES ENROLLED ON 11/30/22: 14,286

	EXPENDITURES	RECIPIENTS	COST PER RECIPIENT	UNITS OF SERVICE	UNITS PER RECIPIENT	COST PER SERVICE
NURSING FACILITIES	\$9,728.84	1 *	\$9,728.84	4	4.0	\$2,432.21
HOSPITALS	\$1,389,707.86	1,241 *	\$1,119.83	5,558	4.5	\$250.04
INPATIENT	\$1,232,786.08	83	\$14,852.84	981	11.8	\$1,256.66
OUTPATIENT	\$156,921.78	1,180	\$132.98	4,577	3.9	\$34.28
	40000	07.4	4150.01			444.00
DENTAL SERVICES	\$6,245.92	37 *	\$168.81	149	4.0	\$41.92
PHARMACY	\$3,073,144.16	8,678 *	\$354.13	29,078	3.4	\$105.69
PART D - COPAYS	\$82.82	33 *	\$2.51	257	7.8	\$0.32
PHYSICIAN RELATED	\$257,442.86	1,324 *	\$194.44	4,507	3.4	\$57.12
PHYSICIAN	\$404.40	7	\$57.77	6	0.9	\$67.40
CLINIC FAMILY PLANNING	\$141,055.90 \$50,425.58	468 617	\$301.40 \$81.73	2,946 644	6.3 1.0	\$47.88 \$78.30
X-RAY AND LAB	\$5,256.73	78	\$67.39	275	3.5	\$19.12
NURSE PRACTITIONER	\$0.00	0	\$0.00	0	0.0	\$0.00
PODIATRY	\$754.42	6	\$125.74	7	1.2	\$107.77
CRNA SERVICES	\$0.00	0	\$0.00	0	0.0	\$0.00
RURAL HEALTH CLINICS	\$20,910.01	136	\$153.75	163	1.2	\$128.28
CASE MANAGEMENT	\$0.00	0	\$0.00	0	0.0	\$0.00
FED QUALIFIED HEALTH CARE	\$32,904.44	143	\$230.10	360	2.5	\$91.40
PSYCHOLOGIST SERVICES	\$5,731.38	38	\$150.83	106	2.8	\$54.07
IN-HOME SERVICES	\$119,585.67	12 *	\$9,965.47	10,970	914.2	\$10.90
HOME HEALTH SERVICES	\$0.00	0	\$0.00	0	0.0	\$0.00
ADULT DAY HEALTH CARE	\$0.00	0	\$0.00	0	0.0	\$0.00
AGED AND DISABLED WAIVER	\$0.00	0	\$0.00	0	0.0	\$0.00
PERSONAL CARE	\$16,274.49	8	\$2,034.31	2,218	277.3	\$7.34
AIDS WAIVER	\$0.00	0	\$0.00	0	0.0	\$0.00
PHYSICAL DISABLED WAIVER	\$103,311.18	5	\$20,662.24	8,752	1,750.4	\$11.80
INDEPENDENT LIVING WAIVER	\$0.00	0	\$0.00	0	0.0	\$0.00
FAMILY CARE GIVING WAIVER BRAIN INJURY WAIVER	\$0.00 \$0.00	0 0	\$0.00 \$0.00	0	0.0	\$0.00 \$0.00
REHAB AND SPECIALTY SERVICES AUDIOLOGY SERVICES	\$70,218.43 \$36.50	24,396 *	\$2.88 \$36.50	28,581	1.2	\$2.46 \$36.50
OPTOMETRIC SERVICES	\$2,968.44	30	\$98.95	98	3.3	\$30.29
DURABLE MEDICAL EQUIPMENT	\$47,351.31	42	\$1,127.41	1,788	42.6	\$26.48
AMBULANCE SERVICES	\$18.106.07	18	\$1,005.89	839	46.6	\$21.58
REHABILITATION CENTER	\$478.31	2	\$239.16	11	5.5	\$43.48
HOSPICE	\$0.00	0	\$0.00	0	0.0	\$0.00
NON-EMERGENCY TRANS	\$1,157.77	24,391	\$0.05	25,841	1.1	\$0.04
NON-PARTICIPATING PROV	\$0.00	0	\$0.00	0	0.0	\$0.00
COMPREHENSIVE DAY REHAB DISEASE MANAGEMENT	\$0.00 \$120.03	0 2	\$0.00 \$60.02	3	0.0	\$0.00 \$40.01
DIVIN DEFERMINE		0 **	40.00			
BUY-IN PREMIUMS PART-A	\$0.00 \$0.00	0 **	\$0.00 \$0.00			
PART-B	\$0.00	0	\$0.00			
MENTAL HEALTH SERVICES	\$7,571,440.46	2,277 *	\$3,325.18	153,194	67.3	\$49.42
PRIVATE HOME ICF/ID	\$0.00	0	\$0.00	0	0.0	\$0.00
ID/DD WAIVER	\$5,110,202.10	279	\$18,316.14	74,102	265.6	\$68.96
PSYCH REHAB-PRIVATE	\$16,890.34	31	\$544.85	442	14.3	\$38.21
CSTAR - PRIVATE	\$33,886.09	29	\$1,168.49	2,473	85.3	\$13.70
TARGETED CASE MANAGEMENT	\$335,027.78	791	\$423.55	38,767	49.0	\$8.64
COMMUNITY SUPPORT WAIVER CERT COMM BEHAV HLTH CLINC	\$339,858.89 \$1,735,575.26	70 1,442	\$4,855.13 \$1,203.59	30,722 6,688	438.9	\$11.06 \$259.51
PRIVATE PSYCH CARE UNDER AGE 22	\$0.00	0	\$0.00	0,088	0.0	\$0.00
STATE INSTITUTIONS	¢6 730 FF4 00	1 102 *	ĆE 640.03	44 607	24.0	¢1.C1 44
ICF/INTELLECTUAL DISABILITIES	\$6,728,554.99 \$0.00	1,193 *   0	\$5,640.03 \$0.00	41,687	34.9	\$161.41 \$0.00
MENTAL HOSPITAL	\$0.00	0	\$0.00	0	0.0	\$0.00
PSYCH CARE UNDER AGE 22	\$0.00	0	\$0.00	0	0.0	\$0.00
PSYCH REHAB-PUBLIC	\$0.00	0	\$0.00	Ō	0.0	\$0.00
CSTAR - PUBLIC	\$0.00	0	\$0.00	0	0.0	\$0.00
TARGETED CASE MANAGEMENT FSD CASE MANAGEMENT	\$96,785.28 \$6,631,769.71	267 999	\$362.49 \$6.638.41	11,202 30,485	42.0 30.5	\$8.64 \$217.54
I 3D CA3L WANAGENERY	30,031,769./1	999	30,036.41	30,483	30.3	
EPSDT SERVICES	\$625,648.89	945 *	\$662.06	72,207	76.4	\$8.66
EPSDT SCREENINGS	\$97,409.35	133	\$732.40	5,382	40.5	\$18.10
EPSDT REFERRAL SERVICES EPSDT TARGETED CASE MGMT	\$528,239.54 \$0.00	880	\$600.27 \$0.00	66,825	75.9 0.0	\$7.90 \$0.00
					0.0	
MANAGED CARE PREMIUMS	\$13,268,550.18	23,270 *	\$570.20			
TOTAL	\$33,120,351.08	24,815 *	\$1,334.69			

<sup>\*</sup> Unduplicated total.

<sup>\*\*</sup> Recipients are not added to the total.

### ELIGIBILITY CATEGORY: QUALIFIED MEDICARE BENEFICIARY (QMB) NUMBER OF ELIGIBLES ENROLLED ON 11/30/22: 13,019

	EXPENDITURES	RECIPIENTS	COST PER RECIPIENT	UNITS OF SERVICE	UNITS PER RECIPIENT	COST PER SERVICE
NURSING FACILITIES	\$1,277.86	16 *	\$79.87	165	10.3	\$7.74
	32.277.333		3,3.0,			
HOSPITALS	\$219,547.13	1,107 *	\$198.33	15,186	13.7	\$14.46
INPATIENT OUTPATIENT	\$1,510.81 \$218,036.32	1,106	\$1,510.81 \$197.14	7 15,179	7.0 13.7	\$215.83 \$14.36
OUTFAILINI	3218,030.32	1,106	3197.14	15,179	13.7	314.30
DENTAL SERVICES	\$0.00	0 *	\$0.00	0	0.0	\$0.00
Divada ov	44.500.00	40.4	44.00.04	0.550	00	40.50
PHARMACY	\$1,603.08	10 *	\$160.31	2,572	257.2	\$0.62
PART D - COPAYS	\$4,795.12	775 *	\$6.19	4,594	5.9	\$1.04
DIVIDIO AND DELATED	4400.000.00	0.046 #	400.00			40.00
PHYSICIAN RELATED PHYSICIAN	\$188,879.63 \$2,697.70	2,046 *   33	\$92.32 \$81.75	23,401	11.4 1.9	\$8.07 \$42.82
CLINIC	\$161,239.17	1,706	\$94.51	22,303	13.1	\$7.23
FAMILY PLANNING	\$0.00	0	\$0.00	0	0.0	\$0.00
X-RAY AND LAB	\$1,875.17	60	\$31.25	241	4.0	\$7.78
NURSE PRACTITIONER	\$62.17	2	\$31.09	6	3.0	\$10.36
PODIATRY	\$2,683.94	100	\$26.84	159	1.6	\$16.88
CRNA SERVICES	\$0.00	0	\$0.00	0	0.0	\$0.00
RURAL HEALTH CLINICS	\$16,177.61	345	\$46.89	445	1.3	\$36.35
CASE MANAGEMENT FED QUALIFIED HEALTH CARE	\$0.00 \$3,027.38	90	\$0.00 \$33.64	0 142	0.0 1.6	\$0.00 \$21.32
PSYCHOLOGIST SERVICES	\$3,027.38	19	\$58.76	42	2.2	\$21.32 \$26.58
	<u> </u>		220.70	74	-:-	720.00
IN-HOME SERVICES	\$0.00	0 *	\$0.00	0	0.0	\$0.00
HOME HEALTH SERVICES	\$0.00	0	\$0.00	0	0.0	\$0.00
ADULT DAY HEALTH CARE	\$0.00	0	\$0.00	0	0.0	\$0.00
AGED AND DISABLED WAIVER	\$0.00	0	\$0.00	0	0.0	\$0.00
PERSONAL CARE	\$0.00	0	\$0.00	0	0.0	\$0.00
AIDS WAIVER	\$0.00	0	\$0.00	0	0.0	\$0.00
PHYSICAL DISABLED WAIVER INDEPENDENT LIVING WAIVER	\$0.00 \$0.00	0 0	\$0.00 \$0.00	0	0.0	\$0.00 \$0.00
FAMILY CARE GIVING WAIVER	\$0.00	0	\$0.00	0	0.0	\$0.00
BRAIN INJURY WAIVER	\$0.00	0	\$0.00	0	0.0	\$0.00
	<b>.</b>					
REHAB AND SPECIALTY SERVICES	\$57,202.33	490 *	\$116.74	25,392	51.8	\$2.25
AUDIOLOGY SERVICES  OPTOMETRIC SERVICES	\$82.61 \$2.063.90	52	\$20.65 \$39.69	7 84	1.8	\$11.80 \$24.57
DURABLE MEDICAL EQUIPMENT	\$30,508.39	310	\$98.41	22,987	1.6 74.2	\$24.57 \$1.33
AMBULANCE SERVICES	\$24,054.07	134	\$179.51	2,281	17.0	\$10.55
REHABILITATION CENTER	\$320.00	1	\$320.00	17	17.0	\$18.82
HOSPICE	\$0.00	0	\$0.00	0	0.0	\$0.00
NON-EMERGENCY TRANS	\$0.00	0	\$0.00	0	0.0	\$0.00
NON-PARTICIPATING PROV	\$53.90	2	\$26.95	3	1.5	\$17.97
COMPREHENSIVE DAY REHAB	\$0.00	0	\$0.00	0	0.0	\$0.00
DISEASE MANAGEMENT	\$119.46	7	\$17.07	13	1.9	\$9.19
BUY-IN PREMIUMS	\$2.697.497.10	15,308 **	\$176.21			
PART-A	\$14,246.00	27	\$527.63			
PART-B	\$2,683,251.10	15,281	\$175.59			
MENTAL HEALTH SERVICES	\$0.00	0 *	\$0.00	0	0.0	\$0.00
PRIVATE HOME ICF/ID	\$0.00	0	\$0.00	0	0.0	\$0.00
ID/DD WAIVER	\$0.00	0	\$0.00	0	0.0	\$0.00
PSYCH REHAB-PRIVATE	\$0.00	0	\$0.00	0	0.0	\$0.00
CSTAR - PRIVATE	\$0.00	0	\$0.00	0	0.0	\$0.00
TARGETED CASE MANAGEMENT	\$0.00	0	\$0.00	0	0.0	\$0.00
COMMUNITY SUPPORT WAIVER	\$0.00	0	\$0.00	0	0.0	\$0.00
CERT COMM BEHAV HLTH CLINC	\$0.00	0	\$0.00	0	0.0	\$0.00
PRIVATE PSYCH CARE UNDER AGE 22	\$0.00	0	\$0.00	0	0.0	\$0.00
STATE INSTITUTIONS	\$0.00	0 *	\$0.00	0	0.0	\$0.00
ICF/INTELLECTUAL DISABILITIES	\$0.00	0	\$0.00	0	0.0	\$0.00
MENTAL HOSPITAL	\$0.00	0	\$0.00	0	0.0	\$0.00
PSYCH CARE UNDER AGE 22	\$0.00	0	\$0.00	0	0.0	\$0.00
PSYCH REHAB-PUBLIC	\$0.00	0	\$0.00	0	0.0	\$0.00
CSTAR - PUBLIC	\$0.00	0	\$0.00	0	0.0	\$0.00
TARGETED CASE MANAGEMENT FSD CASE MANAGEMENT	\$0.00 \$0.00	0 0	\$0.00 \$0.00	0	0.0	\$0.00 \$0.00
					ÿ.ÿ	
EPSDT SERVICES	\$488.96	10 *	\$48.90	63	6.3	\$7.76
EPSDT SCREENINGS	\$0.00	0	\$0.00	0	0.0	\$0.00
EPSDT TARGETED CASE MGMT	\$488.96	10	\$48.90	63	6.3	\$7.76
EPSDT TARGETED CASE MGMT	\$0.00	0	\$0.00	0	0.0	\$0.00
MANAGED CARE PREMIUMS	\$0.00	0 *	\$0.00			

<sup>\*</sup> Unduplicated total.

<sup>\*\*</sup> Recipients are not added to the total.

### ELIGIBILITY CATEGORY: DYS - GENERAL REVENUE NUMBER OF ELIGIBLES ENROLLED ON 11/30/22: 86

	EXPENDITURES	RECIPIENTS	COST PER RECIPIENT	UNITS OF SERVICE	UNITS PER RECIPIENT	COST PER SERVICE
NURSING FACILITIES	\$0.00	0 *	\$0.00	0	0.0	\$0.00
HOSPITALS	\$6,709.59	11 *	\$609.96	56	5.1	\$119.81
INPATIENT	\$0.00	0	\$0.00	0	0.0	\$0.00
OUTPATIENT	\$6,709.59	11	\$609.96	56	5.1	\$119.81
DENTAL SERVICES	\$89.48	1 *	\$89.48	4	4.0	\$22.37
PHARMACY	\$8,751.41	64 *	\$136.74	192	3.0	\$45.58
PART D - COPAYS	\$0.00	0 *	\$0.00	0	0.0	\$0.00
PHYSICIAN RELATED	\$1,039.41	11 *	\$94.49	17	1.5	\$61.14
PHYSICIAN CLINIC	\$0.00 \$1,017.76	0   9	\$0.00 \$113.08	0 16	0.0 1.8	\$0.00 \$63.61
FAMILY PLANNING	-\$14.97	1	-\$14.97	0	0.0	\$0.00
X-RAY AND LAB	\$10.34	1	\$10.34	0	0.0	\$0.00
NURSE PRACTITIONER	\$0.00	0	\$0.00	0	0.0	\$0.00
PODIATRY	\$0.00	0	\$0.00	0	0.0	\$0.00
CRNA SERVICES	\$0.00	0	\$0.00	0	0.0	\$0.00
RURAL HEALTH CLINICS CASE MANAGEMENT	\$26.28 \$0.00	1	\$26.28 \$0.00	1	1.0 0.0	\$26.28 \$0.00
FED QUALIFIED HEALTH CARE	\$0.00	0	\$0.00	0	0.0	\$0.00
PSYCHOLOGIST SERVICES	\$0.00	0	\$0.00	0	0.0	\$0.00
	70.00	Y		J	J. V.	
IN-HOME SERVICES	\$0.00	0 *	\$0.00	0	0.0	\$0.00
HOME HEALTH SERVICES	\$0.00	0	\$0.00	0	0.0	\$0.00
ADULT DAY HEALTH CARE	\$0.00	0	\$0.00	0	0.0	\$0.00
AGED AND DISABLED WAIVER	\$0.00	0	\$0.00	0	0.0	\$0.00
PERSONAL CARE	\$0.00	0	\$0.00	0	0.0	\$0.00
AIDS WAIVER PHYSICAL DISABLED WAIVER	\$0.00 \$0.00	0 0	\$0.00 \$0.00	0	0.0	\$0.00 \$0.00
INDEPENDENT LIVING WAIVER	\$0.00	0	\$0.00	0	0.0	\$0.00
FAMILY CARE GIVING WAIVER	\$0.00	0	\$0.00	0	0.0	\$0.00
BRAIN INJURY WAIVER	\$0.00	0	\$0.00	0	0.0	\$0.00
REHAB AND SPECIALTY SERVICES	\$944.30	2 *	\$472.15	10	5.0	\$94.43
AUDIOLOGY SERVICES	\$0.00	0	\$0.00	0	0.0	\$0.00
OPTOMETRIC SERVICES	\$0.00	0	\$0.00	0	0.0	\$0.00
DURABLE MEDICAL EQUIPMENT	\$0.00	0	\$0.00	0	0.0	\$0.00
AMBULANCE SERVICES	\$944.30	2	\$472.15	10	5.0	\$94.43
REHABILITATION CENTER	\$0.00	0	\$0.00	0	0.0	\$0.00
HOSPICE NON-EMERGENCY TRANS	\$0.00 \$0.00	0 0	\$0.00 \$0.00	0	0.0	\$0.00 \$0.00
NON-PARTICIPATING PROV	\$0.00	0	\$0.00	0	0.0	\$0.00
COMPREHENSIVE DAY REHAB	\$0.00	0	\$0.00	0	0.0	\$0.00
DISEASE MANAGEMENT	\$0.00	0	\$0.00	0	0.0	\$0.00
BUY-IN PREMIUMS	\$0.00	0 **	\$0.00			
PART-A PART-B	\$0.00 \$0.00	0 0	\$0.00 \$0.00			
MENTAL HEALTH SERVICES	\$759.51	1 *	\$759.51	3	3.0	\$253.17
PRIVATE HOME ICF/ID ID/DD WAIVER	\$0.00 \$0.00	0 0	\$0.00 \$0.00	0	0.0	\$0.00 \$0.00
PSYCH REHAB-PRIVATE	\$0.00	0	\$0.00	0	0.0	\$0.00
CSTAR - PRIVATE	\$0.00	0	\$0.00	0	0.0	\$0.00
TARGETED CASE MANAGEMENT	\$0.00	0	\$0.00	0	0.0	\$0.00
COMMUNITY SUPPORT WAIVER	\$0.00	0	\$0.00	0	0.0	\$0.00
CERT COMM BEHAV HLTH CLINC	\$759.51	1	\$759.51	3	3.0	\$253.17
PRIVATE PSYCH CARE UNDER AGE 22	\$0.00	0	\$0.00	0	0.0	\$0.00
STATE INSTITUTIONS	\$0.00	0 *	\$0.00	0	0.0	\$0.00
ICF/INTELLECTUAL DISABILITIES	\$0.00	0	\$0.00	0	0.0	\$0.00
MENTAL HOSPITAL	\$0.00	0	\$0.00	0	0.0	\$0.00
PSYCH CARE UNDER AGE 22	\$0.00	0	\$0.00	0	0.0	\$0.00
PSYCH REHAB-PUBLIC	\$0.00	0	\$0.00	0	0.0	\$0.00
CSTAR - PUBLIC TARGETED CASE MANAGEMENT	\$0.00	0   0	\$0.00	0	0.0	\$0.00
FSD CASE MANAGEMENT	\$0.00 \$0.00	0	\$0.00 \$0.00	0	0.0 0.0	\$0.00 \$0.00
EPSDT SERVICES	\$653.91	6 *	\$108.99	5	0.8	\$130.78
EPSDT SCREENINGS	\$0.00	0	\$0.00	0	0.0	\$0.00
EPSDT REFERRAL SERVICES	\$653.91	6	\$108.99	5	0.8	\$130.78
EPSDT TARGETED CASE MGMT	\$0.00	0	\$0.00	0	0.0	\$0.00
MANAGED CARE PREMIUMS	\$55,227.34	102 *	\$541.44			
TOTAL	\$74,174.95	122 *	\$607.99			
	フィオ,エバサ.フン	144	2007.33			

<sup>\*</sup> Unduplicated total.

<sup>\*\*</sup> Recipients are not added to the total.

### ELIGIBILITY CATEGORY: MO HEALTHNET FOR PREGNANT WOMEN (POVERTY) NUMBER OF ELIGIBLES ENROLLED ON 11/30/22: 23,425

	EXPENDITURES	RECIPIENTS	COST PER RECIPIENT	UNITS OF SERVICE	UNITS PER RECIPIENT	COST PER SERVICE
NURSING FACILITIES	\$0.00	0 *	\$0.00	0	0.0	\$0.00
HOCDITALS	ć400 227 0C	4 047 *	4250.05	0.240	4.0	452.00
HOSPITALS INPATIENT	\$498,327.96 \$228,551.97	1,917 *   41	\$259.95 \$5,574.44	9,248	4.8 3.4	\$53.88 \$1.632.51
OUTPATIENT	\$269,775.99	1,892	\$142.59	9,108	4.8	\$29.62
						<u> </u>
DENTAL SERVICES	\$3,942.78	8 *	\$492.85	44	5.5	\$89.61
PHARMACY	\$888,593.78	6,449 *	\$137.79	14,909	2.3	\$59.60
PART D - COPAYS	\$105.61	50 *	\$2.11	181	3.6	\$0.58
PHYSICIAN RELATED PHYSICIAN	\$432,960.03	2,556 *	\$169.39	11,890	4.7	\$36.41
CLINIC	\$9,747.51 \$136,440.43	42 921	\$232.08 \$148.14	9,324	1.1 10.1	\$211.90 \$14.63
FAMILY PLANNING	\$175,408.31	1,156	\$151.74	1,115	1.0	\$157.32
X-RAY AND LAB	\$17,438.98	170	\$102.58	542	3.2	\$32.18
NURSE PRACTITIONER	\$0.00	0	\$0.00	0	0.0	\$0.00
PODIATRY	\$551.81	7	\$78.83	6	0.9	\$91.97
CRNA SERVICES	\$0.00	0	\$0.00	0	0.0	\$0.00
RURAL HEALTH CLINICS	\$16,001.42	120	\$133.35	124	1.0	\$129.04
CASE MANAGEMENT	\$1,088.50	15	\$72.57	15	1.0	\$72.57
FED QUALIFIED HEALTH CARE	\$74,585.86	419	\$178.01	695	1.7	\$107.32
PSYCHOLOGIST SERVICES	\$1,697.21	6	\$282.87	23	3.8	\$73.79
IN-HOME SERVICES	\$48,516.56	27 *	\$1,796.91	9,256	342.8	\$5.24
HOME HEALTH SERVICES	\$0.00	0	\$0.00	0	0.0	\$0.00
ADULT DAY HEALTH CARE	\$0.00	0	\$0.00	0	0.0	\$0.00
AGED AND DISABLED WAIVER	\$0.00	0	\$0.00	0	0.0	\$0.00
PERSONAL CARE	\$48,516.56	26	\$1,866.02	9,256	356.0	\$5.24
AIDS WAIVER	\$0.00	0	\$0.00	0	0.0	\$0.00
PHYSICAL DISABLED WAIVER	\$0.00	0	\$0.00	0	0.0	\$0.00
INDEPENDENT LIVING WAIVER	\$0.00	0 0	\$0.00	0	0.0	\$0.00
FAMILY CARE GIVING WAIVER BRAIN INJURY WAIVER	\$0.00 \$0.00	0	\$0.00 \$0.00	0	0.0 0.0	\$0.00 \$0.00
DELIAD AND SDECIALTY SERVICES	¢14.040.0C	22.016.*	¢0.63	22.055	1 4	ĆO 44
REHAB AND SPECIALTY SERVICES AUDIOLOGY SERVICES	\$14,848.96 \$0.00	23,816 *	\$0.62 \$0.00	33,955	1.4	\$0.44 \$0.00
OPTOMETRIC SERVICES	\$993.31	9	\$110.37	30	3.3	\$33.11
DURABLE MEDICAL EQUIPMENT	\$450.14	6	\$75.02	18	3.0	\$25.01
AMBULANCE SERVICES	\$11,361.03	26	\$436.96	545	21.0	\$20.85
REHABILITATION CENTER	\$0.00	0	\$0.00	0	0.0	\$0.00
HOSPICE	\$0.00	0	\$0.00	0	0.0	\$0.00
NON-EMERGENCY TRANS	\$1,747.20	23,811	\$0.07	33,347	1.4	\$0.05
NON-PARTICIPATING PROV	\$0.00	0	\$0.00	0	0.0	\$0.00
COMPREHENSIVE DAY REHAB	\$0.00	0	\$0.00	0	0.0	\$0.00
DISEASE MANAGEMENT	\$297.28	1	\$297.28	15	15.0	\$19.82
BUY-IN PREMIUMS	\$0.00	0 **	\$0.00			
PART-A	\$0.00	0	\$0.00			
PART-B	\$0.00	0	\$0.00			
MENTAL HEALTH SERVICES	\$208,530.15	238 *	\$876.18	4,187	17.6	\$49.80
PRIVATE HOME ICF/ID	\$0.00	0	\$0.00	0	0.0	\$0.00
ID/DD WAIVER	\$18,120.72	1	\$18,120.72	71	71.0	\$255.22
PSYCH REHAB-PRIVATE CSTAR - PRIVATE	\$5,632.80 \$45,569.27	8 65	\$704.10 \$701.07	146 3,036	18.3 46.7	\$38.58 \$15.01
TARGETED CASE MANAGEMENT	\$3,646.43	10	\$364.64	421	42.1	\$8.66
COMMUNITY SUPPORT WAIVER	\$0.00	0	\$0.00	0	0.0	\$0.00
CERT COMM BEHAV HLTH CLINC	\$135,560.93	158	\$857.98	513	3.3	\$264.25
PRIVATE PSYCH CARE UNDER AGE 22	\$0.00	0	\$0.00	0	0.0	\$0.00
STATE INSTITUTIONS	\$0.00	0 *	\$0.00	0	0.0	\$0.00
ICF/INTELLECTUAL DISABILITIES	\$0.00	0	\$0.00	0	0.0	\$0.00
MENTAL HOSPITAL	\$0.00	0	\$0.00	0	0.0	\$0.00
PSYCH CARE UNDER AGE 22	\$0.00	0	\$0.00	0	0.0	\$0.00
PSYCH REHAB-PUBLIC	\$0.00	0	\$0.00	0	0.0	\$0.00
CSTAR - PUBLIC	\$0.00	0	\$0.00	0	0.0	\$0.00
TARGETED CASE MANAGEMENT FSD CASE MANAGEMENT	\$0.00 \$0.00	0 0	\$0.00 \$0.00	0	0.0	\$0.00 \$0.00
155 G GE MANAGENENT	30.00	<u> </u>	50.00		0.0	30.00
EPSDT SERVICES	\$10,082.90	70 *	\$144.04	96	1.4	\$105.03
EPSDT SCREENINGS	\$0.00	0 70	\$0.00	0	0.0	\$0.00
EPSDT REFERRAL SERVICES EPSDT TARGETED CASE MGMT	\$10,082.90 \$0.00	70 0	\$144.04 \$0.00	96 0	1.4 0.0	\$105.03 \$0.00
MANAGED CARE PREMIUMS	\$11,462,281.93	22,842 *	\$501.81			
TOTAL	\$13,568,190.66	24,559 *	\$552.47			

<sup>\*</sup> Unduplicated total.

<sup>\*\*</sup> Recipients are not added to the total.

### ELIGIBILITY CATEGORY: MO HEALTHNET FOR CHILDREN NUMBER OF ELIGIBLES ENROLLED ON 11/30/22: 430,998

	EXPENDITURES	RECIPIENTS	COST PER RECIPIENT	UNITS OF SERVICE	UNITS PER RECIPIENT	COST PER SERVICE
NURSING FACILITIES	\$10,500.85	2 *	\$5,250.43	4	2.0	\$2,625.21
HOSPITALS	\$8,467,273.03	13,222 *	\$640.39	42,810	3.2	\$197.79
INPATIENT	\$7,110,772.89	460	\$15,458.20	5,626	12.2	\$1,263.91
OUTPATIENT	\$1,356,500.14	12,891	\$105.23	37,184	2.9	\$36.48
DENTAL SERVICES	\$24,394.47	101 *	\$241.53	405	4.0	\$60.23
PHARMACY	\$24,826,388.29	91,524 *	\$271.26	184,125	2.0	\$134.83
PART D - COPAYS	\$96.54	29 *	\$3.33	122	4.2	\$0.79
PHYSICIAN RELATED PHYSICIAN	\$1,453,908.09 \$5,175.12	9,683 *   73	\$150.15 \$70.89	27.881 84	2.9 1.1	\$52.15 \$61.61
CLINIC	\$876,212.66	2,968	\$295.22	17,420	5.9	\$50.30
FAMILY PLANNING	\$330,752.54	4,719	\$70.09	4,940	1.0	\$66.95
X-RAY AND LAB	\$52,041.76	740	\$70.33	2,889	3.9	\$18.01
NURSE PRACTITIONER	\$80.00	2	\$40.00	2	1.0	\$40.00
PODIATRY  CRAIN SERVICES	\$2,163.06	13	\$166.39	20	1.5	\$108.15
CRNA SERVICES RURAL HEALTH CLINICS	\$0.00 \$56,139.24	0 457	\$0.00 \$122.84	422	0.0	\$0.00 \$133.03
CASE MANAGEMENT	\$95.68	1	\$95.68	1	1.0	\$95.68
FED QUALIFIED HEALTH CARE	\$124,945.98	1,222	\$102.25	1,993	1.6	\$62.69
PSYCHOLOGIST SERVICES	\$6,302.05	38	\$165.84	110	2.9	\$57.29
	·					
IN-HOME SERVICES	\$63,475.14	27 *	\$2,350.93	8,462	313.4	\$7.50
HOME HEALTH SERVICES	\$10,417.36	12	\$868.11	76	6.3	\$137.07
ADULT DAY HEALTH CARE AGED AND DISABLED WAIVER	\$6,370.08 \$0.00	3 0	\$2,123.36 \$0.00	2,218	739.3 0.0	\$2.87 \$0.00
PERSONAL CARE	\$23,677.67	11	\$2,152.52	4,401	400.1	\$5.38
AIDS WAIVER	\$0.00	0	\$0.00	7,701	0.0	\$0.00
PHYSICAL DISABLED WAIVER	\$23,010.03	2	\$11,505.02	1,767	883.5	\$13.02
INDEPENDENT LIVING WAIVER	\$0.00	0	\$0.00	0	0.0	\$0.00
FAMILY CARE GIVING WAIVER	\$0.00	0	\$0.00	0	0.0	\$0.00
BRAIN INJURY WAIVER	\$0.00	0	\$0.00	0	0.0	\$0.00
REHAB AND SPECIALTY SERVICES	\$276,059.16	430,729 *	\$0.64	476,337	1.1	\$0.58
AUDIOLOGY SERVICES	\$1,286.14	34	\$37.83	43	1.3	\$29.91
OPTOMETRIC SERVICES	\$6,817.88	69	\$98.81	199	2.9	\$34.26
DURABLE MEDICAL EQUIPMENT AMBULANCE SERVICES	\$99,831.65 \$134,093.63	115 106	\$868.10 \$1.265.03	3,322 4,548	28.9 42.9	\$30.05 \$29.48
REHABILITATION CENTER	\$824.00	2	\$412.00	80	40.0	\$10.30
HOSPICE	\$17,150.00	4	\$4.287.50	113	28.3	\$151.77
NON-EMERGENCY TRANS	\$15,584.78	430,707	\$0.04	468,019	1.1	\$0.03
NON-PARTICIPATING PROV	\$0.00	0	\$0.00	0	0.0	\$0.00
COMPREHENSIVE DAY REHAB DISEASE MANAGEMENT	\$0.00 \$471.08	0 4	\$0.00 \$117.77	0 13	0.0	\$0.00 \$36.24
BUY-IN PREMIUMS	\$0.00	0 **				
PART-A	\$0.00	0 1	\$0.00 \$0.00			
PART-B	\$0.00	0	\$0.00			
MENTAL HEALTH SERVICES	\$8,231,964.21	7,466 *	\$1,102.59	203,052	27.2	\$40.54
PRIVATE HOME ICF/ID	\$0.00	0	\$0.00	0	0.0	\$0.00
ID/DD WAIVER PSYCH REHAB-PRIVATE	\$482,574.67 \$64,843.98	141 82	\$3,422.52 \$790.78	13,739 1,568	97.4 19.1	\$35.12 \$41.35
CSTAR - PRIVATE	\$71.537.07	74	\$966.72	4,515	61.0	\$15.84
TARGETED CASE MANAGEMENT	\$568.517.80	2,162	\$262.96	65,737	30.4	\$8.65
COMMUNITY SUPPORT WAIVER	\$838,903.86	208	\$4,033.19	93,511	449.6	\$8.97
CERT COMM BEHAV HLTH CLINC	\$6,205,586.83	5,235	\$1,185.40	23,982	4.6	\$258.76
PRIVATE PSYCH CARE UNDER AGE 22	\$0.00	0	\$0.00	0	0.0	\$0.00
STATE INSTITUTIONS	\$203,894.70	575 *	\$354.60	15,765	27.4	\$12.93
ICF/INTELLECTUAL DISABILITIES	\$0.00	0	\$0.00	0	0.0	\$0.00
MENTAL HOSPITAL	\$0.00	0	\$0.00	0	0.0	\$0.00
PSYCH CARE UNDER AGE 22	\$51,006.30	1	\$51,006.30	30	30.0	\$1,700.21
PSYCH REHAB-PUBLIC CSTAR - PUBLIC	\$0.00 \$0.00	0 0	\$0.00 \$0.00	0	0.0	\$0.00 \$0.00
TARGETED CASE MANAGEMENT	\$135,224.64	572	\$236.41	15,651	27.4	\$8.64
FSD CASE MANAGEMENT	\$17,663.76	2	\$8,831.88	84	42.0	\$210.28
EPSDT SERVICES	\$3,647,782.02	6,545 *	\$557.34	300,203	45.9	\$12.15
EPSDT SCREENINGS	\$1,209,319.20	999	\$1,210.53	68,197	68.3	\$17.73
EPSDT REFERRAL SERVICES EPSDT TARGETED CASE MGMT	\$2,438,462.82 \$0.00	6,032	\$404.25 \$0.00	232,006	38.5	\$10.51 \$0.00
MANAGED CARE PREMIUMS	\$127,661,097.41	423,467 *	\$301.47			
TOTAL	\$174,866,833.91	432,620 *	\$404.20			

<sup>\*</sup> Unduplicated total.

<sup>\*\*</sup> Recipients are not added to the total.

### ELIGIBILITY CATEGORY: PRESUMPTIVE ELIGIBILITY NUMBER OF ELIGIBLES ENROLLED ON 11/30/22: 118

	EXPENDITURES	RECIPIENTS	COST PER RECIPIENT	UNITS OF SERVICE	UNITS PER RECIPIENT	COST PER SERVICE
NURSING FACILITIES	\$0.00	0 *	\$0.00	0	0.0	\$0.00
HOSPITALS	\$36,160.64	102 *	\$354.52	040	8.3	\$42.64
INPATIENT	\$36,160.64	0	\$0.00	848	0.0	\$42.64
OUTPATIENT	\$36,160.64	102	\$354.52	848	8.3	\$42.64
DENTAL SERVICES	\$0.00	0 *	\$0.00	0	0.0	\$0.00
PHARMACY	\$4,481.77	51 *	\$87.88	103	2.0	\$43.51
			997.100			
PART D - COPAYS	\$0.00	0 *	\$0.00	0	0.0	\$0.00
PHYSICIAN RELATED	\$14,742.10	319 *	\$46.21	572	1.8	\$25.77
PHYSICIAN	\$195.04	9	\$21.67	6	0.7	\$32.51
CLINIC	-\$148.38	149	-\$1.00	-36	0.0	-\$4.12
FAMILY PLANNING	\$401.59	4	\$100.40	1	0.3	\$401.59
X-RAY AND LAB	\$14,408.33	95	\$151.67	525	5.5	\$27.44
NURSE PRACTITIONER PODIATRY	\$0.00 \$0.00	0 0	\$0.00 \$0.00	0	0.0	\$0.00 \$0.00
CRNA SERVICES	\$0.00	0	\$0.00	0	0.0	\$0.00
RURAL HEALTH CLINICS	\$1,510.78	28	\$53.96	7	0.3	\$215.83
CASE MANAGEMENT	\$2,470.10	33	\$74.85	30	0.9	\$82.34
FED QUALIFIED HEALTH CARE	-\$4,095.36	118	-\$34.71	39	0.3	-\$105.01
PSYCHOLOGIST SERVICES	\$0.00	0	\$0.00	0	0.0	\$0.00
IN-HOME SERVICES	\$0.00	0 *	\$0.00	0	0.0	\$0.00
HOME HEALTH SERVICES	\$0.00	0	\$0.00	0	0.0	\$0.00
ADULT DAY HEALTH CARE	\$0.00	0	\$0.00	0	0.0	\$0.00
AGED AND DISABLED WAIVER	\$0.00	0	\$0.00	0	0.0	\$0.00
PERSONAL CARE	\$0.00	0	\$0.00	0	0.0	\$0.00
AIDS WAIVER PHYSICAL DISABLED WAIVER	\$0.00 \$0.00	0 0	\$0.00 \$0.00	0	0.0	\$0.00 \$0.00
INDEPENDENT LIVING WAIVER	\$0.00	0	\$0.00	0	0.0	\$0.00
FAMILY CARE GIVING WAIVER	\$0.00	0	\$0.00	0	0.0	\$0.00
BRAIN INJURY WAIVER	\$0.00	0	\$0.00	0	0.0	\$0.00
DELIAD AND CDECIALTY CEDIUCES	Ć4 420 20	242 *	¢2.64	4 276	4.4	¢0.00
REHAB AND SPECIALTY SERVICES AUDIOLOGY SERVICES	\$1,139.28 \$0.00	313 *	\$3.64 \$0.00	1,276 0	4.1 0.0	\$0.89 \$0.00
OPTOMETRIC SERVICES	\$0.00	0	\$0.00	0	0.0	\$0.00
DURABLE MEDICAL EQUIPMENT	\$0.00	0	\$0.00	0	0.0	\$0.00
AMBULANCE SERVICES	\$1,151.35	1	\$1,151.35	42	42.0	\$27.41
REHABILITATION CENTER	\$0.00	0	\$0.00	0	0.0	\$0.00
HOSPICE	\$0.00	0	\$0.00	0	0.0	\$0.00
NON-EMERGENCY TRANS NON-PARTICIPATING PROV	\$8.68 \$0.00	312	\$0.03 \$0.00	1,235	4.0 0.0	\$0.01 \$0.00
COMPREHENSIVE DAY REHAB	\$0.00	0	\$0.00	0	0.0	\$0.00
DISEASE MANAGEMENT	-\$20.75	0	\$0.00	-1	0.0	-\$20.75
	4					
BUY-IN PREMIUMS PART-A	\$0.00 \$0.00	0 **	\$0.00 \$0.00			
PART-B	\$0.00	0	\$0.00			
MENTAL HEALTH SERVICES	\$0.00	0 *	\$0.00	0	0.0	\$0.00
PRIVATE HOME ICF/ID	\$0.00	0	\$0.00	0	0.0	\$0.00
ID/DD WAIVER PSYCH REHAB-PRIVATE	\$0.00 \$0.00	0 0	\$0.00 \$0.00	0	0.0	\$0.00 \$0.00
CSTAR - PRIVATE	\$0.00	0	\$0.00	0	0.0	\$0.00
TARGETED CASE MANAGEMENT	\$0.00	0	\$0.00	0	0.0	\$0.00
COMMUNITY SUPPORT WAIVER	\$0.00	0	\$0.00	0	0.0	\$0.00
CERT COMM BEHAV HLTH CLINC	\$0.00	0	\$0.00	0	0.0	\$0.00
PRIVATE PSYCH CARE UNDER AGE 22	\$0.00	0	\$0.00	0	0.0	\$0.00
STATE INSTITUTIONS	\$0.00	0 *	\$0.00	0	0.0	\$0.00
ICF/INTELLECTUAL DISABILITIES	\$0.00	0	\$0.00	0	0.0	\$0.00
MENTAL HOSPITAL	\$0.00	0	\$0.00	0	0.0	\$0.00
PSYCH CARE UNDER AGE 22	\$0.00	0	\$0.00	0	0.0	\$0.00
PSYCH REHAB-PUBLIC CSTAR - PUBLIC	\$0.00 \$0.00	0   0	\$0.00 \$0.00	0	0.0	\$0.00 \$0.00
TARGETED CASE MANAGEMENT	\$0.00	0	\$0.00	0	0.0	\$0.00
FSD CASE MANAGEMENT	\$0.00	0	\$0.00	0	0.0	\$0.00
EDCDT OFD WOTO	<b>1</b>		A			<b>1</b> ·
EPSDT SCREENINGS	\$3,380.78 \$0.00	26 *   0	\$130.03 \$0.00	8	0.3	\$422.60 \$0.00
EPSDT SCREENINGS EPSDT REFERRAL SERVICES	\$3,380.78	26	\$130.03	8	0.0	\$422.60
EPSDT TARGETED CASE MGMT	\$0.00	0	\$0.00	0	0.0	\$0.00
MANAGED CARE PREMIUMS	\$0.00	0 *	\$0.00			
WANAGED CARE FREIWIOWS						

<sup>\*</sup> Unduplicated total.

<sup>\*\*</sup> Recipients are not added to the total.

**ELIGIBILITY CATEGORY: MOCDD** 

NUMBER OF ELIGIBLES ENROLLED ON 11/30/22: 320

	EXPENDITURES	RECIPIENTS	COST PER RECIPIENT	UNITS OF SERVICE	UNITS PER RECIPIENT	COST PER SERVICE
NURSING FACILITIES	\$0.00	0 *	\$0.00	0	0.0	\$0.00
HOSPITALS	\$87,300.95	37 *	\$2,359.49	191	5.2	\$457.07
INPATIENT	\$80,581.76	6	\$13,430.29	46	7.7	\$1,751.78
OUTPATIENT	\$6,719.19	35	\$191.98	145	4.1	\$46.34
DENTAL SERVICES	\$141.76	5 *	\$28.35	5	1.0	\$28.35
PHARMACY	\$104,362.09	191 *	\$546.40	752	3.9	\$138.78
PART D - COPAYS		0 *	\$0.00			\$0.00
	\$0.00			0	0.0	
PHYSICIAN RELATED PHYSICIAN	\$22,305.96 \$82.92	42 *	\$531.09 \$82.92	224	5.3	\$99.58 \$82.92
CLINIC	\$21,663.03	34	\$637.15	198	5.8	\$109.41
FAMILY PLANNING	\$129.42	4	\$32.36	5	1.3	\$25.88
X-RAY AND LAB	\$152.26	3	\$50.75	18	6.0	\$8.46
NURSE PRACTITIONER	\$0.00	0	\$0.00	0	0.0	\$0.00
PODIATRY	\$0.00	0	\$0.00	0	0.0	\$0.00
CRNA SERVICES	\$0.00	0	\$0.00	0	0.0	\$0.00
RURAL HEALTH CLINICS CASE MANAGEMENT	\$128.65	0	\$32.16	1	0.3	\$128.65 \$0.00
FED QUALIFIED HEALTH CARE	\$0.00 \$0.00	0	\$0.00 \$0.00	0	0.0	\$0.00 \$0.00
PSYCHOLOGIST SERVICES	\$149.68	1	\$149.68	1	1.0	\$149.68
IN-HOME SERVICES	\$0.00	0 *	\$0.00	0	0.0	\$0.00
HOME HEALTH SERVICES	\$0.00	0	\$0.00	0	0.0	\$0.00
ADULT DAY HEALTH CARE	\$0.00	0	\$0.00	0	0.0	\$0.00
AGED AND DISABLED WAIVER	\$0.00	0	\$0.00	0	0.0	\$0.00
PERSONAL CARE AIDS WAIVER	\$0.00 \$0.00	0 0	\$0.00 \$0.00	0	0.0	\$0.00 \$0.00
PHYSICAL DISABLED WAIVER	\$0.00	0	\$0.00	0	0.0	\$0.00
INDEPENDENT LIVING WAIVER	\$0.00	0	\$0.00	0	0.0	\$0.00
FAMILY CARE GIVING WAIVER	\$0.00	0	\$0.00	0	0.0	\$0.00
BRAIN INJURY WAIVER	\$0.00	0	\$0.00	0	0.0	\$0.00
REHAB AND SPECIALTY SERVICES	\$32,674.92	328 *	\$99.62	990	3.0	\$33.00
AUDIOLOGY SERVICES	\$0.00	0	\$0.00	0	0.0	\$0.00
OPTOMETRIC SERVICES	\$231.90	4	\$57.98	9	2.3	\$25.77
DURABLE MEDICAL EQUIPMENT AMBULANCE SERVICES	\$24,672.35 \$2,299.92	38	\$649.27 \$766.64	278 51	7.3 17.0	\$88.75 \$45.10
REHABILITATION CENTER	\$0.00	0	\$0.00	0	0.0	\$0.00
HOSPICE	\$0.00	0	\$0.00	0	0.0	\$0.00
NON-EMERGENCY TRANS	\$5,470.75	324	\$16.89	652	2.0	\$8.39
NON-PARTICIPATING PROV	\$0.00	0	\$0.00	0	0.0	\$0.00
COMPREHENSIVE DAY REHAB DISEASE MANAGEMENT	\$0.00 \$0.00	0 0	\$0.00 \$0.00	0	0.0	\$0.00 \$0.00
BUY-IN PREMIUMS	\$0.00	0 **	\$0.00			
PART-A	\$0.00	0	\$0.00			
PART-B	\$0.00	0	\$0.00			
MENTAL HEALTH SERVICES	\$498,456.13	276 *	\$1,806.00	64,778	234.7	\$7.69
PRIVATE HOME ICF/ID	\$0.00	0	\$0.00	0	0.0	\$0.00
ID/DD WAIVER PSYCH REHAB-PRIVATE	\$408,779.57 \$0.00	226	\$1,808.76 \$0.00	54,410 0	240.8	\$7.51 \$0.00
CSTAR - PRIVATE	\$0.00	0	\$0.00	0	0.0	\$0.00
TARGETED CASE MANAGEMENT	\$65.828.16	167	\$394.18	7,619	45.6	\$8.64
COMMUNITY SUPPORT WAIVER	\$21,131.99	5	\$4,226.40	2,738	547.6	\$7.72
CERT COMM BEHAV HLTH CLINC	\$2,716.41	4	\$679.10	11	2.8	\$246.95
PRIVATE PSYCH CARE UNDER AGE 22	\$0.00	0	\$0.00	0	0.0	\$0.00
STATE INSTITUTIONS	\$35,631.36	95 *	\$375.07	4,124	43.4	\$8.64
ICF/INTELLECTUAL DISABILITIES	\$0.00	0	\$0.00	0	0.0	\$0.00
MENTAL HOSPITAL	\$0.00	0	\$0.00	0	0.0	\$0.00
PSYCH CARE UNDER AGE 22	\$0.00	0	\$0.00	0	0.0	\$0.00
PSYCH REHAB-PUBLIC CSTAR - PUBLIC	\$0.00 \$0.00	0 0	\$0.00 \$0.00	0	0.0	\$0.00 \$0.00
TARGETED CASE MANAGEMENT	\$35,631.36	95	\$375.07	4,124	43.4	\$8.64
FSD CASE MANAGEMENT	\$0.00	0	\$0.00	0	0.0	\$0.00
EPSDT SERVICES	\$1,250,078.07	250 *	\$5,000.31	146,643	586.6	\$8.52
EPSDT SCREENINGS	\$8,135.84	12	\$677.99	428	35.7	\$19.01
EPSDT REFERRAL SERVICES EPSDT TARGETED CASE MGMT	\$1,241,942.23 \$0.00	247	\$5,028.11 \$0.00	146,215	592.0 0.0	\$8.49 \$0.00
MANAGED CARE PREMIUMS	\$0.00	0 *	\$0.00			
TOTAL	\$2,030,951.24	340 *	\$5,973.39			

<sup>\*</sup> Unduplicated total.

\*\* Recipients are not added to the total.

### ELIGIBILITY CATEGORY: MO HEALTHNET FOR KIDS (SCHIP) NUMBER OF ELIGIBLES ENROLLED ON 11/30/22: 29,094

	EXPENDITURES	RECIPIENTS	COST PER RECIPIENT	UNITS OF SERVICE	UNITS PER RECIPIENT	COST PER SERVICE
NURSING FACILITIES	\$0.00	0 *	\$0.00	0	0.0	\$0.00
HOCDITALS	Á100 063 13	C20. *	6247.75	2 607	4.3	^74.44
HOSPITALS INPATIENT	\$199,863.12 \$111,565.68	629 * 4	\$317.75 \$27,891.42	2,697 92	4.3 23.0	\$74.11 \$1,212.67
OUTPATIENT	\$88.297.44	625	\$141.28	2,605	4.2	\$33.90
	999,297.11	İ	<u> </u>	2,000		233.30
DENTAL SERVICES	\$650.29	4 *	\$162.57	13	3.3	\$50.02
PHARMACY	\$2,492,814.84	7,093 *	\$351.45	14,440	2.0	\$172.63
PART D - COPAYS	\$0.00	0 *	\$0.00	0	0.0	\$0.00
DIVOCIONI DEL ATED	Å52 540 CO	C00 *	<b>476.22</b>	1 011	4.5	ÅF4.0F
PHYSICIAN RELATED PHYSICIAN	\$52,518.69 \$103.21	689 *	\$76.22 \$34.40	1,011	1.5 1.0	\$51.95 \$34.40
CLINIC	\$13,178.16	105	\$125.51	325	3.1	\$40.55
FAMILY PLANNING	\$33,004.91	532	\$62.04	561	1.0	\$58.83
X-RAY AND LAB	\$807.56	19	\$42.50	57	3.0	\$14.17
NURSE PRACTITIONER	\$0.00	0	\$0.00	0	0.0	\$0.00
PODIATRY	\$0.00	0	\$0.00	0	0.0	\$0.00
CRNA SERVICES	\$0.00	0	\$0.00	0	0.0	\$0.00
RURAL HEALTH CLINICS	\$1,740.90	14	\$124.35	15	1.1	\$116.06
CASE MANAGEMENT	\$0.00	0	\$0.00	0	0.0	\$0.00
FED QUALIFIED HEALTH CARE	\$3,521.98	31	\$113.61	48	1.5	\$73.37
PSYCHOLOGIST SERVICES	\$161.97	2	\$80.99	2	1.0	\$80.99
IN-HOME SERVICES	\$0.00	0 *	\$0.00	0	0.0	\$0.00
HOME HEALTH SERVICES	\$0.00	0	\$0.00	0	0.0	\$0.00
ADULT DAY HEALTH CARE	\$0.00	0	\$0.00	0	0.0	\$0.00
AGED AND DISABLED WAIVER	\$0.00	0	\$0.00	0	0.0	\$0.00
PERSONAL CARE	\$0.00	0	\$0.00	0	0.0	\$0.00
AIDS WAIVER	\$0.00	0	\$0.00	0	0.0	\$0.00
PHYSICAL DISABLED WAIVER	\$0.00	0	\$0.00	0	0.0	\$0.00
INDEPENDENT LIVING WAIVER	\$0.00	0	\$0.00	0	0.0	\$0.00
FAMILY CARE GIVING WAIVER BRAIN INJURY WAIVER	\$0.00 \$0.00	0 0	\$0.00 \$0.00	0	0.0	\$0.00 \$0.00
DRAIN INJON'T WAIVEN	50.00	0	50.00	U	0.0	30.00
REHAB AND SPECIALTY SERVICES	\$15,820.33	427 *	\$37.05	935	2.2	\$16.92
AUDIOLOGY SERVICES	\$45.00	1	\$45.00	60	60.0	\$0.75
OPTOMETRIC SERVICES	\$228.99	2	\$114.50	7	3.5	\$32.71
DURABLE MEDICAL EQUIPMENT	\$14,132.15	7	\$2,018.88	356	50.9	\$39.70
AMBULANCE SERVICES	\$1,205.75	2	\$602.88	37	18.5	\$32.59
REHABILITATION CENTER	\$0.00	0	\$0.00	0	0.0	\$0.00
HOSPICE	\$0.00	0	\$0.00	0	0.0	\$0.00
NON-EMERGENCY TRANS	\$29.57	414	\$0.07	468	1.1	\$0.06
NON-PARTICIPATING PROV COMPREHENSIVE DAY REHAB	\$0.00 \$0.00	0 0	\$0.00 \$0.00	0	0.0	\$0.00 \$0.00
DISEASE MANAGEMENT	\$178.87	1	\$178.87	7	7.0	\$25.55
	927.0.07		<u> </u>		7.0	<b>723.33</b>
BUY-IN PREMIUMS	\$0.00	0 **	\$0.00			
PART-A	\$0.00	0	\$0.00			
PART-B	\$0.00	0	\$0.00			
MENTAL HEALTH SERVICES	\$599,220.17	566 *	\$1,058.69	14,972	26.5	\$40.02
PRIVATE HOME ICF/ID	\$0.00	0	\$0.00	0	0.0	\$0.00
ID/DD WAIVER	\$39,732.58	14	\$2,838.04	1,253	89.5	\$31.71
PSYCH REHAB-PRIVATE CSTAR - PRIVATE	\$4,027.82	6	\$671.30	126	21.0	\$31.97
TARGETED CASE MANAGEMENT	\$1,898.44 \$51,762.24	2 200	\$949.22 \$258.81	77 5,991	38.5 30.0	\$24.66 \$8.64
COMMUNITY SUPPORT WAIVER	\$47,377.48	200	\$2,368.87	5,780	289.0	\$8.20
CERT COMM BEHAV HLTH CLINC	\$454,421.61	357	\$1,272.89	1,745	4.9	\$260.41
PRIVATE PSYCH CARE UNDER AGE 22	\$0.00	0	\$0.00	0	0.0	\$0.00
STATE INSTITUTIONS	\$9,944.64	64 *	\$155.39	1,151	18.0	\$8.64
ICF/INTELLECTUAL DISABILITIES	\$0.00	0	\$0.00	0	0.0	\$0.00
MENTAL HOSPITAL	\$0.00	0	\$0.00	0	0.0	\$0.00
PSYCH CARE UNDER AGE 22 PSYCH REHAB-PUBLIC	\$0.00 \$0.00	0   0	\$0.00 \$0.00	0	0.0	\$0.00 \$0.00
CSTAR - PUBLIC	\$0.00	0	\$0.00	0	0.0	\$0.00
TARGETED CASE MANAGEMENT	\$9,944.64	64	\$155.39	1,151	18.0	\$8.64
FSD CASE MANAGEMENT	\$0.00	0	\$0.00	0	0.0	\$0.00
EPSDT SERVICES	\$338.910.49	428 *	\$791.85	22.278	52.1	\$15.21
EPSDT SCREENINGS	\$171,154.01	62	\$2,760.55	9,614	155.1	\$17.80
EPSDT REFERRAL SERVICES	\$167,756.48	385	\$435.73	12,664	32.9	\$13.25
EPSDT TARGETED CASE MGMT	\$0.00	0	\$0.00	0	0.0	\$0.00
MANAGED CARE PREMIUMS	\$8,308,703.20	28,418 *	\$292.37			
TOTAL						
TOTAL	\$12,018,445.77	28,646 *	\$419.55			

<sup>\*</sup> Unduplicated total.

<sup>\*\*</sup> Recipients are not added to the total.

### ELIGIBILITY CATEGORY: TICKET TO WORK - PREMIUM NUMBER OF ELIGIBLES ENROLLED ON 11/30/22: 1,706

OUTPATIENT         \$317,774.97         484         \$656.56         5,933         12.3           DENTAL SERVICES         \$3,360.84         24 *         \$140.04         53         2.2           PHARMACY         \$506,569.59         493 *         \$1,027.52         11,747         23.8           PART D - COPAYS         \$1,539.58         295 *         \$5.22         2,208         7.5           PHYSICIAN RELATED         \$250.098.47         1,041 *         \$240.25         8,763         8.4           PHYSICIAN         \$909.10         15         \$60.61         19         1.3           CLINIC         \$181,672.38         896         \$202.76         7,744         8.6           FAMILY PLANNING         \$641.25         11         \$58.30         13         1.2           X-RAY AND LAB         \$7,000.16         98         \$71.43         293         3.0           NURSE PRACTITIONER         \$326.48         4         \$81.62         2         0.5           PODIATRY         \$1,857.52         52         \$35.72         61         1.2           CRNA SERVICES         \$0.00         0         \$0.00         0         0           RURAL HEALTH CLINICS         \$13,456.38		EXPENDITURES	RECIPIENTS	COST PER RECIPIENT	UNITS OF SERVICE	UNITS PER RECIPIENT	COST PER SERVICE
PMPATENT   \$150,080.42	NURSING FACILITIES	\$0.00	0 *	\$0.00	0	0.0	\$0.00
MPATENT	HOSDITALS	¢467.955.20	400 *	Ć0FC 7C	6.042	12.4	\$77.43
DUING   1,000   1,00			· · · · · · · · · · · · · · · · · · ·				\$77.43 \$1,376.88
PART P. COPAYS			······································				\$53.56
PARMACY							
ART D COPAYS  \$1539.8  295 * \$5.22 2.08  7.5  PHYSICAN REATED  \$250.098.47  CLINC  \$5181.672.38  896  \$500.61 19 13  CLINC  \$5181.672.38  896  \$500.61 11 550.61 19 13  CLINC  \$5181.672.38  896  \$500.76 7.744  8.6  FARMIT PANNING  \$541.25 11 553.30 13 1.2  ARAY AND LAB  \$500.01 98 5.700.01 98 5.71.53  ARAY AND LAB  \$500.00 0 0 0 0 0 0 0 0 0 0 0 0 0 0 0 0 0	DENTAL SERVICES	\$3,360.84	24 *	\$140.04	53	2.2	\$63.41
PHYSICIAN REATED	PHARMACY	\$506,569.59	493 *	\$1,027.52	11,747	23.8	\$43.12
PHYSICIAN   \$909.0   15   \$500.0   19   1.3   CUNIC   SURJECT-288   896   \$202.76   7.244   8.6   FAMILY PLANNING   \$511.75   18   \$58.30   12   FAMILY PLANNING   \$541.75   18   \$58.30   12   FAMILY PLANNING   \$540.75   18   \$58.30   12   FAMILY PLANNING   \$545.75   18   \$58.30   12   FAMILY PLANNING   \$545.81   14   \$58.30   2   FAMILY PLANNING   \$540.81   14   \$58.30   2   FAMILY PLANNING   \$540.81   14   \$59.30   10   FAMILY PLANNING   \$540.81   14   \$59.30   16   FAMILY PLANNING   \$540.82   13   FAMILY PLANNING   \$540.82   1	PART D - COPAYS	\$1,539.58	295 *	\$5.22	2,208	7.5	\$0.70
PHYSICIAN   \$909.0   15   \$500.0   19   1.3   CUNIC   SURJECT-288   896   \$202.76   7.244   8.6   FAMILY PLANNING   \$511.75   18   \$58.30   12   FAMILY PLANNING   \$541.75   18   \$58.30   12   FAMILY PLANNING   \$540.75   18   \$58.30   12   FAMILY PLANNING   \$545.75   18   \$58.30   12   FAMILY PLANNING   \$545.81   14   \$58.30   2   FAMILY PLANNING   \$540.81   14   \$58.30   2   FAMILY PLANNING   \$540.81   14   \$59.30   10   FAMILY PLANNING   \$540.81   14   \$59.30   16   FAMILY PLANNING   \$540.82   13   FAMILY PLANNING   \$540.82   1	PHYSICIAN RELATED	\$250.098.47	1.041 *	\$240.25	8.763	8.4	\$28.54
CLINIC STAIL, 17.238 896 5.02.76 7,744 8.6  FAMILY PAUNING 5641.25 11 5.58.20 12 1.2  KARAY AND LAB 75.00.016 98 571.43 293 3.0  KARAY AND LAB 75.00.016 98 571.43 293 3.0  CRIAN SERVICES 1.20.00 0 0 50.00 0 0 0 0 0 0 0 0 0 0 0 0 0							\$47.85
NAMAY AND LAB		\$181,672.38	896	\$202.76	7,744		\$23.46
NUMSE PRECUITORE							\$49.33
PODULTRY   \$185.752   52   535.72   61   12			· · · · · · · · · · · · · · · · · · ·				\$23.89
READ SERVICES   S0.00   O   S0.00   O   O   O   O   O   O   O   O   O							\$163.24 \$30.45
RIBAL HEALTH CUNICS   \$13,456.38	[[		T T				\$0.00
CASE MANAGEMENT   SO.00	[[						\$83.58
PSYCHOLOGIST SERVICES	[						\$0.00
INHOME SERVICES			129				\$121.40
HOME HEALTH SERVICES	PSYCHOLOGIST SERVICES	\$4,053.42	39	\$103.93	139	3.6	\$29.16
HOME HEALTH SERVICES \$3,059,64 3 \$1,1018,88 21 7.0 ADULT DAY HEALTH CARE \$4,659,18 3 \$1,553,06 1,107 369,0 AGE AND DISABLE WAVER \$1,595,71 2 \$579,86 219 109.5 PERSONAL CARE \$51,395,71 2 \$579,86 219 109.5 PERSONAL CARE \$51,395,71 2 \$579,86 219 109.5 PERSONAL CARE \$5213,552,40 125 \$1,708,42 39,403 315,2 AID SWAVER \$0,00 0 \$0,00 0 0 0 0 0 0 0 0 0 0 0 0 0	IN-HOME SERVICES	\$235,338.77	131 *	\$1,796.48	43,554	332.5	\$5.40
ADULT DAY HEATH CARE A 659.18 A SE 15.597.71 A SE 2.797.86 A 219 A 10.5 PERSONAL CARE S11.552.40 A 125 A 1125 A 1126 A 1125 A 1126 A 1125 A 1126 A 11			······································			T T	\$145.70
PERSONAL CARE	ADULT DAY HEALTH CARE	\$4,659.18	3	\$1,553.06	1,107	369.0	\$4.21
AIDS WANVER	AGED AND DISABLED WAIVER				219	109.5	\$7.29
PHYSICAL DISABLE WAIVER			······································				\$5.42
INDEPENDENT LUTING WAIVER   \$12,471.84   9							\$0.00
FAMILY CARE GIVING WAIVER							\$0.00
BRAIN INJURY WAIVER         \$0.00         0         \$0.00         0         0.0           REHAB AND SPECIALTY SERVICES         \$95,029.55         \$2.37.*         \$41.34         22,511         9.7           AUDIOLOGY SERVICES         \$32.59         3         \$10.86         6         2.0           OPTOMETRIC SERVICES         \$4.790.75         \$6         \$85.55         \$132         2.4           DURABLE MEDICAL EQUIPMENT         \$2.90.25.14         \$156         \$18.606         \$1.684         \$10.22           AMBULANCE SERVICES         \$10.705.40         34         \$314.86         \$57         \$16.4           REHABILITATION CENTER         \$133.70         1         \$131.70         32         32.0           HOSPICE         \$11.279.39         1         \$131.723.39         71         71.0           NON-PARTICIPATING PROY         \$0.00         0         0.00         0         0.00           COMPREHENSIVE DAY REHAB         \$0.00         0         \$0.00         0         0.0           DISASA MANAGEMENT         \$129.42         3         \$43.14         5         1.7           BUYIN PREMIUMS         \$0.00         0         0         0.0         0           PART-B <td></td> <td></td> <td>······</td> <td></td> <td></td> <td></td> <td>\$4.45 \$0.00</td>			······				\$4.45 \$0.00
AUDICLOGY SERVICES							\$0.00
AUDICLOGY SERVICES	DEHAR AND SDECIALTY SERVICES	\$96.202.95	2 227 *	¢/11 2/	22 511	0.7	\$4.27
OPTOMETRIC SERVICES         \$4.790,75         56         \$85.55         133         2.4           DURABLE MEDICAL EQUIPMENT         \$2.90,25,14         156         \$188.06         16.884         108.2           AMBULANCE SERVICES         \$10,705.40         34         \$314.86         \$57         16.4           REHABULTATION CENTER         \$131.70         1         \$131.70         32         32.0           HOSPICE         \$112,79.39         1         \$112.79.39         71         71.0           NON-EMERGENCY TRANS         \$40,108.56         2.321         \$17.28         4.823         2.1           NON-PARTICIPATING PROV         \$0.00         0         \$0.00         0         0.0           COMPREHENSIVE DAY REHAB         \$0.00         0         \$0.00         0         0.0           DISEASE MANAGEMENT         \$129.42         3         \$43.14         5         1.7           BUYIN PREMIUMS         \$0.00         0         \$0.00         \$0.00         \$0.00           PART-B         \$0.00         0         \$0.00         \$0.00         \$1.7           BUYIN PREMIUMS         \$0.00         0         \$0.00         \$0.00         \$0.00         \$0.00         \$0.00 <t< td=""><td></td><td></td><td>······································</td><td></td><td>1</td><td></td><td>\$5.43</td></t<>			······································		1		\$5.43
DURABLE MEDICAL EQUIPMENT   \$29,025,14   156   \$186,06   16,884   108,2   AMBULANCE SENUCES   \$10,705,40   34   \$314,86   \$557   16,4   REHABILITATION CENTER   \$131,70   1   \$131,70   32   32,0   HOSPICE   \$11,279,39   1   \$11,279,39   71   71,0   MON-EMERGENCY TRANS   \$40,185,56   2,321   \$17,28   4,823   2,1   NON-PARTICIPATING PROV   \$0,00   0   \$0,00   0   0,0   COMPREHENSE DAY REHAB   \$50,00   0   \$50,00   0   0,0   DISASE MANAGEMENT   \$12,942   3   \$43,14   5   1,7   BUY-IN PREMIUMS   \$50,00   0   \$50,00   0   \$60,00   FART-B   \$50,00   0   \$50,00   \$60,00   \$60,00   FART-B   \$50,00   0   \$50,00   \$60,00   \$60,00   FART-B   \$60,00   \$60,00   \$60,00   \$60,00   \$60,00   \$60,00   FART-B   \$60,00   \$6							\$36.02
REHABILITATION CENTER	<u> </u>		······································				\$1.72
HOSPICE	AMBULANCE SERVICES	\$10,705.40	34	\$314.86	557	16.4	\$19.22
NON-EMERGENCY TRANS   \$40,08.56   \$2,321   \$17,28   4,823   \$2,1   NON-PARTICIPATING PROV   \$0,00   0   \$0,00   0   0   0   0   0   0   0   0   0	REHABILITATION CENTER	\$131.70	1	\$131.70	32	32.0	\$4.12
NON-PARTICIPATING PROV   S0.00	[						\$158.86
COMPREHENSIVE DAY REHAB   S0.00	[						\$8.32
DISEASE MANAGEMENT			······		T	·····	\$0.00 \$0.00
PART-A							\$25.88
PART-A	DILV IN DEFMURAC	¢0.00	0 **	\$0.00			
PART-B			· · · · · · · · · · · · · · · · · · ·				
PRIVATE HOME ICF/ID	[		·				
PRIVATE HOME ICF/ID	MENTAL HEALTH SERVICES	\$2,858,944.78	582 *	\$4,912.28	92,798	159.5	\$30.81
PSYCH REHAB-PRIVATE	<u> </u>		· · · · · · · · · · · · · · · · · · ·		1		\$0.00
CSTAR - PRIVATE         \$245.40         1         \$245.40         4         4.0           TARGETED CASE MANAGEMENT         \$120,009.60         339         \$354.01         13,890         41.0           COMMUNITY SUPPORT WAIVER         \$257,254.67         72         \$3,572.98         21,574         299.6           CERT COMM BEHAV HLTH CLINC         \$221,682.98         204         \$1,086.68         849         4.2           PRIVATE PSYCH CARE UNDER AGE 22         \$0.00         0         \$0.00         0         0           STATE INSTITUTIONS         \$19,422.72         64 *         \$303.48         2.248         35.1           ICF/INTELLECTUAL DISABILITIES         \$0.00         0         \$0.00         0         0.0           MENTAL HOSPITAL         \$0.00         0         \$0.00         0         0.0           PSYCH CARE UNDER AGE 22         \$0.00         0         \$0.00         0         0.0           PSYCH CARE UNDER AGE 22         \$0.00         0         \$0.00         0         0.0           PSYCH CARE UNDER AGE 22         \$0.00         0         \$0.00         0         0.0           CSTAR - PUBLIC         \$0.00         0         \$0.00         0         0.0	[	\$2,237,007.79	218	\$10,261.50	56,126	257.5	\$39.86
TARGETED CASE MANAGEMENT         \$120,009.60         339         \$354.01         13,890         41.0           COMMUNITY SUPPORT WAIVER         \$257,254.67         72         \$3,572.98         21,574         299.6           CERT COMM BEHAV HLTH CLINC         \$221,682.98         204         \$1,086.68         849         4.2           PRIVATE PSYCH CARE UNDER AGE 22         \$0.00         0         \$0.00         0         0.0           STATE INSTITUTIONS         \$19,422.72         64 *         \$303.48         2,248         35.1           ICF/INTELLECTUAL DISABILITIES         \$0.00         0         \$0.00         0         0.0           MENTAL HOSPITAL         \$0.00         0         \$0.00         0         0.0           PSYCH CARE UNDER AGE 22         \$0.00         0         \$0.00         0         0.0           PSYCH REHAB-PUBLIC         \$0.00         0         \$0.00         0         0.0           CSTAR - PUBLIC         \$0.00         0         \$0.00         0         0.0           CSTAR - PUBLIC         \$0.00         0         \$0.00         0         0.0           TARGETED CASE MANAGEMENT         \$19,422.72         64         \$303.48         2.248         35.1	<u> </u>						\$64.07
COMMUNITY SUPPORT WAIVER         \$257,254,67         72         \$3,572,98         21,574         299,6           CERT COMM BEHAV HITH CLINC         \$221,682,98         204         \$1,086,68         849         4.2           PRIVATE PSYCH CARE UNDER AGE 22         \$0,00         0         \$0,00         0         0.0           STATE INSTITUTIONS         \$19,422,72         64 *         \$303,48         2,248         35.1           ICF/INTELLECTUAL DISABILITIES         \$0,00         0         \$0,00         0         0.0           MENTAL HOSPITAL         \$0,00         0         \$0,00         0         0.0           PSYCH CARE UNDER AGE 22         \$0,00         0         \$0,00         0         0.0           PSYCH REHAB-PUBLIC         \$0,00         0         \$0,00         0         0.0           CSTAR - PUBLIC         \$0,00         0         \$0,00         0         0.0           TARGETED CASE MANAGEMENT         \$19,422,72         64         \$303,48         2,248         35.1           FSD CASE MANAGEMENT         \$0,00         0         \$0.00         0         0         0         0           EPSDT SERVICES         \$1,724,45         7*         \$246,35         113 <td< td=""><td>[</td><td></td><td></td><td></td><td></td><td></td><td>\$61.35</td></td<>	[						\$61.35
CERT COMM BEHAV HLTH CLINC   \$221,682.98   204   \$1,086.68   849   4.2     PRIVATE PSYCH CARE UNDER AGE 22   \$0.00   0   \$0.00   0     STATE INSTITUTIONS   \$19,422.72   64 * \$303.48   2.248   35.1     ICF/INTELLECTUAL DISABILITIES   \$0.00   0   \$0.00   0   0.0     MENTAL HOSPITAL   \$0.00   0   \$0.00   0   0.0     PSYCH CARE UNDER AGE 22   \$0.00   0   \$0.00   0   0.0     PSYCH REHAB-PUBLIC   \$0.00   0   \$0.00   0   0.0     PSYCH REHAB-PUBLIC   \$0.00   0   \$0.00   0   0.0     TARGETED CASE MANAGEMENT   \$19,422.72   64   \$303.48   2.248   35.1     FSD CASE MANAGEMENT   \$0.00   0   \$0.00   0   0.0     EPSDT SERVICES   \$1,724.45   7 * \$246.35   113   16.1     E PSDT SCREENINGS   \$0.00   0   \$0.00   0   0.0     EPSDT REFERRAL SERVICES   \$1,724.45   7 * \$246.35   113   16.1     E PSDT TARGETED CASE MGMT   \$0.00   0   \$0.00   0   0.0     EPSDT TARGETED CASE MGMT   \$0.00   0   \$0.00   0   0.0     EPSDT TARGETED CASE MGMT   \$0.00   0   \$0.00   0   0.0     EPSDT TARGETED CASE MGMT   \$0.00   0   \$0.00   0   0.0     EPSDT TARGETED CASE MGMT   \$0.00   0   \$0.00   0   0.0     EPSDT TARGETED CASE MGMT   \$0.00   0   \$0.00   0   0.0     EPSDT TARGETED CASE MGMT   \$0.00   0   \$0.00   0   0.0     EPSDT TARGETED CASE MGMT   \$0.00   0   \$0.00   0   0.0     EPSDT TARGETED CASE MGMT   \$0.00   0   \$0.00   0   0.0     EPSDT TARGETED CASE MGMT   \$0.00   0   \$0.00   0   0.0     EPSDT TARGETED CASE MGMT   \$0.00   0   \$0.00   0   0.0     EPSDT TARGETED CASE MGMT   \$0.00   0   \$0.00   0   0.0     EPSDT TARGETED CASE MGMT   \$0.00   0   \$0.00   0   0.0     EPSDT TARGETED CASE MGMT   \$0.00   0   \$0.00   0   0.0     EPSDT TARGETED CASE MGMT   \$0.00   0   0.0     EPSDT TARGET	]		· · · · · · · · · · · · · · · · · · ·		1		\$8.64 \$11.92
PRIVATE PSYCH CARE UNDER AGE 22   \$0.00   0   \$0.00   0   0.0	[						\$261.11
ICF/INTELLECTUAL DISABILITIES   \$0.00   0   \$0.00   0   0.0     MENTAL HOSPITAL   \$0.00   0   \$0.00   0   0.0     PSYCH CARE UNDER AGE 22   \$0.00   0   \$0.00   0   0.0     PSYCH REHAB-PUBLIC   \$0.00   0   \$0.00   0   0.0     CSTAR - PUBLIC   \$0.00   0   \$0.00   0   0.0     TARGETED CASE MANAGEMENT   \$19,422.72   64   \$303.48   2,248   35.1     FSD CASE MANAGEMENT   \$0.00   0   \$0.00   0   0.0      EPSDT SERVICES   \$1,724.45   7 * \$246.35   113   16.1     EPSDT SCREENINGS   \$0.00   0   \$0.00   0     EPSDT REFERRAL SERVICES   \$1,724.45   7   \$246.35   113   16.1     EPSDT TARGETED CASE MGMT   \$0.00   0   \$0.00   0     COLUMN			1				\$0.00
ICF/INTELLECTUAL DISABILITIES   \$0.00   0   \$0.00   0   0.0     MENTAL HOSPITAL   \$0.00   0   \$0.00   0   0.0     PSYCH CARE UNDER AGE 22   \$0.00   0   \$0.00   0   0.0     PSYCH REHAB-PUBLIC   \$0.00   0   \$0.00   0   0.0     CSTAR - PUBLIC   \$0.00   0   \$0.00   0   0.0     TARGETED CASE MANAGEMENT   \$19,422.72   64   \$303.48   2,248   35.1     FSD CASE MANAGEMENT   \$0.00   0   \$0.00   0   0.0      EPSDT SERVICES   \$1,724.45   7 * \$246.35   113   16.1     EPSDT SCREENINGS   \$0.00   0   \$0.00   0     EPSDT REFERRAL SERVICES   \$1,724.45   7   \$246.35   113   16.1     EPSDT TARGETED CASE MGMT   \$0.00   0   \$0.00   0     COLUMN	STATE INSTITUTIONS	¢10 422 72	C1 *	\$202.40	2 240	2F 1	\$8.64
MENTAL HOSPITAL         \$0.00         0         \$0.00         0         0.0           PSYCH CARE UNDER AGE 22         \$0.00         0         \$0.00         0         0.0           PSYCH REHAB-PUBLIC         \$0.00         0         \$0.00         0         0.0           CSTAR - PUBLIC         \$0.00         0         \$0.00         0         0.0           TARGETED CASE MANAGEMENT         \$19,422.72         64         \$303.48         2,248         35.1           FSD CASE MANAGEMENT         \$0.00         0         \$0.00         0         0.0           EPSDT SERVICES         \$1,724.45         7*         \$246.35         113         16.1           EPSDT SCREENINGS         \$0.00         0         \$0.00         0         0.0           EPSDT REFERRAL SERVICES         \$1,724.45         7         \$246.35         113         16.1           EPSDT TARGETED CASE MGMT         \$0.00         0         \$0.00         0         0.0	[						\$0.00
PSYCH CARE UNDER AGE 22         \$0.00         0         \$0.00         0         0.0           PSYCH REHAB-PUBLIC         \$0.00         0         \$0.00         0         0.0           CSTAR - PUBLIC         \$0.00         0         \$0.00         0         0.0           TARGETED CASE MANAGEMENT         \$19,422.72         64         \$303.48         2,248         35.1           FSD CASE MANAGEMENT         \$0.00         0         \$0.00         0         0.0           EPSDT SERVICES         \$1,724.45         7 *         \$246.35         113         16.1           EPSDT SCREENINGS         \$0.00         0         \$0.00         0         0.0           EPSDT REFERRAL SERVICES         \$1,724.45         7         \$246.35         113         16.1           EPSDT TARGETED CASE MIGMT         \$0.00         0         \$0.00         0         0.0							\$0.00
CSTAR - PUBLIC         \$0.00         0         \$0.00         0         0.0           TARGETED CASE MANAGEMENT         \$19,422.72         64         \$303.48         2,248         35.1           FSD CASE MANAGEMENT         \$0.00         0         \$0.00         0         0.0           EPSDT SERVICES         \$1,724.45         7 *         \$246.35         113         16.1           EPSDT SCREENINGS         \$0.00         0         \$0.00         0         0         0           EPSDT REFERRAL SERVICES         \$1,724.45         7         \$246.35         113         16.1           EPSDT TARGETED CASE MIGMT         \$0.00         0         \$0.00         0         0							\$0.00
TARGETED CASE MANAGEMENT         \$19,422.72         64         \$303.48         2,248         35.1           FSD CASE MANAGEMENT         \$0.00         0         \$0.00         0         0.00           EPSDT SERVICES         \$1,724.45         7 *         \$246.35         113         16.1           EPSDT SCREENINGS         \$0.00         0         \$0.00         0         0.0           EPSDT REFERRAL SERVICES         \$1,724.45         7         \$246.35         113         16.1           EPSDT TARGETED CASE MIGMT         \$0.00         0         \$0.00         0         0.0							\$0.00
FSD CASE MANAGEMENT         \$0.00         0         \$0.00         0         0.0           EPSDT SERVICES         \$1,724.45         7 *         \$246.35         113         16.1           EPSDT SCREENINGS         \$0.00         0         \$0.00         0         0.0           EPSDT REFERRAL SERVICES         \$1,724.45         7         \$246.35         113         16.1           EPSDT TARGETED CASE MGMT         \$0.00         0         \$0.00         0         0.0							\$0.00
EPSDT SERVICES         \$1,724.45         7 *         \$246.35         113         16.1           EPSDT SCREENINGS         \$0.00         0         \$0.00         0         0.0           EPSDT REFERRAL SERVICES         \$1,724.45         7         \$246.35         113         16.1           EPSDT TARGETED CASE MGMT         \$0.00         0         \$0.00         0         0         0							\$8.64 \$0.00
EPSDT SCREENINGS         \$0.00         0         \$0.00         0         0.0           EPSDT REFERRAL SERVICES         \$1,724.45         7         \$246.35         113         16.1           EPSDT TARGETED CASE MGMT         \$0.00         0         \$0.00         0         0							
EPSDT REFERRAL SERVICES         \$1,724.45         7         \$246.35         113         16.1           EPSDT TARGETED CASE MGMT         \$0.00         0         \$0.00         0							\$15.26 \$0.00
EPSDT TARGETED CASE MGMT         \$0.00         0         \$0.00         0         0.0							\$15.26
MANAGED CARE PREMIUMS         \$0.00         0 *         \$0.00							\$0.00
	MANAGED CARE PREMIUMS	\$0.00	0 *	\$0.00			
TOTAL \$4,441,057.54 2,377 * \$1,868.35	TOTAL	\$4 441 057 54	2 377 *	\$1.868.35			

<sup>\*</sup> Unduplicated total.

<sup>\*\*</sup> Recipients are not added to the total.

### ELIGIBILITY CATEGORY: TICKET TO WORK - NON-PREMIUM NUMBER OF ELIGIBLES ENROLLED ON 11/30/22: 380

	EXPENDITURES	RECIPIENTS	COST PER RECIPIENT	UNITS OF SERVICE	UNITS PER RECIPIENT	COST PER SERVICE
NURSING FACILITIES	\$0.00	0 *	\$0.00	0	0.0	\$0.00
HOCDITALS	644443447	100 *	ά1 020 02	070	0.4	6442.62
HOSPITALS INPATIENT	\$111,134.17 \$53,849.64	108 *	\$1,029.02 \$13,462.41	978 21	9.1 5.3	\$113.63 \$2,564.27
OUTPATIENT	\$57,284.53	108	\$530.41	957	8.9	\$59.86
DENTAL SERVICES	\$933.86	5 *	\$186.77	11	2.2	\$84.90
PHARMACY	\$104,614.35	137 *	\$763.61	809	5.9	\$129.31
	3107,017.33	13,7	3703.01	805	3.3	3123.31
PART D - COPAYS	\$186.41	51 *	\$3.66	366	7.2	\$0.51
DILVOICIANI DEL ATED	¢64 206 04	220 *	¢266.55	2 200	14.3	¢10.62
PHYSICIAN RELATED PHYSICIAN	\$61,306.81 \$316.74	230 *	\$266.55 \$79.19	3,290	14.3 3.5	\$18.63 \$22.62
CLINIC	\$45,724.38	185	\$247.16	3,048	16.5	\$15.00
FAMILY PLANNING	\$0.00	0	\$0.00	0	0.0	\$0.00
X-RAY AND LAB	\$817.99	19	\$43.05	51	2.7	\$16.04
NURSE PRACTITIONER	\$0.00	0	\$0.00	0	0.0	\$0.00
PODIATRY	\$458.70	19	\$24.14	20	1.0	\$22.94
CRNA SERVICES RURAL HEALTH CLINICS	\$0.00	0 46	\$0.00 \$97.88	0 64	0.0	\$0.00
CASE MANAGEMENT	\$4,502.61 \$0.00	0	\$97.88	0	1.4	\$70.35 \$0.00
FED QUALIFIED HEALTH CARE	\$7,932.51	31	\$255.89	64	2.1	\$123.95
PSYCHOLOGIST SERVICES	\$1,553.88	9	\$172.65	29	3.2	\$53.58
IN-HOME SERVICES	\$59,594.71	32 *	\$1,862.33	11,179	349.3	\$5.33
HOME HEALTH SERVICES	\$693.53	1	\$693.53	7	7.0	\$99.08
ADULT DAY HEALTH CARE	\$1,737.84	1	\$1,737.84	557	557.0	\$3.12
AGED AND DISABLED WAIVER PERSONAL CARE	\$91.56 \$57,071.78	1 29	\$91.56 \$1,967.99	12 10,603	12.0 365.6	\$7.63 \$5.38
AIDS WAIVER	\$0.00	0	\$0.00	10,003	0.0	\$0.00
PHYSICAL DISABLED WAIVER	\$0.00	0	\$0.00	0	0.0	\$0.00
INDEPENDENT LIVING WAIVER	\$0.00	0	\$0.00	0	0.0	\$0.00
FAMILY CARE GIVING WAIVER	\$0.00	0	\$0.00	0	0.0	\$0.00
BRAIN INJURY WAIVER	\$0.00	0	\$0.00	0	0.0	\$0.00
DELLAD AND ODECIALTY CEDVICES	60.745.64	44 ¥	¢226.07	2.766	67.5	¢2.54
REHAB AND SPECIALTY SERVICES AUDIOLOGY SERVICES	\$9,715.64 \$0.00	41 *	\$236.97 \$0.00	2,766	67.5 0.0	\$3.51 \$0.00
OPTOMETRIC SERVICES	\$359.53	7	\$51.36	14	2.0	\$25.68
DURABLE MEDICAL EQUIPMENT	\$5.803.24	28	\$207.26	2,584	92.3	\$2.25
AMBULANCE SERVICES	\$3,552.87	10	\$355.29	168	16.8	\$21.15
REHABILITATION CENTER	\$0.00	0	\$0.00	0	0.0	\$0.00
HOSPICE	\$0.00	0	\$0.00	0	0.0	\$0.00
NON-EMERGENCY TRANS	\$0.00	0	\$0.00	0	0.0	\$0.00
NON-PARTICIPATING PROV COMPREHENSIVE DAY REHAB	\$0.00 \$0.00	0 0	\$0.00 \$0.00	0	0.0	\$0.00 \$0.00
DISEASE MANAGEMENT	\$0.00	1	\$0.00	0	0.0	\$0.00
						, , , , , , , , , , , , , , , , , , ,
BUY-IN PREMIUMS	\$0.00	0 **	\$0.00			
PART-A	\$0.00	0	\$0.00			
PART-B	\$0.00	0	\$0.00			
MENTAL HEALTH SERVICES	\$1,296,466.43	173 *	\$7,494.03	36,393	210.4	\$35.62
PRIVATE HOME ICF/ID	\$1,290,400.43	0	\$0.00	30,393	0.0	\$0.00
ID/DD WAIVER	\$1,093,610.31	97	\$11,274.33	23,968	247.1	\$45.63
PSYCH REHAB-PRIVATE	\$6,054.42	4	\$1,513.61	223	55.8	\$27.15
CSTAR - PRIVATE	\$601.64	1	\$601.64	68	68.0	\$8.85
TARGETED CASE MANAGEMENT	\$44,280.00	109	\$406.24	5,125	47.0	\$8.64
COMMUNITY SUPPORT WAIVER	\$71,571.97	14	\$5,112.28	6,709	479.2	\$10.67
CERT COMM BEHAV HLTH CLINC PRIVATE PSYCH CARE UNDER AGE 22	\$80,348.09 \$0.00	39 0	\$2,060.21 \$0.00	300	7.7	\$267.83 \$0.00
TRIVATE I STOTI CARE ONDER AGE 22	30.00	U	30.00		0.0	30.00
STATE INSTITUTIONS	\$6,765.12	24 *	\$281.88	783	32.6	\$8.64
ICF/INTELLECTUAL DISABILITIES	\$0.00	0	\$0.00	0	0.0	\$0.00
MENTAL HOSPITAL	\$0.00	0	\$0.00	0	0.0	\$0.00
PSYCH CARE UNDER AGE 22	\$0.00	0	\$0.00	0	0.0	\$0.00
PSYCH REHAB-PUBLIC	\$0.00	0	\$0.00	0	0.0	\$0.00
CSTAR - PUBLIC TARGETED CASE MANAGEMENT	\$0.00 \$6,765.12	0 24	\$0.00 \$281.88	783	0.0 32.6	\$0.00 \$8.64
FSD CASE MANAGEMENT	\$0.00	0	\$0.00	763	0.0	\$0.04 \$0.00
EPSDT SERVICES	\$334.69	1 *	\$334.69	1	1.0	\$334.69
EPSDT SCREENINGS	\$0.00	0	\$0.00	0	0.0	\$0.00
EPSDT REFERRAL SERVICES EPSDT TARGETED CASE MGMT	\$334.69	1	\$334.69	1	1.0	\$334.69
EFSUT TANGETED CASE IVIDIVIT	\$0.00	0	\$0.00	0	0.0	\$0.00
MANAGED CARE PREMIUMS	\$0.00	0 *	\$0.00			
TOTAL	\$1,651,052.19	337 *	\$4,899.26			

<sup>\*</sup> Unduplicated total.

<sup>\*\*</sup> Recipients are not added to the total.

### ELIGIBILITY CATEGORY: WOMEN WITH BREAST OR CERVICAL CANCER (BCCT) NUMBER OF ELIGIBLES ENROLLED ON 11/30/22: 2,251

HOSPITALS INPATIENT	\$7,161.42	1 *				
			\$7,161.42	4	4.0	\$1,790.36
	64 244 074 64	700 *	Å1 712 CE	40.200	444	6110.03
	\$1,214,974.61 \$270,085.29	709 * 24	\$1,713.65 \$11,253.55	10,208 226	14.4 9.4	\$119.02 \$1,195.07
OUTPATIENT	\$944,889.32	706	\$1,338.37	9,982	14.1	\$94.66
DENTAL SERVICES	\$5,628.44	22 *	\$255.84	69	3.1	\$81.57
PHARMACY	\$1,199,988.32	1,085 *	\$1,105.98	6,277	5.8	\$191.17
PART D - COPAYS	\$275.29	85 *	\$3.24	669	7.9	\$0.41
PHYSICIAN RELATED PHYSICIAN	\$533,134.77	1,434 *	\$371.78 \$87.90	14,936	10.4	\$35.69
CLINIC	\$1,406.41 \$417,880.09	16 1,279	\$326.72	14 13,267	10.4	\$100.46 \$31.50
FAMILY PLANNING	\$3,285.88	14	\$234.71	15,207	1.1	\$219.06
X-RAY AND LAB	\$29,932.73	245	\$122.17	930	3.8	\$32.19
NURSE PRACTITIONER	\$47.58	1	\$47.58	0	0.0	\$0.00
PODIATRY	\$1,596.68	31	\$51.51	27	0.9	\$59.14
CRNA SERVICES	\$0.00	0	\$0.00	0	0.0	\$0.00
RURAL HEALTH CLINICS CASE MANAGEMENT	\$21,346.78	167 0	\$127.83	158	1.0	\$135.11
FED QUALIFIED HEALTH CARE	\$0.00 \$55,425.82	231	\$0.00 \$239.94	0 497	0.0	\$0.00 \$111.52
PSYCHOLOGIST SERVICES	\$2,212.80	14	\$158.06	28	2.0	\$79.03
IN HOME SERVICES	6222.702.50	470 *	¢4.005.00	62.440	361.0	A- 4-
IN-HOME SERVICES HOME HEALTH SERVICES	\$322,793.56 \$2,589.88	173 * 10	\$1,865.86 \$258.99	62,449 36	361.0 3.6	\$5.17 \$71.94
ADULT DAY HEALTH CARE	\$5,341.00	1	\$5,341.00	702	702.0	\$7.61
AGED AND DISABLED WAIVER	\$8,003.05	9	\$889.23	1,093	121.4	\$7.32
PERSONAL CARE	\$306,315.31	160	\$1,914.47	60,492	378.1	\$5.06
AIDS WAIVER	\$0.00	0	\$0.00	0	0.0	\$0.00
PHYSICAL DISABLED WAIVER	\$0.00	0	\$0.00	0	0.0	\$0.00
INDEPENDENT LIVING WAIVER	\$544.32	1	\$544.32	126	126.0	\$4.32
FAMILY CARE GIVING WAIVER BRAIN INJURY WAIVER	\$0.00 \$0.00	0 0	\$0.00 \$0.00	0 0	0.0 0.0	\$0.00 \$0.00
REHAB AND SPECIALTY SERVICES	\$59,548.37	2,247 *	\$26.50	6,403	2.9	\$9.30
AUDIOLOGY SERVICES	\$108.59	2,247	\$27.15	6,403	1.0	\$27.15
OPTOMETRIC SERVICES	\$3,129.03	27	\$115.89	89	3.3	\$35.16
DURABLE MEDICAL EQUIPMENT	\$14,919.64	77	\$193.76	1,270	16.5	\$11.75
AMBULANCE SERVICES	\$8,970.26	20	\$448.51	269	13.5	\$33.35
REHABILITATION CENTER	\$0.00	0	\$0.00	0	0.0	\$0.00
HOSPICE	\$29,084.97	5	\$5,816.99	171	34.2	\$170.09
NON-EMERGENCY TRANS NON-PARTICIPATING PROV	\$1,771.29 \$0.00	2,246 0	\$0.79 \$0.00	4,516 0	2.0 0.0	\$0.39 \$0.00
COMPREHENSIVE DAY REHAB	\$0.00	0	\$0.00	0	0.0	\$0.00
DISEASE MANAGEMENT	\$1,564.59	8	\$195.57	84	10.5	\$18.63
DUV IN DESMUMS	¢0.00	0 **	¢0.00			
BUY-IN PREMIUMS PART-A	\$0.00 \$0.00	0 **	\$0.00 \$0.00			
PART-B	\$0.00	0	\$0.00			
MENTAL HEALTH SERVICES	\$47,710.36	56 *	\$851.97	532	9.5	\$89.68
PRIVATE HOME ICF/ID	\$0.00	0	\$0.00	0	0.0	\$0.00
ID/DD WAIVER	\$0.00	0	\$0.00	0	0.0	\$0.00
PSYCH REHAB-PRIVATE	\$3,847.07	1	\$3,847.07	103	103.0	\$37.35
CSTAR - PRIVATE	\$3,380.01	6	\$563.34	271	45.2	\$12.47
TARGETED CASE MANAGEMENT COMMUNITY SUPPORT WAIVER	\$0.00 \$0.00	0 0	\$0.00 \$0.00	0	0.0	\$0.00 \$0.00
CERT COMM BEHAV HLTH CLINC	\$40,483.28	49	\$826.19	158	3.2	\$256.22
PRIVATE PSYCH CARE UNDER AGE 22	\$0.00	0	\$0.00	0	0.0	\$0.00
STATE INSTITUTIONS	¢0.00	0.*	¢0.00		0.0	Ć0.00
ICF/INTELLECTUAL DISABILITIES	\$0.00 \$0.00	0 *	\$0.00 \$0.00	0	0.0	\$0.00 \$0.00
MENTAL HOSPITAL	\$0.00	0	\$0.00	0	0.0	\$0.00
PSYCH CARE UNDER AGE 22	\$0.00	0	\$0.00	0	0.0	\$0.00
PSYCH REHAB-PUBLIC	\$0.00	0	\$0.00	0	0.0	\$0.00
CSTAR - PUBLIC	\$0.00	0	\$0.00	0	0.0	\$0.00
TARGETED CASE MANAGEMENT FSD CASE MANAGEMENT	\$0.00 \$0.00	0 0	\$0.00 \$0.00	0 0	0.0 0.0	\$0.00 \$0.00
EPSDT SERVICES	\$2.400.93	9 *	\$266.77	11	1.2	\$218.27
EPSDT SCREENINGS	\$2,400.93	0	\$0.00	0	0.0	\$0.00
EPSDT REFERRAL SERVICES	\$2,400.93	9	\$266.77	11	1.2	\$218.27
EPSDT TARGETED CASE MGMT	\$0.00	Ō	\$0.00	0	0.0	\$0.00
MANAGED CARE PREMIUMS	\$0.00	0 *	\$0.00			
TOTAL	\$3,393,616.07	2,303 *	\$1,473.56			

<sup>\*</sup> Unduplicated total.

<sup>\*\*</sup> Recipients are not added to the total.

### ELIGIBILITY CATEGORY: PRESUMPTIVE ELIGIBILITY FOR KIDS NUMBER OF ELIGIBLES ENROLLED ON 11/30/22: 175

	EXPENDITURES	RECIPIENTS	COST PER RECIPIENT	UNITS OF SERVICE	UNITS PER RECIPIENT	COST PER SERVICE
NURSING FACILITIES	\$0.00	0 *	\$0.00	0	0.0	\$0.00
LOCDITALC	Å75.7C0.00	70.*	d4 000 44	272		<u> </u>
HOSPITALS INPATIENT	\$75,768.89 \$43,190.32	70 * 14	\$1,082.41 \$3,085.02	373 42	5.3 3.0	\$203.13 \$1,028.34
OUTPATIENT	\$32,578.57	60	\$542.98	331	5.5	\$98.42
	992,979,93		<u> </u>	332		930.12
DENTAL SERVICES	\$569.17	5 *	\$113.83	23	4.6	\$24.75
PHARMACY	\$25.443.58	99 *	\$257.01	221	2.2	\$115.13
FILANWACI	323,443.36	39	3237.01	221	2.2	3113.13
PART D - COPAYS	\$0.00	0 *	\$0.00	0	0.0	\$0.00
PHYSICIAN RELATED	\$91,808.55	219 *	\$419.22	2,052	9.4	\$44.74
PHYSICIAN	\$0.00	0	\$0.00	2,032	0.0	\$0.00
CLINIC	\$23,350.34	98	\$238.27	1,217	12.4	\$19.19
FAMILY PLANNING	\$660.74	5	\$132.15	5	1.0	\$132.15
X-RAY AND LAB	\$409.71	12	\$34.14	29	2.4	\$14.13
NURSE PRACTITIONER	\$0.00	0	\$0.00	0	0.0	\$0.00
PODIATRY CRNA SERVICES	\$0.00	0	\$0.00	0	0.0	\$0.00
CRNA SERVICES RURAL HEALTH CLINICS	\$0.00 \$4,157.13	0	\$0.00	0 24	0.0	\$0.00
CASE MANAGEMENT	\$4,157.13	31 0	\$134.10 \$0.00	0	0.8	\$173.21 \$0.00
FED QUALIFIED HEALTH CARE	\$63,029.73	87	\$724.48	773	8.9	\$81.54
PSYCHOLOGIST SERVICES	\$200.90	1	\$200.90	4	4.0	\$50.23
	2		1			
IN-HOME SERVICES	\$0.00	0 *	\$0.00	0	0.0	\$0.00
HOME HEALTH SERVICES	\$0.00	0	\$0.00	0	0.0	\$0.00
ADULT DAY HEALTH CARE AGED AND DISABLED WAIVER	\$0.00	0 0	\$0.00	0	0.0	\$0.00
PERSONAL CARE	\$0.00 \$0.00	0	\$0.00 \$0.00	0	0.0	\$0.00 \$0.00
AIDS WAIVER	\$0.00	0	\$0.00	0	0.0	\$0.00
PHYSICAL DISABLED WAIVER	\$0.00	0	\$0.00	0	0.0	\$0.00
INDEPENDENT LIVING WAIVER	\$0.00	0	\$0.00	0	0.0	\$0.00
FAMILY CARE GIVING WAIVER	\$0.00	0	\$0.00	0	0.0	\$0.00
BRAIN INJURY WAIVER	\$0.00	0	\$0.00	0	0.0	\$0.00
REHAB AND SPECIALTY SERVICES	\$2,260.69	631 *	\$3.58	1,608	2.6	\$1.41
AUDIOLOGY SERVICES	\$36.50	1	\$36.50	1,008	1.0	\$36.50
OPTOMETRIC SERVICES	\$302.82	3	\$100.94	6	2.0	\$50.47
DURABLE MEDICAL EQUIPMENT	\$0.00	0	\$0.00	0	0.0	\$0.00
AMBULANCE SERVICES	\$1,658.16	4	\$414.54	33	8.3	\$50.25
REHABILITATION CENTER	\$0.00	0	\$0.00	0	0.0	\$0.00
HOSPICE	\$0.00	0	\$0.00	0	0.0	\$0.00
NON-EMERGENCY TRANS	\$263.21	630	\$0.42	1,568	2.5	\$0.17
NON-PARTICIPATING PROV	\$0.00	0	\$0.00	0	0.0	\$0.00
COMPREHENSIVE DAY REHAB DISEASE MANAGEMENT	\$0.00 \$0.00	0 0	\$0.00 \$0.00	0	0.0	\$0.00 \$0.00
DISCASE MANAGEMENT	20.00		30.00		0.0	30.00
BUY-IN PREMIUMS	\$0.00	0 **	\$0.00			
PART-A PART-B	\$0.00	0 0	\$0.00			
PANI-D	\$0.00	U	\$0.00			
MENTAL HEALTH SERVICES	\$59,634.66	74 *	\$805.87	592	8.0	\$100.73
PRIVATE HOME ICF/ID	\$0.00	0	\$0.00	0	0.0	\$0.00
ID/DD WAIVER	\$0.00	0	\$0.00	0	0.0	\$0.00
PSYCH REHAB-PRIVATE CSTAR - PRIVATE	\$0.00	0	\$0.00	0	0.0	\$0.00
TARGETED CASE MANAGEMENT	\$4,817.28 \$760.32	3 4	\$1,605.76 \$190.08	303 88	101.0	\$15.90 \$8.64
COMMUNITY SUPPORT WAIVER	\$0.00	0	\$0.00	0	0.0	\$0.00
CERT COMM BEHAV HLTH CLINC	\$54,057.06	68	\$794.96	201	3.0	\$268.94
PRIVATE PSYCH CARE UNDER AGE 22	\$0.00	0	\$0.00	0	0.0	\$0.00
STATE INISTITUTIONS	60.00	^ +	ć0.00			40.00
STATE INSTITUTIONS  ICF/INTELLECTUAL DISABILITIES	\$0.00 \$0.00	0 *	\$0.00 \$0.00	0	0.0	\$0.00 \$0.00
MENTAL HOSPITAL	\$0.00	0	\$0.00	0	0.0	\$0.00
PSYCH CARE UNDER AGE 22	\$0.00	0	\$0.00	0	0.0	\$0.00
PSYCH REHAB-PUBLIC	\$0.00	0	\$0.00	0	0.0	\$0.00
CSTAR - PUBLIC	\$0.00	0	\$0.00	0	0.0	\$0.00
TARGETED CASE MANAGEMENT	\$0.00	0	\$0.00	0	0.0	\$0.00
FSD CASE MANAGEMENT	\$0.00	0	\$0.00	0	0.0	\$0.00
EPSDT SERVICES	\$40,092.00	334 *	\$120.04	374	1.1	\$107.20
EPSDT SCREENINGS	\$10,507.83	112	\$93.82	47	0.4	\$223.57
EPSDT REFERRAL SERVICES	\$29,584.17	275	\$107.58	327	1.2	\$90.47
EPSDT TARGETED CASE MGMT	\$0.00	0	\$0.00	0	0.0	\$0.00
MANAGED CARE PREMIUMS	\$0.00	0 *	\$0.00			
TOTAL	\$295,577.54	906 *	\$326.24			

<sup>\*</sup> Unduplicated total.

<sup>\*\*</sup> Recipients are not added to the total.

### ELIGIBILITY CATEGORY: INDEPENDENT FOSTER CARE CHILDREN AGE 18-26 NUMBER OF ELIGIBLES ENROLLED ON 11/30/22: 2,790

	EXPENDITURES	RECIPIENTS	COST PER RECIPIENT	UNITS OF SERVICE	UNITS PER RECIPIENT	COST PER SERVICE
NURSING FACILITIES	\$0.00	0 *	\$0.00	0	0.0	\$0.00
HOSPITALS	\$344,273.81	317 *	\$1,086.04	2,415	7.6	\$142.56
INPATIENT	\$184,693.64	23	\$8,030.16	117	5.1	\$1,578.58
OUTPATIENT	\$159,580.17	311	\$513.12	2,298	7.4	\$69.44
DENTAL SERVICES	\$3,310.41	14 *	\$236.46	53	3.8	\$62.46
PHARMACY	\$423,718.46	597 *	\$709.75	2,236	3.8	\$189.50
PART D - COPAYS	\$31.72	17 *	\$1.87	87	5.1	\$0.36
DIVICIONAL DEL ATER	44565000	500 #	4000			40.00
PHYSICIAN RELATED PHYSICIAN	\$156,507.91	563 *	\$277.99	6,432	11.4	\$24.33
CLINIC	\$294.39 \$110,563.23	3   425	\$98.13 \$260.15	5,727	1.0 13.5	\$98.13 \$19.31
FAMILY PLANNING	\$6,258.19	76	\$82.34	84	1.1	\$74.50
X-RAY AND LAB	\$5,554.25	67	\$82.90	303	4.5	\$18.33
NURSE PRACTITIONER	\$0.00	0	\$0.00	0	0.0	\$0.00
PODIATRY	\$1,243.75	6	\$207.29	9	1.5	\$138.19
CRNA SERVICES	\$0.00	0	\$0.00	0	0.0	\$0.00
RURAL HEALTH CLINICS	\$9,006.64	65	\$138.56	73	1.1	\$123.38
CASE MANAGEMENT	\$32.09	1	\$32.09	1	1.0	\$32.09
FED QUALIFIED HEALTH CARE	\$20,344.32	97	\$209.74	184	1.9	\$110.57
PSYCHOLOGIST SERVICES	\$3,211.05	16	\$200.69	48	3.0	\$66.90
IN-HOME SERVICES	\$3,951.12	2 *	\$1,975.56	808	404.0	\$4.89
HOME HEALTH SERVICES	\$0.00	0	\$0.00	0	0.0	\$0.00
ADULT DAY HEALTH CARE	\$0.00	0	\$0.00	0	0.0	\$0.00
AGED AND DISABLED WAIVER	\$0.00	0	\$0.00	0	0.0	\$0.00
PERSONAL CARE	\$3,951.12	2	\$1,975.56	808	404.0	\$4.89
AIDS WAIVER	\$0.00	0	\$0.00	0	0.0	\$0.00
PHYSICAL DISABLED WAIVER	\$0.00	0	\$0.00	0	0.0	\$0.00
INDEPENDENT LIVING WAIVER	\$0.00	0	\$0.00	0	0.0	\$0.00
FAMILY CARE GIVING WAIVER	\$0.00	0	\$0.00	0	0.0	\$0.00
BRAIN INJURY WAIVER	\$0.00	0	\$0.00	0	0.0	\$0.00
REHAB AND SPECIALTY SERVICES	\$21,115.47	1,598 *	\$13.21	2,775	1.7	\$7.61
AUDIOLOGY SERVICES	\$0.00	0	\$0.00	0	0.0	\$0.00
OPTOMETRIC SERVICES	\$1,220.46	12	\$101.71	29	2.4	\$42.08
DURABLE MEDICAL EQUIPMENT	\$1,416.60	8	\$177.08	96	12.0	\$14.76
AMBULANCE SERVICES	\$17,992.00	31	\$580.39	425	13.7	\$42.33
REHABILITATION CENTER	\$0.00	0	\$0.00	0	0.0	\$0.00
HOSPICE	\$0.00	0	\$0.00	0	0.0	\$0.00
NON-EMERGENCY TRANS	\$459.55	1,564	\$0.29	2,224	1.4	\$0.21
NON-PARTICIPATING PROV	\$0.00	0	\$0.00	0	0.0	\$0.00
COMPREHENSIVE DAY REHAB DISEASE MANAGEMENT	\$0.00 \$26.86	0 1	\$0.00 \$26.86	0	0.0	\$0.00 \$26.86
DISEASE MANAGEMENT	520.80		520.86		1.0	\$20.80
BUY-IN PREMIUMS	\$0.00	0 **	\$0.00			
PART-A	\$0.00	0	\$0.00			
PART-B	\$0.00	0	\$0.00			
MENTAL HEALTH SERVICES	\$2,762,069.49	262 *	\$10,542.25	47,375	180.8	\$58.30
PRIVATE HOME ICF/ID	\$0.00	0	\$0.00	0	0.0	\$0.00
ID/DD WAIVER	\$2,489,282.96	120	\$20,744.02	36,667	305.6	\$67.89
PSYCH REHAB-PRIVATE	\$26,563.98	5	\$5,312.80	255	51.0	\$104.17
CSTAR - PRIVATE	\$5,185.33	12	\$432.11	305	25.4	\$17.00
TARGETED CASE MANAGEMENT	\$63,063.36	114	\$553.19	7,299	64.0	\$8.64
COMMUNITY SUPPORT WAIVER CERT COMM BEHAV HLTH CLINC	\$23,524.94 \$154,448.92	6 130	\$3,920.82	2,273 576	378.8 4.4	\$10.35
PRIVATE PSYCH CARE UNDER AGE 22	\$0.00	0	\$1,188.07 \$0.00	0	0.0	\$268.14 \$0.00
STATE INSTITUTIONS	\$6,480.00	20 *	\$324.00	750	37.5	\$8.64
ICF/INTELLECTUAL DISABILITIES	\$0.00	0	\$0.00	0	0.0	\$0.00
MENTAL HOSPITAL	\$0.00	0	\$0.00	0	0.0	\$0.00
PSYCH CARE UNDER AGE 22	\$0.00	0	\$0.00	0	0.0	\$0.00
PSYCH REHAB-PUBLIC CSTAR - PUBLIC	\$0.00 \$0.00	0   0	\$0.00 \$0.00	0	0.0	\$0.00 \$0.00
TARGETED CASE MANAGEMENT	\$6,480.00	20	\$324.00	750	37.5	\$8.64
FSD CASE MANAGEMENT	\$0.00	0	\$0.00	0	0.0	\$0.00
EPSDT SERVICES	¢10 021 71	27 *	¢400.80	E 4F0	202.2	\$1.98
EPSDT SCREENINGS	\$10,821.71 \$0.00	0	\$400.80 \$0.00	5,458	202.2	\$1.98 \$0.00
EPSDT REFERRAL SERVICES	\$10,821.71	27	\$400.80	5,458	202.2	\$1.98
EPSDT TARGETED CASE MGMT	\$0.00	0	\$0.00	0	0.0	\$0.00
MANAGED CARE PREMIUMS	\$618,254.10	1.082 *	\$571.40			
TOTAL	\$4,350,534.20	2,071 * 1	\$2,100.69			

<sup>\*</sup> Unduplicated total.

<sup>\*\*</sup> Recipients are not added to the total.

#### ELIGIBILITY CATEGORY: SHOW ME HEALTHY BABIES NUMBER OF ELIGIBLES ENROLLED ON 11/30/22: 4,844

	EXPENDITURES	RECIPIENTS	COST PER RECIPIENT	UNITS OF SERVICE	UNITS PER RECIPIENT	COST PER SERVICE
NURSING FACILITIES	\$0.00	0 *	\$0.00	0	0.0	\$0.00
HOSPITALS	\$179,961.89	420 *	\$428.48	1,601	3.8	\$112.41
INPATIENT OUTPATIENT	\$125,306.74 \$54,655.15	19 408	\$6,595.09 \$133.96	1,521	4.2 3.7	\$1,566.33 \$35.93
OUTFAILENI	334,033.13	408	3133.90	1,321	3.7	333.33
DENTAL SERVICES	\$0.00	0 *	\$0.00	0	0.0	\$0.00
PHARMACY	¢120.2E2.92	022 *	¢120.29	2 116	2.3	¢E6.03
PHARIMACT	\$120,252.83	923 *	\$130.28	2,116	2.3	\$56.83
PART D - COPAYS	\$11.52	3 *	\$3.84	14	4.7	\$0.82
PHYSICIAN RELATED	\$135,703.15	658 *	\$206.24	5,879	8.9	\$23.08
PHYSICIAN	\$565.58	9	\$62.84	6	0.7	\$94.26
CLINIC FAMILY PLANNING	\$43,429.69	187	\$232.24	4,816	25.8	\$9.02
X-RAY AND LAB	\$31,236.30 \$6,938.33	120 65	\$260.30 \$106.74	194 291	1.6 4.5	\$161.01 \$23.84
NURSE PRACTITIONER	\$0.00	0	\$0.00	0	0.0	\$0.00
PODIATRY	\$0.00	0	\$0.00	0	0.0	\$0.00
CRNA SERVICES	\$0.00	0	\$0.00	0	0.0	\$0.00
RURAL HEALTH CLINICS	\$2,235.58	12	\$186.30	19	1.6	\$117.66
CASE MANAGEMENT	\$1,492.24	10	\$149.22	9	0.9	\$165.80
FED QUALIFIED HEALTH CARE	\$49,805.43	361	\$137.97	544	1.5	\$91.55
PSYCHOLOGIST SERVICES	\$0.00	0	\$0.00	0	0.0	\$0.00
IN-HOME SERVICES	\$1,202.94	1 *	\$1,202.94	246	246.0	\$4.89
HOME HEALTH SERVICES	\$0.00	0	\$0.00	0	0.0	\$0.00
ADULT DAY HEALTH CARE	\$0.00	0	\$0.00	0	0.0	\$0.00
AGED AND DISABLED WAIVER	\$0.00	0	\$0.00	0	0.0	\$0.00
PERSONAL CARE	\$1,202.94	1	\$1,202.94	246	246.0	\$4.89
AIDS WAIVER PHYSICAL DISABLED WAIVER	\$0.00	0	\$0.00	0	0.0	\$0.00
INDEPENDENT LIVING WAIVER	\$0.00 \$0.00	0 0	\$0.00 \$0.00	0	0.0	\$0.00 \$0.00
FAMILY CARE GIVING WAIVER	\$0.00	0	\$0.00	0	0.0	\$0.00
BRAIN INJURY WAIVER	\$0.00	0	\$0.00	0	0.0	\$0.00
REHAB AND SPECIALTY SERVICES	\$1,226.52	2,609 *	\$0.47	4,007	1.5	\$0.31
AUDIOLOGY SERVICES  OPTOMETRIC SERVICES	\$0.00 \$0.00	0	\$0.00	0	0.0	\$0.00 \$0.00
DURABLE MEDICAL EQUIPMENT	\$0.00	0 0	\$0.00 \$0.00	0	0.0	\$0.00
AMBULANCE SERVICES	\$279.74	1	\$279.74	29	29.0	\$9.65
REHABILITATION CENTER	\$0.00	0	\$0.00	0	0.0	\$0.00
HOSPICE	\$0.00	0	\$0.00	0	0.0	\$0.00
NON-EMERGENCY TRANS	\$281.52	2,609	\$0.11	3,951	1.5	\$0.07
NON-PARTICIPATING PROV	\$0.00	0	\$0.00	0	0.0	\$0.00
COMPREHENSIVE DAY REHAB DISEASE MANAGEMENT	\$0.00	0	\$0.00	27	0.0	\$0.00
DISEASE IVIANAGEWENT	\$665.26	2	\$332.63	21	13.5	\$24.64
BUY-IN PREMIUMS	\$0.00	0 **	\$0.00			
PART-A PART-B	\$0.00 \$0.00	0	\$0.00 \$0.00			
MENTAL HEALTH SERVICES	\$3.078.72	5 *	\$615.74	24	4.8	\$128.28
PRIVATE HOME ICF/ID	\$3,078.72	0	\$0.00	0	0.0	\$120.20
ID/DD WAIVER	\$0.00	0	\$0.00	0	0.0	\$0.00
PSYCH REHAB-PRIVATE	\$0.00	0	\$0.00	0	0.0	\$0.00
CSTAR - PRIVATE	\$0.00	0	\$0.00	0	0.0	\$0.00
TARGETED CASE MANAGEMENT	\$103.68	1	\$103.68	12	12.0	\$8.64
COMMUNITY SUPPORT WAIVER	\$0.00	0	\$0.00	0	0.0	\$0.00
CERT COMM BEHAV HLTH CLINC PRIVATE PSYCH CARE UNDER AGE 22	\$2,975.04 \$0.00	4 0	\$743.76 \$0.00	12	3.0	\$247.92 \$0.00
TRIVATE I STOTI CARE UNDER AGE 22	30.00		30.00		0.0	50.00
STATE INSTITUTIONS	\$0.00	0 *	\$0.00	0	0.0	\$0.00
ICF/INTELLECTUAL DISABILITIES	\$0.00	0	\$0.00	0	0.0	\$0.00
MENTAL HOSPITAL	\$0.00	0	\$0.00	0	0.0	\$0.00
PSYCH CARE UNDER AGE 22	\$0.00	0	\$0.00	0	0.0	\$0.00
PSYCH REHAB-PUBLIC CSTAR - PUBLIC	\$0.00 \$0.00	0 0	\$0.00 \$0.00	0	0.0	\$0.00 \$0.00
TARGETED CASE MANAGEMENT	\$0.00	0	\$0.00	0	0.0	\$0.00
FSD CASE MANAGEMENT	\$0.00	0	\$0.00	0	0.0	\$0.00
EPSDT SERVICES	\$3,736.72	43 *	\$86.90	37	0.9	\$100.99
EPSDT SCREENINGS	\$694.47	9	\$77.16	5	0.6	\$138.89
EPSDT REFERRAL SERVICES	\$3,042.25	36	\$84.51	32	0.9	\$95.07
EPSDT TARGETED CASE MGMT	\$0.00	0	\$0.00	0	0.0	\$0.00
MANAGED CARE PREMIUMS	\$1,434,965.51	3,361 *	\$426.95			

<sup>\*</sup> Unduplicated total.

<sup>\*\*</sup> Recipients are not added to the total.

#### ELIGIBILITY CATEGORY: ADULT EXPANSION NUMBER OF ELIGIBLES ENROLLED ON 11/30/22: 284,621

	EXPENDITURES	RECIPIENTS	COST PER RECIPIENT	UNITS OF SERVICE	UNITS PER RECIPIENT	COST PER SERVICE
NURSING FACILITIES	\$935,062.64	99 *	\$9,445.08	397	4.0	\$2,355.32
HOSPITALS	¢40,027,052,25	24.000 *	¢1 602 12	210 201	8.7	\$183.33
INPATIENT	\$40,037,052.25 \$26,407,580.96	24,990 * 2,548	\$1,602.12 \$10,364.04	218,391 27,263	10.7	\$183.33
OUTPATIENT	\$13,629,471.29	23,879	\$570.77	191,128	8.0	\$71.31
				-3-113		7.2.2
DENTAL SERVICES	\$27,627.54	142 *	\$194.56	292	2.1	\$94.61
PHARMACY	\$38,789,832.02	81,777 *	\$474.34	330,398	4.0	\$117.40
PART D - COPAYS	\$2,117.10	486 *	\$4.36	3,176	6.5	\$0.67
PHYSICIAN RELATED	\$9,222,473.72	29,134 *	\$316.55	272,806	9.4	\$33.81
PHYSICIAN	\$18,166.61	84	\$216.27	194	2.3	\$93.64
CLINIC	\$6,465,119.43	15,618	\$413.95	235,002	15.1	\$27.51
FAMILY PLANNING X-RAY AND LAB	\$541,809.96 \$184,226.41	5,915 1,588	\$91.60 \$116.01	6,242 6,602	1.1	\$86.80 \$27.90
NURSE PRACTITIONER	\$0.00	1,588	\$0.00	0,002	0.0	\$0.00
PODIATRY	\$40,464.23	171	\$236.63	282	1.6	\$143.49
CRNA SERVICES	\$0.00	0	\$0.00	0	0.0	\$0.00
RURAL HEALTH CLINICS	\$183,815.68	1,224	\$150.18	1,290	1.0	\$142.49
CASE MANAGEMENT	\$106.07	2	\$53.04	2	1.0	\$53.04
FED QUALIFIED HEALTH CARE	\$1,774,061.78	7,784	\$227.91	22,930	3.0	\$77.37
PSYCHOLOGIST SERVICES	\$14,703.55	102	\$144.15	262	2.6	\$56.12
IN-HOME SERVICES	\$1,281,407.49	834 *	\$1,536.46	260,866	312.8	\$4.91
HOME HEALTH SERVICES	\$12,472.00	31	\$402.32	709	22.9	\$17.59
ADULT DAY HEALTH CARE	\$3,052.00	1	\$3,052.00	400	400.0	\$7.63
AGED AND DISABLED WAIVER	\$0.00	0	\$0.00	0	0.0	\$0.00
PERSONAL CARE	\$1,265,883.49	802	\$1,578.41	259,757	323.9	\$4.87
AIDS WAIVER PHYSICAL DISABLED WAIVER	\$0.00	0 0	\$0.00	0	0.0	\$0.00
INDEPENDENT LIVING WAIVER	\$0.00 \$0.00	0	\$0.00 \$0.00	0	0.0	\$0.00 \$0.00
FAMILY CARE GIVING WAIVER	\$0.00	0	\$0.00	0	0.0	\$0.00
BRAIN INJURY WAIVER	\$0.00	0	\$0.00	0	0.0	\$0.00
REHAB AND SPECIALTY SERVICES	\$1,496,271.28	264,851 *	\$5.65	392,780	1.5	\$3.81
AUDIOLOGY SERVICES	\$97.31	5	\$19.46	8	1.6	\$12.16
OPTOMETRIC SERVICES	\$10,403.20	100	\$104.03	258	2.6	\$40.32
DURABLE MEDICAL EQUIPMENT	\$79,809.11	148	\$539.25	3,858	26.1	\$20.69
AMBULANCE SERVICES	\$1,283,412.80	1,818	\$705.95	39,240	21.6	\$32.71
REHABILITATION CENTER	\$0.00	0	\$0.00	0	0.0	\$0.00
HOSPICE NON-EMERGENCY TRANS	\$90,127.74	14	\$6,437.70	379	27.1	\$237.80
NON-PARTICIPATING PROV	\$31,372.72 \$0.00	264,570 0	\$0.12 \$0.00	348,988 0	1.3	\$0.09 \$0.00
COMPREHENSIVE DAY REHAB	\$0.00	0	\$0.00	0	0.0	\$0.00
DISEASE MANAGEMENT	\$1,048.40	14	\$74.89	49	3.5	\$21.40
BUY-IN PREMIUMS	\$0.00	0 **	\$0.00			
PART-A PART-B	\$0.00 \$0.00	0 0	\$0.00 \$0.00			
MENTAL HEALTH SERVICES PRIVATE HOME ICF/ID	\$9,108,822.98 \$0.00	8,375 * 0	\$1,087.62 \$0.00	200,866	24.0	\$45.35 \$0.00
ID/DD WAIVER	\$13,110.74	15	\$874.05	1,575	105.0	\$8.32
PSYCH REHAB-PRIVATE	\$657,131.18	193	\$3,404.82	5,750	29.8	\$114.28
CSTAR - PRIVATE	\$2,266,903.42	2,818	\$804.44	156,998	55.7	\$14.44
TARGETED CASE MANAGEMENT	\$78,995.74	222	\$355.84	9,091	41.0	\$8.69
COMMUNITY SUPPORT WAIVER	\$34,024.22	11	\$3,093.11	4,357	396.1	\$7.81
CERT COMM BEHAV HLTH CLINC	\$6,058,657.68	5,345	\$1,133.52	23,095	4.3	\$262.34
PRIVATE PSYCH CARE UNDER AGE 22	\$0.00	0	\$0.00	0	0.0	\$0.00
STATE INSTITUTIONS	\$13,219.20	66 *	\$200.29	1,530	23.2	\$8.64
ICF/INTELLECTUAL DISABILITIES	\$0.00	0	\$0.00	0	0.0	\$0.00
MENTAL HOSPITAL	\$0.00	0	\$0.00	0	0.0	\$0.00
PSYCH CARE UNDER AGE 22	\$0.00	0	\$0.00	0	0.0	\$0.00
PSYCH REHAB-PUBLIC CSTAR - PUBLIC	\$0.00 \$0.00	0 0	\$0.00 \$0.00	0	0.0	\$0.00 \$0.00
TARGETED CASE MANAGEMENT	\$13,219.20	66	\$200.29	1,530	23.2	\$8.64
FSD CASE MANAGEMENT	\$0.00	0	\$0.00	0	0.0	\$0.00
EPSDT SERVICES	\$315,416.51	869 *	\$362.96	4,816	5.5	\$65.49
EPSDT SCREENINGS	\$1,049.93	8	\$131.24	6	0.8	\$174.99
EPSDT REFERRAL SERVICES	\$314,366.58	865	\$363.43	4,810	5.6	\$65.36
EPSDT TARGETED CASE MGMT	\$0.00	0	\$0.00	0	0.0	\$0.00
MANAGED CARE PREMIUMS	\$138,804,958.21	261,475 *	\$530.85			
TOTAL	\$240,034,260.94	271,325 *	\$884.67			
			70007			

<sup>\*</sup> Unduplicated total.

<sup>\*\*</sup> Recipients are not added to the total.

**ELIGIBILITY CATEGORY: WOMEN'S HEALTH SERVICES** NUMBER OF ELIGIBLES ENROLLED ON 11/30/22: 12,353

	EXPENDITURES	RECIPIENTS	COST PER RECIPIENT	UNITS OF SERVICE	UNITS PER RECIPIENT	COST PEI SERVIC
NURSING FACILITIES	\$0.00	0 *	\$0.00	0	0.0	\$0.00
HOSPITALS	\$4.348.92	55 *	\$79.07	108	2.0	\$40.2
INPATIENT	\$0.00	0	\$0.00	0	0.0	\$0.0
OUTPATIENT	\$4,348.92	55	\$79.07	108	2.0	\$40.2
DENITAL CERVICES	¢0.00	0.*	¢0.00		0.0	ć0.0
DENTAL SERVICES	\$0.00	0 *	\$0.00	0	0.0	\$0.0
PHARMACY	\$11,131.71	265 *	\$42.01	313	1.2	\$35.5
PART D - COPAYS	\$7.75	8 *	\$0.97	13	1.6	\$0.6
PHYSICIAN RELATED	\$39,092.65	448 *	\$87.26	657	1.5	\$59.5
PHYSICIAN	\$0.00	0	\$0.00	0	0.0	\$0.0
CLINIC	\$3,692.04	49	\$75.35	73	1.5	\$50.5
FAMILY PLANNING	\$25,611.95	334	\$76.68	357	1.1	\$71.7
X-RAY AND LAB	\$4,419.60	52	\$84.99	179	3.4	\$24.6
NURSE PRACTITIONER PODIATRY	\$0.00	0	\$0.00	0	0.0	\$0.0
CRNA SERVICES	\$0.00 \$0.00	0 0	\$0.00 \$0.00	0	0.0	\$0.0 \$0.0
RURAL HEALTH CLINICS	\$325.53	5	\$65.11	3	0.6	\$0.0 \$108.5
CASE MANAGEMENT	\$0.00	0	\$0.00	0	0.0	\$0.0
FED QUALIFIED HEALTH CARE	\$5,043.53	44	\$114.63	45	1.0	\$112.0
PSYCHOLOGIST SERVICES	\$0.00	0	\$0.00	0	0.0	\$0.0
N HOME SERVICES	40.00	0 4	40.00			۸۵ -
HOME HEALTH SERVICES	\$0.00 \$0.00	0 *	\$0.00 \$0.00	0	0.0	\$0.0 \$0.0
ADULT DAY HEALTH CARE	\$0.00	0	\$0.00	0	0.0	\$0.0 \$0.0
AGED AND DISABLED WAIVER	\$0.00	0	\$0.00	0	0.0	\$0.0 \$0.0
PERSONAL CARE	\$0.00	0	\$0.00	0	0.0	\$0.0
AIDS WAIVER	\$0.00	0	\$0.00	0	0.0	\$0.0
PHYSICAL DISABLED WAIVER	\$0.00	0	\$0.00	0	0.0	\$0.0
INDEPENDENT LIVING WAIVER	\$0.00	0	\$0.00	Ō	0.0	\$0.0
FAMILY CARE GIVING WAIVER	\$0.00	0	\$0.00	0	0.0	\$0.0
BRAIN INJURY WAIVER	\$0.00	0	\$0.00	0	0.0	\$0.0
REHAB AND SPECIALTY SERVICES	\$0.00	0 *	\$0.00	0	0.0	\$0.0
AUDIOLOGY SERVICES	\$0.00	0	\$0.00	0	0.0	\$0.0
OPTOMETRIC SERVICES	\$0.00	0	\$0.00	0	0.0	\$0.0
DURABLE MEDICAL EQUIPMENT	\$0.00	0	\$0.00	0	0.0	\$0.0
AMBULANCE SERVICES	\$0.00	0	\$0.00	0	0.0	\$0.0
REHABILITATION CENTER	\$0.00	0	\$0.00	0	0.0	\$0.0
HOSPICE	\$0.00	0	\$0.00	0	0.0	\$0.0
NON-EMERGENCY TRANS	\$0.00	0	\$0.00	0	0.0	\$0.0
NON-PARTICIPATING PROV COMPREHENSIVE DAY REHAB	\$0.00 \$0.00	0	\$0.00 \$0.00	0	0.0	\$0.0 \$0.0
DISEASE MANAGEMENT	\$0.00	0	\$0.00	0	0.0	\$0.0 \$0.0
DLIV IN DDENMINAC	¢0.00	0 **	¢0.00			
BUY-IN PREMIUMS PART-A	\$0.00 \$0.00	0 ***	\$0.00 \$0.00			
PART-B	\$0.00	0	\$0.00			
MENTAL HEALTH SERVICES	\$0.00	0 *	\$0.00	0	0.0	\$0.0
PRIVATE HOME ICF/ID	\$0.00	0	\$0.00	0	0.0	\$0.0 \$0.0
ID/DD WAIVER	\$0.00	Ō	\$0.00	0	0.0	\$0.0
PSYCH REHAB-PRIVATE	\$0.00	0	\$0.00	0	0.0	\$0.0
CSTAR - PRIVATE	\$0.00	0	\$0.00	0	0.0	\$0.0
TARGETED CASE MANAGEMENT	\$0.00	0	\$0.00	0	0.0	\$0.0
COMMUNITY SUPPORT WAIVER	\$0.00	0	\$0.00	0	0.0	\$0.0
CERT COMM BEHAV HLTH CLINC PRIVATE PSYCH CARE UNDER AGE 22	\$0.00 \$0.00	0	\$0.00 \$0.00	0	0.0	\$0.0 \$0.0
STATE INSTITUTIONS	\$0.00	0 *	\$0.00	0	0.0	\$0.0
ICF/INTELLECTUAL DISABILITIES MENTAL HOSPITAL	\$0.00 \$0.00	0	\$0.00 \$0.00	0	0.0	\$0.0
PSYCH CARE UNDER AGE 22	\$0.00	0	\$0.00	0	0.0	\$0.0 \$0.0
PSYCH REHAB-PUBLIC	\$0.00	0	\$0.00	0	0.0	\$0.0
CSTAR - PUBLIC	\$0.00	0	\$0.00	0	0.0	\$0.0
TARGETED CASE MANAGEMENT	\$0.00	0	\$0.00	0	0.0	\$0.0
FSD CASE MANAGEMENT	\$0.00	0	\$0.00	0	0.0	\$0.0
PSDT SERVICES	\$0.00	0 *	\$0.00	0	0.0	\$0.0
EPSDT SCREENINGS	\$0.00	0	\$0.00	0	0.0	\$0.0
EPSDT REFERRAL SERVICES	\$0.00	0	\$0.00	0	0.0	\$0.0
EPSDT TARGETED CASE MGMT	\$0.00	0	\$0.00	0	0.0	\$0.0
MANAGED CARE PREMIUMS	\$0.00	0 *	\$0.00			
TOTAL	AF4 F04 00	740 *	470.00			
TOTAL	\$54,581.03	712 *	\$76.66			

\* Unduplicated total. \*\* Recipients are not added to the total.

Note: The number of eligibles enrolled on the last day of the month is a point in time count of eligibles active on that date.