

Family Support Division MO HealthNet Division

MONTHLY MANAGEMENT REPORT

September 2018

Missouri Department of Social Services Research and Data Analysis 221 W. High Street Jefferson City, MO 65101

TABLE OF CONTENTS

Glossary	y	Definition of Categories of Assistance and Types of MO HealthNet Services1
Figure	1	Map of the Department of Social Services Regions
TEMPO	RARY AS	SISTANCE
Figure	2	Temporary Assistance Families – 60-Month Trend 4
Figure	3	Temporary Assistance Payments – 60-Month Trend 4
Table	1	Statewide Summary 5
Table	1A	Drug Testing7
Table	2	Applications 8-9
Table	3	Families and Payments 10-11
Table	4	Families and Persons Receiving Cash
Table	5	Work Activities
Table	6	Reviews
MO HEA	ALTHNET	
Table	7	
	7	Statewide Eligibility Summary
Table	8	Statewide Eligibility Summary
Table Table		
	8	Eligibility by Region24-25
Table	8	Eligibility by Region
Table Table	8 9 10	Eligibility by Region
Table Table Table	8 9 10 10A	Eligibility by Region
Table Table Table Table	8 9 10 10A 11	Eligibility by Region
Table Table Table Table Table	8 9 10 10A 11 12	Eligibility by Region

Table	16	MHABD Non-Blind Applications for Persons 65+ Years of Age 86-87
Table	17	MHABD Blind Applications
Table	18	MO HealthNet for the Aged, Blind and Disabled
Table	19	Qualified Medicare Beneficiary92-93
Table	20	Specified Low-Income Medicare Beneficiary
Table	21	Reviews
Figure	4	MO HealthNet Recipients – 60-Month Trend
Figure	5	MO HealthNet Payments – 60-Month Trend
Table	22	MO HealthNet Recipients and Payments by Type of Service 104-125
Table	23	MO HealthNet Recipients and Payments by Eligibility Category 126-154
Table	24	Women's Health Services Recipients and Payments
FOOD S	TAMPS	
FOOD S	TAMPS 6	Food Stamp Households – 60-Month Trend
		Food Stamp Households – 60-Month Trend
Figure	6	·
Figure Figure	6 7	Food Stamp Benefits – 60-Month Trend
Figure Figure Table	6 7 25	Food Stamp Benefits – 60-Month Trend
Figure Figure Table Table	6 7 25 26	Food Stamp Benefits – 60-Month Trend
Figure Figure Table Table Table	6 7 25 26 27	Food Stamp Benefits – 60-Month Trend

NOTE

- Payment data is for informational purposes only and is not meant to provide an auditable account of expenditures.
- Observe caution in use of percentages when base for computations is small, especially if observations total less than 100.

GLOSSARY

DEFINITION OF CATEGORIES OF ASSISTANCE AND TYPES OF MO HEALTHNET SERVICES

AIDS Acquired Immune Deficiency Syndrome **BCCT Breast & Cervical Cancer Treatment**

BP Blind Pension

CHIP Children's Health Initiative Programs **CRNA** Certified Registered Nurse Anesthetist

CSTAR Comprehensive Substance Treatment and Rehabilitation

Community Work Experience Program/Alternative Work Experience Program CWEP/AWEP

Durable Medical Equipment DME DYS Division of Youth Services

FPSDT Early and Periodic Screening, Diagnosis and Treatment

Federally Facilitated Marketplace **FFM**

FSD Family Support Division

Homeless, Dependent, Neglected HDN

ICF/IID Intermediate Care Facilities for Individuals with Intellectual Disabilities

MHABD MO HealthNet for the Aged, Blind and Disabled

MHCC MO HealthNet for Children in Care

MHF MO HealthNet for Families MHK MO HealthNet for Kids

MOCDD Missouri Children with Developmental Disabilities MR/DD Mentally Retarded/Developmentally Disabled

NC Nursing Care - Cash program for recipients in practical or professional homes,

> domiciliary homes or boarding homes; NC-General Relief and NC-Aid to Blind Supplemental cases are included in the NC data and are not listed separately

PA **Public Assistance** PF Presumptive Eligibility

QMB Qualified Medicare Beneficiary

RCF Residential Care Facility

SAB Supplemental Aid to the Blind

Specified Low-Income Medicare Beneficiary SLMB

SNF Skilled Nursing Facility

Supplemental Security Income SSI

SSI-SP Supplemental Security Income and State Supplementation

SP State Supplementation Only **TCM Targeted Case Management** Transitional Employment Benefit TEB Transitional MO HealthNet TMH

TWHA Ticket to Work Health Assurance Program **UWHS** Uninsured Women's Health Services

Nursing Homes and Other Institutions directly reimbursed by MO HealthNet Vendor Cases

Figure 1

Department of Social Services

Regions

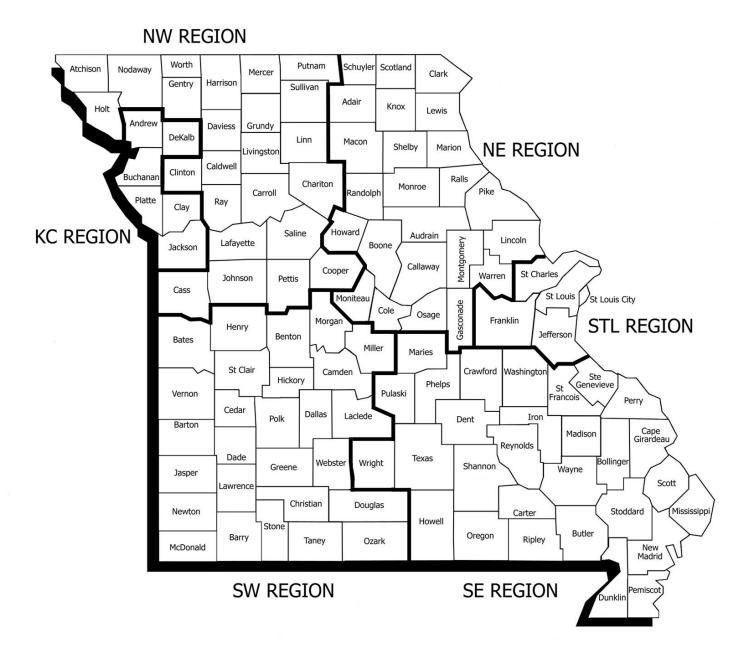




Figure 2
Temporary Assistance Families
60-Month Trend through September 2018



Figure 3
Temporary Assistance Payments
60-Month Trend through September 2018



TABLE 1 TEMPORARY ASSISTANCE SEPTEMBER 2018

	NUMBER OR AMOUNT SEP-2018	NUMBER OR AMOUNT AUG-2018	NUMBER OR AMOUNT JUL-2018	NUMBER OR AMOUNT SEP-2017	CHANGE FROM LAST MONTH	CHANGE FROM 2 MONTHS AGO	CHANGE FROM LAST YEAR
*** TEMPORARY ASSISTANCE							
APPLICATIONS RECEIVED	2,840	3,326	3,167	3,011	-14.6%	-10.3%	-5.7%
APPLICATIONS APPROVED	908	1,037	942	952	-12.4%	-3.6%	-4.6%
APPLICATIONS REJECTED	1,853	2,223	1,938	2,012	-16.6%	-4.4%	-7.9%
APPLICATIONS PENDING	1,614	1,655	1,731	1,566	-2.5%	-6.8%	3.1%
CASES CLOSED	967	1,105	1,095	1,157	-12.5%	-11.7%	-16.4%
CHILDREN ONLY RECEIVING CASH							
FAMILIES	5,206	5,218	5,239	5,639	-0.2%	-0.6%	-7.7%
CHILDREN	9,225	9,247	9,263	9,910	-0.2%	-0.4%	-6.9%
PAYMENTS	\$1,015,286	\$1,016,027	\$1,020,043	\$1,092,387	-0.1%	-0.5%	-7.1%
ONE DADENT DECEIVING CASH							
ONE PARENT RECEIVING CASH FAMILIES	4,834	4,845	4,903	5,892	-0.2%	-1.4%	-18.0%
CHILDREN	4,834 8,614	4,845 8,581		-	-0.2% 0.4%		
PARENTS/CARETAKERS	-	•	8,693	10,276			-16.2%
	4,838	4,848	4,906	5,895	-0.2%	-1.4%	-17.9%
PERSONS	13,452	13,429	13,599	16,171	0.2%		-16.8%
PAYMENTS	\$1,209,433	\$1,201,906	\$1,205,405	\$1,465,243	0.6%	0.3%	-17.5%
TWO PARENTS RECEIVING CASH							
FAMILIES	315	336	347	501	-6.3%	-9.2%	-37.1%
CHILDREN	777	832	851	1,245	-6.6%		-37.6%
PARENTS/CARETAKERS	625	666	690	993	-6.2%		-37.1%
PERSONS	1,402	1,498	1,541	2,238	-6.4%	-9.0%	-37.4%
PAYMENTS	\$96,071	\$105,243	\$108,656	\$161,133	-8.7%	-11.6%	-40.4%
	, , .	, , , ,	*,	, , , , ,			
ALL RECEIVING CASH							
TOTAL FAMILIES	10,355	10,399	10,489	12,032	-0.4%	-1.3%	-13.9%
TOTAL CHILDREN	18,616	18,660	18,807	21,431	-0.2%	-1.0%	-13.1%
TOTAL PARENTS/CARETAKERS	5,463	5,514	5,596	6,888	-0.9%	-2.4%	-20.7%
TOTAL PERSONS	24,079	24,174	24,403	28,319	-0.4%	-1.3%	-15.0%
TOTAL PAYMENTS	\$2,320,790	\$2,323,176	\$2,334,104	\$2,718,763	-0.1%	-0.6%	-14.6%
AVERAGE PER FAMILY	\$224.12	\$223.40	\$222.53	\$225.96	0.3%	0.7%	-0.8%
*** TEB							
APPLICATIONS APPROVED	136	172	175	214	-20.9%	-22.3%	-36.4%
APPLICATIONS REJECTED	140	136	104	148	2.9%	34.6%	-5.4%
FAMILIES	761	766	764	950	-0.7%	-0.4%	-19.9%
CHILDREN	1,408	1,429	1,422	1,686			-16.5%
PARENTS/CARETAKERS	736	743	738	930	-0.9%		-20.9%
PERSONS	2,144	2,172	2,160	2,616	-1.3%		-18.0%
PAYMENTS	\$38,200	\$38,300	\$38,250	\$47,550	-0.3%		-19.7%
CASES CLOSED	97	102	88	98	-4.9%	10.2%	-1.0%
*** TA DIVERSION							
FAMILIES	1	1	0	0	0.0%	0.0%	0.0%
PAYMENTS	\$1,026	\$684	\$0		50.0%		0.0%




TABLE 1A TEMPORARY ASSISTANCE DRUG TESTING SEPTEMBER 2018

	NUMBER	NUMBER	NUMBER	NUMBER	NUMBER	NUMBER	NUMBER
	SEP-2018	CY 2018- TO-DATE	CY 2017	CY 2016	CY 2015	CY 2014	CY 2013
DRUG TESTING							
# OF DRUG TEST REFERRALS DUE TO SCREENING	9	95	181	240	329	446	527
# OF DRUG TEST REFERRALS DUE TO HIGHWAY PATROL MATCH	0	136	220	224	474	442	431
COUNT OF POSITIVE DRUG TESTS	0	3	11	23	38	48	31
COUNT OF NEGATIVE DRUG TESTS	2	41	97	164	255	359	320
COUNT OF DID NOT COOPERATE	0	0	1	6	17	24	12
COUNT OF NO SHOWS	9	179	302	285	280	603	187
COUNT OF UNABLE TO LOCATE	0	0	2	30	59	59	29
# PENDING TESTS BUT TA CASE CLOSES	1	5	44	91	104	69	0
TREATMENT							
# THAT WAIVED DRUG TEST AND IN TREATMENT	3	16	29	35	48	41	61
# IN TREATMENT FROM SCREENING & TESTED POSITIVE	0	2	3	22	25	11	7
# IN TREATMENT FROM HP MATCH & TESTED POSITIVE	0	4	13	7	24	9	1
# REFERRED THAT COMPLETED TREATMENT (CMP)	0	0	2	1	1	0	0
# REFERRED THAT DID NOT NEED TREATMENT (ACM)	0	8	2	3	1	0	0
# REFERRED THAT DID NOT COMPLETE TREATMENT (RFA,RET,RTC)	0	9	36	5	15	3	15
# REFERRED THAT TA CASE CLOSED PRIOR TO TREATMENT COMPLETION (CLO)	1	10	20	53	27	32	20
DISQUALIFICATIONS							
FAILED TO COOPERATE WITH MANDATORY SCREENING QUESTIONS (MSQ)	1	15	46	16	6	4	4
FAILED TO PROVIDE A VALID SAMPLE (DNC)	0	0	1	5	16	8	1
DID NOT SHOW-UP FOR DRUG TEST (DNS)	9	179	243	283	284	189	12
DRUG TEST RETURNED POSITIVE RESULT (DTP)	0	0	0	0	0	0	0
FAILURE TO PARTICIPATE IN MANDATORY TREATMENT (TRP)	0	9	37	15	34	23	15
FAILURE TO COMPLETE MANDATORY TREATMENT (TRC)	0	3	2	4	9	0	0
DRUG TEST RETURNED POSITIVE RESULT - 6 MONTHS (DP6)	0	2	0	2	2	1	0
DID NOT SHOW-UP FOR DRUG TEST - 6 MONTHS (6NS)	0	1	2	3	1	11	0
FAILED TO PROVIDE A VALID SAMPLE - 6 MONTHS (6FC)	0	0	0	1	0	0	0
VIOLATION OR MISUSE OF TA FUNDS BY PROTECTIVE PAYEE (PPV)	0	0	0	0	0	0	0

THE FIGURES PROVIDED ABOVE REPRESENT OUTCOMES REPORTED THROUGHOUT THE MONTH. A TEMPORARY ASSISTANCE PARTICIPANT MAY BE INCLUDED IN ONE OR MORE OF THE REPORTING CATEGORIES DURING A GIVEN MONTH. THE PROCESS OF DRUG TESTING TA PARTICIPANTS INVOLVES A NUMBER OF STEPS, FOR EXAMPLE: A PARTICIPANT REFERRED FOR TESTING AT THE END OF THE REPORTING MONTH MAY NOT BE SCHEDULED TO TEST UNTIL THE FOLLOWING MONTH. ADDITIONALLY, THOSE PARTICIPANTS TESTED IN THE LATTER PART OF A MONTH MAY NOT HAVE A TEST RESULT UNTIL THE FOLLOWING MONTH. RESULTS WILL NOT EQUAL REFERRALS IN ANY GIVEN MONTH.

NOTE: TEMPORARY ASSISTANCE DRUG TESTING BEGAN 03/04/2013

TABLE 2 TEMPORARY ASSISTANCE APPLICATIONS SEPTEMBER 2018

		#	#	#	PERCENT	TOTAL	DAYS 30 OR LESS		LICATION 46-90		JTION OVER 105	% OVER	AVERAGE
			APPROVED		_			DAYS	DAYS	DAYS	DAYS	45 DAYS	DAYS
NW REGION	ATCHISON	2	1	2	66.7%	3	3	0	0	0	0	0.0%	26
	CALDWELL	5	1	1	50.0%	2	2	0	0	0	0	0.0%	23
	CARROLL	6	1	3	75.0%	4	4	0	0	0	0	0.0%	23
	CASS	35	9	21	70.0%	30	28	2	0	0	0	0.0%	17
	CHARITON	2	1	1	50.0%	2	1	1	0	0	0	0.0%	23
	CLINTON	11	1	6	85.7%	7	7	0	0	0	0	0.0%	15
	COOPER	8	4	8	66.7%	12	8	4	0	0	0	0.0%	25
	DAVIESS	1	1	0	0.0%	1	1	0	0	0	0	0.0%	8
	GENTRY	3	0	4	100.0%	4	4	0	0	0	0	0.0%	11
	GRUNDY	1	1	3	75.0%	4	3	1	0	0	0	0.0%	32
	HARRISON	4	2	0	0.0%	2	2	0	0	0	0	0.0%	14
	HOLT	1	0	2	100.0%	2	2	0	0	0	0	0.0%	16
	JOHNSON	13	3	12	80.0%	15	14	1	0	0	0	0.0%	19
	LAFAYETTE	7	1	3	75.0%	4	2	1	1	0	0	25.0%	30
	LINN	7	2	7	77.8%	9			0	0	0	0.0%	17
	LIVINGSTON	6	1	4	80.0%	5	5	0	0	0	0	0.0%	20
	MERCER	0	0		100.0%	1							30
	NODAWAY	2	0	5	100.0%	5				0			25
	PETTIS	27	13	17	56.7%	30			0				15
	PUTNAM	1	0	2	100.0%	2	2		_				13
	RAY	10	1	12	92.3%	13		2		0			19
	SALINE	17	2	12	85.7%	14							23
	SULLIVAN	4	0		100.0%	3							20
	WORTH	1	0	1	100.0%	1	1	0	_	0			30
	NW TOTAL	174	45	130	74.3%	175	161	13	1	0			19
NE REGION	ADAIR	7	2	1	33.3%	3							23
IVE REGION	AUDRAIN	7	2	7	77.8%	9			_				18
	BOONE	80	23	34	59.6%	57	55						20
	CALLAWAY	19	9	11	55.0%	20				0			21
	CLARK	13	0	1	100.0%	1	1	0	-	0			30
	COLE	29	12	19	61.3%	31	28	_		0			19
	GASCONADE	29	12	6	85.7%	7	6			0			29
	HOWARD	7	0		100.0%	4							16
	KNOX	0	0		100.0%	1	1	0					29
	LEWIS	6	0	1	100.0%	1	1	0	_	0			5
	LINCOLN	22	9	·	59.1%	22	21	1	0	0			18
	MACON	4	1	5	83.3%	6			_	0		0.0%	12
	MARION	17	7			17			0				
	MONITEAU	2	4		33.3%	6						0.070	26
	MONROE	2	1	1	50.0%	2							4
	MONTGOMERY	6	1	3	75.0%	4							18
	OSAGE	2	0		100.0%	1							17
	PIKE	10	2		75.0%	8	·						20
	RALLS	3	1		50.0%	2							30
	RANDOLPH	15	4		75.0%	16							17
	SCHUYLER	0	0		0.0%	0			_	_			0
	SCOTLAND	1	0			0							0
	SHELBY	1	1	0	0.0%	1	1		_				29
	WARREN	17	2			12							18
	NE TOTAL	260	82	149	64.5%	231	220						19
SE REGION	BOLLINGER	5	2	2	50.0%	4							21
SE REGION	BUTLER	29	11	12	52.2%	23							18
	CAPE GIRARDEAU	30	9		69.0%	29			_				15
	CARTER	4	1	20	66.7%	3			_				21
	CRAWFORD	20	4	6	60.0%	10							15
-	DENT	13	4			10							15
	DUNKLIN	30	13	21	61.8%	34				0			19
	HOWELL	14	7		61.8%	18							24
			4										17
	IRON	5			0.0%	4							17 24
	MADISON	12	3 0		66.7%	9							25
Ī	MARIES	2	0	2	100.0%	2	2	U	U	0	1 0	0.0%	. ∠5

TABLE 2 TEMPORARY ASSISTANCE APPLICATIONS SEPTEMBER 2018

REYNOLDS 6 0 3 100.0% 3 3 0 0 0 0 0 0 0.0% 14 RIPLEY 5 4 6 60.0% 10 9 0 1 1 0 0 0 0.0% 14 STERANCOIS 33 16 22 60.9% 46 44 42 2 0 0 0 0 0 0.0% 22 STE GENEVIEVE 8 2 6 75.0% 8 8 0 0 0 0 0 0 0.0% 12 SCOTT 40 22 22 25 59.9% 51 46 2 0 0 0 0 0 0.0% 14 SCOTT 40 22 22 25 59.9% 51 46 2 0 0 0 0 0 0.0% 14 STODDARD 18 9 10 52.8% 19 17 2 0 0 0 0 0.0% 17 STODDARD 18 9 10 52.8% 19 17 2 0 0 0 0 0 0.0% 17 WASHINGTON 10 2 7 77.8% 9 9 0 0 0 0 0 0 0 0.0% 17 WASHINGTON 10 2 7 77.8% 9 9 0 0 0 0 0 0 0 0 0 0 0 0 0 0 0 0 0								DAVE		LICATION	IDECOLL	ITION		
SEREGION MISSISSIPPI						-		30 OR LESS	31-45	46-90	91-105	OVER 105		
NEW MADRIEL NEW MADRIEL NEW MADRIEL 1 1 6 7 58.8% 13 13 13 0 0 0 0 0 0 0 0 0 0 0 0 0 0 0	SE DECION	MISSISSIDDI	_	APPROVED										
OREGON 2	SE REGION			6							_			
PEMSCOT 23				_							Ÿ			
PERRY													0.070	
PHELPS													0.070	
PULSKI											_			
REYNOLDS 6 0 3 100.0% 3 3 0 0 0 0 0 0 0.0% 14 RIPLEY 5 4 6 60.0% 10 9 0 1 1 0 0 0 0.0% 14 STERANCOIS 33 16 22 60.9% 46 44 42 2 0 0 0 0 0 0.0% 22 STE GENEVIEVE 8 2 6 75.0% 8 8 0 0 0 0 0 0 0.0% 12 SCOTT 40 22 22 25 59.9% 51 46 2 0 0 0 0 0 0.0% 14 SCOTT 40 22 22 25 59.9% 51 46 2 0 0 0 0 0 0.0% 14 STODDARD 18 9 10 52.8% 19 17 2 0 0 0 0 0.0% 17 STODDARD 18 9 10 52.8% 19 17 2 0 0 0 0 0 0.0% 17 WASHINGTON 10 2 7 77.8% 9 9 0 0 0 0 0 0 0 0.0% 17 WASHINGTON 10 2 7 77.8% 9 9 0 0 0 0 0 0 0 0 0 0 0 0 0 0 0 0 0		_	_						_				0.070	18
NPLEY												0		14
STE GENEWIEVE		RIPLEY	5	4						1	0	0	10.0%	26
SCOTT		ST FRANCOIS	33	18	28	60.9%	46	44	2	0	0	0	0.0%	
SHANNON		STE GENEVIEVE	8	2	6	75.0%	8	8	0	0	0	0	0.0%	14
STODDARD		SCOTT	40	22	29	56.9%	51	49	2	0	0	0	0.0%	18
TEXAS		SHANNON	3	1	1	50.0%	2	2	0	0	0	0	0.0%	17
WASHINGTON		STODDARD	18	9	10	52.6%	19	17	2	0	0	0	0.0%	22
WAYNE		TEXAS	9	7	3	30.0%	10	10	0	0	0	0	0.0%	17
WRIGHT		WASHINGTON	10	2	7	77.8%	9	9	0	0	0	0	0.0%	17
SE TOTAL		WAYNE	9	1	6	85.7%	7	6	1	0	0	0	0.0%	15
SW REGION BARRY 15		WRIGHT	7	4	7	63.6%	11	9	1	1	0	0	9.1%	24
BARTON 4 1 1 1 50.0% 2 2 2 0 0 0 0 0 0 0.0% 188 BATES 4 2 1 13.33% 33 3 0 0 0 0 0 0 0.0% 68 BENTON 9 2 5 71.4% 7 7 0 0 0 0 0.0% 68 BENTON 9 1 5 8 7 4.6% 7 7 0 0 0 0 0 0.0% 68 CAMDEN 15 8 7 46.7% 15 15 15 0 0 0 0 0 0.0% 188 CEDAR 8 4 4 50.0% 8 7 0 1 0 0 0 0.0% 188 CEDAR 8 5 4 4 50.0% 8 7 0 1 0 0 0 0 0.0% 188 CEDAR 8 5 4 4 50.0% 8 7 0 1 0 0 0 0 0.0% 188 CEDAR 8 6 4 4 50.0% 8 7 0 1 0 0 0 0 0.0% 188 CHRISTIAN 29 13 18 58.1% 31 27 4 0 0 0 0 0.0% 188 DADE 5 2 3 60.0% 5 4 1 0 0 0 0 0.0% 188 DALLAS 3 0 7 100.0% 7 5 1 1 1 0 0 14.3% 198 DALLAS 3 3 2 4 66.7% 6 6 6 0 0 0 0 0 0.0% 199 DALLAS 3 3 2 4 66.7% 6 6 6 0 0 0 0 0 0 0.0% 128 GERENE 138 29 95 76.6% 124 116 7 1 0 0 0.0% 125 HICKORY 5 3 1 2 25.0% 4 4 0 0 0 0 0 0.0% 155 HICKORY 5 3 1 2 2 5.0% 4 4 0 0 0 0 0 0.0% 155 HICKORY 5 3 1 2 2 5.0% 4 4 0 0 0 0 0 0.0% 122 JASPER 59 13 53 80.3% 66 62 4 0 0 0 0 0 0.0% 22 LACLEDE 16 8 10 8 72.7% 11 9 2 0 0 0 0 0.0% 22 LAWRENCE 21 3 8 72.7% 11 9 2 0 0 0 0 0 0.0% 22 MILLER 9 5 9 6 6.4.3% 14 10 0 0 0 0 0 0.0% 22 MILLER 9 5 9 6 6.4.3% 14 10 0 0 0 0 0 0.0% 22 MILLER 9 5 9 6 6.4.3% 14 10 0 0 0 0 0 0.0% 22 MILLER 9 5 9 6 6.4.3% 14 10 0 0 0 0 0 0.0% 22 MEWTON 19 9 12 57.1% 21 18 3 0 0 0 0 0 0.0% 19 MILLER 9 5 9 6 8.3% 14 1 10 0 0 0 0 0.0% 19 MILLER 9 5 9 6 8.3% 14 1 10 0 0 0 0 0.0% 19 MILLER 9 5 9 6 8.3% 14 1 10 0 0 0 0 0.0% 19 MILLER 9 5 9 6 8.3% 14 1 10 0 0 0 0 0.0% 19 MILLER 9 5 9 6 8.3% 14 1 10 0 0 0 0 0.0% 19 MEWTON 19 9 12 57.1% 21 18 3 0 0 0 0 0 0.0% 19 MEWTON 19 9 12 57.1% 21 18 3 0 0 0 0 0 0.0% 19 MEWTON 19 9 12 57.1% 21 18 3 0 0 0 0 0 0.0% 19 MEWTON 13 3 7 70.0% 15 15 10 0 0 0 0 0.0% 19 MEWTON 13 3 7 70.0% 15 15 10 0 0 0 0 0.0% 19 MEWTON 13 3 7 70.0% 15 15 0 0 0 0 0 0.0% 19 MEWTON 13 3 7 70.0% 15 15 10 0 0 0 0 0.0% 19 MEWTON 13 3 7 70.0% 15 15 10 0 0 0 0 0.0% 19 MEWTON 13 3 7 70.0% 15 15 10 0 0 0 0 0.0% 19 MEWTON 13 3 7 70.0% 15 15 10 0 0 0 0 0.0% 19 MEWTON 13 3 7 70.0% 15 15 10 0 0 0 0 0.0% 19 MEWTON 13 5 20 80.0% 25 2 21 3 1 1 0 0 0 0 0.0% 19 MEWTON 13 6 20 0 0 0 0 0 0 0 0 0 0 0 0 0 0 0 0 0		SE TOTAL	411	162	256	61.2%	418	397	18	3	0	0	0.7%	19
BATES 4 2 1 33.3% 3 3 0 0 0 0 0 0 0.0% 6 8 BENTON 9 2 5 71.4% 7 7 7 0 0 0 0 0 0.0% 19 CAMDEN 15 8 7 46.7% 15 15 0 0 0 0 0 0.0% 19 CEDAR 8 4 4 50.0% 15 15 0 0 0 0 0 0.0% 19 CEDAR 8 4 4 50.0% 18 7 0 1 0 0 1 0.0% 19 CHISTIAN 29 13 18 55.1% 31 7 0 1 0 0 1 0.5% 20 CHISTIAN 29 13 60.0% 5 4 1 0 0 0 0 0 0.0% 19 DALLAS 3 0 7 100.0% 7 5 1 1 0 0 1 14.3% 30 DOUGLAS 3 2 4 66.7% 6 6 6 0 0 0 0 0 0 0.0% 12 GRENEY 134 29 95 766.7% 6 6 6 0 0 0 0 0 0.0% 22 GRENEY 134 29 95 766.7% 124 116 7 1 0 0 0 0.0% 22 GRENEY 5 3 1 1 25.0% 4 4 0 0 0 0 0 0.0% 22 JASPER 5 9 13 53 80.3% 66 62 4 0 0 0 0 0.0% 22 LACLEDE 16 8 10 55.6% 18 18 0 0 0 0 0 0.0% 22 LAWRENCE 21 3 8 72.7% 11 9 2 0 0 0 0.0% 22 LAWRENCE 21 3 8 72.7% 11 9 2 0 0 0 0.0% 22 MILLER 9 5 9 6 43.3% 14 14 0 0 0 0 0 0.0% 22 MILLER 9 5 9 6 43.3% 14 14 0 0 0 0 0 0 0.0% 22 MILLER 9 5 9 6 65.4% 11 10 0 0 1 0 0 9.1% 24 MORGAN 8 2 6 75.0% 8 8 8 0 0 0 0 0 0.0% 22 NEWTON 19 9 12 57.1% 21 18 3 0 0 0 0 0.0% 22 NEWTON 19 9 12 57.1% 21 18 3 0 0 0 0 0.0% 24 DOZARK 6 0 0 5 100.0% 5 4 1 0 0 0 0 0.0% 24 MORGAN 8 2 6 75.0% 8 8 8 0 0 0 0 0 0.0% 24 MORGAN 8 1 2 6 75.0% 8 8 8 0 0 0 0 0 0.0% 24 MORGAN 8 2 6 75.0% 15 10 0 0 0 0 0.0% 24 MORGAN 8 1 2 6 75.0% 21 18 3 0 0 0 0 0.0% 24 MORGAN 8 2 6 75.0% 21 18 3 0 0 0 0 0.0% 24 MORGAN 8 1 2 6 75.0% 21 18 3 0 0 0 0 0.0% 24 MORGAN 8 2 6 75.0% 21 10 0 0 0 0 0.0% 24 MORGAN 8 2 6 75.0% 21 10 0 0 0 0 0.0% 24 MORGAN 8 2 6 75.0% 22 11 1 0 0 0 0 0.0% 24 MORGAN 8 2 6 75.0% 25 21 3 1 0 0 0 1.0% 24 MORGAN 8 2 6 75.0% 22 20 0 0 0 0 0.0% 24 MORGAN 8 2 6 75.0% 25 21 3 1 0 0 0 0.0% 24 MORGAN 8 2 6 75.0% 25 21 3 1 0 0 0 0.0% 24 MORGAN 8 2 6 75.0% 25 21 3 1 0 0 0 0.0% 24 MORGAN 8 2 6 75.0% 25 21 3 1 0 0 0 0.0% 24 MORGAN 8 2 6 75.0% 25 21 3 1 0 0 0 0.0% 24 MORGAN 8 2 7 45.7% 51 10 0 0 0 0 0.0% 24 MORGAN 8 2 7 45.7% 51 10 0 0 0 0 0.0% 24 MORGAN 8 2 7 45.7% 51 10 0 0 0 0 0 0.0% 24 MORGAN 8 2 7 45.7% 51 10 0 0 0 0 0 0.0% 24 MORGAN 8 2 7 45.7% 51 10 0 0 0 0 0 0.0% 24 MORGAN 8 2 7 45.7% 51 10 0 0 0 0 0 0 0 0 0 0 0 0 0 0 0 0 0	SW REGION	BARRY	15	4	9	69.2%	13	13	0	0	0	0	0.0%	18
BENTON 9 2 5 71.4% 7 7 0 0 0 0 0 0 0 0		BARTON	4	1	1	50.0%		2	0	0	0	0	0.0%	16
CAMDEN		BATES	4	2	1	33.3%	3	3	0	0	0	0	0.0%	6
CEDAR		BENTON	9	2	5	71.4%	7	7			0	0	0.0%	19
CHRISTIAN 29		CAMDEN	15	8	7	46.7%	15	15			0	0	0.0%	18
DADE 5 2 3 60.0% 5 4 1 1 0 0 0 0 0.0% 19 DALLAS 3 0 7 100.0% 7 5 1 1 1 0 0 14.5% 30 DOUGLAS 3 2 4 66.7% 6 6 6 0 0 0 0 0 0.0% 22 GREENE 138 29 95 76.6% 124 116 7 1 0 0 0 0.8% 20 HENRY 14 3 6 66.7% 9 8 1 0 0 0 0 0.0% 22 JASPER 59 13 53 80.3% 66 62 4 0 0 0 0 0 0.0% 22 LACLEDE 16 8 10 55.6% 18 18 0 0 0 0 0 0.0% 22 LAWENCE 21 3 8 72.7% 11 9 2 0 0 0 0 0.0% 22 LAWENCE 21 3 8 72.7% 11 9 2 0 0 0 0 0.0% 22 MILLER 9 5 5 9 64.3% 11 10 0 0 1 0 0 9.1% 20 MILLER 9 5 6 75.0% 8 8 0 0 0 0 0 0.0% 22 MORGAN 8 2 6 75.0% 8 8 8 0 0 0 0 0 0.0% 22 NEWTON 19 9 12 57.1% 21 18 3 0 0 0 0 0 0.0% 22 NEWTON 19 9 12 57.1% 21 18 3 0 0 0 0 0 0.0% 24 DZARK 6 0 0 5 100.0% 5 4 1 0 0 0 0 0.0% 24 DZARK 6 10 5 50.0% 5 4 1 0 0 0 0 0.0% 24 DZARK 6 0 0 5 100.0% 5 4 1 0 0 0 0 0.0% 24 TANEY 34 5 20 80.0% 25 21 3 1 0 0 0 0 0.0% 24 DESTONE 10 1 1 5 5 8 7 66.7% 15 15 0 0 0 0 0 0.0% 24 DESTONE 10 1 5 8 7 7 66.7% 15 15 0 0 0 0 0 0.0% 24 DESTONE 10 1 5 8 7 7 66.7% 15 15 0 0 0 0 0 0.0% 19 DOLK 12 8 7 46.7% 15 15 0 0 0 0 0 0.0% 19 ST CLAR 3 0 1 1 100.0% 1 1 0 0 0 0 0.0% 19 ST CLAR 3 0 1 1 100.0% 1 1 1 0 0 0 0 0 0.0% 19 ST CLAR 3 0 1 1 100.0% 1 1 1 0 0 0 0 0 0.0% 19 ST CLAR 3 0 1 1 100.0% 1 1 1 0 0 0 0 0 0.0% 29 STONE 10 1 1 5 83.3% 6 5 5 0 1 1 0 0 1 1.5% 20 SW TOTAL 488 137 320 70.0% 457 422 28 7 0 0 1.5% 20 SW TOTAL 488 137 320 70.0% 457 422 28 7 0 0 1.5% 20 SW TOTAL 488 137 320 70.0% 457 422 28 7 0 0 1.5% 20 SW TOTAL 488 137 320 70.0% 457 422 28 7 0 0 1.5% 20 SW TOTAL 488 137 320 70.0% 457 422 28 7 0 0 1.5% 20 SW TOTAL 488 137 320 70.0% 457 422 28 7 0 0 0 0.0% 15.5% 20 SW TOTAL 488 137 320 70.0% 457 422 28 7 0 0 0 0.0% 15.5% 20 SETLREGION FRANKLIN 34 10 27 73.0% 37 37 0 0 0 0 0 0.0% 19 STL REGION FRANKLIN 34 10 27 73.0% 37 37 0 0 0 0 0 0.0% 18 STL REGION FRANKLIN 34 10 27 73.0% 37 37 0 0 0 0 0 0.0% 17.5% 18 STL COUIS CITY 271 88 86.8% 275 268 7 0 0 0 0 0.0% 17.5% 18 STL COUIS CITY 271 88 86.8% 275 268 7 0 0 0 0 0.0% 18 STL COUIS CITY 271 88 86.8% 275 268 7 0 0 0 0 0.0% 10.0% 18 STL COUIS CITY 271 88 188 68.4% 275 268 7 0 0 0 0 0.0% 18		CEDAR			4	50.0%				1				20
DALLAS 3 0 7 100.0% 7 5 1 1 1 0 0 0 14.3% 30 DOUGLAS 3 2 4 66.7% 6 6 0 0 0 0 0 0.0% 22 GREENE 138 29 95 76.6% 124 116 7 1 0 0 0.8% 20 HENRY 14 3 6 66.7% 9 8 1 1 0 0 0 0 0.0% 15 HICKORY 5 3 1 1 25.0% 4 4 0 0 0 0 0 0.0% 22 JASPER 59 13 53 80.3% 66 62 4 0 0 0 0 0.0% 22 LACLEDE 16 8 10 55.6% 18 18 0 0 0 0 0 0.0% 22 LAWRENCE 21 3 8 72.7% 11 9 2 0 0 0 0 0.0% 22 LAWRENCE 21 3 8 72.7% 11 9 2 0 0 0 0 0.0% 22 MILLER 9 5 9 64.3% 11 10 0 0 1 0 0 9.1% 20 MILLER 9 5 9 64.3% 14 14 0 0 0 0 0 0.0% 22 NEWTON 19 9 12 57.1% 21 18 3 0 0 0 0 0 0.0% 22 NEWTON 19 9 12 57.1% 21 18 3 0 0 0 0 0 0.0% 24 OZARK 6 0 5 100.0% 5 4 1 0 0 0 0 0.0% 24 OZARK 6 0 5 100.0% 5 4 1 0 0 0 0 0.0% 19 POLK 12 8 7 46.7% 15 15 0 0 0 0 0 0.0% 19 POLK 12 8 7 46.7% 15 15 0 0 0 0 0 0.0% 19 ST CLAIR 3 0 1 1 100.0% 1 1 0 0 0 0 0 0.0% 19 ST CLAIR 3 0 1 1 00.0% 1 1 0 0 0 0 0 0.0% 19 ST CLAIR 3 0 1 1 0 0 0 0 0 0 0.0% 22 STONE 10 1 1 5 83.3% 6 5 5 0 1 1 0 0 1 0 0 1.0% 29 STONE 10 1 1 5 83.3% 12 11 1 0 0 0 0 0 0 0.0% 19 WEBSTER 16 2 10 83.3% 3 12 11 1 0 0 0 0 0 0.0% 19 WEBSTER 16 2 10 83.3% 3 3 0 0 0 0 0 0.0% 19 WEBSTER 16 2 10 83.3% 3 3 0 0 0 0 0 0.0% 19 ST CLAY 71 19 58 75.3% 77 67 8 2 0 0 0 0 0.0% 20 KC REGION ANDREW 0 2 1 33.3% 3 3 0 0 0 0 0 0.0% 28 SUCHANNAN 48 12 2 8 64.6% 441 421 1 0 0 0 0 0 0.0% 28 SUCHANNAN 48 12 2 8 68.6% 3 3 37 0 0 1 0 0 0.0% 18 PLATTE 31 6 25 83.3% 30 29 0 1 0 0 0 0.0% 19 ST LEGION FANKLIN 34 10 27 73.0% 37 37 0 0 0 0 0 0.0% 19 ST LEGION ANDREW 0 2 1 1 33.3% 3 3 0 0 0 0 0 0.0% 19 ST LEGION ANDREW 0 2 1 1 33.3% 3 0 0 0 0 0 0.0% 18 JACKSON 470 156 285 64.6% 441 421 18 2 0 0 0.0% 13.3% 21 ST LEGION FANKLIN 34 10 27 73.0% 37 37 0 0 0 0 0 0.0% 19 ST LEGION FANKLIN 34 10 27 73.0% 37 77 67 8 2 0 0 0 0 0.0% 11 ST LEGION FANKLIN 34 10 27 73.0% 37 77 67 8 8 2 0 0 0 0 0.0% 11 ST LEGION FANKLIN 34 10 0 0 0 0 0.0% 18 ST LOUIS CUTTY 271 88 88.8 88.8 27 6 70 0 0 0 0.0% 18 ST LOUIS CUTTY 271 88 68.8% 275 591 550 0 0 0 0.0% 18 UNKNOWN 0 0 2 0 0 0.0% 2 1 1 1 0 0 0 0 0.0% 18								27						18
DOUGLAS 3 2 4 66.7% 6 6 6 0 0 0 0 0 0.0% 22 GREENE 138 29 95 76.6% 124 116 7 1 0 0 0.8% 20 HENRY 14 3 6 66.7% 9 8 1 0 0 0 0 0.0% 125 HICKORY 5 3 1 25.0% 4 4 4 0 0 0 0 0 0.0% 125 JASPER 59 13 53 80.3% 66 62 4 0 0 0 0 0.0% 22 LAWRENCE 16 8 10 55.6% 18 18 10 0 0 0 0 0.0% 22 LAWRENCE 21 3 8 72.7% 11 9 2 0 0 0 0 0.0% 24 MCDONALD 10 5 6 54.5% 11 10 0 1 0 0 9.1% 20 MILLER 9 5 9 6 43.3% 14 14 0 0 0 0 0 0.0% 22 MORGAN 8 2 6 6 75.0% 8 8 8 0 0 0 0 0 0.0% 22 NEWTON 19 9 12 57.1% 21 18 3 0 0 0 0 0.0% 22 NEWTON 19 9 12 57.1% 21 18 3 0 0 0 0 0.0% 124 OZARK 6 0 0 5 100.0% 5 4 1 0 0 0 0 0.0% 19 POLK 12 8 7 46.7% 15 15 0 0 0 0 0 0.0% 19 ST.CLAIR 3 0 1 100.0% 5 4 1 0 0 0 0 0.0% 19 ST.CLAIR 3 0 1 100.0% 5 4 1 0 0 0 0 0.0% 19 ST.CLAIR 3 0 1 100.0% 5 0 1 0 0 0 0 0.0% 29 STONE 10 1 5 83.3% 6 5 0 1 0 0 16.7% 24 TANEY 34 5 20 80.0% 25 21 3 1 0 0 0 10.0% 29 STONE 10 1 5 83.3% 6 5 0 1 0 0 10.0% 20 WEBSTER 16 2 10 83.3% 12 11 1 0 0 0 1 0.0% 20 KCREGION ANDREW 0 2 1 33.3% 12 11 1 0 0 0 1 0.0% 20 SW TOTAL 488 137 320 70.0% 457 422 28 7 0 0 16.7% 24 DEATH 17 19 58 75.3% 77 667 8 2 0 0 0 0 0 0.0% 28 BUCHANAN 48 12 2 6 68.4% 38 37 0 1 0 0 2.6% 19 CLAY 71 19 58 75.3% 37 76.7 67 8 2 0 0 0 0 0.0% 28 STORE 16 2 10 83.3% 12 11 1 0 0 0 0 0.0% 20 SW TOTAL 488 137 320 70.0% 457 422 28 7 0 0 15.5% 18 DUCHANAN 48 12 26 68.4% 38 37 0 1 0 0 2.6% 19 ST.CLAIR 31 5 25 83.3% 30 29 0 1 0 0 0.0% 2.6% 19 ST.CLAIR 31 5 25 83.3% 30 29 0 1 0 0 0.0% 2.6% 19 ST.CLAY 71 19 58 75.3% 77 67 8 2 0 0 0 0 0.0% 18 JACKSON 470 156 285 64.6% 441 421 18 2 0 0 0.0% 18 JACKSON 470 156 285 64.6% 441 421 18 2 0 0 0.0% 19 ST.LEGION FRANKLIN 34 10 27 73.0% 37 37 0 0 0 0 0 0.0% 17 ST.LEGION FRANKLIN 34 10 27 73.0% 37 37 0 0 0 0 0 0.0% 17 ST.LEGION FRANKLIN 34 10 27 73.0% 37 37 0 0 0 0 0 0.0% 17 ST.LEGION FRANKLIN 34 10 27 73.0% 37 37 0 0 0 0 0 0.0% 17 ST.LOUIS COUNTY 439 142 273 68.6% 441 421 18 2 0 0 0.0% 17 ST.LOUIS COUNTY 439 142 273 68.6% 67 25 5 73.3% 75 70 4 1 0 0 0 0.0% 18 ST.LOUIS COUNTY 439 142 273 68.6% 455 27 5 0 0 0 0.0% 18														
GREENE 138 29 95 76.6% 124 116 7 1 0 0 0 0.8% 20 HENRY 14 3 6 66.7% 9 8 1 1 0 0 0 0.0% 129 HICKORY 5 3 1 1 25.0% 4 4 0 0 0 0 0.0% 122 JASPER 59 13 53 80.3% 66 62 4 0 0 0 0 0.0% 22 LAWRENCE 16 8 10 55.6% 18 18 0 0 0 0 0.0% 22 LAWRENCE 21 3 8 72.7% 11 9 2 0 0 0 0 0.0% 22 MILLER 9 5 9 6.43% 11 10 0 1 0 0 1 0 0 9.1% 20 MILLER 9 6 5 9 64.3% 14 14 0 0 0 0 0 0.0% 21 MORGAN 8 2 6 75.0% 8 8 0 0 0 0 0 0.0% 22 NEWTON 19 9 12 57.1% 21 18 3 0 0 0 0 0.0% 12 OZARK 6 0 0 5 100.0% 5 4 1 0 0 0 0 0.0% 19 POLK 12 8 7 46.7% 15 15 0 0 0 0 0.0% 19 ST CLAIR 3 0 1 100.0% 1 1 0 0 0 0 0.0% 19 ST CLAIR 3 0 1 100.0% 1 1 0 0 0 0 0.0% 19 ST CLAIR 3 0 0 1 100.0% 1 1 0 0 0 0 0.0% 19 WERSTER 16 2 10 83.3% 6 5 0 1 0 0 0 10.0% 19 WERSTER 16 2 10 83.3% 12 11 1 1 0 0 0 1 0 0 0.0% 22 SW TOTAL 488 137 320 70.0% 457 422 28 7 0 0 0 1.5% 20 EKALB 2 0 2 668.4% 38 37 0 1 0 0 0.0% 22 SW TOTAL 488 137 320 70.0% 457 422 28 7 0 0 0 0.0% 22 ST CLAIR 3 1 0 0 0 0 0.0% 22 SW TOTAL 488 137 320 70.0% 457 422 28 7 0 0 0.0% 22 SW TOTAL 488 137 320 70.0% 457 422 28 7 0 0 0.0% 22 SW TOTAL 488 137 320 70.0% 457 422 28 7 0 0 0.0% 28 ST CLAIR 3 1 0 0 2 0 0.0% 29 ST CLAIR 3 1 0 0 2 0 0.0% 29 ST CLAIR 488 137 320 70.0% 457 422 28 7 0 0 0 0.5% 18 ST CLAIR 5 1 1 1 1 1 1 1 1 1 1 1 1 1 1 1 1 1 1		_		_										
HENRY					-						_		0.070	
HICKORY 5 3 1 25.0% 4 4 0 0 0 0 0 0.0% 22														
JASPER 59 13 53 80.3% 66 62 4 0 0 0 0.0% 20 LACLEDE 16 8 10 55.6% 18 18 18 0 0 0 0 0 0.0% 22 LAWRENCE 21 3 8 72.7% 11 9 2 0 0 0 0 0.0% 22 MCDONALD 10 5 6 54.5% 11 10 0 1 1 0 0 9.1% 20 MILLER 9 5 9 64.3% 14 14 0 0 0 0 0 0 0.0% 21 MORGAN 8 2 6 75.0% 8 8 0 0 0 0 0 0.0% 24 NEWTON 19 9 12 57.1% 21 18 3 0 0 0 0 0 0.0% 19 POLK 12 8 7.6% 15 100.0% 5 4 1 0 0 0 0 0.0% 19 POLK 12 8 7.46.7% 15 15 0 0 0 0 0 0.0% 19 ST CLAIR 3 0 1 100.0% 1 1 0 0 0 0.0% 19 STONE 10 1 1 5 83.3% 6 5 0 1 1 0 0 1 6.7% 24 TANEY 34 5 20 80.0% 25 21 3 1 0 0 0 10.0% 20 VERNON 13 3 7 70.0% 10 9 0 1 0 0 10.0% 20 SW TOTAL 488 137 320 70.0% 457 422 28 7 0 0 1.5% 20 SW TOTAL 488 137 320 70.0% 457 422 28 7 0 0 0.0% 22 DE KALB 2 0 2 103.3% 3 3 0 1 0 0 0 0.0% 22 DE KALB 2 0 2 100.0% 2 2 2 0 0 0 0 0 0.0% 18 PLATTE 31 5 26 83.3% 30 20 0 0 0 0.0% 22 DE KALB 2 0 2 100.0% 2 2 2 0 0 0 0 0 0.0% 19 STILREGION FRANKLIN 34 10 27 73.0% 37 37 0 0 0 0 0.0% 19 STILREGION FRANKLIN 34 10 27 73.0% 37 37 0 0 0 0 0.0% 19 STILREGION FRANKLIN 34 10 27 58 68.2% 85 83 2 0 0 0 0 0.0% 17 STILREGION FRANKLIN 34 10 27 73.3% 37 37 0 0 0 0 0 0.0% 11 STILREGION FRANKLIN 34 10 27 73.3% 37 37 0 0 0 0 0 0.0% 17 STILREGION FRANKLIN 34 10 27 73.3% 37 37 0 0 0 0 0 0.0% 17 STILREGION TOTAL 885 286 601 67.8% 855 27 5 0 0 0 0.0% 13 STILOUIS COUNTY 439 142 273 65.8% 415 397 14 4 0 0 0 1.0% 18 STILOUIS COUNTY 439 142 273 65.8% 415 397 14 4 0 0 0 1.0% 138 STILOUIS COUNTY 439 142 273 65.8% 415 397 14 4 0 0 0 1.0% 18 STILOUIS COUNTY 439 142 273 65.8% 415 397 14 4 0 0 0 1.0% 18 STILOUIS COUNTY 439 142 273 65.8% 415 397 14 4 0 0 0 0.0% 0.0% 18 STILOUIS COUNTY 439 142 273 65.8% 415 397 14 4 0 0 0 0.0% 0.0% 18 STILOUIS COUNTY 439 142 273 65.8% 415 397 14 4 0 0 0 0.0% 0.0% 18 STILOUIS COUNTY 439 142 273 65.8% 415 397 14 4 0 0 0 0.0% 0.0% 18 STILOUIS COUNTY 439 142 273 65.8% 415 397 14 4 0 0 0 0.0% 0.0% 18 STILOUIS COUNTY 439 142 273 65.8% 415 397 14 4 0 0 0 0.0% 0.0% 18														
LACLEDE 16 8 10 55.6% 18 18 0 0 0 0 0 0.0% 22 LAWRENCE 21 3 8 72.7% 11 9 2 0 0 0 0 0.0% 24 MCDONALD 10 5 6 54.5% 11 10 0 1 0 0 9.1% 20 MILER 9 5 9 64.3% 14 14 0 0 0 0 0 0.0% 21 MORGAN 8 2 6 75.0% 8 8 8 0 0 0 0 0 0.0% 22 NEWTON 19 9 12 57.1% 21 18 3 0 0 0 0.0% 19 POLK 12 8 7 46.7% 15 15 0 0 0 0 0.0% 19 FOLK 12 8 7 46.7% 15 15 0 0 0 0 0.0% 19 ST CLAIR 3 0 1 100.0% 1 1 0 0 0 0 0.0% 29 STONE 10 1 5 83.3% 6 5 0 1 0 0 0 0 0 0.0% 29 STONE 110 1 5 83.3% 6 5 0 1 0 0 0 1 0 0 0 0.0% 20 VERNON 13 3 7 70.0% 10 9 0 1 0 0 10.0% 19 WEBSTER 16 2 10 83.3% 12 11 1 0 0 0 0 0.0% 20 SW TOTAL 488 137 320 70.0% 457 422 28 7 0 0 1.5% 20 SW TOTAL 488 137 320 70.0% 457 422 28 7 0 0 1.5% 20 KCREGION ANDREW 0 2 1 33.3% 3 3 0 0 0 0 0 0.0% 28 BUGHANAN 48 12 26 68.4% 38 37 0 1 0 0 2.6% 19 CLAY 771 19 58 75.3% 77 67 8 2 0 0 0.0% 28 BUGHANAN 48 12 26 68.4% 38 37 0 1 0 0 0 0.0% 28 BUGHANAN 48 12 26 68.4% 38 37 0 1 0 0 0 0.0% 28 BUGHANAN 48 12 26 68.4% 38 37 0 1 0 0 0 0.0% 28 BUGHANAN 48 12 26 68.4% 38 37 0 1 0 0 0 0.0% 26% 29 DE KALB 2 0 2 100.0% 2 2 2 0 0 0 0 0 0.0% 18 STLATE 31 5 25 83.3% 30 29 0 1 0 0 0 0.0% 18 STLATE 31 5 25 83.3% 30 29 0 1 0 0 0 0.0% 19 STIREGION FRANKLIN 34 10 27 73.0% 37 37 0 0 0 0 0 0.0% 19 STILREGION TALL 439 142 273 65.8% 415 397 14 4 0 0 0 1.0% 19 STLOUIS COUNTY 439 142 273 65.8% 415 397 14 4 0 0 0 1.0% 18 STLOUIS COUNTY 439 142 273 65.8% 415 397 14 4 0 0 0 1.0% 18 STLOUIS COUNTY 439 142 273 65.8% 415 397 14 4 0 0 0 1.0% 18 STLOUIS COUNTY 439 142 273 65.8% 415 397 14 4 0 0 0 1.0% 18 STLOUIS COUNTY 439 142 273 65.8% 415 397 14 4 0 0 0 1.0% 18 STLOUIS COUNTY 439 142 273 65.8% 415 397 14 4 0 0 0 1.0% 63 18 UNKNOWN 0 0 0 0 0 0.0% 2 1 1 1 0 0 0 0.0% 63 44														
LAWRENCE											_			
MCDONALD		_											0.070	
MILLER 9 5 9 6 64.3% 14 14 0 0 0 0 0 0.0% 21 MORGAN 8 2 6 75.0% 8 8 8 0 0 0 0 0 0 0.0% 22 NEWTON 19 9 12 57.1% 21 18 3 0 0 0 0 0.0% 19 POLK 6 12 8 7 46.7% 15 15 0 0 0 0 0 0.0% 19 ST CLAIR 3 0 1 100.0% 1 1 1 0 0 0 0 0 0.0% 29 STONE 10 1 5 83.3% 6 5 0 1 0 0 16.7% 24 TANEY 34 5 20 80.0% 25 21 3 1 0 0 0 10.0% 19 WEBSTER 16 2 10 83.3% 12 11 1 0 0 0 10.0% 19 WEBSTER 16 2 10 83.3% 12 11 1 0 0 0 10.0% 19 WEBSTER 16 2 10 83.3% 12 11 1 0 0 0 10.0% 19 KC REGION ANDREW 0 2 1 33.3% 3 3 0 0 0 0 0 0.0% 28 BUCHANAN 48 12 26 68.4% 38 37 0 1 0 0 0 0.0% 28 BUCHANAN 48 12 26 68.4% 38 37 0 1 0 0 0 2.6% 19 CLAY 71 19 58 75.3% 77 67 8 2 0 0 0 2.6% 22 DE KALB 2 0 2 100.0% 2 2 0 0 0 0 0 0 0.0% 19 STI REGION 470L 622 194 397 67.2% 591 559 26 6 6 0 0 0 1.0% 19 STI REGION FRANKLIN 34 10 27 73.0% 37 37 0 0 0 0 0 0.0% 19 STI REGION FRANKLIN 34 10 27 73.0% 37 37 0 4 1 0 0 0 1.3% 19 STI CHARLES 67 20 55 73.3% 75 70 4 1 0 0 0 1.3% 19 STI CHARLES 67 20 55 73.3% 75 70 4 1 0 0 0 1.3% 19 STI CHARLES 67 20 56 601 67.3% 887 855 27 5 0 0 0 0.0% 13 UNKNOWN 0 0 2 0 0.0% 2 1 1 1 0 0 0 0 0.0% 18 STIL TOTAL 886 286 601 67.8% 887 855 27 5 0 0 0 0.0% 10.0% 18 STIL TOTAL 888 286 601 67.8% 887 855 27 5 0 0 0 0.0% 10.0% 18 STIL TOTAL 888 286 601 67.8% 887 855 27 5 0 0 0 0.0% 10.0% 18													0.070	
MORGAN													,.	
NEWTON 19 9 12 57.1% 21 18 3 0 0 0 0 0.0% 24 OZARK 6 0 0 5 100.0% 5 4 1 0 0 0 0 0.0% 19 POLK 12 8 7 46.7% 15 15 0 0 0 0 0 0.0% 19 ST CLAIR 3 0 1 100.0% 1 1 0 0 0 0 0 0.0% 19 ST CLAIR 3 0 1 100.0% 1 1 0 0 0 0 0 0 0.0% 19 ST CLAIR 3 0 1 1 00.0% 1 1 0 0 0 0 0 0 0.0% 29 STONE 10 1 5 83.3% 6 5 0 1 0 0 16.7% 24 TANEY 34 5 20 80.0% 25 21 3 1 0 0 0 4.0% 20 VERNON 13 3 7 70.0% 10 9 0 1 0 0 10.0% 19 WEBSTER 16 2 10 83.3% 12 11 1 0 0 0 0 0 0.0% 19 WEBSTER 16 2 10 83.3% 12 11 1 0 0 0 0 0.0% 20 SW TOTAL 488 137 320 70.0% 457 422 28 7 0 0 1.5% 20 KC REGION ANDREW 0 2 1 33.3% 3 3 0 0 0 0 0 0.0% 28 BUCHANAN 48 12 26 68.4% 38 37 0 1 0 0 2.6% 19 CLAY 71 19 58 75.3% 77 67 8 2 0 0 0 2.6% 19 CLAY 71 19 58 75.3% 77 67 8 2 0 0 0 2.6% 22 DE KALB 2 0 2 100.0% 2 2 2 0 0 0 0 0.0% 18 JACKSON 470 156 285 64.6% 441 421 18 2 0 0 0.5% 18 PLATTE 31 5 25 83.3% 30 20 1 0 0 0 0.0% 18 ST LATTE 31 5 25 83.3% 30 20 0 0 0 0 0.0% 19 ST LATTE 31 5 25 83.3% 30 20 0 0 0 0 0.0% 19 ST LATE 31 5 25 83.3% 30 20 0 0 0 0 0.0% 19 ST LATE 31 5 27 73.0% 37 37 0 0 0 0 0 0.0% 19 ST LATE 31 5 27 73.0% 37 37 0 0 0 0 0 0.0% 19 ST LATE 31 5 27 88 68.2% 85 83 2 0 0 0 0.0% 19 ST CHARLES 67 20 55 73.3% 75 70 4 1 0 0 1.3% 19 ST CHARLES 67 20 55 73.3% 75 70 4 1 0 0 1.3% 19 ST CHARLES 67 20 55 73.3% 75 70 4 1 0 0 1.3% 19 ST LOUIS COUNTY 439 142 273 65.8% 415 397 14 4 0 0 1.0% 13% ST LOUIS COUNTY 439 142 273 65.8% 415 397 14 4 0 0 0 1.0% 18 ST LOUIS COUNTY 439 142 273 65.8% 415 397 14 4 0 0 0 1.0% 18 ST LOUIS COUNTY 439 142 273 65.8% 415 397 14 4 0 0 0 1.0% 18 ST LOUIS COUNTY 439 142 273 65.8% 415 397 14 4 0 0 0 1.0% 18 ST LOUIS COUNTY 439 142 273 65.8% 415 397 14 4 0 0 0 1.0% 18 ST LOUIS COUNTY 439 142 273 65.8% 415 397 14 4 0 0 0 1.0% 18 ST LOUIS COUNTY 439 142 273 65.8% 415 397 14 4 0 0 0 1.0% 18 ST LOUIS COUNTY 439 142 273 65.8% 415 397 14 4 0 0 0 1.0% 18 ST LOUIS COUNTY 439 142 273 65.8% 415 397 14 4 0 0 0 1.0% 18 ST LOUIS COUNTY 439 142 273 65.8% 415 397 14 4 0 0 0 1.0% 18 ST LOUIS COUNTY 439 142 273 65.8% 415 397 14 4 0 0 0 1.0% 18														
OZARK														
POLK 12 8 7 46.7% 15 15 0 0 0 0 0 0.0% 19 ST CLAIR 3 0 1 100.0% 1 1 0 0 0 0 0 0.0% 29 STONE 10 1 5 83.3% 6 5 0 1 0 0 16.7% 24 TANEY 34 5 20 80.0% 25 21 3 1 0 0 4.0% 20 VERNON 13 3 7 70.0% 10 9 0 1 0 0 10.0% 19 WEBSTER 16 2 10 83.3% 12 11 1 0 0 0 0 0.0% 20 SW TOTAL 488 137 320 70.0% 457 422 28 7 0 0 1.5% 20 SW TOTAL 488 137 320 70.0% 457 422 28 7 0 0 1.5% 20 KC REGION ANDREW 0 2 1 33.3% 3 3 0 0 0 0 0 0.0% 28 BUCHANAN 48 12 26 68.4% 38 37 0 1 0 0 2.6% 19 CLAY 71 19 58 75.3% 77 67 8 2 0 0 0 2.6% 19 CLAY 71 19 58 75.3% 77 67 8 2 0 0 0 2.6% 22 DE KALB 2 0 2 100.0% 2 2 0 0 0 0 0.0% 18 JACKSON 470 156 285 64.6% 441 421 18 2 0 0 0.5% 18 PLATTE 31 5 25 83.3% 30 29 0 1 0 0 3.3% 21 KC TOTAL 622 194 397 67.2% 591 559 26 6 0 0 1.0% 19 STL REGION FRANKLIN 34 10 27 73.0% 37 37 0 0 0 0 0.0% 19 STL REGION FRANKLIN 34 10 27 73.0% 37 37 0 0 0 0 0.0% 19 ST CHARLES 67 20 55 73.3% 75 70 4 1 0 0 0 1.3% 19 ST CHARLES 67 20 55 73.3% 75 70 4 1 0 0 0 1.3% 19 ST LOUIS COUNTY 439 142 273 65.8% 415 397 14 4 0 0 1.0% 18 ST LOUIS COUNTY 439 142 273 65.8% 415 397 14 4 0 0 1.0% 18 ST LOUIS CITY 271 87 188 68.4% 275 268 7 0 0 0 0.0% 18 STL TOTAL 885 286 601 67.8% 887 855 27 5 0 0 0.6% 18 UNKNOWN 0 0 2 0 0.0% 2 1 1 1 0 0 0 0.0% 34														
ST CLAIR 3 0 1 100.0% 1 1 0 0 0 0.0% 29 STONE 10 1 5 83.3% 6 5 0 1 0 0 16.7% 24 TANEY 34 5 20 80.0% 25 21 3 1 0 0 4.0% 20 VERNON 13 3 7 70.0% 10 9 0 1 0 0 10.0% 19 WEBSTER 16 2 10 83.3% 12 11 1 0 0 0 0.0% 20 SW TOTAL 488 137 320 70.0% 457 422 28 7 0 0 1.5% 20 KC REGION ANDREW 0 2 1 33.3% 3 3 0 0 0 0 0.0% 2 2 0 0 2.6%														
STONE 10 1 5 83.3% 6 5 0 1 0 0 16.7% 24 TANEY 34 5 20 80.0% 25 21 3 1 0 0 4.0% 20 VERNON 13 3 7 70.0% 10 9 0 1 0 0 10.0% 19 WEBSTER 16 2 10 83.3% 12 11 1 0 0 0 0.0% 20 SW TOTAL 488 137 320 70.0% 457 422 28 7 0 0 1.5% 20 KC REGION ANDREW 0 2 1 33.3% 3 3 0 0 0 0 0.0% 28 BUCHANAN 48 12 26 68.4% 38 37 0 1 0 0 2.6% 19 DE KALB 2 </td <td></td>														
TANEY 34 5 20 80.0% 25 21 3 1 0 0 4.0% 20 VERNON 13 3 7 70.0% 10 9 0 1 0 0 10.0% 19 WEBSTER 16 2 10 83.3% 12 11 1 0 0 0 0.0% 20 SW TOTAL 488 137 320 70.0% 457 422 28 7 0 0 1.5% 20 KC REGION ANDREW 0 2 1 33.3% 3 0 0 0 0 0 0.0% 28 BUCHANAN 48 12 26 68.4% 38 37 0 1 0 0 2.6% 19 CLAY 71 19 58 75.3% 77 67 8 2 0 0 0 2.6% 19 DE KALB 2 0 2 100.0% 2 2 2 0 0 0 0 0 0.0% 18 JACKSON 470 156 285 64.6% 441 421 18 2 0 0 0.5% 18 PLATTE 31 5 25 83.3% 30 29 0 1 0 0 3.3% 21 KC TOTAL 622 194 397 67.2% 591 559 26 6 0 0 0 1.0% 19 STL REGION FRANKLIN 34 10 27 73.0% 37 37 0 0 0 0 0 0.0% 17 JEFFERSON 74 27 58 68.2% 85 83 2 0 0 0 0.0% 19 ST CHARLES 67 20 55 73.3% 75 70 4 1 0 0 1.3% 19 ST CHARLES 67 20 55 73.3% 75 70 4 1 0 0 1.3% 19 ST LOUIS COUNTY 439 142 273 65.8% 415 397 14 4 0 0 0 1.0% 18 ST LOUIS COUNTY 439 142 273 65.8% 415 397 14 4 0 0 0 1.0% 18 ST LOUIS COUNTY 271 87 188 68.4% 275 268 7 0 0 0 0 0.0% 18 ST LOUIS CITY 271 87 188 68.4% 275 268 7 0 0 0 0 0.0% 18 ST LOUIS CITY 271 87 188 68.4% 275 268 7 0 0 0 0 0.0% 34 UNKNOWN 0 0 2 0 0.0% 2 1 1 0 0 0 0.0% 34											_			
VERNON 13 3 7 70.0% 10 9 0 1 0 0 10.0% 19 WEBSTER 16 2 10 83.3% 12 11 1 0 0 0.0% 20 SW TOTAL 488 137 320 70.0% 457 422 28 7 0 0 1.5% 20 KC REGION ANDREW 0 2 1 33.3% 3 3 0 0 0 0 0.0% 28 BUCHANAN 48 12 26 68.4% 38 37 0 1 0 0 2.6% 19 CLAY 71 19 58 75.3% 77 67 8 2 0 0 2.6% 22 DE KALB 2 0 2 100.0% 2 2 0 0 0.0% 18 JACKSON 470 156 285														
WEBSTER														19
SW TOTAL 488 137 320 70.0% 457 422 28 7 0 0 1.5% 20 KC REGION ANDREW 0 2 1 33.3% 3 0 0 0 0 0 0 0.0% 28 BUCHANAN 48 12 26 68.4% 38 37 0 1 0 0 0 2.6% 19 CLAY 71 19 58 75.3% 77 67 8 2 0 0 2.6% 22 DE KALB 2 0 2 100.0% 2 2 0 0 0 0 0 0.0% 18 JACKSON 470 156 285 64.6% 441 421 18 2 0 0 0.5% 18 PLATTE 31 5 25 83.3% 30 29 0 1 0 0 3.3% 21 KC TOTAL 622 194 397 67.2% 591 559 26 6 0 0 1.0% 19 STL REGION FRANKLIN 34 10 27 73.0% 37 37 0 0 0 0 0 0.0% 19 ST CHARLES 67 20 55 73.3% 75 70 4 1 0 0 1.3% 19 ST LOUIS COUNTY 439 142 273 65.8% 415 397 14 4 0 0 1.0% 18 STL OUIS CITY 271 87 188 68.4% 275 268 7 0 0 0 0.0% 34 UNKNOWN 0 0 2 0 0.0% 34														
KC REGION ANDREW 0 2 1 33.3% 3 3 0 0 0 0.0% 28 BUCHANAN 48 12 26 68.4% 38 37 0 1 0 0 2.6% 19 CLAY 71 19 58 75.3% 77 67 8 2 0 0 2.6% 22 DE KALB 2 0 2 100.0% 2 2 0 0 0 0.0% 18 JACKSON 470 156 285 64.6% 441 421 18 2 0 0 0.5% 18 PLATTE 31 5 25 83.3% 30 29 0 1 0 0 3.3% 21 KC TOTAL 622 194 397 67.2% 591 559 26 6 0 0 1.0% 19 STL REGION FRANKLIN 34<														
BUCHANAN 48 12 26 68.4% 38 37 0 1 0 0 2.6% 19 CLAY 71 19 58 75.3% 77 67 8 2 0 0 2.6% 22 DE KALB 2 0 2 100.0% 2 2 0 0 0 0 0 0 0.0% 18 JACKSON 470 156 285 64.6% 441 421 18 2 0 0 0 0.5% 18 PLATTE 31 5 25 83.3% 30 29 0 1 0 0 3.3% 21 KC TOTAL 622 194 397 67.2% 591 559 26 6 0 0 1.0% 19 STL REGION FRANKLIN 34 10 27 73.0% 37 37 0 0 0 0 0.0% 17 JEFFERSON 74 27 58 68.2% 85 83 2 0 0 0 0.0% 19 ST CHARLES 67 20 55 73.3% 75 70 4 1 0 0 1.3% 19 ST LOUIS COUNTY 439 142 273 65.8% 415 397 14 4 0 0 1.0% 18 ST LOUIS CITY 271 87 188 68.4% 275 268 7 0 0 0 0.0% 18 STL TOTAL 885 286 601 67.8% 887 855 27 5 0 0 0.6% 18 UNKNOWN 0 0 2 0 0.0% 2 1 1 0 0 0 0.0% 34	KC REGION										_			
CLAY 71 19 58 75.3% 77 67 8 2 0 0 2.6% 22 DE KALB 2 0 2 100.0% 2 2 0 0 0 0.0% 18 JACKSON 470 156 285 64.6% 441 421 18 2 0 0 0.5% 18 PLATTE 31 5 25 83.3% 30 29 0 1 0 0 3.3% 21 KC TOTAL 622 194 397 67.2% 591 559 26 6 0 0 1.0% 19 STL REGION FRANKLIN 34 10 27 73.0% 37 37 0 0 0 0 0.0% 17 JEFFERSON 74 27 58 68.2% 85 83 2 0 0 0 0.0% 19 ST LOUIS COUNTY			48		26						0	0		19
DE KALB 2 0 2 100.0% 2 2 2 0 0 0 0 0 0.0% 18											0	0		22
JACKSON		DE KALB		0	2	100.0%		2	0	0	0	0	0.0%	18
KC TOTAL 622 194 397 67.2% 591 559 26 6 0 0 1.0% 198			470	156	285	64.6%	441	421	18	2	0	0	0.5%	18
KC TOTAL 622 194 397 67.2% 591 559 26 6 0 0 1.0% 198		PLATTE	31	5	25	83.3%		29	0		0	0	3.3%	21
STL REGION FRANKLIN 34 10 27 73.0% 37 37 0 0 0 0.0% 17 JEFFERSON 74 27 58 68.2% 85 83 2 0 0 0 0.0% 19 ST CHARLES 67 20 55 73.3% 75 70 4 1 0 0 1.3% 19 ST LOUIS COUNTY 439 142 273 65.8% 415 397 14 4 0 0 1.0% 18 ST LOUIS CITY 271 87 188 68.4% 275 268 7 0 0 0 0.0% 18 STL TOTAL 885 286 601 67.8% 887 855 27 5 0 0 0.6% 18 UNKNOWN 0 2 0 0.0% 2 1 1 0 0 0 0.0% 34		KC TOTAL	622	194	397	67.2%	591	559	26	6	0	0	1.0%	19
JEFFERSON 74 27 58 68.2% 85 83 2 0 0 0 0.0% 19 ST CHARLES 67 20 55 73.3% 75 70 4 1 0 0 1.3% 19 ST LOUIS COUNTY 439 142 273 65.8% 415 397 14 4 0 0 1.0% 18 ST LOUIS CITY 271 87 188 68.4% 275 268 7 0 0 0 0.0% 18 STL TOTAL 885 286 601 67.8% 887 855 27 5 0 0 0.6% 18 UNKNOWN 0 2 0 0.0% 2 1 1 0 0 0 0.0% 34	STL REGION		34	10						0	0			17
ST CHARLES 67 20 55 73.3% 75 70 4 1 0 0 1.3% 19 ST LOUIS COUNTY 439 142 273 65.8% 415 397 14 4 0 0 1.0% 18 ST LOUIS CITY 271 87 188 68.4% 275 268 7 0 0 0 0.0% 18 STL TOTAL 885 286 601 67.8% 887 855 27 5 0 0 0.6% 18 UNKNOWN 0 2 0 0.0% 2 1 1 0 0 0 0.0% 34									2	0	0			19
ST LOUIS COUNTY 439 142 273 65.8% 415 397 14 4 0 0 1.0% 18 ST LOUIS CITY 271 87 188 68.4% 275 268 7 0 0 0 0.0% 18 STL TOTAL 885 286 601 67.8% 887 855 27 5 0 0 0.6% 18 UNKNOWN 0 2 0 0.0% 2 1 1 0 0 0.0% 34			67	20	55	73.3%	75	70			0	0	1.3%	19
STL TOTAL 885 286 601 67.8% 887 855 27 5 0 0 0.6% 18 UNKNOWN 0 2 0 0.0% 2 1 1 0 0 0.0% 34		ST LOUIS COUNTY	439	142	273	65.8%		397	14	4	0	0	1.0%	18
UNKNOWN 0 2 0 0.0% 2 1 1 0 0 0 0.0% 34		ST LOUIS CITY	271	87	188	68.4%	275	268	7	0	0	0	0.0%	18
		STL TOTAL	885	286	601	67.8%	887	855	27	5	0	0	0.6%	18
STATEWIDE 2,840 908 1,853 67.1% 2,761 2,615 122 24 0 0 0.9% 19	UNKNOWN		0	2	0	0.0%	2	1	1	0	0	0	0.0%	34
	STATEWIDE		2,840	908	1,853	67.1%	2,761	2,615	122	24	0	0	0.9%	19

TABLE 3 TEMPORARY ASSISTANCE FAMILIES AND PAYMENTS SEPTEMBER 2018

NW REGION ATCHISON 3 0 1 4 \$980 \$245.00 0 CALDWELL 5 5 2 12 \$3.259 \$27.158 1 1 CALDWELL 5 5 2 12 \$3.259 \$27.158 1 1 CARROLL 10 7 1 18 \$3.227 \$183.17 0 CASS 36 42 1 79 \$18,102 \$229.14 3 CASS 36 \$20.00 CASS 3			CHILD ONLY	ONE PARENT	TWO PARENT	TOTAL	TOTAL	AVE PAYMENT	TEB	TEB
CALDWELL 6 6 2 112 \$3.259 \$271.58 1 CARROLL 10 7 1 18 \$3.279 \$18.102 \$229.14 3 CASS 36 42 1 79 \$18.102 \$229.14 3 CHARITON 4 1 1 2 7 7 \$1.526 \$218 0 0 CLINTON 2 5 0 7 7 \$2.082 \$229.14 3 COOPER 11 9 0 20 \$4.229 \$211.43 1 COOPER 11 9 0 20 \$4.229 \$211.43 1 DAWESS 7 5 0 12 \$2.883 \$240.25 0 GENTEY 3 1 1 0 4 \$728 \$182.05 0 GRUNDY 12 3 1 1 6 \$2.740 \$171.25 0 GRUNDY 12 3 1 1 6 \$2.740 \$171.25 0 HARRISON 9 10 0 2 2 13 \$5.155 \$245.45 1 HOLT 0 0 0 0 0 \$5.0 \$5.00 0 JOHNSON 13 20 3 36 \$8.910 \$247.40 3 LUNN 15 13 1 20 3 5 \$6.89 \$7.228 \$217.44 3 LUNN 15 13 1 22 \$5.764 \$199.76 5 LAFAYETTE 21 14 1 36 \$7.028 \$199.10 5 LUIVINGSTON 8 6 1 15 \$3.887 \$257.13 2 MERCER 1 4 0 6 5 \$1.088 \$213.00 0 NODAWAY 2 3 3 1 6 \$13.314 \$219.00 3 RECER 1 4 0 6 5 \$1.088 \$213.00 0 NODAWAY 2 3 3 1 6 \$1.314 \$219.00 3 RECER 1 4 0 0 5 \$1.088 \$219.00 3 RAY 14 10 1 2 2 \$5.764 \$199.11 0 NODAWAY 14 10 1 2 2 \$5.764 \$199.11 0 NODAWAY 2 3 1 6 \$1.314 \$219.00 3 RAY 14 10 1 2 \$5.804 \$232 \$229.50 1 SALIUN 5 5 2 2 4 \$98 \$232.888 \$232.73 8 FETTIS 62 32 4 \$98 \$232.88 \$232.73 8 FUTNAM 4 6 0 0 9 \$1.792 \$199.11 0 NWOTTH 1 1 0 0 2 \$4.545 \$229.50 1 NWOTTH 1 1 0 \$2.545 \$24.255 \$21.55 \$221.65 1 NWOTTH 1 1 0 \$2.545 \$24.255 \$21.65 1 NWOTTH 1 1 0 \$2.545 \$24.255 \$21.85 \$22.50 6 NWOTTH 1 1 0 \$2.545 \$24.255 \$22.50 6 NWOTTH 1 1 0 \$2.545 \$24.255 \$22.50 6 NWOTTH 1 1 0 \$2.545 \$24.255 \$21.85 \$22.50 6 NWOTTH 1 1 0 \$2.545 \$24.255 \$21.85 \$22.50 6 NWOTTH 1 1 0 \$2.545 \$24.255 \$21.85 \$22.50 6 NWOTTH 1 1 0 \$2.545 \$24.255 \$21.85 \$22.50 6 NWOTTH 1 1 0 \$2.545 \$24.255 \$21.85 \$22.50 6 NWOTTH 1 1 0 \$2.545 \$24.255 \$21.85 \$22.50 6 NWOTTH 1 1 0 \$2.545 \$24.255 \$21.85 \$22.50 6 NWOTTH 1 1 0 \$2.545 \$24.255 \$21.55 \$22.50 6 NWOTTH 1 1 0 \$2.545 \$24.255 \$21.55 \$22.50 6 NWOTTH 1 1 0 \$2.545 \$24.55 \$22.50 6 NWOTTH 1 1 0 \$2.55 \$25.25 \$21.85 \$22.50 6 NWOTTH 1 1 0 \$2.55 \$25.25 \$21.85 \$22.50 6 NWOTTH 1 1 0 \$2.55 \$25.25 \$21.50 \$22.50 6 NWOTTH 1 1 0 \$2.55 \$25.25 \$21.50 \$22.50 6 NWOTTH 1 1 1 0 \$2.55 \$25.25 \$20.00 0 NWOTTH 1 1 1 0										PAYMENTS
CARROLL 10 7 1 18 83.297 \$18.17 0 3 1 CASS 36 42 1 79 \$18.102 \$229.17 3 3 CHARITON 4 1 1 2 7 \$18.102 \$229.17 3 3 CHARITON 4 1 1 2 7 \$18.102 \$229.17 3 1 1 CASS 3	NW REGION			_				,		+ -
CASS		-						·		\$50
CHARITON			_					·	_	
CUINTON 2 5 5 0 7 82.082 9274.3 1 1 COOPER 11 9 0 2 34.229 9214.5 3 DAWESS 7 5 0 1 12 82.883 924.25 0 0 0 0 GENTRY 3 1 1 0 4 872.8 \$182.00 0 0 0 GENTRY 3 1 1 0 4 872.8 \$182.00 0 0 0 0 0 0 0 0 0 0 0 0 0 0 0 0 0 0								'		
COOPER								*		+ -
DAVIESS 7 5 0 12 \$2.883 \$2.40.25 0					_		. ,	,		\$50
GENTRY 3						_				
GRUNDY					_			,	_	+ -
HARRISON								*		+ -
HOLT							7-,	· ·		
JOHNSON										
LAFAYETTE		_	_			-				
LINN				_				·		,
LIMINGSTON								*		\$50
MERCER			_				. ,	*		
NODAWAY										
PETTIS						_	, ,	,	•	
PUTNAM						_		·		,
RAY 14 10 1 25 \$5,924 \$236,96 1 SALINE 24 20 2 46 \$10,440 \$226,96 1 SULLIVAN 5 5 2 0 7 7 \$1,532 \$218,86 2 WORTH 1 1 1 0 2 \$459 \$229,50 0 NWY TOTAL 272 218 24 514 \$117,167 \$227,93 35 NE REGION ADAIR 11 5 1 17 \$3,475 \$204,41 3 NE REGION ADAIR 11 1 5 1 17 \$3,475 \$204,41 3 AUDRAIN 27 17 17 1 45 \$9,799 \$217,76 0 BOONE 148 111 9 268 \$60,692 \$226,46 21 CALLAWAY 33 28 5 66 \$15,158 \$229,67 9 CLARK 5 3 0 8 \$2,160 \$270,00 1 COLE 54 76 3 133 \$31,565 \$227,33 13 GASCONADE 8 3 0 11 \$2,415 \$219,55 2 HOWARD 10 4 1 1 5 5 \$2,915 \$194,33 1 KNOX 0 1 1 0 1 \$431 \$431,00 2 LEWIS 9 4 0 13 \$3,090 \$237,69 0 LINCOLN 47 45 3 95 \$21,355 \$224,65 7 MACON 7 10 2 19 \$4,164 \$21,355 \$224,65 7 MACON 7 10 2 19 \$4,164 \$21,355 \$224,65 7 MACON 7 10 2 19 \$4,164 \$21,355 \$224,65 7 MACON 7 10 2 19 \$4,164 \$21,355 \$224,65 7 MACON 7 10 2 19 \$4,164 \$21,355 \$224,65 7 MACON 7 10 2 19 \$4,164 \$21,355 \$224,65 7 MACON 7 10 2 19 \$4,164 \$21,355 \$224,65 7 MACON 7 10 2 19 \$4,164 \$21,355 \$224,65 7 MACON 7 6 0 13 \$2,794 \$214,92 \$11 MARION 35 32 0 67 \$13,735 \$205,00 3 3 MONITEAU 11 6 4 21 \$4,892 \$232,95 1 MONROE 7 6 0 13 \$2,794 \$214,92 1 MONROMEY 17 4 0 21 \$4,892 \$232,95 1 MONROE 7 6 0 13 \$2,794 \$214,92 1 MONROMEY 17 4 0 21 \$4,892 \$232,95 1 MONROE 5 4 0 9 \$1,886 \$20,266 0 PIKE 9 9 16 1 26 \$8,191 \$223,10 0 RALLS 8 6 0 14 \$2,981 \$212,93 1 RANDOLPH 30 22 6 58 \$13,051 \$225,00 2 SCHUYLER 3 3 3 0 6 \$1,688 \$22,580 \$20,76 1 MARION 2 2 0 4 \$1,012 \$233,00 0 SHELBY 4 3 1 8 \$1,825 \$228,13 0 WARREN 26 31 1 58 \$13,878 \$232,98 1 WARREN 26 31 1 58 \$13,878 \$232,98 1 WARREN 26 31 1 58 \$13,878 \$232,98 1 CAPERIOR 75 49 5 129 \$27,784 \$215,38 8 CAPERIOR 42 21 0 63 \$32,456 \$22,500 \$22,48 11 CARTER 75 20 9 \$1,780 \$22,00 4 HOWELL 53 47 5 100 \$24,128 \$22,00 4			_				, -,	,		,
SALINE				_			. ,	*		
SULLIVAN								'		\$50 \$50
WORTH								,		
NW TOTAL 272 218 24 514 \$117,157 \$227.93 35 NE REGION ADAIR 111 5 1 17 \$3,475 \$204.41 3 AUDRAIN 27 17 14 45 \$9,799 \$217.76 0 BOONE 148 1111 9 268 \$60,692 \$226.46 21 CALLAWAY 33 28 5 66 \$15,158 \$229.67 9 CLARK 5 3 0 8 \$2,160 \$270.00 1 COLE 54 76 3 133 \$31,565 \$237.33 13 GASCONADE 8 3 0 111 \$2,415 \$219.55 2 HOWARD 10 41 11 51 10 11 41 15 45 45 40 13 \$30,00 \$237.69 0 LINCOLN 47 45 39 40 13 \$30,00 \$237.69 0 LINCOLN 47 45 30 47 45 45 40 40 41 41 41 41 41 41 41 41					_			·		,
NE REGION ADAIR AUDRAIN 27 17 1 45 \$9,799 \$217.76 0 BOONE BOONE 148 111 9 268 \$60,692 \$226.46 21 CALLAWAY 33 28 5 66 \$15,158 \$229.67 9 CLARK 5 3 0 8 \$2,160 \$270.00 1 COLE 54 76 3 133 \$31,565 \$237.33 13 GASCONADE 8 3 0 11 \$2,415 \$219.55 2 HOWARD 10 4 1 15 \$2,915 \$194.33 1 KNOX 0 1 0 1 \$8431 \$431.00 2 LEWIS 9 4 0 13 \$3,090 \$237.69 0 LINCOLN 47 45 3 95 \$21,335 \$224.58 7 MACON 7 10 0 2 19 \$4,164 \$219.16 1 MARION 35 32 0 67 \$13,735 \$205.00 3 MONITEAU 11 6 4 21 \$4,892 \$232.95 1 MONROE 7 6 0 13 \$2,794 \$214.92 1 MONROE 7 7 6 0 13 \$2,794 \$214.92 1 MONTGOMERY 17 4 0 21 \$4,258 \$20.76 1 MONTGOMERY 17 4 0 21 \$4,258 \$20.76 1 MACON RALLS 8 6 0 14 \$2,991 \$229.39 1 RANDOLPH 30 22 6 58 \$13,051 \$225.00 2 SCHUYLER 3 3 0 6 \$15,158 \$229.55 0 1 1 8 \$2,915 \$194.33 1 KNOX 1 1 0 1 1 \$2,415 \$2,915 \$194.33 1 KNOX 3 1 0 1 1 \$2,415 \$2,915 \$194.33 1 KNOX 4 1 1 5 \$2,915 \$194.33 1 KNOX 5 29,15 \$194.33 1 KNOX 5 29,16 \$1,330 \$2,27.69 0 CLEWIS 9 4 0 13 \$3,090 \$237.69 0 CLEWIS 9 4 0 13 \$3,090 \$227.69 1 CLEWIS 9 4 0 13 \$3,090 \$22.50 0 CLEWIS 10 1 1 0 1 1 1 1 1 1 1 1 1 1 1 1 1 1 1					_			,	_	
AUDRAIN 27 17 1 45 \$9,799 \$217.76 0	NE REGION	_					. ,	*		, ,
BOONE								'		
CALLAWAY 33 28 5 66 \$15,158 \$229.67 9 CLARK 5 3 0 8 \$2,160 \$270.00 1 COLE 54 76 3 133 \$31,565 \$237.33 13 GASCONADE 8 3 0 11 \$2,415 \$219.55 2 HOWARD 10 4 1 15 \$2,915 \$194.33 1 KNOX 0 1 0 1 \$431 \$431.00 2 LEWIS 9 4 0 13 \$3,090 \$237.69 0 LINCOLN 47 45 3 95 \$21,335 \$224.58 7 MACON 7 10 2 19 \$4,164 \$219.16 1 MARION 35 32 0 67 \$13,735 \$205.00 3 MONITEAU 11 6 4 21 \$4,892 \$232.95 1 MONROE 7 6 0 13 \$2,794 \$214.92 1 MONTGOMERY 17 4 0 21 \$4,258 \$202.76 1 MONTGOMERY 17 4 0 21 \$4,258 \$202.76 1 OSAGE 5 4 0 9 \$1,886 \$209.56 0 PIKE 9 16 1 26 \$6,191 \$238.12 0 RALLS 8 6 0 14 \$2,981 \$212.93 1 RANDOLPH 30 22 6 58 \$13,051 \$225.02 2 SCHUYLER 3 3 1 8 \$1,051 \$255.02 2 SCHUYLER 3 1 8 \$13,051 \$255.02 2 SCHUYLER 3 1 8 \$13,051 \$255.02 2 SCHUYLER 3 1 8 \$1,052 \$252.81 0 WARREN 26 31 1 8 \$1,052 \$252.81 0 WARREN 26 31 1 8 \$1,052 \$252.81 0 SHELBY 4 3 1 8 \$1,052 \$252.81 0 WARREN 26 31 1 8 \$1,052 \$252.81 0 WARREN 26 31 1 58 \$13,878 \$239.28 1 NE TOTAL 516 442 38 996 \$225,360 \$226.77 70 SE REGION BOLLINGER 7 11 0 18 \$4,258 \$232.24 2 BUTLER 75 49 5 129 \$27,784 \$215.38 8 CAPE GIRARDEAU 73 54 2 129 \$28,829 \$23.48 11 CARTER 7 2 0 9 \$1,703 \$189.22 0 CRAWFORD 42 21 0 63 \$32,786 \$20.295 2 DENT 23 6 3 32 \$6,136 \$191.75 2 DUNKLIN 115 45 3 163 \$34,556 \$212.00 4 HOWELL 53 47 5 105 \$24,228 \$229.79 4 IRON 14 6 1 21 \$4,026 \$191.71 2								,		\$1,050
CLARK 5 3 0 8 \$2,160 \$270.00 1								·		. ,
GASCONADE 8 3 0 111 \$2,415 \$219.55 2 HOWARD 10 4 1 15 \$2,915 \$194.33 1 1 KNOX 0 1 1 0 1 \$431 \$431.00 2 2 LEWIS 9 4 0 13 \$3,090 \$237.69 0 LINCOLN 47 45 3 95 \$21,335 \$224.58 7 MACON 7 10 2 19 \$4,164 \$219.16 1 MARION 35 32 0 67 \$13,735 \$205.00 3 MARION 35 32 0 67 \$13,735 \$205.00 3 MONITEAU 11 6 4 21 \$4,892 \$232.95 1 MONTEAU 11 6 4 21 \$4,892 \$232.95 1 MONTEAU 11 6 4 21 \$4,892 \$232.95 1 MONTEAU 11 6 4 21 \$4,258 \$202.76 1 MONTGOMERY 17 4 0 21 \$4,258 \$202.76 1 MONTGOMERY 17 4 0 21 \$4,258 \$202.76 1 MONTGOMERY 17 4 0 9 \$1,886 \$209.56 0 PIKE 9 16 1 26 \$6,191 \$238.12 0 RALLS 8 6 0 144 \$2,981 \$212.93 1 MONTGOMERY 30 22 6 58 \$13,051 \$225.02 2 SCHUYLER 3 3 3 0 6 \$1,658 \$276.33 0 MONTGOMERY 3 1 8 \$1,825 \$25.00 0 SCOTLAND 2 2 0 4 \$1,012 \$253.00 0 SCOTLAND 2 1 8 \$1,886 \$203.28 1 1 8 \$1,825 \$228.13 0 MONTGOMERY 1 1 8 \$1,825 \$228.13 0 MONTGOMERY 1 1 1 0 18 \$4,288 \$238.22 2 2 SCOTTAL 516 \$442 \$38 \$996 \$225,360 \$226.27 70 SE REGION BOLLINGER 7 11 0 18 \$4,288 \$233.28 1 NETOTAL 516 \$442 \$38 \$996 \$225,360 \$226.27 70 SE REGION BOLLINGER 7 11 0 18 \$4,288 \$233.22 2 DENT 2 2 0 9 \$1,703 \$189.22 0 CARWFORD 42 21 0 63 \$12,786 \$223.98 11 CARTER 7 2 0 9 \$1,703 \$189.22 0 CARWFORD 42 21 0 63 \$12,786 \$223.99 \$22 DENT 2 3 6 3 32 \$6,136 \$191.75 2 DUNKLIN 115 45 3 47 5 105 \$24,128 \$229.99 4 4 HOWELL 53 47 5 105 \$24,128 \$229.99 4 1 POUNKLIN 115 45 3 47 5 105 \$24,128 \$229.99 4 1 POUNKLIN 115 45 3 47 5 105 \$24,128 \$229.99 4 1 POUNKLIN 115 45 3 47 5 105 \$24,128 \$229.99 4 1 POUNKLIN 115 45 3 47 5 105 \$24,128 \$229.99 4 1 POUNKLIN 115 45 3 47 5 105 \$24,128 \$229.99 4 1 POUNKLIN 115 45 3 47 5 105 \$24,128 \$229.99 4 1 POUNKLIN 115 45 3 47 5 105 \$24,128 \$229.99 4 1 POUNKLIN 115 45 3 47 5 105 \$24,128 \$229.99 4 1 POUNKLIN 115 45 3 47 5 105 \$24,128 \$229.99 4 1 POUNKLIN 14 6 1 21 \$4,026 \$191.71 2		CLARK						·	1	\$50
HOWARD		COLE	54	76	3	133	\$31,565	\$237.33	13	\$650
KNOX		GASCONADE	8	3	0	11	\$2,415	\$219.55	2	\$100
LEWIS 9 4 0 13 \$3,090 \$237.69 0		HOWARD	10	4	1	15	\$2,915	\$194.33	1	\$50
LINCOLN 47 45 3 95 \$21,335 \$224.58 7 MACON 7 10 2 19 \$4,164 \$219.16 1 MARION 35 32 0 67 \$13,735 \$205.00 3 MONITEAU 111 6 4 21 \$4,892 \$232.95 1 MONROE 7 6 0 13 \$2,794 \$214.92 1 MONTGOMERY 17 4 0 21 \$4,258 \$202.76 1 OSAGE 5 4 0 9 \$1,886 \$209.56 0 PIKE 9 16 1 26 \$6,191 \$238.12 0 RALLS 8 6 0 0 14 \$2,981 \$212.93 1 RANDOLPH 30 22 6 58 \$13,051 \$225.02 2 SCHUYLER 3 3 3 0 6 \$1,658 \$276.33 0 SCOTLAND 2 2 0 4 \$1,012 \$253.00 0 SHELBY 4 3 1 8 \$1,825 \$228.13 0 WARREN 26 31 1 58 \$13,878 \$239.28 1 NE TOTAL 516 442 38 996 \$225,360 \$226.27 70 SE REGION BOLLINGER 7 11 0 18 \$4,288 \$238.22 2 BUTLER 75 49 5 129 \$27,784 \$215.38 8 CAPE GIRARDEAU 73 54 2 129 \$28,829 \$223.48 11 CARTER 7 2 0 9 \$1,703 \$189.22 0 CRAWFORD 42 21 0 63 \$12,786 \$202.95 2 DENT 23 6 3 32 \$6,136 \$191.75 2 DUNKLIN 115 45 3 163 \$34,656 \$212.00 4 HOWELL 53 47 5 105 \$224.12 822.97 4 IRON 14 6 1 21 \$4,026 \$191.71 2		KNOX	0	1	0	1	\$431	\$431.00	2	\$100
MACON 7		LEWIS	9	4	0	13	\$3,090	\$237.69	0	\$0
MARION 35 32 0 67 \$13,735 \$205.00 3		LINCOLN	47	45	3	95	\$21,335	\$224.58	7	\$350
MONITEAU		MACON	7	10	2	19	\$4,164	\$219.16	1	\$50
MONROE		MARION	35	32	0	67	\$13,735	\$205.00	3	\$150
MONTGOMERY		MONITEAU	11	6	4	21	\$4,892	\$232.95	1	\$50
OSAGE 5 4 0 9 \$1,886 \$209.56 0 PIKE 9 16 1 26 \$6,191 \$238.12 0 RALLS 8 6 0 14 \$2,981 \$212.93 1 RANDOLPH 30 22 6 58 \$13,051 \$225.02 2 SCHUYLER 3 3 0 6 \$1,658 \$276.33 0 SCOTLAND 2 2 0 4 \$1,012 \$253.00 0 SHELBY 4 3 1 8 \$1,825 \$228.13 0 WARREN 26 31 1 58 \$13,878 \$239.28 1 NE TOTAL 516 442 38 996 \$225,360 \$226.27 70 SE REGION BOLLINGER 7 11 0 18 \$4,288 \$238.22 2 BUTLER 75 49 5 129		MONROE	7	6	0	13	\$2,794	\$214.92	1	\$50
PIKE 9 16 1 26 \$6,191 \$238.12 0 RALLS 8 6 0 14 \$2,981 \$212.93 1 RANDOLPH 30 22 6 58 \$13,051 \$225.02 2 SCHUYLER 3 3 0 6 \$1,658 \$276.33 0 SCOTLAND 2 2 0 4 \$1,012 \$253.00 0 SHELBY 4 3 1 8 \$1,825 \$228.13 0 WARREN 26 31 1 58 \$13,878 \$239.28 1 NE TOTAL 516 442 38 996 \$225,360 \$226.27 70 SE REGION BOLLINGER 7 11 0 18 \$4,288 \$238.22 2 BUTLER 75 49 5 129 \$27,784 \$215.38 8 CAPE GIRARDEAU 73 54 2 <td< td=""><td></td><td>MONTGOMERY</td><td>17</td><td>4</td><td>0</td><td>21</td><td>\$4,258</td><td>\$202.76</td><td>1</td><td>+</td></td<>		MONTGOMERY	17	4	0	21	\$4,258	\$202.76	1	+
RALLS 8 6 0 14 \$2,981 \$212.93 1 RANDOLPH 30 22 6 58 \$13,051 \$225.02 2 SCHUYLER 3 3 0 6 \$1,658 \$276.33 0 SCOTLAND 2 2 0 4 \$1,012 \$253.00 0 SHELBY 4 3 1 8 \$1,825 \$228.13 0 WARREN 26 31 1 58 \$13,878 \$239.28 1 NE TOTAL 516 442 38 996 \$225,360 \$226.27 70 SE REGION BOLLINGER 7 11 0 18 \$4,288 \$238.22 2 BUTLER 75 49 5 129 \$27,784 \$215.38 8 CAPE GIRARDEAU 73 54 2 129 \$28,829 \$223.48 11 CARTER 7 2 0										
RANDOLPH 30 22 6 58 \$13,051 \$225.02 2 SCHUYLER 3 3 0 6 \$1,658 \$276.33 0 SCOTLAND 2 2 0 4 \$1,012 \$253.00 0 SHELBY 4 3 1 8 \$1,825 \$228.13 0 WARREN 26 31 1 58 \$13,878 \$239.28 1 NE TOTAL 516 442 38 996 \$225,360 \$226.27 70 SE REGION BOLLINGER 7 11 0 18 \$4,288 \$238.22 2 BUTLER 75 49 5 129 \$27,784 \$215.38 8 CAPE GIRARDEAU 73 54 2 129 \$28,829 \$223.48 11 CARTER 7 2 0 9 \$1,703 \$189.22 0 CRAWFORD 42 21 0									0	
SCHUYLER 3 3 0 6 \$1,658 \$276.33 0 SCOTLAND 2 2 0 4 \$1,012 \$253.00 0 SHELBY 4 3 1 8 \$1,825 \$228.13 0 WARREN 26 31 1 58 \$13,878 \$239.28 1 NE TOTAL 516 442 38 996 \$225,360 \$226.27 70 SE REGION BOLLINGER 7 11 0 18 \$4,288 \$238.22 2 BUTLER 75 49 5 129 \$27,784 \$215.38 8 CAPE GIRARDEAU 73 54 2 129 \$28,829 \$223.48 11 CARTER 7 2 0 9 \$1,703 \$189.22 0 CRAWFORD 42 21 0 63 \$12,786 \$202.95 2 DENT 23 6 3										Ť
SCOTLAND 2 2 0 4 \$1,012 \$253.00 0 SHELBY 4 3 1 8 \$1,825 \$228.13 0 WARREN 26 31 1 58 \$13,878 \$239.28 1 NE TOTAL 516 442 38 996 \$225,360 \$226.27 70 SE REGION BOLLINGER 7 11 0 18 \$4,288 \$238.22 2 BUTLER 75 49 5 129 \$27,784 \$215.38 8 CAPE GIRARDEAU 73 54 2 129 \$28,829 \$223.48 11 CARTER 7 2 0 9 \$1,703 \$189.22 0 CRAWFORD 42 21 0 63 \$12,786 \$202.95 2 DENT 23 6 3 32 \$6,136 \$191.75 2 DUNKLIN 115 45 3										
SHELBY 4 3 1 8 \$1,825 \$228.13 0 WARREN 26 31 1 58 \$13,878 \$239.28 1 NE TOTAL 516 442 38 996 \$225,360 \$226.27 70 SE REGION BOLLINGER 7 11 0 18 \$4,288 \$238.22 2 BUTLER 75 49 5 129 \$27,784 \$215.38 8 CAPE GIRARDEAU 73 54 2 129 \$28,829 \$223.48 11 CARTER 7 2 0 9 \$1,703 \$189.22 0 CRAWFORD 42 21 0 63 \$12,786 \$202.95 2 DENT 23 6 3 32 \$6,136 \$191.75 2 DUNKLIN 115 45 3 163 \$34,556 \$212.00 4 HOWELL 53 47 5						6				+ -
WARREN 26 31 1 58 \$13,878 \$239.28 1 NE TOTAL 516 442 38 996 \$225,360 \$226.27 70 SE REGION BOLLINGER 7 11 0 18 \$4,288 \$238.22 2 BUTLER 75 49 5 129 \$27,784 \$215.38 8 CAPE GIRARDEAU 73 54 2 129 \$28,829 \$223.48 11 CARTER 7 2 0 9 \$1,703 \$189.22 0 CRAWFORD 42 21 0 63 \$12,786 \$202.95 2 DENT 23 6 3 32 \$6,136 \$191.75 2 DUNKLIN 115 45 3 163 \$34,556 \$212.00 4 HOWELL 53 47 5 105 \$24,128 \$229.79 4 IRON 14 6 1 21 \$4,026 \$191.71 2										
NE TOTAL 516 442 38 996 \$225,360 \$226,27 70 SE REGION BOLLINGER 7 11 0 18 \$4,288 \$238.22 2 BUTLER 75 49 5 129 \$27,784 \$215.38 8 CAPE GIRARDEAU 73 54 2 129 \$28,829 \$223.48 11 CARTER 7 2 0 9 \$1,703 \$189.22 0 CRAWFORD 42 21 0 63 \$12,786 \$202.95 2 DENT 23 6 3 32 \$6,136 \$191.75 2 DUNKLIN 115 45 3 163 \$34,556 \$212.00 4 HOWELL 53 47 5 105 \$24,128 \$229.79 4 IRON 14 6 1 21 \$4,026 \$191.71 2										
SE REGION BOLLINGER 7 11 0 18 \$4,288 \$238.22 2 BUTLER 75 49 5 129 \$27,784 \$215.38 8 CAPE GIRARDEAU 73 54 2 129 \$28,829 \$223.48 11 CARTER 7 2 0 9 \$1,703 \$189.22 0 CRAWFORD 42 21 0 63 \$12,786 \$202.95 2 DENT 23 6 3 32 \$6,136 \$191.75 2 DUNKLIN 115 45 3 163 \$34,556 \$212.00 4 HOWELL 53 47 5 105 \$24,128 \$229.79 4 IRON 14 6 1 21 \$4,026 \$191.71 2										Ť
BUTLER 75 49 5 129 \$27,784 \$215.38 8 CAPE GIRARDEAU 73 54 2 129 \$28,829 \$223.48 11 CARTER 7 2 0 9 \$1,703 \$189.22 0 CRAWFORD 42 21 0 63 \$12,786 \$202.95 2 DENT 23 6 3 32 \$6,136 \$191.75 2 DUNKLIN 115 45 3 163 \$34,556 \$212.00 4 HOWELL 53 47 5 105 \$24,128 \$229.79 4 IRON 14 6 1 21 \$4,026 \$191.71 2										. ,
CAPE GIRARDEAU 73 54 2 129 \$28,829 \$223.48 11 CARTER 7 2 0 9 \$1,703 \$189.22 0 CRAWFORD 42 21 0 63 \$12,786 \$202.95 2 DENT 23 6 3 32 \$6,136 \$191.75 2 DUNKLIN 115 45 3 163 \$34,556 \$212.00 4 HOWELL 53 47 5 105 \$24,128 \$229.79 4 IRON 14 6 1 21 \$4,026 \$191.71 2	SE REGION									
CARTER 7 2 0 9 \$1,703 \$189.22 0 CRAWFORD 42 21 0 63 \$12,786 \$202.95 2 DENT 23 6 3 32 \$6,136 \$191.75 2 DUNKLIN 115 45 3 163 \$34,556 \$212.00 4 HOWELL 53 47 5 105 \$24,128 \$229.79 4 IRON 14 6 1 21 \$4,026 \$191.71 2										
CRAWFORD 42 21 0 63 \$12,786 \$202.95 2 DENT 23 6 3 32 \$6,136 \$191.75 2 DUNKLIN 115 45 3 163 \$34,556 \$212.00 4 HOWELL 53 47 5 105 \$24,128 \$229.79 4 IRON 14 6 1 21 \$4,026 \$191.71 2										·
DENT 23 6 3 32 \$6,136 \$191.75 2 DUNKLIN 115 45 3 163 \$34,556 \$212.00 4 HOWELL 53 47 5 105 \$24,128 \$229.79 4 IRON 14 6 1 21 \$4,026 \$191.71 2						_			_	
DUNKLIN 115 45 3 163 \$34,556 \$212.00 4 HOWELL 53 47 5 105 \$24,128 \$229.79 4 IRON 14 6 1 21 \$4,026 \$191.71 2								·		
HOWELL 53 47 5 105 \$24,128 \$229.79 4 IRON 14 6 1 21 \$4,026 \$191.71 2								·		
IRON 14 6 1 21 \$4,026 \$191.71 2								·		
								·		
MARIES 4 4 3 11 \$2,815 \$255.91 0								·		

TABLE 3 TEMPORARY ASSISTANCE FAMILIES AND PAYMENTS SEPTEMBER 2018

		CHILD ONLY	ONE PARENT	TWO PARENT	TOTAL	TOTAL	AVE PAYMENT	TEB	TEB
SE REGION	MISSISSIPPI	FAMILIES 24	FAMILIES 28	FAMILIES 2	FAMILIES 54	PAYMENTS \$12,122	PER FAMILY \$224.48	FAMILIES 3	PAYMENTS \$150
SE REGION	NEW MADRID	42	32	1	75	\$16,511	\$224.46	5	
	OREGON	19	9	0	28	\$6,207	\$221.68	1	\$50
	PEMISCOT	66	44	1	111	\$23.934	\$215.62	5	· ·
	PERRY	9	6	0	15	\$3,730	\$248.67	4	
	PHELPS	31	29	3	63	\$14,401	\$228.59	1	\$50
	PULASKI	31	35	4	70	\$15,319	\$218.84	5	
	REYNOLDS	3	4	2	9	\$1,848	\$205.33	0	,
	RIPLEY	25	12	1	38	\$8,626	\$227.00	3	·
	ST FRANCOIS	105	54	6	165	\$33,130	\$200.79	8	·
	STE GENEVIEVE	14	8	3	25	\$5,556	\$222.24	1	\$50
	SCOTT	107	52	3	162	\$34,714	\$214.28	10	·
	SHANNON	6	11	3	20	\$4,931	\$246.55	1	\$50
	STODDARD	35	25	0	60	\$13,200	\$220.00	4	\$200
	TEXAS	27	28	1	56	\$13,600	\$242.86	0	\$0
	WASHINGTON	55	21	3	79	\$17,055	\$215.89	7	-
	WAYNE	13	7	4	24	\$5,714	\$238.08	0	
	WRIGHT	16	24	2	42	\$9,910	\$235.95	5	\$250
	SE TOTAL	1,064	682	64	1,810	\$395,011	\$218.24	101	\$5,050
SW REGION	BARRY	39	27	6	72	\$16,089	\$223.46	3	\$150
	BARTON	11	6	2	19	\$3,646	\$191.89	1	\$50
	BATES	11	5	2	18	\$3,880	\$215.56	3	\$150
	BENTON	21	10	1	32	\$7,263	\$226.97	1	\$50
	CAMDEN	18	19	0	37	\$8,158	\$220.49	1	\$50
	CEDAR	18	16	3	37	\$7,976	\$215.57	1	\$50
	CHRISTIAN	40	29	5	74	\$15,683	\$211.93	8	\$400
	DADE	3	6	0	9	\$2,070	\$230.00	1	\$50
	DALLAS	20	10	0	30	\$5,933	\$197.77	3	\$150
	DOUGLAS	8	9	0	17	\$3,990	\$234.71	1	\$50
	GREENE	186	202	14	402	\$93,448	\$232.46	39	\$1,950
	HENRY	25	22	1	48	\$9,988	\$208.08	2	
	HICKORY	7	12	0	19	\$4,397	\$231.42	1	\$50
	JASPER	127	94	6	227	\$51,781	\$228.11	15	,
	LACLEDE	44	35	4	83	\$19,498	\$234.92	5	
	LAWRENCE	31	23	5	59	\$14,990	\$254.07	2	
	MCDONALD	33	12	0	45	\$9,918	\$220.40	1	\$50
	MILLER	31	17	0	48	\$9,284	\$193.42	3	·
	MORGAN	25	14	2	41	\$8,678	\$211.66	0	+ -
	NEWTON	47	37	3	87	\$17,954	\$206.37	2	,
	OZARK	8	10		18	\$4,100	\$227.78	0	
	POLK	31	27	2	60	\$12,998	\$216.63	2	
	ST CLAIR	8	7	0	15	\$3,564	\$237.60	0	
	STONE TANEY	16 35	12 24	0 2	28 61	\$5,147 \$14,457	\$183.82 \$237.00	1 6	7
	VERNON	21	24 25	3	49	\$14,457 \$11,536	\$237.00 \$235.43	4	
	WEBSTER	27	25 15	0	49	\$11,536	\$235.43	4	\$200
	SW TOTAL	891	725	61	1,677	\$375,633	\$219.21	107	\$5,350
KC REGION	ANDREW	4	5	0	9	\$375,633 \$1,957	\$223.99	0	
NO NEGIOIV	BUCHANAN	96	77	2	175	\$37,454	\$217.44	15	, ,
	CLAY	83	106	10	199	\$46,739	\$234.87	23	
	DE KALB	3	5	0	8	\$1,688	\$211.00	0	-
	JACKSON	688	873	43	1,604	\$363,194	\$226.43	140	+ -
	PLATTE	30	31	5	66	\$14,241	\$215.77	5	- :
	KC TOTAL	904	1,097	60	2,061	\$465,273	\$225.75	183	
STL REGION	FRANKLIN	70	64	2	136	\$30,514	\$224.37	8	
	JEFFERSON	72	107	9	188	\$42,501	\$226.07	11	\$550
	ST CHARLES	94	108	7	209	\$47,457	\$227.07	16	
	ST LOUIS COUNTY	643	753	20	1,416	\$323,031	\$228.13	124	•
	ST LOUIS CITY	678	630	30	1,338	\$295,442	\$220.81	104	
	STL TOTAL	1,557	1,662	68	3,287	\$738,945	\$224.81	263	
UNKNOWN		2	8	00	10	\$3,411	\$341.10	203	
STATEWIDE		5,206	4,834	315	10,355	\$2,320,790	\$224.12	761	\$38,200

TABLE 4 TEMPORARY ASSISTANCE FAMILIES AND PERSONS RECEIVING CASH SEPTEMBER 2018

		FAMILIES	CHILDREN	PARENTS/ CARETAKERS	PERSONS	TEB FAMILIES	TEB CHILDREN	TEB PARENTS/	TEB PERSONS	TOTAL TA & TEB
		RECEIVING	RECEIVING	RECEIVING	RECEIVING		RECEIVING	CARETAKERS	RECEIVING	
NW REGION		4	9	2	11	0		0		
	CALDWELL	12	32	9	41	1	1	1	2	
	CARROLL	18	25	9	34	0		0		
	CASS	79	137	44	181	3		3		1
	CHARITON	7	10	5	15	0	_	0	_	_
	CLINTON	7	17	5	22	1	2	1		
	COOPER DAVIESS	20	31	9	40	3		2		
	GENTRY	12 4	23 5	5 1	28	0		0	_	
	GRUNDY	16	21	5	6 26	0		0	_	
	HARRISON	21	42	13	55	1	1	1		
	HOLT	0	0	0	0	0	'	0		
	JOHNSON	36	67	26	93	5	10	5		
	LAFAYETTE	36	59	16	75	3		3		
	LINN	29	46	15	61	1		1		1
	LIVINGSTON	15	30	8	38	2		2		
	MERCER	5	9	4	13	0		0		+
-	NODAWAY	6	11	5	16	3		3		-
	PETTIS	98	216	40	256	8		9		-
-	PUTNAM	90	12	5	17	0		0		
	RAY	25	51	12	63	1	3	0	_	
	SALINE	46	80	24	104	1	3	0		
	SULLIVAN	7	16	2	18	2		2		
	WORTH	2	6	1	7	0		0		
	NW TOTAL	514	955	265	1.220	35	75	33	_	
NE REGION	ADAIR	17	24	7	31	3		3		, , , ,
	AUDRAIN	45	81	19	100	0		0		
	BOONE	268	500	129	629	21	39	21	60	
	CALLAWAY	66	118	38	156	9		8		
	CLARK	8	16	3	19	1	1	1	2	21
	COLE	133	251	82	333	13	32	13	45	378
	GASCONADE	11	18	3	21	2	3	2	5	26
	HOWARD	15	25	6	31	1	1	1	2	33
	KNOX	1	5	1	6	2	5	2	7	13
	LEWIS	13	29	4	33	0	0	0	0	33
	LINCOLN	95	165	51	216	7	11	7	18	234
	MACON	19	33	14	47	1	4	1	5	52
	MARION	67	100	32	132	3	4	3	7	139
	MONITEAU	21	40	14		1	1	1		
	MONROE	13	21	6	27	1	1	1		
	MONTGOMERY	21	35	4	39	1	3	1	4	
	OSAGE	9	14	4	18	0	0	0	0	
	PIKE	26	52	18	70	0	0	0		_
	RALLS	14	29	6	35	1		1		
	RANDOLPH	58	99	34	133	2		1		
	SCHUYLER	6	9	3	12	0		0		
	SCOTLAND	4	8	2	10	0		0		
	SHELBY	8	18	5	23	0		0		_
	WARREN	58	110	33	143	1		1		
	NE TOTAL	996	1,800	518	2,318	70		68		
SE REGION	BOLLINGER	18	30	11	41	2		2		_
	BUTLER	129	234	59	293	8		8		
	CAPE GIRARDEAU	129	244	58	302	11	23	12		
	CARTER	9	18	2	20	0		0		
	CRAWFORD	63	101	22	123	2		2		
	DENT	32	47	12	59	2		2		
	DUNKLIN	163	302	51	353	4		4		+
	HOWELL	105	182	57	239	4		3		
	IRON	21	27	8	35	2		2		
	MADISON	34	61	14	75	3		3		
	MARIES	11	21	10	31	0	0	0	0	31

TABLE 4 TEMPORARY ASSISTANCE FAMILIES AND PERSONS RECEIVING CASH SEPTEMBER 2018

FAULES PAULES P											
REGINN IMSSISSIPPI 95 107 39 1132 3 6 80 22 88 140 140 39 6 160 39 6 170 150 150 150 150 150 150 150 150 150 15			EAMILIES	CHII DDEN	PARENTS/	DEDSONS		TEB CHILDREN	TEB	TEB	TOTAL
NEW MADRID 76							_				
OREGON 28 54 9 63 1 2 1 3 66 PEMISCOT 111 207 45 252 5 12 4 10 268 PERRY 16 32 7 38 4 7 4 11 10 268 PERRY 16 32 7 38 4 7 4 11 10 268 PERRY 16 32 7 38 4 7 4 11 14 PULASKI 70 117 43 160 5 8 4 12 172 REYNOLDS 9 18 9 27 0 0 0 0 0 0 27 RIPLEY 38 70 14 84 3 6 3 3 9 93 SIFRANCOIS 165 268 66 334 8 12 8 18 335 SIFRANCOIS 165 268 66 334 8 12 8 18 335 SIFE GENEVIVE 25 44 14 88 1 2 11 3 10 23 371 SHANNON 20 40 17 57 1 1 1 1 2 371 SHANNON 20 40 17 57 1 1 1 1 2 371 SHANNON 70 176 26 152 7 14 7 21 173 WAYNE 24 43 15 58 0 0 0 0 0 0 1 13 WASHINGTON 79 126 26 152 7 14 7 21 173 WAYNE 24 43 15 58 0 0 0 0 0 0 0 0 0	SE REGION	MISSISSIPPI			32			6			140
PEMISCOT		NEW MADRID	75	127	34	161	5	13	5	18	179
PERRY		OREGON	28	54	9	63	1	2	1	3	66
PHELPS		PEMISCOT	111	207	45	252	5	12	4	16	268
PULASKI		PERRY	15	32	7	39	4	7	4	11	
REYNOLDS 9 18 9 27 0 0 0 0 0 27 RPILEY 38 70 14 84 3 6 3 9 93 ST FRANCOIS 165 268 66 334 8 12 6 18 352 STE GENEVIEVE 25 444 14 58 1 2 1 6 18 352 STE GENEVIEVE 25 444 14 58 1 2 1 13 10 22 371 SHANNON 20 40 17 57 1 1 1 1 2 2 59 STODDARD 60 96 25 112 4 4 8 3 11 2 2 1 13 11 122 TEXAS 56 108 30 138 0 0 0 0 0 133 WASHINGTON 79 128 26 152 7 14 7 7 1 1 1 2 59 WAYNE 24 43 15 58 0 0 0 0 0 0 3 33 WASHINGTON 79 128 168 18 58 0 0 0 0 0 0 3 68 WRIGHT 42 78 28 106 8 8 4 4 12 118 STOTAL 1,110 3,190 811 4,001 101 184 94 278 4,279 SW REGION BARRY 72 134 39 173 3 5 3 3 3 6 46 BENTON 19 29 10 38 1 2 1 3 3 42 BATES 18 31 9 40 3 3 3 3 3 6 46 BENTON 32 55 12 67 1 1 1 1 2 66 CAMDEN 37 67 22 88 1 1 2 0 0 2 9 11 CEDAR 37 67 22 88 1 1 2 0 0 1 8 1 CEDAR 37 67 22 88 1 1 2 0 0 1 8 1 CEDAR 37 67 22 88 1 1 2 0 0 1 1 8 1 CEDAR 39 177 6 23 11 2 1 3 3 26 DALLAS 30 477 10 57 3 5 3 5 3 8 60 DOUGLAS 17 7 1 2 1 1 2 4 8 GREENE 40 70 4 22 9 33 3 8 6 1 1 2 1 1 3 3 26 DALLAS 30 477 10 57 3 3 5 5 3 8 60 DOUGLAS 17 7 1 4 1 1 1 1 2 2 66 CAMDEN 37 67 22 88 1 1 2 0 0 2 9 91 CHIRSTIAN 74 121 39 160 8 1 1 2 1 3 3 26 DALLAS 30 477 10 57 3 5 5 3 8 60 DOUGLAS 17 37 9 46 1 1 1 1 1 2 2 66 CAMDEN 48 77 2 13 3 1 6 7 2 2 1 3 3 26 DALLAS 30 477 10 57 3 5 5 3 8 60 DOUGLAS 17 37 9 46 1 1 1 1 1 2 2 66 CAMDEN 48 77 23 100 2 2 2 3 3 5 105 CHIRSTIAN 48 77 23 100 2 2 2 3 3 5 105 CHIRSTIAN 48 77 23 100 2 2 2 3 3 5 105 CHIRSTIAN 48 77 23 100 2 2 2 3 3 5 105 CHIRSTIAN 48 77 23 100 2 2 2 3 3 5 105 CHIRSTIAN 48 77 23 100 2 2 2 3 3 5 105 CHIRSTIAN 49 77 23 100 2 2 2 3 3 5 105 CHIRSTIAN 49 77 23 100 2 2 2 3 3 5 105 CHIRSTIAN 49 77 23 100 2 2 2 3 3 5 105 CHIRSTIAN 49 77 23 100 2 2 2 3 3 5 105 CHIRSTIAN 49 77 23 100 2 2 2 3 3 5 105 CHIRSTIAN 49 77 23 100 2 2 2 3 3 5 105 CHIRSTIAN 49 77 23 100 2 2 2 3 3 5 105 CHIRSTIAN 49 77 23 100 2 2 2 3 3 5 105 CHIRSTIAN 49 77 23 100 2 2 2 3 3 5 105 CHIRSTIAN 49 77 23 100 2 2 2 3 3 5 105 CHIRSTIAN 49 77 23 100 2 2 2 3 3 5 105 CHIRSTIAN 49 77 23 100 2 2 2 3 3 5 105 CHIRSTIAN 49 79 79 79 79 79 79 79 79 79 79 79 79 79		PHELPS		105	35	140	-	3	1	4	
RIPLEY 38 70 14 84 3 6 3 9 33		PULASKI	70	117	43	160	5	8	4	12	172
ST FRANCOIS		REYNOLDS	9	18	9	27			0	0	
STE GENEWEY		RIPLEY	38	70	14	84		6	3	9	93
SCOTT			165	268	66	334	8	12	6	18	
SHANNON		STE GENEVIEVE	25	44		58	1		1		
STODDARP 60 96 25 121 4 8 3 11 122 124 125 125 125 125 125 125 125 125 125 125 125 125 125 125 125 125 125 125 125 125 125 125 125 125 125 125 125 125 125 125 125 125 125 125 125 125 125 125 125 125 125 125 125 125 125 125 125 125 125 125 125 125 125 125 125 125 125 125 125 125 125 125 125 125 125 125 125 125 125 125 125 125 125 125 125 125 125 125 125 125 125 125 125 125 125 125 125 125 125 125 125 125 125 125 125 125 125 125 125 125 125 125 125 125 125 125 125 125 125 125 125 125 125 125 125 125 125 125 125 125 125 125 125 125 125 125 125 125 125 125 125 125 125 125 125 125 125 125 125 125 125 125 125 125 125 125 125 125 125 125 125 125 125 125 125 125 125 125 125 125 125 125 125 125 125 125 125 125 125 125 125 125 125 125 125 125 125 125 125 125 125 125 125 125 125 125 125 125 125 125 125 125 125 125 125 125 125 125 125 125 125 125 125 125 125 125 125 125 125 125 125 125 125 125 125 125 125 125 125 125 125 125 125 125 125 125 125 125 125 125 125 125 125 125 125 125 125 125 125 125 125 125 125 125 125 125 125 125 125 125 125 125 125 125 125 125 125 125 125 125 125 125 125 125 125 125 125 125 125 125 125 125 125 125 125 125 125 125 125 125 125 125 125 125 125 125 125 125 125 125 125 125 125 125 125 125 125 125 125 125 125 125 125 125 125 125 125 125 125 125 125 125 125 125 125 125 125 125 125 125 125 125 125 125 125 125 125 125 125 125 125		SCOTT	162	290			_	13	10		
TEXAS MASHINGTON 19 126 26 152 7 14 7 21 172											
WASHINGTON		STODDARD	60	96	25	121		8	3	11	132
WAYNE		TEXAS		108		138		0			
WRIGHT				_							
SW REGION BARRY 72 134 339 173 3 5 3 8 181 BARTON 19 29 10 39 1 2 1 3 3 42 BATES 18 31 9 40 3 3 3 3 6 46 BENTON 32 55 12 67 1 1 1 0 1 1 2 69 CAMDEN 37 61 19 80 1 1 1 0 1 1 81 CEDAR 37 67 22 89 1 2 0 0 2 91 CHRISTIAN 74 121 38 160 8 12 8 20 180 DADE 9 17 6 23 1 2 1 3 26 DALLAS 30 47 10 57 3 5 3 8 65 DOUGLAS 17 37 9 46 1 1 1 1 1 2 48 GREENY 402 704 229 933 9 81 1 1 2 1 3 26 DHIKORY 19 32 1 2 44 1 3 1 1 1 2 1 2 48 JASPER 227 429 105 534 15 25 15 40 574 LACLEDE 83 156 43 199 5 7 5 12 2 11 LAWRENGE 59 122 33 155 2 5 15 40 574 MCDONALD 45 89 12 101 1 3 1 4 48 MCDONALD 45 89 12 101 1 3 1 4 105 MCDANALD 45 89 12 101 1 3 1 4 105 MCDANALD 45 89 12 101 1 3 1 4 105 MCDANALD 45 89 12 101 1 3 1 1 1 1 1 2 11 MCDANALD 45 89 12 1 1 1 3 1 1 1 1 1 1 1 1 1 1 1 1 1 1		WAYNE				58					
SW REGION BARRY 72 134 39 173 3 5 3 8 181 BARTON 19 29 110 38 1 2 1 1 3 42 44 6 6 6 6 6 6 6 6				_			_				_
BARTON 19 29 10 39 11 2 1 1 3 42 BATES 18 31 9 40 3 3 3 3 8 6 46 BENTON 32 55 12 67 1 1 1 1 1 2 69 CAMDEN 37 61 19 80 11 1 2 0 1 81 CEDAR 37 67 22 89 1 2 0 2 91 CHRISTIAN 74 121 39 160 8 12 8 20 180 DADE 9 17 6 23 11 2 1 3 2 8 20 180 DALLAS 30 47 110 57 3 5 3 5 3 8 65 DOUGLAS 17 37 9 46 1 1 1 1 1 2 48 GREENE 402 704 229 933 39 81 41 122 148 GREENE 402 704 229 933 39 81 41 122 148 BLOOK HENRY 48 77 23 100 2 2 3 3 5 105 HENRY 48 77 23 100 2 2 2 3 5 105 HENRY 49 13 2 12 44 1 3 1 1 4 48 JASPER 227 429 105 534 15 25 15 40 574 LACLEDE 83 156 43 199 5 7 5 1 2 211 LAWRENCE 59 122 33 155 2 5 2 7 162 MCDONALD 45 89 12 101 1 3 1 4 10 MCRGAN 41 66 18 84 0 0 0 0 0 0 84 NEWTON 87 153 43 196 2 5 2 7 162 MCRONALD 45 89 12 101 1 3 1 4 10 MCRGAN 41 66 18 84 0 0 0 0 0 0 84 NEWTON 87 153 43 196 2 5 5 2 7 162 MCRONALD 45 89 12 101 1 3 1 4 10 MCRGAN 41 66 18 84 0 0 0 0 0 0 3 84 NEWTON 87 153 43 196 2 5 5 2 7 2 7 20 MCRONALD 45 89 12 101 1 3 1 4 10 MCRONALD 45 89 12 101 1 3 1 4 10 MCRONALD 45 89 12 101 1 3 1 4 10 MCRONALD 45 89 12 101 1 3 1 4 10 MCRONALD 45 89 12 101 1 1 3 1 4 10 MCRONALD 45 89 12 101 1 1 3 1 4 10 MCRONALD 45 89 12 101 1 1 3 1 1 4 10 MCRONALD 45 89 12 101 1 1 3 1 1 4 10 MCRONALD 45 89 12 101 1 1 3 1 1 4 10 MCRONALD 45 89 12 101 1 1 3 1 1 4 10 MCRONALD 45 89 12 101 1 1 3 1 1 4 10 MCRONALD 45 89 12 101 1 1 3 1 1 4 10 MCRONALD 45 89 12 101 1 1 3 1 1 4 10 MCRONALD 45 89 12 101 1 1 3 1 1 4 10 MCRONALD 45 89 12 101 1 1 3 1 1 4 10 MCRONALD 45 89 12 101 1 1 3 1 1 4 10 MCRONALD 45 89 12 101 1 1 3 1 1 4 10 MCRONALD 45 89 12 101 1 1 3 1 1 4 10 MCRONALD 45 89 12 101 1 1 3 1 1 4 10 MCRONALD 45 89 12 101 1 1 3 1 1 4 10 MCRONALD 45 89 12 101 1 1 3 1 1 4 10 MCRONALD 45 89 12 101 1 1 3 1 1 4 10 MCRONALD 45 89 12 101 1 1 1 1 1 1 1 1 1 1 1 1 1 1 1 1			1,810	3,190		4,001			_	278	4,279
BATES 18 31 9 40 3 3 3 3 6 46 BENTON 32 55 12 67 1 1 1 1 1 2 69 CAMDEN 37 61 19 80 1 1 1 0 1 31 CEDAR 37 67 22 89 1 2 0 2 9 11 CHRISTIAN 74 121 39 160 8 12 8 20 130 DADE 9 17 6 23 1 2 2 1 3 3 26 DADE 9 17 6 23 1 2 2 1 1 3 26 DALLAS 30 47 10 57 3 5 3 5 3 8 65 DOUGLAS 17 37 9 46 1 1 1 1 2 2 48 GREENE 402 704 229 933 39 81 41 12 1 2 1.055 HENRY 48 77 23 100 2 2 3 3 1 1 2 2 3 5 5 1 5 40 JASPER 227 429 105 534 15 25 15 40 574 LACLEDE 83 156 43 199 5 7 5 12 211 LAWRENCE 59 122 33 155 2 5 15 40 574 LACLEDE 83 156 43 199 5 7 5 12 211 LAWRENCE 59 122 33 155 2 5 2 7 162 MCDONALD 45 89 12 101 1 3 1 4 105 MILLER 48 79 17 96 3 3 3 3 1 1 4 1 105 MILLER 48 79 17 96 3 3 3 3 1 1 4 1 105 MILLER 48 79 17 96 3 3 3 3 1 1 4 1 105 MILLER 48 79 17 96 3 3 3 3 1 1 4 1 105 MILLER 48 8 79 17 96 3 3 3 3 1 1 4 1 105 MILLER 48 8 79 17 96 3 3 3 3 1 1 1 1 1 1 1 1 1 1 1 1 1 1 1	SW REGION					_				_	
BENTON											
CAMDEN 37 61 19 80 1 1 1 0 0 1 81 CEDAR 37 67 22 89 1 2 0 2 99 CHRISTIAN 74 121 39 160 8 12 8 20 180 DADE 9 17 6 23 1 2 1 2 1 3 26 DALLAS 30 47 10 57 3 5 3 5 3 8 65 DOUGLAS 17 37 9 46 1 1 1 1 1 2 48 GREENE 402 704 229 933 39 81 41 12 10.55 HENRY 48 77 23 100 2 2 2 3 5 105 HICKORY 19 32 12 44 1 3 1 4 4 88 JASPER 227 429 105 534 15 25 15 40 574 LACLEDE 83 156 43 199 5 7 5 12 211 LAWRENCE 59 122 33 155 2 5 2 7 162 MILLER 48 79 17 96 3 3 3 3 6 102 MORGAN 41 66 18 8 4 0 0 0 0 0 0 8 4 NEWTON 87 153 43 198 2 2 5 1 6 2 7 203 OZARK 18 35 10 45 0 0 0 0 0 45 POLK 60 100 31 131 2 5 1 6 137 ST CLAIR 15 31 7 38 18 4 1 1 1 1 1 1 1 1 1 1 1 1 1 1 1 1 1						_					
CEDAR											
CHRISTIAN			_	_	_				_		
DADE											
DALLAS											
DOUGLAS									-	_	
GREENE										_	
HENRY					_	_		-			
HICKORY					_			_			,
JASPER			_								
LACLEDE 83 156 43 199 5 7 5 12 211 LAWRENCE 59 122 33 155 2 5 2 7 162 MCDONALD 45 89 12 101 1 3 1 1 4 105 MILLER 48 79 17 96 3 3 3 3 3 6 102 MORGAN 41 66 18 84 0 0 0 0 0 0 84 NEWTON 87 153 43 196 2 5 2 7 203 OZARK 18 35 10 45 0 0 0 0 0 0 45 POLK 60 100 31 131 2 5 1 6 1 6 137 ST CLAIR 15 31 7 38 0 0 0 0 0 0 38 STONE 28 41 12 53 1 2 1 1 2 1 3 5 1 2 1 3 5 6 TANEY 61 115 28 143 6 7 5 5 12 155 VERNON 49 87 31 118 4 8 4 8 4 12 130 WEBSTER 42 73 15 88 1 1 1 1 1 2 2 90 SW TOTAL 1,677 2,988 844 3,832 107 191 106 297 4,129 KC REGION ANDREW 9 11 5 16 0 0 0 0 0 0 16 BUCHANAN 175 308 81 389 15 23 15 38 427 CLAY 199 366 126 482 23 39 21 60 542 DE KALB 8 14 5 19 0 0 0 0 0 19 JACKSON 1,604 3,019 960 3,979 140 293 138 431 4,410 PLATTE 66 113 41 15 5 12 45 5 14 168 KC TOTAL 2,061 3,821 1,218 5,039 183 364 179 543 5,582 ST CHAIRS 16 22 68 290 8 12 9 21 311 JEFFERSON 188 327 125 452 11 17 9 26 478 ST CHAIRS 209 375 122 497 16 22 15 37 544 UNKNOWN 10 10 28 8 36 6 2 3 2 5 41 UNKNOWN 10 10 28 8 36 6 2 3 3 2 5 5 441 UNKNOWN 10 10 28 8 36 6 2 3 3 2 5 5 441 UNKNOWN 10 10 28 8 36 6 2 3 3 2 5 5 441 UNKNOWN 10 10 28 8 36 6 2 3 3 2 5 5 441 UNKNOWN 10 10 28 8 36 6 2 3 3 2 5 5 441 UNKNOWN 10 10 28 8 36 6 2 3 3 2 5 5 441									·		
LAWRENCE		J. 101 - 11									
MCDONALD											
MILLER 48 79 17 96 3 3 3 6 102 MORGAN 41 66 18 84 0 0 0 0 84 NEWTON 87 153 43 196 2 5 2 7 203 OZARK 18 35 10 45 0 0 0 0 45 POLK 60 100 31 131 2 5 1 6 137 ST CLAIR 15 31 7 38 0 0 0 0 38 STONE 28 41 12 53 1 2 1 3 56 TANEY 61 115 28 143 6 7 5 12 155 VERNON 49 87 31 118 4 8 4 12 130 WEBSTER 42 <		_									
MORGAN			_			_					
NEWTON											
OZARK 18 35 10 45 0 0 0 45 POLK 60 100 31 131 2 5 1 6 137 ST CLAIR 15 31 7 38 0 0 0 0 38 STONE 28 41 12 53 1 2 1 3 56 TANEY 61 115 28 143 6 7 5 12 155 VERNON 49 87 31 118 4 8 4 12 130 WEBSTER 42 73 15 88 1 1 1 2 90 KC REGION ANDREW 9 11 5 16 0 0 0 0 16 BUCHANAN 175 308 81 389 15 23 15 38 427 CLAY 199 356										_	
POLK											
ST CLAIR 15 31 7 38 0 0 0 0 38 STONE 28 41 12 53 1 2 1 3 56 TANEY 61 115 28 143 6 7 5 12 155 VERNON 49 87 31 118 4 8 4 12 130 WEBSTER 42 73 15 88 1 1 1 2 90 SW TOTAL 1,677 2,988 844 3,832 107 191 106 297 4,129 KC REGION ANDREW 9 11 5 16 0 0 0 0 16 BUCHANAN 175 308 81 389 15 23 15 38 427 CLAY 199 356 126 482 23 39 21 60 542											
STONE 28 41 12 53 1 2 1 3 56 TANEY 61 115 28 143 6 7 5 12 155 VERNON 49 87 31 118 4 8 4 12 130 WEBSTER 42 73 15 88 1 1 1 2 90 KC REGION ANDREW 9 11 5 16 0 0 0 0 0 16 297 4,129 KC REGION ANDREW 9 11 5 16 0 0 0 0 0 16 297 4,129 KC REGION ANDREW 9 11 5 16 0 0 0 0 0 0 16 129 4,129 4,129 4,129 4,129 4,129 4,129 4,129 4,129 4,129 4,129 4,129 4,129 4,129											
TANEY 61 115 28 143 6 7 5 12 155 VERNON 49 87 31 118 4 8 4 12 130 WEBSTER 42 73 15 88 1 1 1 1 1 2 90 SW TOTAL 1,677 2,988 844 3,832 107 191 106 297 4,129 KC REGION ANDREW 9 11 5 16 0 0 0 0 0 16 BUCHANAN 175 308 81 389 15 23 15 38 427 CLAY 199 356 126 482 23 39 21 60 542 DE KALB 8 14 5 19 0 0 0 0 0 19 JACKSON 1,604 3,019 960 3,979 140 293 138 431 4,410 PLATTE 66 113 41 154 5 9 5 14 168 KC TOTAL 2,061 3,821 1,218 5,039 183 364 179 543 5,582 STL REGION FRANKLIN 136 222 68 290 8 12 9 21 311 JEFFERSON 188 327 125 452 11 17 9 2 6 478 ST CHARLES 209 375 122 497 16 22 15 37 534 ST LOUIS COUNTY 1,416 2,526 795 3,321 124 226 121 347 3,668 ST LOUIS COUNTY 1,338 2,384 689 3,073 104 180 100 280 3,353 STL TOTAL 3,287 5,834 1,799 7,633 263 457 254 711 8,344 UNKNOWN 10 28 8 36 2 3 2 5 41								_			
VERNON 49 87 31 118 4 8 4 12 130 WEBSTER 42 73 15 88 1 1 1 2 90 SW TOTAL 1,677 2,988 844 3,832 107 191 106 297 4,129 KC REGION ANDREW 9 11 5 16 0 0 0 0 0 16 BUCHANAN 175 308 81 389 15 23 15 38 427 CLAY 199 356 126 482 23 39 21 60 542 DE KALB 8 14 5 19 0 0 0 0 19 JACKSON 1,604 3,019 960 3,979 140 293 138 431 4,410 PLATTE 66 113 41 154 5 9 5 <td< td=""><td><u> </u></td><td></td><td></td><td></td><td></td><td></td><td></td><td></td><td></td><td></td><td></td></td<>	<u> </u>										
WEBSTER 42 73 15 88 1 1 1 2 90 SW TOTAL 1,677 2,988 844 3,832 107 191 106 297 4,129 KC REGION ANDREW 9 11 5 16 0 0 0 0 0 16 BUCHANAN 175 308 81 389 15 23 15 38 427 CLAY 199 356 126 482 23 39 21 60 542 DE KALB 8 14 5 19 0 0 0 0 19 JACKSON 1,604 3,019 960 3,979 140 293 138 431 4,410 PLATTE 66 113 41 154 5 9 5 14 168 STL REGION FRANKLIN 136 222 68 290 8 12 9<	-										
SW TOTAL 1,677 2,988 844 3,832 107 191 106 297 4,129 KC REGION ANDREW 9 11 5 16 0 0 0 0 16 BUCHANAN 175 308 81 389 15 23 15 38 427 CLAY 199 356 126 482 23 39 21 60 542 DE KALB 8 14 5 19 0 0 0 0 19 JACKSON 1,604 3,019 960 3,979 140 293 138 431 4,410 PLATTE 66 113 41 154 5 9 5 14 168 KC TOTAL 2,061 3,821 1,218 5,039 183 364 179 543 5,582 STL REGION FRANKLIN 136 222 68 290 8	-										
KC REGION ANDREW 9 11 5 16 0 0 0 0 16 BUCHANAN 175 308 81 389 15 23 15 38 427 CLAY 199 356 126 482 23 39 21 60 542 DE KALB 8 14 5 19 0 0 0 0 19 JACKSON 1,604 3,019 960 3,979 140 293 138 431 4,410 PLATTE 66 113 41 154 5 9 5 14 168 KC TOTAL 2,061 3,821 1,218 5,039 183 364 179 543 5,582 STL REGION FRANKLIN 136 222 68 290 8 12 9 21 311 JEFFERSON 188 327 125 452 11 17	-										
BUCHANAN 175 308 81 389 15 23 15 38 427 CLAY 199 356 126 482 23 39 21 60 542 DE KALB 8 14 5 19 0 0 0 0 0 19 JACKSON 1,604 3,019 960 3,979 140 293 138 431 4,410 PLATTE 66 113 41 154 5 9 5 14 168 KC TOTAL 2,061 3,821 1,218 5,039 183 364 179 543 5,582 STL REGION FRANKLIN 136 222 68 290 8 12 9 21 311 JEFFERSON 188 327 125 452 11 17 9 26 478 ST CHARLES 209 375 122 497 16 22 15<	KC REGION					,					
CLAY 199 356 126 482 23 39 21 60 542 DE KALB 8 14 5 19 0 0 0 0 19 JACKSON 1,604 3,019 960 3,979 140 293 138 431 4,410 PLATTE 66 113 41 154 5 9 5 14 168 KC TOTAL 2,061 3,821 1,218 5,039 183 364 179 543 5,582 STL REGION FRANKLIN 136 222 68 290 8 12 9 21 311 JEFFERSON 188 327 125 452 11 17 9 26 478 ST CHARLES 209 375 122 497 16 22 15 37 534 ST LOUIS COUNTY 1,416 2,526 795 3,321 124 226 121 <td>NO REGION</td> <td></td>	NO REGION										
DE KALB 8 14 5 19 0 0 0 0 19 JACKSON 1,604 3,019 960 3,979 140 293 138 431 4,410 PLATTE 66 113 41 154 5 9 5 14 168 KC TOTAL 2,061 3,821 1,218 5,039 183 364 179 543 5,582 STL REGION FRANKLIN 136 222 68 290 8 12 9 21 311 JEFFERSON 188 327 125 452 11 17 9 26 478 ST CHARLES 209 375 122 497 16 22 15 37 534 ST LOUIS COUNTY 1,416 2,526 795 3,321 124 226 121 347 3,668 ST LOUIS CITY 1,338 2,384 689 3,073 104 180 <td>—</td> <td></td>	—										
JACKSON 1,604 3,019 960 3,979 140 293 138 431 4,410 PLATTE 66 113 41 154 5 9 5 14 168 KC TOTAL 2,061 3,821 1,218 5,039 183 364 179 543 5,582 STL REGION FRANKLIN 136 222 68 290 8 12 9 21 311 JEFFERSON 188 327 125 452 11 17 9 26 478 ST CHARLES 209 375 122 497 16 22 15 37 534 ST LOUIS COUNTY 1,416 2,526 795 3,321 124 226 121 347 3,668 ST LOUIS CITY 1,338 2,384 689 3,073 104 180 100 280 3,353 STL TOTAL 3,287 5,834 1,799 7,633											
PLATTE 66 113 41 154 5 9 5 14 168 KC TOTAL 2,061 3,821 1,218 5,039 183 364 179 543 5,582 STL REGION FRANKLIN 136 222 68 290 8 12 9 21 311 JEFFERSON 188 327 125 452 11 17 9 26 478 ST CHARLES 209 375 122 497 16 22 15 37 534 ST LOUIS COUNTY 1,416 2,526 795 3,321 124 226 121 347 3,668 ST LOUIS CITY 1,338 2,384 689 3,073 104 180 100 280 3,353 STL TOTAL 3,287 5,834 1,799 7,633 263 457 254 711 8,344 UNKNOWN 10 28 8 36 2	—										
KC TOTAL 2,061 3,821 1,218 5,039 183 364 179 543 5,582 STL REGION FRANKLIN 136 222 68 290 8 12 9 21 311 JEFFERSON 188 327 125 452 11 17 9 26 478 ST CHARLES 209 375 122 497 16 22 15 37 534 ST LOUIS COUNTY 1,416 2,526 795 3,321 124 226 121 347 3,668 ST LOUIS CITY 1,338 2,384 689 3,073 104 180 100 280 3,353 STL TOTAL 3,287 5,834 1,799 7,633 263 457 254 711 8,344 UNKNOWN 10 28 8 36 2 3 2 5 41			,	,							
STL REGION FRANKLIN 136 222 68 290 8 12 9 21 311 JEFFERSON 188 327 125 452 11 17 9 26 478 ST CHARLES 209 375 122 497 16 22 15 37 534 ST LOUIS COUNTY 1,416 2,526 795 3,321 124 226 121 347 3,668 ST LOUIS CITY 1,338 2,384 689 3,073 104 180 100 280 3,353 STL TOTAL 3,287 5,834 1,799 7,633 263 457 254 711 8,344 UNKNOWN 10 28 8 36 2 3 2 5 41											
JEFFERSON 188 327 125 452 11 17 9 26 478 188 ST CHARLES 209 375 122 497 16 22 15 37 534 188 ST LOUIS COUNTY 1,416 2,526 795 3,321 124 226 121 347 3,668 180 ST LOUIS CITY 1,338 2,384 689 3,073 104 180 100 280 3,353 180 STL TOTAL 3,287 5,834 1,799 7,633 263 457 254 711 8,344 180 180 180 180 180 180 180 180 180 180 180 180 180 180 180 180 180 180 180 180 180 180 180 180 180 180 180 180 180 180 180 180 180 180 180 180 180 180 180 180 180 180 180 180 180 180 180 180 180 180 180 180 180 180 180 180 180 180 180 180 180 180 180 180 180 180 180 180 180 180 180 180 180 180 180 180 180 180 180 180 180 180 180 180 180 180 180 180 180 180 180 180 180 180 180 180 180 180 180 180 180 180 180 180 180 180 180 180 180 180 180 180 180 180 180 180 180 180 180 180 180 180 180 180 180 180 180 180 180 180 180 180 180 180 180 180 180 180 180 180 180 180 180 180 180 180 180 180 180 180 180 180 180 180 180 180 180 180 180 180 180 180 180 180 180 180 180 180 180 180 180 180 180 180 180 180 180 180 180 180 180 180 180 180 180 180 180 180 180 180 180 180 180 180 180 180 180 180 180 180 180 180 180 180 180 180 180 180 180 180 180 180 180 180 180 180 180 180 180 180 180 180 180 180 180 180 180 180 180 180 180 180 180 180 180 180 180 180 180 180 180 180 180 180 180 180 180 180 180 180 180 180 180 180 180 180 180 180 180 180 180 180 180 180 180 180 180 180 180 180 180 180 180 180 180 180 180	STL REGION										
ST CHARLES 209 375 122 497 16 22 15 37 534 ST LOUIS COUNTY 1,416 2,526 795 3,321 124 226 121 347 3,668 ST LOUIS CITY 1,338 2,384 689 3,073 104 180 100 280 3,353 STL TOTAL 3,287 5,834 1,799 7,633 263 457 254 711 8,344 UNKNOWN 10 28 8 36 2 3 2 5 41											
ST LOUIS COUNTY 1,416 2,526 795 3,321 124 226 121 347 3,668 ST LOUIS CITY 1,338 2,384 689 3,073 104 180 100 280 3,353 STL TOTAL 3,287 5,834 1,799 7,633 263 457 254 711 8,344 UNKNOWN 10 28 8 36 2 3 2 5 41											
ST LOUIS CITY 1,338 2,384 689 3,073 104 180 100 280 3,353 STL TOTAL 3,287 5,834 1,799 7,633 263 457 254 711 8,344 UNKNOWN 10 28 8 36 2 3 2 5 41											
STL TOTAL 3,287 5,834 1,799 7,633 263 457 254 711 8,344 UNKNOWN 10 28 8 36 2 3 2 5 41											
UNKNOWN 10 28 8 36 2 3 2 5 41						,					
	UNKNOWN					,					-

TABLE 5 WORK ACTIVITIES OF PERSONS RECEIVING TEMPORARY ASSISTANCE AS OF SEPTEMBER 30, 2018

		TOTAL	FDUCATION	VOC EDUC			IOD		
		TOTAL PERSONS	EDUCATION RELATED TO	VOC EDUC AND	CWEP/	ON-THE-JOB	JOB SEARCH/	JOB	
		ENROLLED	EMPLOYMENT	TRAINING	AWEP	TRAINING	READINESS		OTHER
NW REGION	ATCHISON	0	0	0	0	0	0	0	0
	CALDWELL	0	0	0	0	0	0		0
	CARROLL	2	0	0	0	0	0		1
	CASS	4	1	0	0	0	1	2	0
	CHARITON	0	0	0	0	0	0		0
	CLINTON	0	0	0	0	0	0		0
	COOPER	1	0	0	0	0	0		0
	DAVIESS	0	0	0	0	0	0		0
	GENTRY GRUNDY	0	0	0	0	0	0	0	0
	HARRISON	2	0	0	0	0	0		0
	HOLT	0	0	0	0	0	0	0	0
	JOHNSON	7	0	0	0	0	2	3	2
	LAFAYETTE	3	0	1	0	0	1	1	0
	LINN	4	0	0	0	0	1	3	0
	LIVINGSTON	2	0	0	0	0	0		0
	MERCER	0	0	0	0	0	0		0
	NODAWAY	3	0	1	0	0	0		0
	PETTIS	9	0	2	0	0	3	5	0
	PUTNAM	0	0	0	0	0	0	0	0
	RAY	7	0	0	0	0	0	2	6
	SALINE	3	0	1	0	0	2	0	0
	SULLIVAN	1	0	0	0	0	0	1	0
	WORTH	0	0	0	0	0	0	0	0
	NW TOTAL	48	1	5	0	0	10	25	9
NE REGION	ADAIR	1	0	0	0	0	0		0
	AUDRAIN	1	0	1	0	0	0		0
	BOONE	21	1	1	0	0	3	11	5
	CALLAWAY	6	0	0	0	0	0		3
	CLARK	1	0	0	0	0	0		0
	COLE	13	0	1	0	0	0		11
	GASCONADE	3	0	1	0	0	0	2	0
	HOWARD KNOX	3	0	0	0	0	0	1	0
	LEWIS	2	0	0	0	0	0		0
	LINCOLN	0 5	1	0	0	0	0		0
	MACON	1	0	0	0	0	0	1	0
	MARION	12	0	0	0	0	5		4
	MONITEAU	2	0	0	0	0	0		1
	MONROE	0	0	0	_				0
	MONTGOMERY	2	0	0	0	0	0		0
	OSAGE	0	0	0	0	0	0		0
	PIKE	2	0	0	0	0	0	2	0
	RALLS	2	0	0	0	0	2	0	0
	RANDOLPH	8	0	0	4	0	0	3	1
	SCHUYLER	1	0	0	0	0	0	1	0
	SCOTLAND	0	0	0					_
	SHELBY	1	0	0	0	0		0	
	WARREN	1	0	0	0	0			0
	NE TOTAL	88	2	4	4	0		41	26
SE REGION	BOLLINGER	4	0	0	0	0			3
	BUTLER	12	0	1	0	0			
	CAPE GIRARDEAU	12	1	1	0	0			
	CARTER	0	0	0					
	CRAWFORD	1	0	0	0	0	0		
	DENT	4	1	1	0	0	0		0
	DUNKLIN	15	1	1	1	0			4
	HOWELL IRON	8	1 0	2 0	0	0		1 2	1
	MADISON	4	0	0	0	0	1	3	
	MARIES	2	0	0		0			
	IVII VI CILO		U	U	ı	U	ı ı	'	ı U

TABLE 5 WORK ACTIVITIES OF PERSONS RECEIVING TEMPORARY ASSISTANCE AS OF SEPTEMBER 30, 2018

PEMISCOT				I LIVIDLIX .	,					
NEW MADRID OREGON 1 O			PERSONS	RELATED TO	AND			SEARCH/		OTHER
OREGON	SE REGION	MISSISSIPPI	6	0			0	2	3	1
PEMISCOT										
PERRY										0
PHELPS										2
PULASKI										0
REYNOLDS RIPLEY										
RIPLEY										1
ST FRANCOIS 9					_		-			0
STE GENEVIEVE 3				_						0
SCOTT 5										1
SHANNON										0
STODDARD 5										
TEXAS					_				_	
WASHINGTON 6 0 0 0 0 1 5										2
WAYNE										2
WRIGHT 6										
SE TOTAL 152 9 15 7 0 28 73 3 3 3 3 3 3 3 3					_				_	
SW REGION BARRY 11		_	_	_						
BARTON					_					35
BATES	SW REGION									2
BENTON					_					0
CAMDEN		_								0
CEDAR					_	-				0
CHRISTIAN		_			_					
DADE									_	_
DALLAS										2
DOUGLAS 2 0 0 1 0 1 0 1 0 1 0 GREENE 62 2 9 1 0 9 34 1 1 1 1 1 1 1 1 1					_	-				0
GREENE 62 2 9 1 0 0 9 34 1 HENRY 9 0 0 0 0 0 0 4 2 HICKORY 2 0 0 0 0 0 0 1 1 1 JASPER 33 0 6 2 0 5 18 LACLEDE 10 1 0 0 0 0 2 7 LAWRENCE 8 0 2 0 0 5 18 MCDONALD 1 0 0 0 0 0 0 0 0 MILLER 3 0 1 0 0 0 0 0 0 0 0 MRLER 3 0 0 1 0 0 0 0 0 0 0 0 0 0 0 0 0 0 0 0				_						0
HENRY									_	
HICKORY										17
JASPER					_					4
LACLEDE										0
LAWRENCE										
MCDONALD					_					0
MILLER						-				
MORGAN										
NEWTON				_						1
OZARK				^	0	_	_	•	4	4
POLK										2
ST CLAIR 0 0 0 0 0 0 0 0 0 0 0 0 0 0 0 0 0 0 0 0 0 0 0 0 0 0 0 0 0 0 0 0 0 0 0 0 0 0 7 VERNON 4 0 0 0 0 0 0 0 7 VERNON 4 0 0 0 0 0 0 0 0 0 0 0 0 0 0 0 0 0 0 0 0 0 0 0 0 0 0 0 0 0 0 0 0 0 0 0 0 0 0 0 0 0 0 0 0 0 0 0 0 0 0 0 0 0 0				_						_
STONE										2
TANEY 10 0 0 1 0 0 7 VERNON 4 0 0 0 0 2 2 WEBSTER 6 0 2 1 0 0 1 SW TOTAL 202 4 23 10 1 40 101 4 KC REGION ANDREW 0 0 0 0 0 0 0 0 0 0 0 0 0 0 0 0 0 0 0 0 0 0 0 0 0 0 0 0 0 0 0 0 0 0 0 0 0 0 0 0 0 0 0 0 0 0 0 0 0 0 0 0 0 0 0 0 0 0 0 0 0 0 0 0 0 0 <td></td> <td></td> <td></td> <td></td> <td></td> <td></td> <td></td> <td></td> <td>-</td> <td></td>									-	
VERNON 4 0 0 0 0 2 2 WEBSTER 6 0 2 1 0 0 1 SW TOTAL 202 4 23 10 1 40 101 4 KC REGION ANDREW 0 0 0 0 0 0 0 0 0 0 0 0 0 0 0 0 0 0 0 0 0 0 0 0 0 0 0 0 0 0 0 0 0 0 0 0 0 0 0 0 0 0 0 0 0 0 0 0 0 0 0 0 0 0 0 0 0 0 0 0 0 0 0 0 0 0 0 0 0 0 0 0 0 0 0 0	-									
WEBSTER 6 0 2 1 0 0 1 SW TOTAL 202 4 23 10 1 40 101 4 KC REGION ANDREW 0 0 0 0 0 0 0 0 0 0 0 0 0 0 0 0 0 0 0 0 0 0 0 0 0 0 0 0 0 0 0 0 0 0 0 0 0 0 0 0 0 0 0 0 0 0 0 0 0 0 0 0 0 0 0 0 0 0 0 0 0 0 0 0 0 0 0 0 0 0 0 0 0 0 0 0 0 0 0 0 0 0 0 0										0
SW TOTAL 202 4 23 10 1 40 101 40 KC REGION ANDREW 0 0 0 0 0 0 0 0 0										2
KC REGION ANDREW 0 0 0 0 0 0 0 0 0 0 0 0 0 0 0 0 0 0 0 0 0 0 0 0 0 0 0 0 0 0 0 0 0 0 0 0 0 0 0 0 0 0 0 0 0 0 0 0 0 0 0 0 0 0 0 0 0 0 0 0 0 0 0 0 0 0 0 0 0 0 0 0 0 0 0 0 0 0 0 0 0 0 0 0 0 0 0 0 0 0 0 0 0 0 0 0 0 0 0 0 0 0 0 0										48
BUCHANAN 15	KC BECION									
CLAY 47 0 2 2 0 15 22 1 DE KALB 0 0 0 0 0 0 0 0 JACKSON 190 5 18 23 0 50 87 3 PLATTE 11 0 1 0 0 1 2 KC TOTAL 263 6 25 25 0 68 117 5 STL REGION FRANKLIN 15 0 2 0 0 0 4 JEFFERSON 16 0 4 1 0 0 11 ST CHARLES 22 0 6 0 0 2 6 1 ST LOUIS COUNTY 124 6 18 12 0 24 44 2 STL TOTAL 255 16 40 13 1 42 99 6 UNKNOWN 0 0 <td< td=""><td>NO REGION</td><td></td><td>_</td><td></td><td></td><td></td><td></td><td></td><td></td><td></td></td<>	NO REGION		_							
DE KALB									-	12
JACKSON										
PLATTE 11 0 1 0 0 1 2 KC TOTAL 263 6 25 25 0 68 117 5 STL REGION FRANKLIN 15 0 2 0 0 0 4 JEFFERSON 16 0 4 1 0 0 11 ST CHARLES 22 0 6 0 0 2 6 1 ST LOUIS COUNTY 124 6 18 12 0 24 44 2 ST LOUIS CITY 78 10 10 0 1 16 34 1 STL TOTAL 255 16 40 13 1 42 99 6 UNKNOWN 0 0 0 0 0 0 0 0 0			_							35
KC TOTAL 263 6 25 25 0 68 117 5 STL REGION FRANKLIN 15 0 2 0 0 0 4 JEFFERSON 16 0 4 1 0 0 11 ST CHARLES 22 0 6 0 0 2 6 1 ST LOUIS COUNTY 124 6 18 12 0 24 44 2 ST LOUIS CITY 78 10 10 0 1 16 34 1 STL TOTAL 255 16 40 13 1 42 99 6 UNKNOWN 0 0 0 0 0 0 0 0										8
STL REGION FRANKLIN 15 0 2 0 0 0 4 JEFFERSON 16 0 4 1 0 0 11 ST CHARLES 22 0 6 0 0 2 6 1 ST LOUIS COUNTY 124 6 18 12 0 24 44 2 ST LOUIS CITY 78 10 10 0 1 16 34 1 STL TOTAL 255 16 40 13 1 42 99 6 UNKNOWN 0 0 0 0 0 0 0 0										59
JEFFERSON 16 0 4 1 0 0 11	OTI DECION									
ST CHARLES 22 0 6 0 0 2 6 1 ST LOUIS COUNTY 124 6 18 12 0 24 44 2 ST LOUIS CITY 78 10 10 0 1 16 34 1 STL TOTAL 255 16 40 13 1 42 99 6 UNKNOWN 0 0 0 0 0 0 0 0	OIL KEGIUN									2
ST LOUIS COUNTY 124 6 18 12 0 24 44 2 ST LOUIS CITY 78 10 10 0 1 16 34 1 STL TOTAL 255 16 40 13 1 42 99 6 UNKNOWN 0 0 0 0 0 0 0 0										
ST LOUIS CITY 78 10 10 0 1 16 34 1 STL TOTAL 255 16 40 13 1 42 99 6 UNKNOWN 0 0 0 0 0 0 0 0									-	
STL TOTAL 255 16 40 13 1 42 99 6 UNKNOWN 0 0 0 0 0 0 0										11
UNKNOWN 0 0 0 0 0 0			_							
	LIVIKNOWN	SIL IOIAL								
STATEWIDE 1,008 38 112 59 2 200 456 23	STATEWIDE		1,008	38	112	59	2	200	-	


NOTE: PARTICIPANTS MAY BE ENROLLED IN MORE THAN ONE ACTIVITY.

TABLE 6 TEMPORARY ASSISTANCE REVIEWS SEPTEMBER 2018

		CASES AS OF END OF MONTH	REVIEWS COMPLETED DURING MONTH	CASES OVERDUE FOR REVIEW	% OVERDUE FOR REVIEW
NW REGION	ATCHISON	4	0	0	0.00%
	CALDWELL	9	2	0	0.00%
	CARROLL	16	2	0	
	CASS	73	8	1	
	CHARITON	6	0	0	.
	CLINTON	8	0	1	
	COOPER	16	1	2	12.50%
	DAVIESS	8	2	0	
	GENTRY	3	0	0	
	GRUNDY	14	1	2	
	HARRISON	20	2	0	
	HOLT	0	0	0	
	JOHNSON	30	4	1	
	LAFAYETTE	31	2	2	
	LINN	27	1	1	
	LIVINGSTON	14	1	0	
	MERCER	5	1	1	
	NODAWAY	5	1	0	
	PETTIS	86	8	0	.
	PUTNAM	7	0	0	.
	RAY	24	0	1	
	SALINE	36	5	0	
	SULLIVAN	1	0	0	
	WORTH NW TOTAL	450	41	12	
NE DECION					
NE REGION	ADAIR AUDRAIN	17 38	1 4	1	
	BOONE	242	18	5	
	CALLAWAY	60	6	0	
	CLARK	7	1	0	
	COLE	123	9	6	
	GASCONADE	9	1	1	.
	HOWARD	14	1	0	
	KNOX	1	0	0	
	LEWIS	13	1	0	.
	LINCOLN	89	10	4	
	MACON	15	3	0	.
	MARION	61	7	4	
	MONITEAU	18	3		/
	MONROE	10	0	1	
	MONTGOMERY	21	4	0	
	OSAGE	7	1	0	
	PIKE	22	3	0	
	RALLS	11	0	2	
	RANDOLPH	49	7	4	
	SCHUYLER	5	1	0	
	SCOTLAND	4	0	0	
	SHELBY	9	1	0	
	WARREN	53	6	3	5.66%
	NE TOTAL	898	88	32	
SE REGION	BOLLINGER	17	2	0	
	BUTLER	117	18	2	1.71%
	CAPE GIRARDEAU	122	16		
	CARTER	8	1	0	0.00%
	CRAWFORD	57	12	0	
	DENT	29	3	1	
	DUNKLIN	157	17	2	1.27%
	HOWELL	99	14	1	
	IRON	19	4	0	
	MADISON	28	2	2	
	MARIES	10	3		

TABLE 6 TEMPORARY ASSISTANCE REVIEWS SEPTEMBER 2018

		CASES AS OF END OF MONTH	REVIEWS COMPLETED DURING MONTH	CASES OVERDUE FOR REVIEW	% OVERDUE FOR REVIEW
SE REGION	MISSISSIPPI	56	4	2	
	NEW MADRID	77	10	1	1.30%
	OREGON	23	3	2	8.70%
	PEMISCOT	100	16	2	2.00%
	PERRY	14	0	1	7.14%
	PHELPS	61	6	1	1.64%
	PULASKI	66	4	0	0.00%
	REYNOLDS	9	1	0	0.00%
	RIPLEY	37	5	2	5.41%
	ST FRANCOIS	153	16	1	0.65%
	STE GENEVIEVE	23	4	1	4.35%
	SCOTT	149	12	4	2.68%
	SHANNON	19	4	1	5.26%
	STODDARD	60	6	0	0.00%
	TEXAS	54	5	1	1.85%
	WASHINGTON	71	9	2	2.82%
	WAYNE	20	4	2	10.00%
	WRIGHT	37	3	0	0.00%
	SE TOTAL	1,692	204	34	2.01%
SW REGION	BARRY	66	8	4	6.06%
	BARTON	17	1	2	11.80%
	BATES	16	2	0	0.00%
	BENTON	34	4	2	5.88%
	CAMDEN	38	5	0	0.00%
	CEDAR	34	1	0	0.00%
	CHRISTIAN	72	10	7	9.72%
	DADE	10	2	0	0.00%
	DALLAS	24	0	1	4.17%
	DOUGLAS	16	1	0	0.00%
	GREENE	372	40	10	2.69%
	HENRY	44	1	1	2.27%
	HICKORY	14	2	2	14.30%
	JASPER	210	18	3	
	LACLEDE LAWRENCE	79	8	0	0.00%
	MCDONALD	55 44	2	<u> </u>	0.00%
	MILLER	47	6	3	6.82% 8.51%
	MORGAN	36	8	0	
	NEWTON		7	1	
	OZARK	77 17	5	0	
	POLK	56	3	2	
	ST CLAIR	14	1	0	
	STONE	27	0	1	3.70%
	TANEY	55	7	1	1.82%
	VERNON	46	3	4	
	WEBSTER	41	5	4	
	SW TOTAL	1,561	156	52	3.33%
KC REGION	ANDREW	10	1	0	
	BUCHANAN	160	5	7	4.38%
	CLAY	188	15	2	1.06%
	DE KALB	7	1	0	
	JACKSON	1,455	132	32	2.20%
	PLATTE	57	5	2	3.51%
	KC TOTAL	1,877	159	43	2.29%
STL REGION	FRANKLIN	126	11	3	2.38%
	JEFFERSON	188	20	6	3.19%
	ST CHARLES	191	14	6	3.14%
	ST LOUIS COUNTY	1,293	110	21	1.62%
	ST LOUIS CITY	1,229	125	14	1.14%
	STL TOTAL	3,027	280	50	1.65%
UNKNOWN		10	3	0	
STATEWIDE		9,515	931	223	2.34%








TABLE 7
MO HEALTHNET ELIGIBILITY
SEPTEMBER 2018

	NUMBER	NUMBER	NUMBER	NUMBER	CHANGE	CHANGE	CHANGE
				OR AMOUNT		FROM	FROM
	SEP-2018	AUG-2018	JUL-2018	SEP-2017	LAST MONTH	2 MONTHS AGO	LASI TEAR
*** FAMILY MO HEALTHNET NON-FFM			•				
APPLICATIONS RECEIVED	7,012	8,182	7,235	6,905	-14.3%	-3.1%	1.5%
APPLICATIONS APPROVED	3,431	3,424	•	•			28.0%
APPLICATIONS REJECTED	1,049			852			23.1%
APPLICATIONS WITHDRAWN	3,767	3,823					44.0%
				•			
APPLICATIONS PENDING	7,088	8,021	7,967	10,686	-11.6%	-11.0%	-33.7%
*** FAMILY MO HEALTHNET FFM							
APPLICATIONS RECEIVED	1,633	1,878	1,361	1,279	-13.0%	20.0%	27.7%
APPLICATIONS APPROVED	261	234	185	164	11.5%	41.1%	59.1%
APPLICATIONS REJECTED	867	858	699	689	1.0%	24.0%	25.8%
APPLICATIONS WITHDRAWN	734	643	403	375	14.2%	82.1%	95.7%
APPLICATIONS PENDING	1,862	2,050	1,875	2,181	-9.2%	-0.7%	-14.6%
MO HEALTHNET FOR KIDS							
NON-CHIP POVERTY CHILDREN	328,394	334,232	339,706	342,875	-1.7%	-3.3%	-4.2%
CHIP NON-PREMIUM CHILDREN	1,889	1,902	1,911	1,478	-0.7%	-1.2%	27.8%
CHIP PREMIUM CHILDREN	26,642	26,447	26,367	24,973	0.7%	1.0%	6.7%
MO HEALTHNET FOR FAMILIES							
PARENTS/CARETAKERS	87,917	90,349	94,000	95,303	-2.7%	-6.5%	-7.8%
CHILDREN	170,540		•	•	-2.5%		-6.0%
TRANSITIONAL MO HEALTHNET							
PARENTS/CARETAKERS	847	672	372	0	26.0%	127.7%	0.0%
CHILDREN				_			
CHILDREN	2,243	1,728	1,019	0	29.0%	120.1%	0.0%
TOTAL MHK/MHF/TMH							
FAMILIES	278,774	284,292	289,132	292,513	-1.9%	-3.6%	-4.7%
PARENTS/CARETAKERS	88,764	91,021	94,372	95,303	-2.5%	-5.9%	-6.9%
CHILDREN	529,708	539,215	549,948	550,783	-1.8%	-3.7%	-3.8%
NEWBORNS							
CHILDREN	37,750	40,292	41,024	46,773	-6.3%	-8.0%	-19.3%
MPW							
MO HEALTHNET FOR PREG WOMEN	23,390	23,772	23,428	23,172	-1.6%	-0.2%	0.9%
EXTENDED WOMEN'S HEALTH	20,465				-1.0%		-16.5%
UNINSURED WOMEN'S HEALTH							
PERSONS	41,452	42,699	43,506	43,688	-2.9%	-4.7%	-5.1%
SHOW ME HEALTHY BABIES							
PERSONS	3,215	3,185	3,025	2,667	0.9%	6.3%	20.5%

NOTE: FAMILY MO HEALTHNET APPLICATIONS INCLUDE MHK, MHF, TMH, MPW and UWHS. EFFECTIVE JANUARY 1, 2014, CLOSING INFORMATION IS OMITTED FROM TABLE 7.

TABLE 7 MO HEALTHNET ELIGIBILITY SEPTEMBER 2018

				NUMBER OR AMOUNT		CHANGE FROM	CHANGE FROM
	SEP-2018	AUG-2018	JUL-2018	SEP-2017	LAST MONTH	2 MONTHS AGO	LAST YEAR
*** BCCT							
	4 020	4 004	4.040	4 707	0.00/	4.20/	0.40/
PERSONS	1,938		1,913	· ·			
PRESUMPTIVE ELIGIBILITY PERSONS	68	52	57	57	30.8%	19.3%	19.3%
*** PE FOR KIDS							
PERSONS	575	473	312	395	21.6%	84.3%	45.6%
*** MHCC							
APPLICATIONS RECEIVED	74	118	79	110	-37.3%	-6.3%	-32.7%
APPLICATIONS APPROVED	66	109	72		-39.4%		-34.7%
DEPT. OF MENTAL HEALTH	0		0	0	0.0%		0.0%
JUVENILE COURT	29	56	32				
DIV. OF YOUTH SERVICES	37	53					
VOLUNTARY PLACEMENTS	0	0	0				0.0%
APPLICATIONS REJECTED	4	4	6				-60.0%
APPLICATIONS PENDING	7	6	2	4	16.7%		75.0%
			_				
TOTAL PERSONS	1,129	1,181	1,153	1,165	-4.4%	-2.1%	-3.1%
DEPT. OF MENTAL HEALTH	0	0	0	0	0.0%	0.0%	0.0%
JUVENILE COURT	304	337	323	339	-9.8%	-5.9%	-10.3%
DIV. OF YOUTH SERVICES	825	844	830	826	-2.3%	-0.6%	-0.1%
VOLUNTARY PLACEMENTS	0	0	0	О .	0.0%	0.0%	0.0%
*** REFUGEE							
APPLICATIONS RECEIVED	0	0	0	11	0.0%	0.0%	-100.0%
APPLICATIONS APPROVED	0	0	0	11	0.0%	0.0%	-100.0%
APPLICATIONS REJECTED	0	0	0	0	0.0%	0.0%	0.0%
APPLICATIONS PENDING	0	0	0	0	0.0%	0.0%	0.0%
CASES	35	43	52	122	-18.6%	-32.7%	-71.3%
PERSONS	37	47	57	133	-21.3%	-35.1%	-72.2%
TOTAL PAYMENTS	\$1,360	\$2,372	\$3,286	\$9,368	-42.7%	-58.6%	-85.5%
*** SSI ONLY	40	52	61	126	-23.1%	-34.4%	-68.3%
*** SSI-SP							
PERSONS	37	37	37	39	0.0%	0.0%	-5.1%
TOTAL PAYMENTS	\$1,384	\$1,384	\$1,384	\$1,522	0.0%	0.0%	-9.1%
*** SP ONLY							
PERSONS	7	7	7	8			
TOTAL PAYMENTS	\$365	\$365	\$365	\$420	0.0%	0.0%	-13.1%

TABLE 7 MO HEALTHNET ELIGIBILITY SEPTEMBER 2018

		NUMBER OR AMOUNT				CHANGE FROM	CHANGE FROM
	SEP-2018	AUG-2018	JUL-2018	SEP-2017	LASI MONTH	2 MONTHS AGO	LAST YEAR
*** MHABD							
APPLICATIONS RECEIVED	11,841	13,798	12,753	11,246	-14.2%	-7.2%	5.3%
APPLICATIONS APPROVED	5,862	6,443	6,134	5,446		-4.4%	7.6%
APPLICATIONS REJECTED	6,476	6,904	6,585	6,833			-5.2%
APPLICATIONS PENDING	11,392	12,006	11,549	15,656			-27.2%
	,,,,,,,,,,,,,,,,,,,,,,,,,,,,,,,,,,,,,,,	,	,	-,			
BLIND PENSION							
PERSONS	2,617	2,618	2,625	2,889	0.0%	-0.3%	-9.4%
PAYMENTS	\$1,961,939	\$1,962,434	\$1,967,540	\$2,130,356	0.0%	-0.3%	-7.9%
SUPPLEMENTAL AID TO THE BLIND							
PERSONS	991	994	991	1,024	-0.3%	0.0%	-3.2%
PAYMENTS	\$613,935	\$616,946	\$610,898	\$613,355	-0.5%	0.5%	0.1%
SPENDDOWN							
PERSONS	20,435	20,272	20,461	18,384	0.8%	-0.1%	11.2%
NON-SPENDDOWN							
PERSONS	154,414	154,974	154,946	159,282	-0.4%	-0.3%	-3.1%
TICKET TO WORK							
NON-PREMIUM PERSONS	240	244	249	227	-1.6%	-3.6%	5.7%
PREMIUM PERSONS	1,460	1,468	1,422	1,354	-0.5%	2.7%	7.8%
NURSING CARE							
TOTAL PERSONS	6,872	6,849	6,802	6,886	0.3%	1.0%	-0.2%
RCF-II	4,964	4,953	4,899	4,927	0.2%	1.3%	0.8%
RCF-I	1,770	1,756	1,761	1,805	0.8%	0.5%	-1.9%
SNF-ICF	138	140	142	154	-1.4%	-2.8%	-10.4%
TOTAL PAYMENTS	\$2,055,929	\$2,047,431	\$2,033,011	\$2,049,046	0.4%	1.1%	0.3%
RCF-II	\$1,650,372	\$1,645,176	\$1,628,176	\$1,633,216	0.3%	1.4%	1.1%
RCF-I	\$352,429	\$348,687	\$349,965	\$355,716	1.1%	0.7%	-0.9%
SNF-ICF	\$53,128	\$53,568	\$54,870	\$60,114	-0.8%	-3.2%	-11.6%
QMB							
PERSONS	14,506	14,530	14,578	15,715	-0.2%	-0.5%	-7.7%
SLMB							
PERSONS	24,647	24,757	24,679	24,018	-0.4%	-0.1%	2.6%
VENDOR							
PERSONS	35,824	35,812	35,570	36,216	0.0%	0.7%	-1.1%

TABLE 8 MO HEALTHNET ELIGIBILITY BY REGION FOR SEPTEMBER 2018

				•			
*** = **** × *** *** *** *** *** ***	NW REGION	NE REGION	SE REGION	SW REGION	KC REGION	STL REGION	UNKNOWN
*** FAMILY MO HEALTHNET NON-FFM	540	000	201	4.005	1 100	4.000	
APPLICATIONS RECEIVED	519		931	1,625	1,432	1,822	57
APPLICATIONS APPROVED	259	370	526		636		7
APPLICATIONS REJECTED	72	86	133		254	244	10
APPLICATIONS WITHDRAWN	275	301	491	798	849	1,047	6
APPLICATIONS PENDING	509	599	943	1,658	1,471	1,822	86
*** FAMILY MO HEALTHNET FFM							
APPLICATIONS RECEIVED	118	115	159	294	327	527	93
APPLICATIONS APPROVED	19	14	29	45	61	93	0
APPLICATIONS REJECTED	49	60	79	137	169	287	86
APPLICATIONS WITHDRAWN	61	62	57	135	146	268	5
APPLICATIONS PENDING	123	148	165	302	356	481	287
MO HEALTHNET FOR KIDS							
	22.720	22.042	40.502	70.040	60.202	00.000	4.0
NON-CHIP POVERTY CHILDREN	23,736	32,843	49,563 264	,	60,392	88,899	13
CHIP NO COST CHILDREN	147	207	_		373	481	0
CHIP PREMIUM CHILDREN	2,264	3,181	3,907	6,312	4,522	6,456	0
MO HEALTHNET FOR FAMILIES							
PARENTS/CARETAKERS	5,855	8,284	14,512	17,392	16,978	24,885	11
CHILDREN	10,764	15,550	26,866	31,269	35,788	50,290	13
TRANSITIONAL MO HEALTHNET							
PARENTS/CARETAKERS	42	93	129	177	167	239	0
CHILDREN	154	239	332	419	496	602	1
CHILDREIN	154	239	332	419	490	002	1
TOTAL MHK/MHF/TMH							
FAMILIES	19,351	27,446	43,149	58,329	52,441	78,055	3
PARENTS/CARETAKERS	5,897	8,377	14,641	17,569	17,145	25,124	11
CHILDREN	37,065	52,020	80,932	111,365	101,571	146,728	27
NEWBORNS							
CHILDREN	2,550	3,658	5,833	7,878	7,083	10,746	2
MPW							
MO HEALTHNET FOR PREG WOMEN	1,579		3,527		4,145		4
EXTENDED WOMEN'S HEALTH	1,446	2,081	3,298	4,543	3,596	5,499	2
UWHS							
PERSONS	2,441	4,221	6,103	8,105	6,918	13,662	2
	·	·	·	·	·		
SHOW ME HEALTHY BABIES							
PERSONS	161	252	197	597	1,058	950	0
*** BCCT							
PERSONS	104	131	294	469	240	700	0
PRESUMPTIVE ELIGIBILITY PERSONS	0		9		_		0
*** PE FOR KIDS	9	37	37	207	67	218	0
*** MHCC							
APPLICATIONS RECEIVED	4	3	16	8	21	22	0
APPLICATIONS APPROVED	3		14		16		0
APPLICATIONS REJECTED	0		1	0			0
APPLICATIONS PENDING	1	0	1	2	3		0
PERSONS	79		216		_		0
*** REFUGEE							
APPLICATIONS RECEIVED	0		0	_	0		0
APPLICATIONS APPROVED	0	0	0	0	0	0	0
*** REFUGEE (CONTINUED)							
APPLICATIONS REJECTED	0	0	0	0	0	0	0

TABLE 8 MO HEALTHNET ELIGIBILITY BY REGION FOR SEPTEMBER 2018

	NW REGION	NE REGION	SE REGION	SW REGION	KC REGION	STL REGION	UNKNOWN
APPLICATIONS PENDING	0	0	0	0	0	0	0
CASES	2	8	0	1	15	9	0
PERSONS	2	9	0	1	15	10	0
TOTAL PAYMENTS	\$0	\$136	\$0	\$0	\$952	\$272	\$0
*** SSI ONLY							
PERSONS	1	5	7	3	2	22	0
FERSONS	'	5		3		22	U
*** SSI-SP							
PERSONS	2	12	7	6	1	9	0
TOTAL PAYMENTS	\$44	\$353	\$140	\$399	\$82	\$366	\$0
*** SP ONLY							
PERSONS	0	1	3	0	2	1	0
TOTAL PAYMENTS	\$0	\$58	\$142	\$0		\$63	\$0
*** MHABD	2.12	4 405	4.001	0.00:	0.40=	0.000	
APPLICATIONS RECEIVED	840	1,102	1,821	2,294	2,102	3,682	0
APPLICATIONS APPROVED	377	552	883	,	937	1,989	0
APPLICATIONS REJECTED	445	620	972	1,357	1,333	1,749	0
APPLICATIONS PENDING	825	1,122	1,843	2,431	1,961	3,210	0
BLIND PENSION							
PERSONS	146	238	375	442	588	828	0
PAYMENTS	\$109,005	\$178,500	\$280,946	\$331,488	\$441,000	\$621,000	\$0
OURDI EMENTAL AIR TO THE RUND							
SUPPLEMENTAL AID TO THE BLIND	F.4	77	470	100	400	200	0
PERSONS	\$4 \$32,550	77 \$50.247	173		188	300	0
PAYMENTS	\$33,558	\$50,247	\$108,081	\$121,195	\$115,672	\$185,182	\$0
SPENDDOWN							
PERSONS	1,520	1,997	4,023	3,837	3,224	5,834	0
NON CRENDROWN							
NON-SPENDDOWN PERSONS	9,563	14,377	30,939	31,735	24,347	43,441	12
FERSONS	9,303	14,377	30,939	31,733	24,547	43,441	12
TICKET-TO-WORK							
NON-PREMIUM PERSONS	22	40	46	35	35	62	0
PREMIUM PERSONS	130	237	169	212	260	451	1
NURSING CARE							
TOTAL PERSONS	430	901	1,779	1,281	980	1,501	0
RCF-II	258	679	1,288		711	1,077	0
RCF-I	152	215	476			395	0
SNF-ICF	20	7	15		56	29	0
TOTAL PAYMENTS	\$123,781	\$266,960	\$532,356		\$294,284	\$450,392	\$0
RCF-II	\$85,637	\$221,729	\$430,546		\$231,580		\$0
RCF-I	\$30,316		\$95,637	\$65,635	\$40,500		\$0
SNF-ICF	\$7,828	\$2,492	\$6,173	\$4,023	\$22,204	\$10,408	\$0
QMB							
PERSONS	1,122	1,495	2,568	3,679	2,261	3,380	4
I ENGOING	1,122	1,490	2,300	3,079	2,201	3,300	'
SLMB							
PERSONS	1,845	2,405	4,630	6,268	3,783	5,714	2
VENDOR							
PERSONS	3,336	3,364	7,328	6,081	5,231	10,484	0
I ENOUNG	3,330	3,304	1,520	0,001	3,231	10,404	U

	NIVA/	NIVA/	NIVA/	NIVA/	NIVA
	NW ATCHISON	NW CALDWELL	NW CARROLL	NW CASS	NW CHARITON
*** FAMILY MO HEALTHNET NON-FFM	ALIGNICOL	ONLOWELL	OARTOLL	0/100	OTH WATER
APPLICATIONS RECEIVED	5	10	11	114	12
APPLICATIONS APPROVED	0	5	5	62	1
APPLICATIONS REJECTED	2	3	1	16	0
APPLICATIONS WITHDRAWN	3	8	1	56	8
APPLICATIONS PENDING	6	13	12	113	9
*** FAMILY MO HEALTHNET FFM					_
APPLICATIONS RECEIVED	1	3	1	35	2
APPLICATIONS APPROVED	1	0		8	1
APPLICATIONS REJECTED	0	1	2	13	2
APPLICATIONS WITHDRAWN APPLICATIONS PENDING	0	3	0	18	0
APPLICATIONS PENDING	3	4	1	34	0
MO HEALTHNET FOR KIDS					
NON-CHIP POVERTY CHILDREN	251	438	465	4,564	414
CHIP NO COST CHILDREN	2	2	3	52	5
CHIP PREMIUM CHILDREN	25	37	44	546	44
HOLLEAN TUNIET FOR FAMILIES					
MO HEALTHNET FOR FAMILIES PARENTS/CARETAKERS	55	147	123	1,240	75
CHILDREN	92	244	189	2,282	138
OTHEDICEN	92	244	109	2,202	130
TRANSITIONAL MO HEALTHNET					
PARENTS/CARETAKERS	0	1	2	5	1
CHILDREN	0	3	4	34	5
TOTAL MHK/MHF/TMH					
FAMILIES	196	374	394	2 024	320
PARENTS/CARETAKERS	55	148	125	3,934 1,245	76
CHILDREN	370	724	705	7,478	606
				, -	
NEWBORNS					
CHILDREN	10	56	62	497	33
MPW					
MO HEALTHNET FOR PREG WOMEN	8	34	30	324	30
EXTENDED WOMEN'S HEALTH	<u>o</u> 11	29	33	248	18
EXTENDED WOMEN STIEAETT	11	29		240	10
UWHS					
PERSONS	21	44	51	482	36
SHOW ME HEALTHY BABIES					
PERSONS	0	1	0	36	3
*** BCCT					
PERSONS	1	2	5	29	1
PRESUMPTIVE ELIGIBILITY PERSONS	0	0	0	0	0
*** PE FOR KIDS	0	0	1	2	0
*** MHCC					
APPLICATIONS RECEIVED	0	0	0	1	0
APPLICATIONS APPROVED	0	0	0	0	0
APPLICATIONS REJECTED	0	0	0	0	0
APPLICATIONS PENDING	0	0	0	1	0
PERSONS	1	0	1	0	1
*** REFUGEE					
APPLICATIONS RECEIVED	0	0		0	0
APPLICATIONS APPROVED	0	0	0	0	C

	NIVA/	NW NW		NIVA	NW	
	NW ATCHISON	CALDWELL	CARROLL	NW CASS	CHARITON	
*** REFUGEE (CONTINUED)	Monioon	ONEDWELL	ONTROLL	CAGO	OFFICE	
APPLICATIONS REJECTED	0	0	0	0	0	
APPLICATIONS PENDING	0	0	0	0	0	
CASES	0	0	0	0	0	
PERSONS	0	0	0	0	0	
TOTAL PAYMENTS	\$0	\$0	\$0	\$0	\$0	
*** SSI ONLY	2	0	2	0	0	
PERSONS	0	0	0	0	0	
*** SSI-SP						
PERSONS	0	0	0	0	0	
TOTAL PAYMENTS	\$0	\$0	\$0	\$0	\$0	
*** SP ONLY						
PERSONS	0	0	0	0	0	
TOTAL PAYMENTS	\$0	\$0	\$0	\$0	\$0	
*** MHABD						
APPLICATIONS RECEIVED	9	18	23	149	11	
APPLICATIONS APPROVED	5	7	7	78	5	
APPLICATIONS REJECTED	9	8	15	78	11	
APPLICATIONS RESECTED APPLICATIONS PENDING	7	17	22	144	12	
AFF LICATIONS F LINDING	,	17	22	144	12	
BLIND PENSION						
PERSONS	2	3	2	30	4	
PAYMENTS	\$1,500	\$2,250	\$1,500	\$22,500	\$3,000	
SUPPLEMENTAL AID TO THE BLIND	0	1	1	8	1	
PERSONS	0	641	750	5,023	749	
PAYMENTS	O O	041	730	3,023	749	
SPENDDOWN						
PERSONS	24	25	38	194	29	
NON-SPENDDOWN						
PERSONS	114	166	261	1,295	174	
TICKET-TO-WORK						
NON-PREMIUM PERSONS	2	0	0	3	0	
PREMIUM PERSONS	2	1	0	14	1	
			<u> </u>			
NURSING CARE						
TOTAL PERSONS	0	4	2	16	1	
RCF-II	0	1	0	6	0	
RCF-I	0	3	2	10	1	
SNF-ICF	0	0	0	0	0	
TOTAL PAYMENTS	\$0	\$960	\$412	\$4,085	\$206	
RCF-II	\$0	\$342	\$0	\$2,052	\$0	
RCF-I	\$0	\$618	\$412	\$2,033	\$206	
SNF-ICF	\$0	\$0	\$0	\$0	\$0	
QMB						
PERSONS	14	31	30	161	23	
OLMB						
SLMB PERSONS	20	F4	4.4	047	00	
L FUSONO	29	51	44	317	29	
VENDOR						
PERSONS	54	68	73	511	159	

	NW	NW	NW	NW	NW
	CLINTON	COOPER	DAVIESS	GENTRY	GRUNDY
*** FAMILY MO HEALTHNET NON-FFM					
APPLICATIONS RECEIVED	21	19	13	9	
APPLICATIONS APPROVED	11	11	7	7	
APPLICATIONS REJECTED	1	2	0	0	_
APPLICATIONS WITHDRAWN	9	7	7	6	
APPLICATIONS PENDING	19	20	11	8	11
*** FAMILY MO HEALTHNET FFM					
APPLICATIONS RECEIVED	4	2	1	0	1
APPLICATIONS APPROVED	1	0	0	0	0
APPLICATIONS REJECTED	0	1	1	0	0
APPLICATIONS WITHDRAWN	4	0	0	1	1
APPLICATIONS PENDING	5	3	2	1	2
MO HEALTHNET FOR KIDS					
NON-CHIP POVERTY CHILDREN	921	1,039	549	395	656
CHIP NO COST CHILDREN	3	7	1	3	
CHIP PREMIUM CHILDREN	99	96	46	42	64
OTHER TREMINION OF HEBREIN	99	30	40	72	04
MO HEALTHNET FOR FAMILIES					
PARENTS/CARETAKERS	262	205	113	69	149
CHILDREN	464	372	221	131	232
TRANSITIONAL MO HEALTHNET					
PARENTS/CARETAKERS	2	0	2	0	4
CHILDREN	10	1	9	1	6
TOTAL MHK/MHF/TMH					
FAMILIES	758	770	404	295	502
PARENTS/CARETAKERS	264	205	115	69	153
CHILDREN	1,497	1,515	826	572	
NEWBORNS					
CHILDREN	116	90	65	47	76
MPW					
MO HEALTHNET FOR PREG WOMEN	68	58	38	25	37
EXTENDED WOMEN'S HEALTH	61	60	37	24	48
UWHS					
PERSONS	91	127	47	38	66
I ENGINE	31	127		30	00
SHOW ME HEALTHY BABIES					
PERSONS	5	6	3	2	3
*** BCCT					
PERSONS	0	2	6	0	2
PRESUMPTIVE ELIGIBILITY PERSONS	0	0	0	0	0
*** PE FOR KIDS	0	0	0	0	0
*** MHCC					
APPLICATIONS RECEIVED	0	0	0	0	0
APPLICATIONS RECEIVED APPLICATIONS APPROVED	0	0	0	0	
APPLICATIONS APPROVED APPLICATIONS REJECTED	0	0	0	0	_
APPLICATIONS REJECTED APPLICATIONS PENDING	0	0	0	0	
PERSONS	8	1	0	0	
*** REFUGEE					
APPLICATIONS RECEIVED	0	0	0	0	
APPLICATIONS APPROVED	0	0	0	0	C

	NW CLINTON	NW COOPER	NW DAVIESS	NW GENTRY	NW GRUNDY
*** REFUGEE (CONTINUED)	OLINTON	OOOI LIK	DATTILOG	OLIVIKI	GRONDI
APPLICATIONS REJECTED	0	0	0	0	0
APPLICATIONS PENDING	0	0	0	0	0
CASES	0	0	0	0	0
PERSONS	0	0	0	0	0
TOTAL PAYMENTS	\$0	\$0	\$0	\$0	\$0
	40	Ψ0	40	Ψ0	Ψ.
*** SSI ONLY					
PERSONS	0	0	0	0	0
	-	-	-		
*** SSI-SP					
PERSONS	0	0	0	0	0
TOTAL PAYMENTS	\$0	\$0	\$0	\$0	\$0
	Ψ	Ψ	Ψ	Ψΰ	Ψ
*** SP ONLY					
PERSONS	0	0	0	0	0
TOTAL PAYMENTS	\$0	\$0	\$0	\$0	\$0
TO THE TAX MENT OF	ΨΟ	ΨΟ	ΨΟ	ΨΟ	ΨΟ
*** MHABD					
APPLICATIONS RECEIVED	27	40	23	13	29
APPLICATIONS APPROVED	11	17	10	3	14
APPLICATIONS REJECTED	17	18	10	3	17
APPLICATIONS PENDING	39	39	19	16	28
AT LICATIONS I ENDING	39	39	19	10	20
BLIND PENSION					
PERSONS	6	7	5	4	2
PAYMENTS	\$4,500	\$5,094	\$3,750	\$3,000	\$2,250
PATIMENTS	φ4,300	φυ,094	φ3,730	φ3,000	φ2,250
SUPPLEMENTAL AID TO THE BLIND	3	1	1	1	2
PERSONS	1,673	257	235	445	1,500
PAYMENTS	1,073	251	255	443	1,500
17ATMENTO					
SPENDDOWN					
PERSONS	42	70	29	45	52
LICONO	72	70	23	7-5	52
NON-SPENDDOWN					
PERSONS	291	404	215	182	357
LICONO	231	707	210	102	557
TICKET-TO-WORK					
NON-PREMIUM PERSONS	0	1	0	3	0
PREMIUM PERSONS	8	6	1	5	6
FREINION FERSONS	0	0	ı	3	0
NURSING CARE					
TOTAL PERSONS	1	11	0	1	15
RCF-II	1	6	0	0	3
RCF-II	0	5	0	1	12
SNF-ICF	0	0	0	0	0
TOTAL PAYMENTS	\$342	-	\$0		-
RCF-II		\$3,082 \$3,082	\$0 \$0	\$206 \$0	\$3,398 \$1,026
RCF-II	\$342 \$0	\$2,052 \$1,030	\$0 \$0		
SNF-ICF	\$0 \$0	\$1,030		\$206	\$2,372
GINI FIOF	\$0	\$0	\$0	\$0	\$0
QMB					
	00	4.4	00	24	40
PERSONS	30	41	22	21	46
CLMD					
SLMB					
PERSONS	64	81	50	37	55
VENDOR					
VENDOR				= -	
PERSONS	133	151	32	61	148

	NW	NW	NW	NW	NW
	HARRISON	HOLT	JOHNSON	LAFAYETTE	LINN
*** FAMILY MO HEALTHNET NON-FFM					
APPLICATIONS RECEIVED	10	3	52	35	16
APPLICATIONS APPROVED	3	2	23	13	5
APPLICATIONS REJECTED	1	0	14	6	2
APPLICATIONS WITHDRAWN	6	2	29	21	8
APPLICATIONS PENDING	6	3	53	37	15
*** FAMILY MO HEALTHNET FFM					
APPLICATIONS RECEIVED	6	0	16	13	4
APPLICATIONS APPROVED	0	0	2	1	0
APPLICATIONS REJECTED	1	0	6	6	2
APPLICATIONS WITHDRAWN	1	0	7	7	0
APPLICATIONS PENDING	5	1	17	10	5
MO HEALTHNET FOR KIDS					
NON-CHIP POVERTY CHILDREN	590	255	2,035	1,819	787
CHIP NO COST CHILDREN	7	1	2,000	9	1
CHIP PREMIUM CHILDREN	62	20	197	197	53
CHIP FICEWIOW CHIEDREN	02	20	197	197	
MO HEALTHNET FOR FAMILIES					
PARENTS/CARETAKERS	149	31	565	477	183
CHILDREN	276	62	955	839	335
TRANSITIONAL MO HEALTHNET					
PARENTS/CARETAKERS	0	0	3	6	4
CHILDREN	1	0	16	16	6
TOTAL MHK/MHF/TMH					
FAMILIES	499	176	1,737	1,522	618
PARENTS/CARETAKERS	149	31	568	483	187
CHILDREN	936	338	3,211	2,880	1,182
NEWBORNS					
CHILDREN	63	20	250	184	92
MPW					
MO HEALTHNET FOR PREG WOMEN	38	17	144	112	52
EXTENDED WOMEN'S HEALTH	29	14	140	117	47
UWHS					
PERSONS	48	22	231	192	84
FERGONS	40	22	231	192	04
SHOW ME HEALTHY BABIES					
PERSONS	0	1	6	16	1
*** BCCT					
PERSONS	5	1	10	10	5
PRESUMPTIVE ELIGIBILITY PERSONS	0	0	0	0	0
*** PE FOR KIDS	0	0	1	1	0
*** MHCC					
APPLICATIONS RECEIVED	0	0	0	1	0
APPLICATIONS APPROVED	0	0	0	1	0
APPLICATIONS REJECTED	0	0	0	0	0
APPLICATIONS PENDING	0	0	0	0	0
PERSONS	1	1	1	41	2
*** REFUGEE					
APPLICATIONS RECEIVED	0	0	0	0	C
APPLICATIONS APPROVED	0	0	0	0	C

	NW I	NW	NW	NW	NW
	HARRISON	HOLT	JOHNSON	LAFAYETTE	LINN
*** REFUGEE (CONTINUED)	71,444,0014	11021	0011110011	2,11,112112	LIMIT
APPLICATIONS REJECTED	0	0	0	0	0
APPLICATIONS PENDING	0	0	0	0	0
CASES	0	0	0	0	0
PERSONS	0	0	0	0	0
TOTAL PAYMENTS	\$0	\$0	\$0	\$0	\$0
			·	·	
*** SSI ONLY					
PERSONS	0	0	0	0	0
*** SSI-SP					
	4	0	0	0	0
PERSONS TOTAL PAYMENTS	1 \$1	0 \$0	0 \$0	0 \$0	0 \$0
TOTALTATIVILITO	Ψ1	ΨΟ	ΨΟ	ΨΟ	ΨΟ
*** SP ONLY					
PERSONS	0	0	0	0	0
TOTAL PAYMENTS	\$0	\$0	\$0	\$0	\$0
*** MHABD					
APPLICATIONS RECEIVED	22	3	77	51	22
APPLICATIONS RECEIVED APPLICATIONS APPROVED		0			12
APPLICATIONS REJECTED	12	5	27	26 22	13
APPLICATIONS REJECTED APPLICATIONS PENDING	6		36		
APPLICATIONS PENDING	16	6	70	47	24
BLIND PENSION					
PERSONS	2	1	6	14	1
PAYMENTS	\$1,500	\$750	\$4,500	\$10,500	\$750
		·	• •		
SUPPLEMENTAL AID TO THE BLIND	2	1	8	0	2
PERSONS	1,421	518	5,007	0	850
PAYMENTS					
ODENIED OWN					
SPENDDOWN		45	400	454	40
PERSONS	33	15	120	151	49
NON-SPENDDOWN					
PERSONS	286	84	785	715	417
		<u> </u>			
TICKET-TO-WORK					
NON-PREMIUM PERSONS	0	0	2	1	0
PREMIUM PERSONS	8	2	13	12	4
NURSING CARE					
TOTAL PERSONS	6	1	28	9	5
RCF-II	0	1	4	2	2
RCF-I	6	0	24	7	3
SNF-ICF	0	0	0	0	0
TOTAL PAYMENTS	\$1,236	\$342	\$6,124	\$1,932	\$1,180
RCF-II	\$0	\$342	\$1,368	\$684	\$562
RCF-I SNF-ICF	\$1,236	\$0 \$0	\$4,756	\$1,248	\$618
SIVE-ICE	\$0	\$0	\$0	\$0	\$0
QMB					
PERSONS	36	12	79	70	46
SLMB					
PERSONS	69	22	139	149	78
VENDOR					
VENDOR	7.1		400	25.1	4.0
PERSONS	70	41	198	254	143

	NW	NW	NW	NW	NW
	LIVINGSTON	MERCER	NODAWAY	PETTIS	PUTNAM
*** FAMILY MO HEALTHNET NON-FFM					
APPLICATIONS RECEIVED	14	3	16		2
APPLICATIONS APPROVED	7	3	10	29	1
APPLICATIONS REJECTED	2	0	1	6	1
APPLICATIONS WITHDRAWN	12	3	5	40	1
APPLICATIONS PENDING	16	1	19	63	4
*** FAMILY MO HEALTHNET FFM					
APPLICATIONS RECEIVED	3	1	3	3	1
APPLICATIONS APPROVED	0	0	1	1	C
APPLICATIONS REJECTED	4	1	1	1	C
APPLICATIONS WITHDRAWN	1	0	4	5	C
APPLICATIONS PENDING	1	0	4	7	2
MO HEALTHNET FOR KIDS					
NON-CHIP POVERTY CHILDREN	805	163	667	3,518	256
CHIP NO COST CHILDREN	3	0	11	3,518	230
CHIP PREMIUM CHILDREN	71	16	96	259	31
CHIP PREMIUM CHILDREN	71	16	96	259	31
MO HEALTHNET FOR FAMILIES				_	
PARENTS/CARETAKERS	201	35	155	747	51
CHILDREN	342	76	270	1,611	86
TRANSITIONAL MO HEALTHNET					
PARENTS/CARETAKERS	0	0	1	6	1
CHILDREN	7	0	2	15	1
TOTAL MHK/MHF/TMH					
FAMILIES	643	125	552	2,690	203
PARENTS/CARETAKERS	201	35	156	753	52
CHILDREN	1,228	255	1,046	5,415	376
NEWBORNS					
	70	16	70	252	25
CHILDREN	78	16	70	353	35
MPW					
MO HEALTHNET FOR PREG WOMEN	62	10	43	228	18
EXTENDED WOMEN'S HEALTH	62	7	46	232	21
UWHS					
PERSONS	99	13	69	347	27
	00			017	
SHOW ME HEALTHY BABIES					
PERSONS	2	1	2	43	С
*** BCCT					
PERSONS	1	2	2	8	2
PRESUMPTIVE ELIGIBILITY PERSONS	0	0	0	0	0
*** PE FOR KIDS	0	0	0	1	0
	Ü	0	0	'	
*** MHCC					
APPLICATIONS RECEIVED	0	0	0	0	C
APPLICATIONS APPROVED	0	0	0	0	(
APPLICATIONS REJECTED	0	0	0	0	C
APPLICATIONS PENDING	0	0	0	0	(
PERSONS	0	1	1	11	(
*** REFUGEE					
APPLICATIONS RECEIVED	0	0	0	0	(
APPLICATIONS APPROVED	0	0	0	0	(

**************************************		NDAZ	NIVA/	NIVA/	NIVA	NIVA/
**** REPUBLE (CONTINUED)		NW	NW MERCER	NW	NW PETTIS	NW DIITNIAM
APPLICATIONS PENDING O	*** REFUGEE (CONTINUED)	LIVINGSTON	WENCEN	NODAWAT	1 11110	I OTTANI
APPLICATIONS PENDING O O O O O O O O O O O O O		0	0	0	0	0
PERSONS 0 0 0 2 0 TOTAL PAYMENTS \$0 \$0 \$0 \$0 ****SSIONLY 0 0 1 0 0 PERSONS 0 0 1 0 0 ****SSI-SP 0 0 1 0 0 ****SP ONLY 0 0 1 0 0 ****SP ONLY 0 0 0 0 0 0 0 0 0 0 0 0 0 0 0 0 0 0 0 0 0 0 0 0 0 0 0 0 0 0 0 0 0 0 0 0 0 0 0 0 0 0 0 0 0 0 0 0 0 0 0 0 0 0 0 0 0 0 0 0 0 <t< td=""><td>APPLICATIONS PENDING</td><td>0</td><td>0</td><td>0</td><td>0</td><td>0</td></t<>	APPLICATIONS PENDING	0	0	0	0	0
TOTAL PAYMENTS	CASES	0	0	0	2	0
**************************************	PERSONS	0	0	0	2	0
PERSONS 0 0 1 1 0 0 0 1 1 0 0 0 0 0 0 0 0 0 0	TOTAL PAYMENTS	\$0	\$0	\$0	\$0	\$0
PERSONS 0 0 1 1 0 0 0 1 1 0 0 0 0 0 0 0 0 0 0	*** SSLONLY					
PERSONS	PERSONS	0	0	1	0	0
PERSONS	*** SSI-SP					
TOTAL PAYMENTS \$0 \$0 \$43 \$0 \$0 \$6 ***SPONLY** ***SPONLY** ***PONLY** ***PONLY** ***PONLY** ***PONLY** ***** ***** ***** ***** ***** ****		0	0	1	0	0
PERSONS 0 0 0 0 0 0 0 0 0 0 0 0 0 0 0 0 0 0 0	TOTAL PAYMENTS			\$43		\$0
PERSONS 0 0 0 0 0 0 0 0 0 0 0 0 0 0 0 0 0 0 0	*** SP ONLY					
TOTAL PAYMENTS \$0 \$0 \$0 \$0 \$0 \$0 \$0 \$0 \$0 \$0 \$0 \$0 \$0		0	0	0	0	0
APPLICATIONS RECEIVED 35 9 21 134 18 APPLICATIONS APPROVED 24 5 4 56 7 APPLICATIONS REJECTED 21 4 9 73 3 APPLICATIONS PENDING 15 1 5 20 4 9 APPLICATIONS PENDING 1 1 5 20 4 9 APPLICATIONS PENDING 1 1 1 5 20 4 9 APPLICATIONS SALES SAL	TOTAL PAYMENTS	-				\$0
APPLICATIONS RECEIVED 35 9 21 134 18 APPLICATIONS APPROVED 24 5 4 56 7 APPLICATIONS REJECTED 21 4 9 73 3 APPLICATIONS PENDING 15 1 5 20 4 9 APPLICATIONS PENDING 1 1 5 20 4 9 APPLICATIONS PENDING 1 1 1 5 20 4 9 APPLICATIONS SALES SAL	*** MILADO					
APPLICATIONS APPROVED 24 5 4 56 7 APPLICATIONS REJECTED 21 4 9 9 73 3 3 4 115 115 115 115 115 115 115 115 115 1		25		24	404	40
APPLICATIONS REJECTED 21 4 9 73 3 APPLICATIONS PENDING 37 10 24 115 19 BLIND PENSION						
APPLICATIONS PENDING 37 10 24 115 15 BLIND PENSION						
BLIND PENSION PERSONS 7						
PERSONS 7 1 5 20 4 PAYMENTS \$5,250 \$750 \$3,750 \$14,661 \$3,000 SUPPLEMENTAL AID TO THE BLIND 2 0 1 1 12 2 PERSONS 1,443 0 546 7,363 1,367 PAYMENTS	AT LICATIONS I ENDING	31	10	24	113	19
PAYMENTS \$5,250 \$750 \$3,750 \$14,661 \$3,000 SUPPLEMENTAL AID TO THE BLIND 2 0 1 1 12 2 PERSONS 1,443 0 546 7,363 1,387 PAYMENTS SPENDDOWN PERSONS 65 11 74 193 15 NON-SPENDDOWN PERSONS 443 97 384 1,380 147 TICKET-TO-WORK NON-PREMIUM PERSONS 2 0 0 2 2 2 0 0 PREMIUM PERSONS 9 2 7 11 1 1 NURSING CARE TOTAL PERSONS 93 9 4 1466 1 RGC-II 61 2 0 126 6 6 RGC-II 53,040 \$2,932 \$2,248 \$824 \$46,340 \$206 RGC-II \$20,126 \$884 \$9 \$42,381 \$206 RGC-II \$20,126 \$884 \$9 \$42,381 \$206 RGC-II \$20,126 \$884 \$9 \$42,381 \$206 RGC-II \$3,402 \$824 \$824 \$3,817 \$206 SNF-ICF \$3,402 \$824 \$824 \$3,817 \$206 SNF-ICF \$6,404 \$740 \$0 \$3 \$342 \$56 SMF-ICF \$6,404 \$740 \$0 \$342 \$56 SLMB PERSONS 44 17 67 218 36 VENDOR	BLIND PENSION					
SUPPLEMENTAL AID TO THE BLIND 2	PERSONS	7	1	5	20	4
Persons	PAYMENTS	\$5,250	\$750	\$3,750	\$14,661	\$3,000
Persons	SUDDI EMENTAL AID TO THE BUIND	2	0	1	12	2
PAYMENTS SPENDOWN PERSONS 65 11 74 193 15 NON-SPENDDOWN PERSONS 443 97 384 1,380 147 TICKET-TO-WORK NON-PREMIUM PERSONS 2 0 2 2 2 (C) PREMIUM PERSONS 9 2 7 11 1 NURSING CARE TOTAL PERSONS 93 9 4146 16 17 44 19 16 17 44 19 16 17 44 41 19 11 10 TOTAL PAYMENTS \$29,932 \$2,248 \$824 \$46,340 \$206 \$RCF-II \$50,126 \$684 \$0 \$42,381 \$60 \$60-II \$50,176 \$50,402 \$86,404 \$740 \$0 \$342 \$50 QMB PERSONS 44 17 67 218 36 VENDOR				•		
PERSONS	PAYMENTS	1,443	0	340	7,303	1,307
PERSONS						
NON-SPENDDOWN	SPENDDOWN					
PERSONS	PERSONS	65	11	74	193	15
TICKET-TO-WORK NON-PREMIUM PERSONS 2 0 2 2 2 (C) PREMIUM PERSONS 9 2 7 111 NURSING CARE TOTAL PERSONS 93 9 4 146 146 1 RCF-II 61 2 0 126 (C) RCF-I 17 4 4 19 11 SNF-ICF 15 3 0 1 1 (C) TOTAL PAYMENTS \$29,932 \$2,248 \$824 \$46,340 \$206 RCF-II \$20,126 \$684 \$0 \$42,381 \$0 RCF-II \$3,402 \$824 \$824 \$3,617 \$206 SNF-ICF \$6,404 \$740 \$0 \$342 \$6 SURF-ICF \$6,404 \$740 \$0 \$0 \$0 \$0 \$0 \$0 \$0 \$0 \$0 \$0 \$0 \$0 \$0	NON-SPENDDOWN					
NON-PREMIUM PERSONS 2	PERSONS	443	97	384	1,380	147
NON-PREMIUM PERSONS 2	TICKET-TO-WORK					
PREMIUM PERSONS 9 2 7 11 11 11 11 11 11		2	0	2	2	0
TOTAL PERSONS 93 9 4 146 16 18 18 18 18 18 18 18 18 18 18 18 18 18	PREMIUM PERSONS	i				1
TOTAL PERSONS 93 9 4 146 16 18 18 18 18 18 18 18 18 18 18 18 18 18						
RCF-II 61 2 0 126 C RCF-I 17 4 4 19 1 SNF-ICF 15 3 0 1 0 TOTAL PAYMENTS \$29,932 \$2,248 \$824 \$46,340 \$206 RCF-II \$20,126 \$684 \$0 \$42,381 \$0 RCF-I \$3,402 \$824 \$824 \$3,617 \$206 SNF-ICF \$6,404 \$740 \$0 \$342 \$0 QMB PERSONS 45 4 84 157 15 SLMB PERSONS 44 17 67 218 36 VENDOR VENDOR 44 17 67 218 36						
RCF-I 17 4 4 19 1 SNF-ICF 15 3 0 1 0 TOTAL PAYMENTS \$29,932 \$2,248 \$824 \$46,340 \$206 RCF-II \$20,126 \$684 \$0 \$42,381 \$0 RCF-I \$3,402 \$824 \$824 \$3,617 \$206 SNF-ICF \$6,404 \$740 \$0 \$342 \$0 QMB 9 4 84 157 15 SLMB 9 4 17 67 218 36 VENDOR 9 4 17 67 218 36						1
SNF-ICF 15 3 0 1 0 TOTAL PAYMENTS \$29,932 \$2,248 \$824 \$46,340 \$206 RCF-II \$20,126 \$684 \$0 \$42,381 \$0 RCF-I \$3,402 \$824 \$824 \$3,617 \$206 SNF-ICF \$6,404 \$740 \$0 \$342 \$0 QMB \$0 \$342 \$0 \$0 \$342 \$0 QMB \$0 \$342 \$0 \$0 \$0 \$0 \$0 \$0 \$0 \$0 \$0 \$0 \$0 \$0 \$0 \$0 \$0 \$0 \$0 \$0 \$0 \$0 \$0 \$0 \$0 \$0 \$0 \$0 \$0 \$0 \$0 \$0 \$0 \$0 \$0 \$0 \$0 \$0 \$0 \$0 \$0 \$0 \$0 \$0 \$0 \$0 \$0 \$0 \$0 \$0 \$0 \$0 \$0 \$0 </td <td></td> <td></td> <td></td> <td></td> <td></td> <td>1</td>						1
TOTAL PAYMENTS \$29,932 \$2,248 \$824 \$46,340 \$200 RCF-II \$20,126 \$684 \$0 \$42,381 \$0 RCF-I \$3,402 \$824 \$824 \$3,617 \$206 SNF-ICF \$6,404 \$740 \$0 \$342 \$0 QMB \$0 \$342 \$0 \$0 \$0 \$0 \$0 \$0 \$0 \$0 \$0 \$0 \$0 \$0 \$0 \$0 \$0 \$0 \$0 \$0 \$0 \$0 \$0 \$0 \$0 \$0 \$0 \$0 \$0 \$0 \$0 \$0 \$0 \$0 \$0 \$0 \$0 \$0 \$0 \$0 \$0 \$0 \$0 \$0 \$0 \$0 \$0 \$0 \$0 \$0 \$0 \$0 \$0 \$0 \$0 \$0 \$0 \$0 \$0 \$0 \$0 \$0 \$0 \$0 \$0 \$0 \$0 \$0 \$0					19	0
RCF-II \$20,126 \$684 \$0 \$42,381 \$0 RCF-I \$3,402 \$824 \$824 \$3,617 \$206 SNF-ICF \$6,404 \$740 \$0 \$342 \$0 QMB PERSONS 45 4 84 157 15 SLMB PERSONS 44 17 67 218 36 VENDOR VENDOR 4 17 67 218 36					\$46,340	·
RCF-I \$3,402 \$824 \$3,617 \$206 SNF-ICF \$6,404 \$740 \$0 \$342 \$0 QMB PERSONS 45 4 84 157 15 SLMB PERSONS 44 17 67 218 36 VENDOR VENDOR 44 17 67 218 36		·			·	\$0
SNF-ICF \$6,404 \$740 \$0 \$342 \$0 QMB PERSONS 45 4 84 157 15 SLMB PERSONS 44 17 67 218 36 VENDOR VENDOR 44 17 67 218 36	RCF-I	·			·	
PERSONS 45 4 84 157 15 SLMB SEMB FERSONS 44 17 67 218 36 VENDOR VENDOR 67 218 36	SNF-ICF				·	\$0
PERSONS 45 4 84 157 15 SLMB SEMB FERSONS 44 17 67 218 36 VENDOR VENDOR 67 218 36	OMP					
SLMB 67 218 36 VENDOR 44 17 67 218 36		45	Λ	QΛ	157	15
PERSONS 44 17 67 218 36 VENDOR	. 2.0000	40	4	04	137	15
VENDOR	SLMB					
	PERSONS	44	17	67	218	36
	VENDOR					
	PERSONS	194	34	110	458	46

	NW	NW	NW	NW	NE
	RAY	SALINE	SULLIVAN	WORTH	ADAIR
*** FAMILY MO HEALTHNET NON-FFM		<u> </u>			
APPLICATIONS RECEIVED	28	33	13	2	33
APPLICATIONS APPROVED	21	15	5	1	14
APPLICATIONS REJECTED	3	4	4	0	6
APPLICATIONS WITHDRAWN	12	24	3	2	9
APPLICATIONS PENDING	27	29	12	2	27
*** FAMILY MO HEALTHNET FFM					
APPLICATIONS RECEIVED	9	4	3	2	1
APPLICATIONS APPROVED	1	0		0	
APPLICATIONS REJECTED	3	2	2	0	6
APPLICATIONS WITHDRAWN	4	5	0	0	2
APPLICATIONS PENDING	9	3	2	2	1
MO HEALTHNET FOR KIDS					
NON-CHIP POVERTY CHILDREN	1,172	1,516	374	87	1,276
CHIP NO COST CHILDREN	7	7	1	0	12
CHIP PREMIUM CHILDREN	84	95	28	12	
MO HEALTHNET FOR FAMILIES PARENTS/CARETAKERS	000	070	404	22	0.10
	320	370	101	32	342
CHILDREN	586	699	226	36	547
TRANSITIONAL MO HEALTHNET					
PARENTS/CARETAKERS	0	3	1	0	
CHILDREN	1	12	4	0	10
TOTAL MHK/MHF/TMH					
FAMILIES	1,008	1,208	338	85	1,050
PARENTS/CARETAKERS	320	373	102	32	345
CHILDREN	1,850	2,329	633	135	1,989
NEWBORNS					
CHILDREN	140	136	46	15	162
OTHESINEN	140	100	40	10	102
MPW					
MO HEALTHNET FOR PREG WOMEN	90	83	26	4	113
EXTENDED WOMEN'S HEALTH	60	70	25	7	97
UWHS					
PERSONS	110	159	28	9	144
		.00		Ů	
SHOW ME HEALTHY BABIES					
PERSONS	5	9	15	1	29
*** BCCT					
PERSONS	5	2	3	0	17
PRESUMPTIVE ELIGIBILITY PERSONS	0	0	0	0	1
*** PE FOR KIDS	0	3	0	0	1
*** MHCC					
APPLICATIONS RECEIVED	0	2	0	0	1
APPLICATIONS RECEIVED APPLICATIONS APPROVED	0	2	0	0	1
APPLICATIONS REJECTED	0	0	0	0	'
APPLICATIONS PENDING	0	0	0	0	
PERSONS	3	4	0	0	8
*** REFUGEE					
APPLICATIONS RECEIVED	0	0		0	
APPLICATIONS APPROVED	0	0	0	0	(

	NW	NW	NW	NW	NE
	RAY	SALINE	SULLIVAN	WORTH	ADAIR
*** REFUGEE (CONTINUED)	1011	O/ (E114E	0022177117	Worth	71071111
APPLICATIONS REJECTED	0	0	0	0	0
APPLICATIONS PENDING	0	0	0	0	0
CASES	0	0	0	0	0
PERSONS	0	0	0	0	0
TOTAL PAYMENTS	\$0	\$0	\$0	\$0	\$0
	·		·		
*** SSI ONLY					
PERSONS	0	0	0	0	0
*** SSI-SP					
PERSONS	0	0	0	0	1
TOTAL PAYMENTS	\$0	\$0	\$0	\$0	\$5
*** SP ONLY					
PERSONS	0	0	0	0	0
TOTAL PAYMENTS	\$0	\$0	\$0	\$0	\$0
TOTAL LATIVILIATO	ΦΟ	Φ0	20	20	Φ0
*** MHABD					
APPLICATIONS RECEIVED	38	51	16	1	38
APPLICATIONS APPROVED	16	22	9	0	19
APPLICATIONS REJECTED	27	33	5	2	29
APPLICATIONS PENDING	33	59	17	5	41
BLIND PENSION					
PERSONS	10	8	1	0	13
PAYMENTS	\$7,500	\$6,000	\$750	\$0	\$9,750
SUPPLEMENTAL AID TO THE BLIND	2	1	2	0	4
PERSONS	1,500	750	1,500	0	2,397
PAYMENTS					
SPENDDOWN					
PERSONS	80	134	27	5	116
I LINGONG	00	104	21	3	110
NON-SPENDDOWN					
PERSONS	437	700	184	45	748
LENGGING	401	700	104	10	740
TICKET-TO-WORK					
NON-PREMIUM PERSONS	3	0	1	0	3
PREMIUM PERSONS	10	5	1	1	25
NURSING CARE					
TOTAL PERSONS	0	49	25	3	28
RCF-II	0	40	0	3	28
RCF-I	0	8	25	0	0
SNF-ICF	0	1	0	0	0
TOTAL PAYMENTS	\$0	\$15,170	\$5,060	\$496	\$7,053
RCF-II	\$0	\$13,180		\$496	\$7,053
RCF-I	\$0	\$1,648	\$5,060	\$0	\$0
SNF-ICF	\$0	\$342	\$0	\$0	\$0
QMB					
PERSONS	55	60	23	17	65
CI MD					
SLMB	2 - 1			. =	
PERSONS	86	114	34	15	101
VENDOR					
VENDOR	464	400	22		4.0
PERSONS	161	129	93	15	140

	NE	NE	NE	NE	NE
	AUDRAIN	BOONE	CALLAWAY	CLARK	COLE
*** FAMILY MO HEALTHNET NON-FFM	-		-		
APPLICATIONS RECEIVED	40	133	42	6	73
APPLICATIONS APPROVED	17	78	26	6	46
APPLICATIONS REJECTED	3	24	5	3	9
APPLICATIONS WITHDRAWN	19	59	22	1	43
APPLICATIONS PENDING	34	136	40	8	75
*** FAMILY MO HEALTHNET FFM					
APPLICATIONS RECEIVED	5	29	6	0	10
APPLICATIONS APPROVED	0	5	1	0	
APPLICATIONS REJECTED	1	20	2	0	6
APPLICATIONS WITHDRAWN	6	14	1	0	
APPLICATIONS PENDING	7	33	12	1	16
MO HEALTHNET FOR KIDS					
NON-CHIP POVERTY CHILDREN	1,509	7,062	2,239	429	3,601
CHIP NO COST CHILDREN	9	30	9	0	
CHIP PREMIUM CHILDREN	123	724	202	58	
MO LIEAL TUNET FOR FAMILIES					
MO HEALTHNET FOR FAMILIES	44.0	4.704	600	440	050
PARENTS/CARETAKERS CHILDREN	416	1,704	638	116	
CHILDREN	776	3,493	1,175	192	1,937
TRANSITIONAL MO HEALTHNET					
PARENTS/CARETAKERS	7	13	4	1	
CHILDREN	8	54	12	0	58
TOTAL MHK/MHF/TMH					
FAMILIES	1,287	6,014	1,918	365	3,071
PARENTS/CARETAKERS	423	1,717	642	117	971
CHILDREN	2,425	11,363	3,637	679	5,913
NEWBORNS					
CHILDREN	172	838	275	41	412
MPW					
MO HEALTHNET FOR PREG WOMEN	108	476	181	26	291
EXTENDED WOMEN'S HEALTH	95	502	136	23	239
UWHS					
PERSONS	172	1,067	296	52	482
T ENGONO	172	1,007	200	32	402
SHOW ME HEALTHY BABIES					
PERSONS	11	125	5	2	17
*** BCCT					
PERSONS	1	19	7	0	13
PRESUMPTIVE ELIGIBILITY PERSONS	2	0	0	0	
*** PE FOR KIDS	7	4	4	0	11
*** MHCC					
APPLICATIONS RECEIVED	2	<u> </u>	^	^	
APPLICATIONS RECEIVED APPLICATIONS APPROVED	0	1	0	_	
APPLICATIONS APPROVED APPLICATIONS REJECTED	0	2 1	0	0	
APPLICATIONS REJECTED APPLICATIONS PENDING	0	0	0	0	_
PERSONS	5	22	31	0	
*** REFUGEE	_		_	_	
APPLICATIONS RECEIVED	0	0	0		
APPLICATIONS APPROVED	0	0	0	0	(

	NE AUDRAIN	NE BOONE	NE CALLAWAY	NE CLARK	NE COLE
*** REFUGEE (CONTINUED)	710210	200.12	5 7 (2 2 / (17) (1	02/	0011
APPLICATIONS REJECTED	0	0	0	0	0
APPLICATIONS PENDING	0	0	0	0	0
CASES	0	7	0	0	0
PERSONS	0	7	0	0	0
TOTAL PAYMENTS	\$0	\$136	\$0	\$0	\$0
*** SSI ONLY					
PERSONS	0	0	0	0	0
*** SSI-SP					
PERSONS	2	0	1	0	0
TOTAL PAYMENTS	\$44	\$0	\$20	\$0	\$0
TOTAL PATIVILINIS	Ψ44	φυ	φ20	φυ	φυ
*** SP ONLY					
PERSONS	0	0	0	0	0
TOTAL PAYMENTS	\$0	\$0	\$0	\$0	\$0
*** MUADO					
*** MHABD APPLICATIONS RECEIVED		07.4	00		407
	57	274	93	11	127
APPLICATIONS APPROVED	16	130	49	6	67
APPLICATIONS REJECTED	29	164	48	9	70
APPLICATIONS PENDING	50	263	103	13	141
BLIND PENSION					
PERSONS	14	48	12	2	34
PAYMENTS	\$10,500	\$36,000	\$9,000	\$1,500	\$25,500
SUPPLEMENTAL AID TO THE BLIND	4	15	2	2	11
PERSONS	3,000	9,909	1,500	1,459	6,518
PAYMENTS					
SPENDDOWN					
PERSONS	100	445	112	23	186
					.00
NON-SPENDDOWN					
PERSONS	670	3,218	970	171	1,445
TICKET-TO-WORK	4	40			
NON-PREMIUM PERSONS PREMIUM PERSONS	8	10 70	3 10	0	2 41
FICEWIOWFERSONS	0	70	10	ı	41
NURSING CARE					
TOTAL PERSONS	60	90	79	0	59
RCF-II	52	76	76	0	49
RCF-I	7	11	3	0	10
SNF-ICF	1	3	0	0	0
TOTAL PAYMENTS	\$18,897	\$28,304	\$25,438	\$0	\$17,166
RCF-II	\$17,319	\$24,914	\$24,820	\$0	\$15,222
RCF-I	\$1,236	\$2,266	\$618	\$0	\$1,944
SNF-ICF	\$342	\$1,124	\$0	\$0	\$0
QMB					
PERSONS	86	280	161	20	148
	30	230	101	20	140
SLMB					
PERSONS	111	457	182	38	223
VENDOR					
VENDOR PERSONS	132	416	154	42	291
I LIGOING	132	416	104	42	291

	NE	NE	NE	NE	NE
	GASCONADE	HOWARD	KNOX	LEWIS	LINCOLN
*** FAMILY MO HEALTHNET NON-FFM					
APPLICATIONS RECEIVED	9	13	3	10	52
APPLICATIONS APPROVED	7	5	1	8	30
APPLICATIONS REJECTED	0	2	1	2	5
APPLICATIONS WITHDRAWN	4	5	1	2	33
APPLICATIONS PENDING	7	12	2		
*** FAMILY MO HEALTHNET FFM					
APPLICATIONS RECEIVED	9	3	0	4	11
APPLICATIONS APPROVED	0	1	0		2
APPLICATIONS REJECTED	2	1	0		5
APPLICATIONS WITHDRAWN	1	2	0		4
APPLICATIONS PENDING	10	4	0		
AN PERSONNELLE PROPERTY	10	-	-		''
MO HEALTHNET FOR KIDS					
NON-CHIP POVERTY CHILDREN	834	662	249	483	2,821
CHIP NO COST CHILDREN	2	3	249	703	33
CHIP PREMIUM CHILDREN	76	64	32	48	
CHIF FREMION CHILDREN	70	04	32	40	334
MO HEALTHNET FOR FAMILIES					
PARENTS/CARETAKERS	405	105	40	4.45	000
	185	125	43		
CHILDREN	316	192	63	229	1,594
TRANSITIONAL MOLIFAL TUNET					
TRANSITIONAL MO HEALTHNET					_
PARENTS/CARETAKERS	3	1	0		
CHILDREN	1	0	0	4	18
TOTAL MHK/MHF/TMH					
FAMILIES	655	478	174	420	2,556
PARENTS/CARETAKERS	188	126	43	145	899
CHILDREN	1,229	921	345	771	4,800
NEWBORNS					
CHILDREN	83	64	30	64	309
MPW					
MO HEALTHNET FOR PREG WOMEN	55	29	16		
EXTENDED WOMEN'S HEALTH	41	31	15	34	154
UWHS					
PERSONS	114	73	24	48	331
SHOW ME HEALTHY BABIES					
PERSONS	4	4	1	0	13
*** BCCT					
PERSONS	3	0	1	2	15
PRESUMPTIVE ELIGIBILITY PERSONS	1	0	0	0	1
*** PE FOR KIDS	0	0	0	0	1
*** MHCC					
APPLICATIONS RECEIVED	0	0	0	0	0
APPLICATIONS APPROVED	0	0	0	0	0
APPLICATIONS REJECTED	0	0	0	0	0
APPLICATIONS PENDING	0	0	0	0	0
PERSONS	1	0	0		18
			·		
*** REFUGEE					
APPLICATIONS RECEIVED	0	0	0	0	0
APPLICATIONS APPROVED	0	0			

	NE	NE	NE	NE LEWIO	NE
*** REFUGEE (CONTINUED)	GASCONADE	HOWARD	KNOX	LEWIS	LINCOLN
APPLICATIONS REJECTED	0	0	0	0	0
APPLICATIONS REJECTED APPLICATIONS PENDING	0	0	0	0	0
CASES	0	0	0	0	0
PERSONS	0	0	0	0	0
TOTAL PAYMENTS	\$0	\$0	\$0	\$0	\$0
TOTALITATIMENTO	ΨΟ	ψΟ	ψΟ	ΨΟ	ΨΟ
*** SSI ONLY					
PERSONS	0	0	0	0	5
	-	-		-	-
*** SSI-SP					
PERSONS	0	0	0	0	5
TOTAL PAYMENTS	\$0	\$0	\$0	\$0	\$167
*** SP ONLY					
PERSONS	0	0	0	0	1
TOTAL PAYMENTS	\$0	\$0	\$0	\$0	\$58
*** MHABD					
APPLICATIONS RECEIVED	17	23	4	21	84
APPLICATIONS APPROVED	9	11	2	12	39
APPLICATIONS REJECTED	12	10	6	14	36
APPLICATIONS PENDING	21	20	4	15	81
BLIND PENSION					
PERSONS	7	4	1	3	16
PAYMENTS	\$5,250	\$3,000	\$750	\$2,250	\$12,000
SUPPLEMENTAL AID TO THE BLIND	3	0	0	0	4
PERSONS	1,440	0	0	0	2,875
PAYMENTS					
SPENDDOWN					
PERSONS	54	37	19	30	156
NON-SPENDDOWN	250				
PERSONS	350	279	95	238	1,028
TIOUET TO WORK					
TICKET-TO-WORK				4	4
NON-PREMIUM PERSONS PREMIUM PERSONS	2	0	0	1	4
PREMIUM PERSONS	4	2	0	3	17
NURSING CARE					
TOTAL PERSONS	13	24	44	1	175
RCF-II	13	22	44	1	94
RCF-I	12	2	0	0	81
SNF-ICF	0	0	0	0	0
TOTAL PAYMENTS	\$2,814	\$7,531	\$14,896	\$342	\$47,142
RCF-II	\$342	\$7,331	\$14,896	\$342	\$31,083
RCF-I	\$2,472	\$412	\$0	\$0	
SNF-ICF	\$0	\$0	\$0	\$0	\$0
-	ΨΟ	ΨΟ	ΨΟ	ΨΟ	ΨΟ
QMB					
PERSONS	33	27	13	19	127
	33				
SLMB					
PERSONS	76	43	27	36	223
VENDOR					
PERSONS	140	61	22	103	266

	NE	NE	NE	NE	NE
	MACON	MARION	MONITEAU	MONROE	MONTGOMERY
*** FAMILY MO HEALTHNET NON-FFM					
APPLICATIONS RECEIVED	12	38	16	11	12
APPLICATIONS APPROVED	10	22	9	8	10
APPLICATIONS REJECTED	2	2	2	0	2
APPLICATIONS WITHDRAWN	8	14	7	4	4
APPLICATIONS PENDING	10	33	19	10	14
*** FAMILY MO HEALTHNET FFM					
APPLICATIONS RECEIVED	4	4	0	4	2
APPLICATIONS APPROVED	0	1	1	0	0
APPLICATIONS REJECTED	1	1	0	3	1
APPLICATIONS WITHDRAWN	2	1	2	2	1
APPLICATIONS PENDING	4	9	2	2	2
MO HEALTHNET FOR KIDS					
NON-CHIP POVERTY CHILDREN	982	1,938	930	525	702
CHIP NO COST CHILDREN	3	20	7	0	
CHIP PREMIUM CHILDREN	122	159	58	62	
MO HEALTHNET FOR FAMILIES					
PARENTS/CARETAKERS	186	465	175	108	180
CHILDREN	314	839	322	216	
TRANSITIONAL MO HEALTHNET					
PARENTS/CARETAKERS	2	0	0	1	2
CHILDREN	3	<u>8</u> 17	0	1 3	
CHILDREN	3	17	0	3	
TOTAL MHK/MHF/TMH					
FAMILIES	747	1,600	662	432	599
PARENTS/CARETAKERS	188	473	175	109	182
CHILDREN	1,424	2,973	1,317	806	1,138
NEWBORNS					
CHILDREN	104	213	67	50	70
MPW	07	100	F.4	0.4	5.4
MO HEALTHNET FOR PREG WOMEN EXTENDED WOMEN'S HEALTH	67 59	138 145	51 47	31 35	54 40
EXTENSES WOMEN OTHERETT	39	143	47	33	40
UWHS					
PERSONS	98	272	86	63	79
SHOW ME HEALTHY BABIES					
PERSONS	4	5	3	0	2
5007					
*** BCCT	0	4.5		,	
PERSONS PRESUMPTIVE ELIGIBILITY PERSONS	0	15 1	5	4	0
*** PE FOR KIDS	0	1	4	0	1
*** MHCC					
APPLICATIONS RECEIVED	0	0	0	0	0
APPLICATIONS APPROVED	0	0	0	0	0
APPLICATIONS REJECTED	0	0	0	0	0
APPLICATIONS PENDING	0	0	0	0	0
PERSONS	1	2	0	2	0
*** REFUGEE					
APPLICATIONS RECEIVED	0	0	0	0	C
APPLICATIONS APPROVED	0	0	0		

	NE	NE	NE	NE	NE
	MACON	MARION	MONITEAU	MONROE	MONTGOMERY
*** REFUGEE (CONTINUED)	111110011	100 11 11 11 11	MOTUTE	WOTHIOL	MONTOOMERT
APPLICATIONS REJECTED	0	0	0	0	0
APPLICATIONS PENDING	0	0	0	0	0
CASES	0	0	0	0	0
PERSONS	0	0	0	0	0
TOTAL PAYMENTS	\$0	\$0	\$0	\$0	\$0
*** SSI ONLY					
PERSONS	0	0	0	0	0
*** SSI-SP					
PERSONS	0	1	0	1	0
TOTAL PAYMENTS	\$0	\$55	\$0	\$11	\$0
*** SP ONLY					
PERSONS	0	0	0	0	0
TOTAL PAYMENTS	\$0	\$0	\$0	\$0	
*** MHABD					
APPLICATIONS RECEIVED	35	75	18	0	10
APPLICATIONS RECEIVED APPLICATIONS APPROVED	17	38	9	9	19 17
APPLICATIONS REJECTED	15	42	12	6	8
APPLICATIONS RESIDENCE APPLICATIONS PENDING	33	76	15	14	22
AFF LICATIONS F LINDING	33	70	13	14	22
BLIND PENSION					
PERSONS	8	12	1	4	5
PAYMENTS	\$6,000	\$9,000	\$750	\$3,000	\$3,750
SUPPLEMENTAL AID TO THE BLIND	3	2	1	2	6
PERSONS	2,250	1,234	750	1,000	3,996
PAYMENTS	2,250	1,234	750	1,000	3,996
SPENDDOWN					
PERSONS	64	143	42	35	41
NON-SPENDDOWN					
PERSONS	374	1,079	269	195	352
TICKET-TO-WORK					
NON-PREMIUM PERSONS	2	2	1	0	0
PREMIUM PERSONS	8	18	0	3	1
NURSING CARE					
TOTAL PERSONS	4	143	6	42	4
RCF-II	2	117	1	10	1
RCF-I	2	24	5	32	3
SNF-ICF	0	2	0	0	0
TOTAL PAYMENTS	\$1,096	\$43,788	\$1,353	\$9,752	\$910
RCF-II	\$684	\$38,719		\$3,270	
RCF-I SNF-ICF	\$412 \$0	\$4,385 \$684	\$1,011 \$0	\$6,482 \$0	\$618 \$0
0.11 101	ΨΟ	ψΟυ-	ΨΟ	ΨΟ	ΨΟ
QMB					
PERSONS	44	86	24	36	32
SLMB					
PERSONS	68	162	54	33	77
VENDOR					
PERSONS	136	443	82	56	155

	NE	NΓ	NE	NE	NE
	OSAGE	NE PIKE	RALLS	RANDOLPH	SCHUYLER
*** FAMILY MO HEALTHNET NON-FFM	CONCE	TINE	TOTELO	TOTAL	CONCILLA
APPLICATIONS RECEIVED	8	21	7	33	7
APPLICATIONS APPROVED	7	12	11	19	5
APPLICATIONS REJECTED	0	2	1	10	1
APPLICATIONS WITHDRAWN	3	7	7	21	2
APPLICATIONS PENDING	7	16	5	30	6
*** FAMILY MO HEALTHNET FFM					
APPLICATIONS RECEIVED	3	2	5	2	0
APPLICATIONS APPROVED	0	0	0	2	0
APPLICATIONS REJECTED	4	1	1	0	0
APPLICATIONS WITHDRAWN	0	1	2	2	0
APPLICATIONS PENDING	2	4	2	1	1
MO HEALTHNET FOR KIDS					
NON-CHIP POVERTY CHILDREN	446	1,104	431	1,697	289
CHIP NO COST CHILDREN	4	3	2	13	1
CHIP PREMIUM CHILDREN	39	84	56	154	26
MO HEALTHNET FOR FAMILIES					
PARENTS/CARETAKERS	88	262	97	434	61
CHILDREN	162	449	207	752	103
OTHEBREN	102	443	201	132	103
TRANSITIONAL MO HEALTHNET					
PARENTS/CARETAKERS	1	4	1	5	0
CHILDREN	2	10		19	1
TOTAL MHK/MHF/TMH					
FAMILIES	352	885	371	1,419	216
PARENTS/CARETAKERS	89	266	98	439	61
CHILDREN	653	1,650	696	2,635	420
NEWBORNS					
CHILDREN	47	122	46	205	33
MPW					
MO HEALTHNET FOR PREG WOMEN	32	68	27	161	15
EXTENDED WOMEN'S HEALTH	34	71	28	109	19
UWHS					
PERSONS	48	140	57	235	35
OLIOW ME LIEAL TUV BARIES					
SHOW ME HEALTHY BABIES					
PERSONS	2	0	2	6	1
*** BCCT					
PERSONS	4	2	4	7	2
PRESUMPTIVE ELIGIBILITY PERSONS	0	3	4	7	3
FRESUMFTIVE ELIGIBILITY FERSONS	U	U	0	ı	0
*** PE FOR KIDS	0	0	2	1	0
TETOK KIBO	0	0		<u>'</u>	
*** MHCC					
APPLICATIONS RECEIVED	0	0	0	0	0
APPLICATIONS APPROVED	0	0	0	0	0
APPLICATIONS REJECTED	0	0	0	0	0
APPLICATIONS PENDING	0	0	0	0	0
PERSONS	0	0	1	3	0
		Ţ.		<u> </u>	
*** REFUGEE					
APPLICATIONS RECEIVED	0	0	0	0	0
APPLICATIONS APPROVED	0	0			0

**************************************		NE	NE	NIT	NE	NE
**** REFUGE (CONTINUED)		NE OSAGE	NE PIKE	NE RALLS	NE RANDOLPH	NE SCHUYLER
APPLICATIONS REJECTED 0 0 0 0 0 0 0 0 0 0 0 0 0 0 0 0 0 0 0	*** REFUGEE (CONTINUED)	CONCE	TINE	TOTELO	TOURDOLITI	CONTRICT
APPLICATIONS PENDING APPLICATIONS PENDING APPLICATIONS PENDING APPLICATIONS PENDING APPLICATIONS PENDING BLIND PENSION B	APPLICATIONS REJECTED	0	0	0	0	0
PERSONS 0 0 0 0 0 0 3 3 5 5 5 5 5 5 5 5 5 5 5 5	APPLICATIONS PENDING	0	0	0	0	0
TOTAL PAYMENTS	CASES	0	0	0	0	1
#*************************************	PERSONS	0	0	0	0	2
PERSONS 0 0 0 0 0 0 0 0 0 0 0 0 0 0 0 0 0 0 0	TOTAL PAYMENTS	\$0	\$0	\$0	\$0	\$0
PERSONS 0 0 0 0 0 0 0 0 0 0 0 0 0 0 0 0 0 0 0	*** \$\$! ONL V					
PERSONS 0 0 1 0 1 0 6 7 1 0 6 7 1 1 0 1 1 1 0 1 1 1 1 0 1 1 1 1 0 1 1 1 1 1 1 1 1 1 1 1 1 1 1 1 1 1 1 1 1	PERSONS	0	0	0	0	0
PERSONS 0 0 1 0 1 0 6 7 1 0 6 7 1 1 0 1 1 1 0 1 1 1 1 0 1 1 1 1 0 1 1 1 1 1 1 1 1 1 1 1 1 1 1 1 1 1 1 1 1						
TOTAL PAYMENTS \$0 \$0 \$51 \$0 \$6 ***SPONLY DERSONS 0 0 0 0 0 0 0 0 0 0 0 0 0 0 0 0 0 0 0		_				_
*** SPONLY PERSONS 0 0 0 0 0 0 0 0 0 0 0 0 0 0 0 0 0 0 0					_	0
PERSONS 0 0 0 0 0 0 0 0 0 0 0 0 0 0 0 0 0 0 0	TOTAL PATIMENTS	20	20	\$51	Φ0	\$0
TOTAL PAYMENTS \$0 \$0 \$0 \$0 \$0 \$0 \$0 \$0 \$0 \$0 \$0 \$0 \$0	*** SP ONLY					
**************************************	PERSONS	0	0	0	0	0
APPLICATIONS RECEIVED 18 26 14 60 11 APPLICATIONS APPROVED 7 11 10 35 4 APPLICATIONS REJECTED 3 27 3 31 31 35 APPLICATIONS REJECTED 3 27 3 31 31 35 APPLICATIONS REJECTED 3 27 28 16 58 11 BLIND PENSION	TOTAL PAYMENTS	\$0	\$0	\$0	\$0	\$0
APPLICATIONS RECEIVED 18 26 14 60 11 APPLICATIONS APPROVED 7 11 10 35 4 APPLICATIONS REJECTED 3 27 3 31 31 35 APPLICATIONS REJECTED 3 27 3 31 31 35 APPLICATIONS REJECTED 3 27 28 16 58 11 BLIND PENSION	*** MHABD					
APPLICATIONS APPROVED 7 11 10 38 4 APPLICATIONS REJECTED 3 27 3 3 31 31 3 4 3 31 3 31 3 31 3 31 3 31		12	26	1/	eu.	11
APPLICATIONS REJECTED 3 27 28 16 58 11 23 APPLICATIONS PENDING 27 28 16 58 11 58 11 58 11 58 11 58 11 58 11 58 11 58 11 58 11 58 11 58 11 58 11 58 11 58 11 58 11 58 11 58 11 58 11 58 11 58 11 58 11 58 11 58 11 58 11 58 11 58 11 58 11 58 11 58 11 58 11 58 11 58 11 58 11 58 11 58 11 58 11 58 11 58 11 58 11 58 11 58 11 58 11 58 11 58 11 58 11 58 11 58 11 58 11 58 11 58 11 58 11 58 11 58 11 58 11 58 11 58 11 58 11 58 11 58 11 58 11 58 11 58 11 58 11 58 11 58 11 58 11 58 11 58 11 58 11 58 11 58 11 58 11 58 11 58 11 58 11 58 11 58 11 58 11 58 11 58 11 58 11 58 11 58 11 58 11 58 11 58 11 58 11 58 11 58 11 58 11 58 11 58 11 58 11 58 11 58 11 58 11 58 11 58 11 58 11 58 11 58 11 58 11 58 11 58 11 58 11 58 11 58 11 58 11 58 11 58 11 58 11 58 11 58 11 58 11 58 11 58 11 58 11 58 11 58 11 58 11 58 11 58 11 58 11 58 11 58 11 58 11 58 11 58 11 58 11 58 11 58 11 58 11 58 11 58 11 58 11 58 11 58 11 58 11 58 11 58 11 58 11 58 11 58 11 58 11 58 11 58 11 58 11 58 11 58 11 58 11 58 11 58 11 58 11 58 11 58 11 58 11 58 11 58 11 58 11 58 11 58 11 58 11 58 11 58 11 58 11 58 11 58 11 58 11 58 11 58 11 58 11 58 11 58 11 58 11 58 11 58 11 58 11 58 11 58 11 58 11 58 11 58 11 58 11 58 11 58 11 58 11 58 11 58 11 58 11 58 11 58 11 58 11 58 11 58 11 58 11 58 11 58 11 58 11 58 11 58 11 58 11 58 11 58 11 58 11 58 11 58 11 58 11 58 11 58 11 58 11 58 11 58 11 58 11 58 11 58 11 58 11 58 11 58 11 58 11 58 11 58 11 58 11 58 11 58 11 58 11 58 11 58 11 58 11 58 11 58 11 58 11 58 11 58 11 58 11 58 11 58 11 58 11 58 11 58 11 58 11 58 11 58 11 58 11 58 11 58 11 58 11 58 11 58 11 58 11 58 11 58 11 58 11 58 11 58 11 58 11 58 11 58 11 58 11 58 11 58 11 58 11 58 11 58 11 58 11 58 11 58 11 58 11 58 11 58 11 58 11 58 11 58 11 58 11 58 11 58 11 58 11 58 11 58 11 58 11 58 11 58 11 58 11 58 11 58 11 58 11 58 11 58 11 58 11 58 11 58 11 58 11 58 11 58 11 58 11 58 11 58 11 58 11 58 11 58 11 58 11 58 11 58 11 58 11 58 11 58 11 58 11 58 11 58 11 58 11 58 11 58 11 58 11 58 11 58 11 58 11 58 11 58 11 58 11 58 11 58 11 58 11 58 11 58 11 58 11 58 11 58 11 58 11 58 11 58 11						4
APPLICATIONS PENDING 27 28 16 58 11 BLIND PENSION						3
BUIND PENSION PERSONS 9 7 4 12 0	APPLICATIONS PENDING					11
PERSONS 9 7 4 12 (PAYMENTS \$6,750 \$5,250 \$3,000 \$9,000 \$5 SUPPLEMENTAL AID TO THE BLIND 4 4 1 3 5 PERSONS 2,274 3,000 750 2,123 547 PAYMENTS 5 SPENDDOWN 7 PERSONS 24 73 41 102 16 NON-SPENDDOWN 8 PERSONS 181 522 209 939 125 TICKET-TO-WORK 10 1 1 0 1 1 (0 PREMIUM PERSONS 4 4 1 1 3 1 1 1 1 1 1 1 1 1 1 1 1 1 1 1						
PAYMENTS \$6,750 \$5,250 \$3,000 \$9,000 \$6 SUPPLEMENTAL AID TO THE BLIND 4 4 4 1 1 3 1 PERSONS 2,274 3,000 750 2,123 541 PAYMENTS 5	BLIND PENSION					
SUPPLEMENTAL AID TO THE BLIND	PERSONS	9	7	4	12	0
PERSONS 2,274 3,000 750 2,123 547 PAYMENTS	PAYMENTS	\$6,750	\$5,250	\$3,000	\$9,000	\$0
PERSONS 2,274 3,000 750 2,123 547 PAYMENTS	SUDDI EMENTAL AID TO THE DUIND	4	4	1	2	1
PAYMENTS SPENDOWN PERSONS 24 73 41 102 16 NON-SPENDOWN PERSONS 181 522 209 939 129 TICKET-TO-WORK NON-PREMIUM PERSONS 1 1 0 1 0 1 0 1 0 1 0 1 0 1 0 1 0 1 0 1 0 1 0 1 0 1 0 1 0 1 0 1 0 1 0 1 0 1 0 1 0 1 0 1 0 1 0 1 0 1 0 1 0 1 0 1 0 1 0 1 0 1 0 1 0 0		2 274	•	•		F 4.7
SPENDDOWN		2,214	3,000	750	2,123	547
PERSONS 24 73 41 102 16 NON-SPENDDOWN PERSONS 181 522 209 939 125 TICKET-TO-WORK NON-PREMIUM PERSONS 1 1 1 0 1 1 (0 1 1 3 1 1 1 1 1 1 1 1 1 1 1 1 1 1 1 1	1 / TIMEITTE					
NON-SPENDDOWN PERSONS	SPENDDOWN					
PERSONS	PERSONS	24	73	41	102	16
PERSONS	NON-SPENDDOWN					
NON-PREMIUM PERSONS 1 1 1 0 1 0 1 0 1 0 1 0 1 0 0 1 1 0 0 0 1 0 0 0 0 0 0 0 0 0 0 0 0 0 0 0 0 0 0 0 0	PERSONS	181	522	209	939	129
NON-PREMIUM PERSONS 1 1 1 0 1 0 1 0 1 0 1 0 1 0 0 1 1 0 0 0 1 0 0 0 0 0 0 0 0 0 0 0 0 0 0 0 0 0 0 0 0						
PREMIUM PERSONS						
NURSING CARE TOTAL PERSONS 3 21 15 68 (CF-II 15 56 CCF-II 15 56 CCF-II 15 56 CCF-II 15 CCF-II		·				0
TOTAL PERSONS 3 21 15 68 (RCF-II 3 21 15 56 (RCF-II 4 15 15 56 (RCF-II 5 15 56 (RCF-II 5 15 15 15 56 (RCF-II 5 15 15 15 15 15 15 15 15 15 15 15 15 1	PREMIUM PERSONS	4	4	1	3	1
RCF-II 3 21 15 56 (RCF-II 0 0 0 0 0 11 0 0 0 11 0 0 0 0 0 0 0 0	NURSING CARE					
RCF-I 0 0 0 11 0 SNF-ICF 0 0 0 1 0 TOTAL PAYMENTS \$1,026 \$7,126 \$4,880 \$21,418 \$0 RCF-II \$1,026 \$7,126 \$4,880 \$18,860 \$0 RCF-I \$0 \$0 \$0 \$2,216 \$0 SNF-ICF \$0 \$0 \$0 \$342 \$0 QMB \$0 \$0 \$342 \$0 QMB \$0 \$0 \$0 \$0 \$0 \$0 \$0 \$0 \$0 \$0 \$0 \$0 \$0 \$0 \$0 \$0 \$0 \$0 \$0 \$0 \$0 \$0 \$0 \$0 \$0 \$0 \$0 \$0 \$0 \$0 \$0 \$0 \$0 \$0 \$0 \$0 \$0 \$0 \$0 \$0 \$0 \$0 \$0 \$0 \$0 \$0 \$0 \$0 \$0 \$0<	TOTAL PERSONS	3	21	15	68	0
SNF-ICF 0 0 0 1 0 TOTAL PAYMENTS \$1,026 \$7,126 \$4,880 \$21,418 \$0 RCF-II \$1,026 \$7,126 \$4,880 \$18,860 \$0 RCF-I \$0 \$0 \$0 \$2,216 \$0 SNF-ICF \$0 \$0 \$0 \$342 \$0 QMB \$0 \$0 \$342 \$0 QMB \$1 \$1 \$1 \$1 \$1 \$1 \$1 \$1 \$1 \$1 \$1 \$1 \$1 \$1 \$1 \$1 \$1 \$1 \$1 \$1 \$1 \$1 \$1 \$1 \$1 \$1 \$1 \$1 \$1 \$1 \$1 \$1 \$1 \$1 \$1 \$1 \$1 \$1 \$1 \$1 \$1 \$1 \$1 \$1 \$1 \$1 \$1 \$1 \$1 \$1 \$1 \$1 \$1 \$1 \$1 \$1 \$	RCF-II	3	21	15	56	0
TOTAL PAYMENTS \$1,026 \$7,126 \$4,880 \$21,418 \$0 RCF-II \$1,026 \$7,126 \$4,880 \$18,860 \$0 RCF-I \$0 \$0 \$0 \$2,216 \$0 SNF-ICF \$0 \$0 \$0 \$342 \$0 QMB PERSONS 18 41 16 95 15 SLMB PERSONS 46 91 33 142 16 VENDOR VENDOR 16 91 33 142 16	RCF-I	0	0	0	11	0
RCF-II \$1,026 \$7,126 \$4,880 \$18,860 \$0 RCF-I \$0 \$0 \$0 \$2,216 \$0 SNF-ICF \$0 \$0 \$0 \$342 \$0 QMB PERSONS 18 41 16 95 19 SLMB PERSONS 46 91 33 142 16 VENDOR VENDOR 16 16 16 16 16 16 16 16 16 16 16 16 16 16 16 16 16 16 16 16 16 16 16 16 16 16 16 16 16 16 16 16 16 16 16 16 16 16 16 16 16 16 16 16 16 16 16 16 16 16 16 16 16 16 16 16 16 16 16 16	SNF-ICF	0	0	0	1	0
RCF-I \$0 \$0 \$2,216 \$0 SNF-ICF \$0 \$0 \$342 \$0 QMB PERSONS 18 41 16 95 19 SLMB PERSONS 46 91 33 142 16 VENDOR VENDOR 46 91 33 142 16						
\$\text{SNF-ICF} \text{\$0}						
QMB PERSONS 18 41 16 95 19 SLMB PERSONS 46 91 33 142 16 VENDOR						
PERSONS 18 41 16 95 19 SLMB PERSONS 46 91 33 142 16 VENDOR VENDOR 18 41 16 95 19 19 10 10 10 10 10 10 10 10 10 10 10 10 10 10 10 10 10 10 10 10 10 10 10 10 10 10 10 10 10 10 10 10 10 10 10 10 10 10 10 10 10 10 10 10 10 10 10 10 10 10 10 10 10 10 10 10 10 10 10 10 10 10 10 10 10 10 10 10 10 10 10 10 10 10 10 10 10 10 </td <td>SNF-ICF</td> <td>\$0</td> <td>\$0</td> <td>\$0</td> <td>\$342</td> <td>\$0</td>	SNF-ICF	\$0	\$0	\$0	\$342	\$0
PERSONS 18 41 16 95 19 SLMB PERSONS 46 91 33 142 16 VENDOR VENDOR 18 41 16 95 19 19 10 10 10 10 10 10 10 10 10 10 10 10 10 10 10 10 10 10 10 10 10 10 10 10 10 10 10 10 10 10 10 10 10 10 10 10 10 10 10 10 10 10 10 10 10 10 10 10 10 10 10 10 10 10 10 10 10 10 10 10 10 10 10 10 10 10 10 10 10 10 10 10 10 10 10 10 10 10 </td <td>QMB</td> <td></td> <td></td> <td></td> <td></td> <td></td>	QMB					
PERSONS 46 91 33 142 16 VENDOR	PERSONS	18	41	16	95	19
PERSONS 46 91 33 142 16 VENDOR						
VENDOR USE OF THE PROPERTY OF						
	PERSUNS	46	91	33	142	16
	VENDOR					
	PERSONS	62	102	62	302	30

	NE	NE	NE	SE	SE
	SCOTLAND	SHELBY	WARREN	BOLLINGER	BUTLER
*** FAMILY MO HEALTHNET NON-FFM	00012/11/2	GHEEDT	VV/ UCICEIV	BOLLINGLIK	DOTLET
APPLICATIONS RECEIVED	7	9	31	18	68
APPLICATIONS APPROVED	2	4	13	8	38
APPLICATIONS REJECTED	0	1	3	2	7
APPLICATIONS WITHDRAWN	4	2	20	9	26
APPLICATIONS PENDING	4	4	31	17	64
*** FAMILY MO HEALTHNET FFM					
APPLICATIONS RECEIVED	1	0	10	2	12
APPLICATIONS APPROVED	0	0	1	0	6
APPLICATIONS REJECTED	0	0	4	2	6
APPLICATIONS WITHDRAWN	0	3	5	0	4
APPLICATIONS PENDING	3	3	10	3	8
MO HEALTHNET FOR KIDS					
NON-CHIP POVERTY CHILDREN	303	461	1,870	891	3,441
CHIP NO COST CHILDREN	0	0	13	3	17
CHIP PREMIUM CHILDREN	50	62	135	100	280
MO HEALTHNET FOR FAMILIES PARENTS/CARETAKERS	25	22	500	000	4.405
CHILDREN	65 116	87 142	520	226	1,135
CHILDREN	110	142	1,068	398	1,898
TRANSITIONAL MO HEALTHNET					
PARENTS/CARETAKERS	3	2	4	4	6
CHILDREN	1	2	13	11	19
TOTAL MHK/MHF/TMH					
FAMILIES	241	350	1,584	736	3,176
PARENTS/CARETAKERS	68	89	524	230	1,141
CHILDREN	470	667	3,099	1,403	5,655
NEWBORNS					
CHILDREN	22	47	182	101	471
MPW					
MO HEALTHNET FOR PREG WOMEN	12	33	123	66	265
EXTENDED WOMEN'S HEALTH	14	17	96	59	249
104/10					
UWHS			202	20	444
PERSONS	32	53	220	99	411
SHOW ME HEALTHY BABIES					
PERSONS	0	1	15	1	10
*** BCCT					
PERSONS	1	0	8	3	33
PRESUMPTIVE ELIGIBILITY PERSONS	0	0	1	0	1
*** PE FOR KIDS	0	0	0	0	0
*** MHCC					
APPLICATIONS RECEIVED	0	0	0	0	2
APPLICATIONS APPROVED	0	0	0	0	2
APPLICATIONS REJECTED	0	0	0	0	0
APPLICATIONS PENDING	0	0	0	0	1
PERSONS	0	2	2	1	80
*** REFUGEE					
APPLICATIONS RECEIVED	0	0	0	0	0
APPLICATIONS APPROVED	0	0	0	0	0

	NE	NE	NE	0.5	0.5
	NE SCOTLAND	NE SHELBY	NE WARREN	SE BOLLINGER	SE BUTLER
*** REFUGEE (CONTINUED)	SCOTLAND	SHEEDI	WARREN	BOLLINGLIX	BOTELIX
APPLICATIONS REJECTED	0	0	0	0	0
APPLICATIONS PENDING	0	0		0	0
CASES	0	0		0	0
PERSONS	0	0	0	0	0
TOTAL PAYMENTS	\$0	\$0	\$0	\$0	\$0
*** SSI ONLY					
PERSONS	0	0	0	0	0
			J		•
*** SSI-SP					
PERSONS	0	0	0	0	2
TOTAL PAYMENTS	\$0	\$0	\$0	\$0	\$44
*** SP ONLY					
PERSONS	0	0	0	0	0
TOTAL PAYMENTS	\$0	\$0	\$0	\$0	\$0
*** MUADD					
*** MHABD		4.4	40	25	400
APPLICATIONS RECEIVED	6	14	48	25	132
APPLICATIONS APPROVED APPLICATIONS REJECTED	3	7	28	8	73
APPLICATIONS REJECTED APPLICATIONS PENDING	5		31	20	65
APPLICATIONS PENDING	8	14	48	34	115
BLIND PENSION					
PERSONS	3	2	17	3	25
PAYMENTS	\$2,250	\$1,500	\$12,750	\$2,250	\$18,750
CURRI EMENTAL AIR TO THE RUND	4			0	44
SUPPLEMENTAL AID TO THE BLIND	1	1	3	2	11
PERSONS	750	336	2,139	1,448	5,169
PAYMENTS					
SPENDDOWN					
PERSONS	18	20	100	87	319
NON-SPENDDOWN					
PERSONS	77	163	676	471	2,386
FERSONS	11	103	070	471	2,360
TICKET-TO-WORK					
NON-PREMIUM PERSONS	0	1	2	0	4
PREMIUM PERSONS	0	4	9	4	15
NURSING CARE					
TOTAL PERSONS	2	8	12	117	172
RCF-II	0	8		45	122
RCF-I	2	0		72	50
SNF-ICF	0	0		0	0
TOTAL PAYMENTS	\$412	\$2,736		\$29,670	\$50,491
RCF-II	\$0	\$2,736		\$15,288	\$40,374
RCF-I	\$412	\$0		\$14,382	\$10,117
SNF-ICF	\$0	\$0		\$0	\$0
QMB					
PERSONS	10	16	79	31	175
SLMB					
PERSONS	24	29	113	64	338
VENDOR					
PERSONS	23	59	85	89	501

	0.5	0.5	0.5	25	25
	SE CAPE GIRARDEAU	SE CARTER	SE CRAWFORD	SE DENT	SE DUNKLIN
*** FAMILY MO HEALTHNET NON-FFM	CAPE GINANDEAU	CARTER	CRAWFORD	DENT	DONKLIN
APPLICATIONS RECEIVED	69	4	28	16	56
APPLICATIONS APPROVED	36	4	14		
APPLICATIONS REJECTED	11	0			
APPLICATIONS WITHDRAWN	40	6	16		
APPLICATIONS PENDING	76	5			40
	-				
*** FAMILY MO HEALTHNET FFM					
APPLICATIONS RECEIVED	19	0	7	4	5
APPLICATIONS APPROVED	2	0	1	1	0
APPLICATIONS REJECTED	13	0	4	1	1
APPLICATIONS WITHDRAWN	7	1	1	1	3
APPLICATIONS PENDING	16	0	6	4	5
MO HEALTHNET FOR KIDS					
NON-CHIP POVERTY CHILDREN	3,884	571	1,667	1,147	2,724
CHIP NO COST CHILDREN	16	1	15	2	6
CHIP PREMIUM CHILDREN	288	39	156	114	180
MO HEALTHNET FOR FAMILIES					
PARENTS/CARETAKERS	1,043	124	558		958
CHILDREN	2,104	242	951	519	2,124
TRANSITIONAL MO HEALTHNET					
PARENTS/CARETAKERS	13	1	2		7
CHILDREN	40	4	6	14	16
TOTAL MHK/MHF/TMH					
FAMILIES	3,384	444	1,518	928	2,633
PARENTS/CARETAKERS	1,056	125	560		
CHILDREN	6,332	857	2,795	1,796	5,050
NEWBORNS					
CHILDREN	464	65	200	121	375
CHILDREN	404	00	200	121	3/3
MPW					
MO HEALTHNET FOR PREG WOMEN	282	51	102	83	195
EXTENDED WOMEN'S HEALTH	272	27	119		162
EXTENSES WOMENOTIEMENT	212	21	119	91	102
uwhs					
PERSONS	545	74	193	126	364
	0.10	, .	100	120	001
SHOW ME HEALTHY BABIES					
PERSONS	34	1	3	6	17
*** BCCT					
PERSONS	23	4	4	5	9
PRESUMPTIVE ELIGIBILITY PERSONS	0	0	0	0	0
*** PE FOR KIDS	0	0	0	0	0
*** MHCC					
APPLICATIONS RECEIVED	0	0	0	0	0
APPLICATIONS APPROVED	0	0	0	0	0
APPLICATIONS REJECTED	0	0	0	0	0
APPLICATIONS PENDING	0	0	0	0	0
PERSONS	31	0	1	0	5
*** REFUGEE					
APPLICATIONS RECEIVED	0	0	0	0	
APPLICATIONS APPROVED	0	0	0	0	0

	SE	SE	SE	SE	SE
	CAPE GIRARDEAU	CARTER	CRAWFORD	DENT	DUNKLIN
*** REFUGEE (CONTINUED)					
APPLICATIONS REJECTED	0	0	0	0	0
APPLICATIONS PENDING	0	0	0	0	0
CASES	0	0	0	0	0
PERSONS	0	0	0	0	0
TOTAL PAYMENTS	\$0	\$0	\$0	\$0	\$0
*** CCL ONLY					
*** SSI ONLY	0	0	0		0
PERSONS	0	0	2	1	0
*** SSI-SP					
PERSONS	0	0	0	0	1
TOTAL PAYMENTS	\$0	\$0	\$0	\$0	\$58
	Ψ	Ψ	Ψ	Ψΰ	Ψ00
*** SP ONLY					
PERSONS	0	0	0	0	0
TOTAL PAYMENTS	\$0	\$0	\$0	\$0	\$0
*** MHABD	 				
APPLICATIONS RECEIVED	124	24	69	35	117
APPLICATIONS APPROVED					
APPLICATIONS REJECTED	59	13 12	28	17	44
APPLICATIONS REJECTED APPLICATIONS PENDING	81		33	33	60 130
APPLICATIONS PENDING	132	19	68	43	130
BLIND PENSION					
PERSONS	25	2	15	10	20
PAYMENTS	\$18,446	\$1,500	\$11,250	\$7,500	\$15,000
SUPPLEMENTAL AID TO THE BLIND	12	0	6	5	14
PERSONS	7,607	0	3,775	2,270	8,505
PAYMENTS					
SPENDDOWN					
PERSONS	272	52	114	96	237
	2.72	02			201
NON-SPENDDOWN					
PERSONS	1,815	374	949	756	2,186
NON-PREMIUM PERSONS		0	0		0
PREMIUM PERSONS	5	0 2	<u>0</u> 4		0
F KLIMIOW F LKSONS	14	2	4		4
NURSING CARE					
TOTAL PERSONS	170	16	100	13	93
RCF-II	154	16	29	13	93
RCF-I	16	0	71	0	0
SNF-ICF	0	0	0	0	0
TOTAL PAYMENTS	\$54,402	\$5,472	\$24,544	\$4,446	\$30,825
RCF-II	\$51,161	\$5,472	\$9,918	\$4,446	\$30,825
RCF-I	\$3,241	\$0	\$14,626	\$0	\$0
SNF-ICF	\$0	\$0	\$0	\$0	\$0
OMB					
QMB					
PERSONS	153	25	90	57	160
SLMB					
PERSONS	279	50	184	95	252
VENDOR					
PERSONS	538	63	191	162	627

	SE	SE	SE	SE	SE
	HOWELL	IRON	MADISON	MARIES	MISSISSIPPI
*** FAMILY MO HEALTHNET NON-FFM	-				
APPLICATIONS RECEIVED	52	18	12	8	18
APPLICATIONS APPROVED	35	11	15	5	15
APPLICATIONS REJECTED	5	3	1	1	1
APPLICATIONS WITHDRAWN	36	7	8	5	8
APPLICATIONS PENDING	56	13	9	5	16
*** FAMILY MO HEALTHNET FFM	0	4	4	4	
APPLICATIONS RECEIVED	3	4	4	1	2
APPLICATIONS APPROVED APPLICATIONS REJECTED	0	0			
APPLICATIONS REJECTED APPLICATIONS WITHDRAWN	2	2		0	
APPLICATIONS WITHDRAWN APPLICATIONS PENDING		4	1 3		1
APPLICATIONS PENDING	δ	4	3	<u>'</u>	<u>'</u>
MO HEALTHNET FOR KIDS					
NON-CHIP POVERTY CHILDREN	3,510	769	932	380	1,113
CHIP NO COST CHILDREN	19	7	7	3	6
CHIP PREMIUM CHILDREN	347	60	75	25	77
MO HEALTHNET FOR FAMILIES					
PARENTS/CARETAKERS	879	227	256	105	330
CHILDREN	1,555	368	435	178	
CHILDICEN	1,333	300	433	170	034
TRANSITIONAL MO HEALTHNET					
PARENTS/CARETAKERS	11	1	1	1	2
CHILDREN	15	2	2	2	1
TOTAL MHK/MHF/TMH					
FAMILIES	2 707	000	767	317	000
PARENTS/CARETAKERS	2,797 890	663 228	257	106	998 332
CHILDREN	5,446	1,206	1,451	588	
	-, -	, ==	, -		,,,,
NEWBORNS					
CHILDREN	406	91	108	42	122
MPW					
MO HEALTHNET FOR PREG WOMEN	252	56	52	21	95
EXTENDED WOMEN'S HEALTH	263	38	72	20	85 75
	200			20	70
UWHS					
PERSONS	327	97	96	40	156
SHOW ME HEALTHY BABIES					
PERSONS	7	3	0	4	5
	·		<u> </u>		
*** BCCT					
PERSONS	30	2	7	0	13
PRESUMPTIVE ELIGIBILITY PERSONS	0	0	1	0	0
*** PE FOR KIDS	0	0	0	0	0
*** MHCC	_		_	-	
APPLICATIONS RECEIVED	0	0	0		
APPLICATIONS APPROVED	0	0	0		
APPLICATIONS REJECTED	0	0	0	_	
APPLICATIONS PENDING PERSONS	0	0	3		0
1 21.0010	4	0	3	<u>'</u>	4
*** REFUGEE					
APPLICATIONS RECEIVED	0	0	0	0	C
APPLICATIONS APPROVED	0	0	0	0	C

	25	OF.	OF.	CF.	C.F.
	SE HOWELL	SE IRON	SE MADISON	SE MARIES	SE MISSISSIPPI
*** REFUGEE (CONTINUED)	HOWELL	IIIOII	WINDIOON	WirthCo	Wildersein 11
APPLICATIONS REJECTED	0	0	0	0	0
APPLICATIONS PENDING	0	0	0	0	0
CASES	0	0	0	0	0
PERSONS	0	0	0	0	0
TOTAL PAYMENTS	\$0	\$0	\$0	\$0	\$0
*** SSI ONLY			_	_	
PERSONS	0	0	0	0	0
*** SSI-SP					
PERSONS	0	1	0	0	0
TOTAL PAYMENTS	\$0	\$9	\$0	\$0	\$0
*** SP ONLY					
PERSONS	0	0	0	1	0
TOTAL PAYMENTS	\$0	\$0		\$53	\$0
*** MHABD					
APPLICATIONS RECEIVED	112	31	25	12	34
APPLICATIONS APPROVED	68	17	16	4	22
APPLICATIONS REJECTED	70	21	20	7	26
APPLICATIONS PENDING	116	29	22	16	37
BLIND PENSION					
PERSONS	20	7	11	3	5
PAYMENTS	\$15,000	\$5,250	\$8,250	\$2,250	\$3,750
		-			
SUPPLEMENTAL AID TO THE BLIND	6	3	5	4	8
PERSONS	3,917	1,491	3,059	2,549	5,480
PAYMENTS					
SPENDDOWN					
PERSONS	208	71	89	22	101
NON-SPENDDOWN					
PERSONS	2,008	574	503	197	774
TICKET-TO-WORK					
NON-PREMIUM PERSONS	4	0	1	0	2
PREMIUM PERSONS	8	3		1	4
NURSING CARE					
TOTAL PERSONS	72	102	60	3	
RCF-II	70	19		1	1
RCF-I	2	69	34	2	0
SNF-ICF	0	14	0	0	0
TOTAL PAYMENTS	\$23,197	\$26,302	\$15,654	\$754	\$342
RCF-II	\$23,197	\$6,190		\$342	\$342
RCF-I SNF-ICF	\$0	\$14,148		\$412	\$0
SNF-ICF	\$0	\$5,964	\$0	\$0	\$0
QMB					
PERSONS	229	27	36	40	55
CI MD					
SLMB PERSONS	424	87	92	43	76
LINGONG	424	87	92	43	76
VENDOR					
PERSONS	450	215	232	78	207

**** FAMILY MO HEALTHRET NON-FFM APPLICATIONS RECEIVED 2 2 15 32 18 APPLICATIONS RECEIVED 4 1 13 16 6 6 APPLICATIONS REJECTED 3 2 5 3 4 A APPLICATIONS REJECTED 3 3 5 3 4 A APPLICATIONS REJECTED 3 3 5 3 4 A APPLICATIONS REJECTED 3 3 5 5 3 4 A APPLICATIONS REJECTED 3 3 5 5 3 14 9 APPLICATIONS REJECTED 3 1 4 9 APPLICATIONS PRODING 28 24 33 14 A APPLICATIONS PRODING 28 24 33 14 A APPLICATIONS REJECTED 5 5 5 1 1 3 A APPLICATIONS REJECTED 5 5 5 1 1 3 A APPLICATIONS REJECTED 5 5 5 1 1 3 A APPLICATIONS REJECTED 5 1 0 0 0 1 1 A APPLICATIONS REJECTED 5 1 0 0 0 1 1 A APPLICATIONS REJECTED 5 1 0 0 0 1 1 A APPLICATIONS REJECTED 5 1 0 0 0 1 1 A APPLICATIONS PERDING 5 4 6 4 4 6 4 4 6 4 4 6 4 4 6 4 4 6 4 4 6 6 4 4 6 6 4 4 6 6 4 4 6 6 4 4 6 6 4 4 6 6 4 4 6 6 6 4 4 6 6 6 4 6 6 6 6 6 6 6 6 6 6 6 6 6 6 6 6 6 6 6 6		OF.	0.5	OF.	CF.	05
APPLICATIONS RECEIVED		-			_	PHELPS
APPLICATIONS REJECTED	*** FAMILY MO HEALTHNET NON-FFM	TAL VV TVII/ (DT (TD	ONEGOIT	1 EMICOCT	T EIGITI	THELF
APPLICATIONS REJECTED APPLICATIONS WITHORAWN PO APPLICATIONS WITHORAWN APPLICATIONS WITHORAWN APPLICATIONS PENDING 28	APPLICATIONS RECEIVED	23	15	32	18	56
APPLICATIONS WITHDRAWN APPLICATIONS PENDING 26 24 33 14 ****FAMILY MO HEALTHNET FFM APPLICATIONS RECEIVED 5 5 5 1 3 3 APPLICATIONS RECEIVED 5 5 5 1 3 3 APPLICATIONS RECEIVED 5 5 5 1 0 0 1 APPLICATIONS RECEIVED 1 0 0 0 3 APPLICATIONS RECEIVED 3 1 0 1 1 APPLICATIONS RECEIVED 3 1 0 1 1 APPLICATIONS WITHDRAWN 2 2 2 1 1 1 APPLICATIONS WITHDRAWN 2 2 2 1 1 1 APPLICATIONS PRINNING 5 4 6 4 MO HEALTHNET FOR KIDS NON-CHIP POVERTY CHILDREN 1,380 947 1,475 945 CHIP NO GOST CHILDREN 6 4 13 4 4 CHIP PREMIUM CHILDREN 6 4 13 4 4 CHIP PREMIUM CHILDREN 85 77 70 90 WHALTHNET FOR FAMILIES PARENTIS/CARET AKERS 788 461 1,275 509 TRANSITIONAL MO HEALTHNET PARENT SICARET AKERS 0 0 0 1 1 4 CHILDREN TOTAL MINK/MHF/TMH FAMILIES 1,235 763 1,486 837 PARENTS/CARET AKERS 0 0 0 1 1 8 TOTAL MINK/MHF/TMH FAMILIES 1,236 763 1,486 837 PARENTS/CARET AKERS 0 1 1 8 TOTAL MINK/MHF/TMH FAMILIES 1,236 763 1,486 837 PARENTS/CARET AKERS 0 1 1 96 193 110 MPW MO HEALTHNET FOR PREG WOMEN 10 6 193 110 MPW MO HEALTHNET FOR PREG WOMEN 10 6 6 108 59 EXTENDED WOMENS HEALTH SHOW ME HEALTHY BABIES PERSONS 1 83 100 224 113 SHOW ME HEALTHY BABIES PERSONS 0 0 0 0 0 0 APPLICATIONS PENDING 13 1 2 2 2	APPLICATIONS APPROVED	14	13	16	6	24
APPLICATIONS PENDING 28	APPLICATIONS REJECTED	3	5	3	4	7
*** FAMILY MO HEALTHNET FFM APPLICATIONS RECEIVED 5	APPLICATIONS WITHDRAWN	9	5	14	9	29
APPLICATIONS RECEIVED APPLICATIONS APPROVED 1 0 0 0 3 APPLICATIONS REJECTED 3 1 0 0 1 APPLICATIONS REJECTED 3 1 0 0 1 APPLICATIONS REJECTED 3 1 0 0 1 APPLICATIONS WITHORAWN 2 2 2 1 1 1 APPLICATIONS WITHORAWN 2 2 2 1 1 1 MO MEALTHNET FOR KIDS NON-CHIP POVERTY CHILDREN 1,380 947 1,475 945 CHIP PO COST CHILDREN 6 4 1 13 4 CHIP PREMIUM CHILDREN 85 77 70 90 MO HEALTHNET FOR FAMILIES FARENTSICARETAKERS 379 235 570 272 CHILDREN 788 461 1,275 509 TRANSITIONAL MO HEALTHNET POR FAMILIES PARENTSICARETAKERS 0 0 0 1 1 4 CHILDREN 4 5 11 8 TOTAL MHKMHFITHH 5 1 8 TOTAL MHKMHFITHH 5 1,235 763 1,486 837 PARENTSICARETAKERS 379 235 577 276 CHILDREN 1 6 5 11 8 8 TOTAL MHKMHFITHH 5 1,266 NEWBORNS CHILDREN 1 6 96 193 110 MPW 9 1 1,566 NEWBORNS CHILDREN 1 6 10 8 59 EXTENDED WOMENS HEALTH 95 60 88 59 EXTENDED WOMENS HEALTH 95 60 0 0 0 0 0 0 0 0 0 0 0 0 0 0 0 0 0 0	APPLICATIONS PENDING	28	24	33	14	58
APPLICATIONS RECEIVED APPLICATIONS APPROVED 1 0 0 0 3 APPLICATIONS REJECTED 3 1 0 0 1 APPLICATIONS REJECTED 3 1 0 0 1 APPLICATIONS REJECTED 3 1 0 0 1 APPLICATIONS WITHORAWN 2 2 2 1 1 1 APPLICATIONS WITHORAWN 2 2 2 1 1 1 MO MEALTHNET FOR KIDS NON-CHIP POVERTY CHILDREN 1,380 947 1,475 945 CHIP PO COST CHILDREN 6 4 1 13 4 CHIP PREMIUM CHILDREN 85 77 70 90 MO HEALTHNET FOR FAMILIES FARENTSICARETAKERS 379 235 570 272 CHILDREN 788 461 1,275 509 TRANSITIONAL MO HEALTHNET POR FAMILIES PARENTSICARETAKERS 0 0 0 1 1 4 CHILDREN 4 5 11 8 TOTAL MHKMHFITHH 5 1 8 TOTAL MHKMHFITHH 5 1,235 763 1,486 837 PARENTSICARETAKERS 379 235 577 276 CHILDREN 1 6 5 11 8 8 TOTAL MHKMHFITHH 5 1,266 NEWBORNS CHILDREN 1 6 96 193 110 MPW 9 1 1,566 NEWBORNS CHILDREN 1 6 10 8 59 EXTENDED WOMENS HEALTH 95 60 88 59 EXTENDED WOMENS HEALTH 95 60 0 0 0 0 0 0 0 0 0 0 0 0 0 0 0 0 0 0						
APPLICATIONS APPROVED APPLICATIONS APPROVED 3 1 0 0 1 APPLICATIONS WITHDRAWN 2 2 1 1 1 APPLICATIONS WITHDRAWN 2 2 2 1 1 1 APPLICATIONS WITHDRAWN 5 4 6 4 APPLICATIONS WITHDRAWN 6 4 6 4 MO HEALTHNET FOR KIDS NON-CHIP POWERTY CHILIDREN 6 4 13 4 CHIP POWERTY CHILIDREN 6 4 13 4 CHIP PREMIUM CHILDREN 85 77 70 90 MO HEALTHNET FOR RMILES PARENTS/CARETAKERS 379 235 570 272 CHILIDREN 788 461 1,275 509 TRANSITIONAL MO HEALTHNET TRANSITIONAL MO HEALTHNET TRANSITIONAL MO HEALTHNET TRANSITIONAL MO HEALTHNET TOTAL MIKK/MHF/TMH FAMILIES 1,235 763 1,486 837 PARENTS/CARETAKERS 379 235 571 276 CHILIDREN 4 5 11 8 TOTAL MIKK/MHF/TMH FAMILIES 1,236 763 1,486 837 PARENTS/CARETAKERS 379 235 571 276 CHILIDREN 4 6 6 108 537 NEWBORNS CHILIDREN 162 96 193 110 MPW MPW MPW MPW MPW MPW MPW MP			_	_		_
APPLICATIONS REJECTED 3 1 0 1 1 APPLICATIONS WITHDRAWN 2 2 2 1 1 1 1 APPLICATIONS WITHDRAWN 2 2 2 1 1 1 1 APPLICATIONS WITHDRAWN 3 2 2 1 1 1 1 APPLICATIONS PENDING 5 4 6 6 4 4 6 4 4 6 4 4 6 4 4 6 4 4 6 4 4 6 4 4 6 4 4 6 4 4 6 4 4 6 4 4 6 4 4 6 4 4 6 4 4 6 4 4 6 4 4 6 4 4 6 4 4 6 4 4 6 4 4 6 4 4 6 6 4 4 6 6 4 4 6 6 4 4 6 6 4 4 6 6 4 4 6 6 4 6 6 4 6 6 6 4 6 6 6 4 6 6 6 6 4 6 6 6 6 6 6 6 6 6 6 6 6 6 6 6 6 6 6 6 6						
APPLICATIONS WITHORAWN 2 2 2 1 1 1 1 APPLICATIONS WITHORAWN 5 4 6 4 APPLICATIONS PENDING 5 4 6 6 4 APPLICATIONS PENDING MO HEALTHNET FOR KIDS NON-CHIP POYERTY CHILDREN CHIP POYERTY CHILDREN 6 4 13 4 CHIP POYERTY CHILDREN 6 4 13 4 CHIP PREMIUM CHILDREN 85 77 70 90 MO HEALTHNET FOR FAMILIES MO HEALTHNET FOR FAMILIES TOTAL MINIMIPATION TRANSITIONAL MO HEALTHNET PARENTS/CARETAKERS 0 0 1 1 4 CHILDREN A 5 11 8 TOTAL MINIMIPATION FAMILIES 1 225 763 1,486 837 FARENTS/CARETAKERS 1 225 763 1,486 837 FARENTS/CARETAKERS 1 226 763 1,494 2,844 1,1556 NEWBORNS CHILDREN 1 6 6 108 59 ENTENDED WOMEN'S HEALTH 95 60 88 58 UWWS PERSONS 1 183 109 224 113 SHOW ME HEALTHY BABIES PERSONS 0 0 0 0 0 0 0 0 0 0 0 0 0 0 0 0 0 0 0						
APPLICATIONS PENDING 5 4 6 6 4 MO HEALTHNET FOR KIDS NON-CHILD POVERTY CHILDREN 1,380 947 1,475 945 CHIP NO COST CHILDREN 6 4 13 4 CHIP PREMIUM CHILDREN 85 777 70 90 MO HEALTHNET FOR FAMILIES PARENTS-CARETAKERS 379 236 570 272 CHILDREN 788 461 1,275 509 TRANSITIONAL MO HEALTHNET PARENTS-CARETAKERS 0 0 0 1 1 4 CHILDREN 4 5 11 8 CHILDREN 4 5 11 8 TOTAL MHK/MHF/TMH 5 11 8 TOTAL MHK/MHF/TMH 5 2,263 1,494 2,844 1,556 CHILDREN 1 2,263 1,494 2,844 1,556 NEWBORNS 1 10 96 193 110 MPW 1 10 MPW 1 1					1	1 5
NON-CHIP POVERTY CHILDREN					1	11
NON-CHIP POWERTY CHILDREN	AFFLICATIONS FENDING	5	4	0	4	''
CHIP NO COST CHILDREN 6 4 133 4 CHIP PREMIUM CHILDREN 85 77 70 90 MO HEALTHNET FOR FAMILIES	MO HEALTHNET FOR KIDS					
CHIP PREMIUM CHILDREN	NON-CHIP POVERTY CHILDREN	1,380	947	1,475	945	2,506
MO HEALTHNET FOR FAMILIES PARENTS/CARETAKERS 379 235 570 272	CHIP NO COST CHILDREN	6	4	13	4	19
PARENTS/CARETAKERS 379 235 570 272	CHIP PREMIUM CHILDREN	85	77	70	90	219
PARENTS/CARETAKERS 379 235 570 272	MO HEALTHNET FOR EAMILIES					
CHILDREN 788 461 1,275 509		370	235	570	272	658
TRANSITIONAL MO HEALTHNET PARENTS/CARETAKERS 0 0 1 1 4 CHILDREN 4 5 11 8 TOTAL MHK/MHF/TMH FAMILIES 1,235 763 1,486 837 PARENTS/CARETAKERS 379 235 571 276 CHILDREN 2,263 1,494 2,844 1,556 NEWBORNS CHILDREN 162 96 193 1110 MPW MO HEALTHNET FOR PREG WOMEN 162 96 193 1110 MPW MO HEALTHNET FOR PREG WOMEN 95 60 88 58 UWHS PERSONS 183 109 224 113 SHOW ME HEALTHY BABIES PERSONS 0 2 7 5 *** BCCT PERSONS 7 5 4 3 PRESUMPTIVE ELIGIBILITY PERSONS 0 0 0 0 0 **** PE FOR KIDS 0 0 0 0 0 APPLICATIONS RECEIVED APPLICATIONS REJECTED 0 0 0 0 0 APPLICATIONS REJECTED 0 0 0 0 PERSONS 13 1 1 2 2 PERSONS 13 1 1 2 2 PERSONS PERSONS PERSONS PERSONS O 0 0 0 0 0 APPLICATIONS REJECTED O 0 0 0 0 APPLICATIONS REJECTED O 0 0 0 0 PERSONS PERSONS PERSONS PERSONS PERSONS O 0 0 0 0 0 APPLICATIONS REJECTED O 0 0 0 0 APPLICATIONS REJECTED O 0 0 0 0 PERSONS PERS						1,144
PARENTS/CARETAKERS	CHEDICEN	700	401	1,273	309	1,144
CHILDREN	TRANSITIONAL MO HEALTHNET					
TOTAL MHK/MHF/TMH FAMILIES 1,235 763 1,486 837 PARENTS/CARETAKERS 379 235 571 276 CHILDREN 2,263 1,494 2,844 1,556 NEWBORNS CHILDREN 162 96 193 110 MPW MO HEALTHINET FOR PREG WOMEN 104 66 108 59 EXTENDED WOMEN'S HEALTH 95 60 88 58 UWHS PERSONS 183 109 224 113 SHOW ME HEALTHY BABIES PERSONS 0 2 7 5 113 SHOW ME HEALTHY BABIES PERSONS 7 5 4 3 PRESUMPTIVE ELIGIBILITY PERSONS 0 0 0 0 0 0 0 0 0 0 0 0 0 0 0 0 0 0 0	PARENTS/CARETAKERS	0	0	1	4	5
FAMILIES	CHILDREN	4	5	11	8	18
FAMILIES	TOTAL MUL/MUE/TMU					
PARENTS/CARETAKERS 379 235 571 276 CHILDREN 2,263 1,494 2,844 1,556 NEWBORNS CHILDREN 162 96 193 110 MPW MO HEALTHNET FOR PREG WOMEN 104 66 108 59 EXTENDED WOMEN'S HEALTH 95 60 88 58 <td></td> <td>4 005</td> <td>700</td> <td>4.400</td> <td>027</td> <td>2,142</td>		4 005	700	4.400	027	2,142
CHILDREN 2,263						·
NEWBORNS						
CHILDREN		_,	.,	_,•	.,	3,000
MPW	NEWBORNS					
MO HEALTHNET FOR PREG WOMEN	CHILDREN	162	96	193	110	283
MO HEALTHNET FOR PREG WOMEN	MDW					
EXTENDED WOMEN'S HEALTH 95 60 88 58 UWHS PERSONS 183 109 224 113 SHOW ME HEALTHY BABIES PERSONS 0 2 7 5 **** BCCT PERSONS 7 5 4 3 PRESUMPTIVE ELIGIBILITY PERSONS 0 0 0 0 0 **** PE FOR KIDS 0 0 0 0 0 0 **** PLOAD OF THE PERSONS O 0 0 0 0 0 0 0 0 0 0 0 0 0 0 0 0 0 0		104	66	100	50	149
UWHS						
PERSONS						100
SHOW ME HEALTHY BABIES	UWHS					
PERSONS 0 2 7 5 **** BCCT **** PERSONS 7 5 4 3 PRESUMPTIVE ELIGIBILITY PERSONS 0 0 0 0 **** PE FOR KIDS 0 0 0 0 **** MHCC **** MHCC **** MHCC **** PE FOR KIDS 0 0 0 APPLICATIONS RECEIVED 0 0 0 0 0 APPLICATIONS REJECTED 0 0 0 0 0 APPLICATIONS PENDING 0 0 0 0 0 0 PERSONS 13 1 2 2 2	PERSONS	183	109	224	113	272
PERSONS 0 2 7 5 **** BCCT **** PERSONS 7 5 4 3 PRESUMPTIVE ELIGIBILITY PERSONS 0 0 0 0 **** PE FOR KIDS 0 0 0 0 **** MHCC **** MHCC **** MHCC **** PE FOR KIDS 0 0 0 APPLICATIONS RECEIVED 0 0 0 0 0 APPLICATIONS REJECTED 0 0 0 0 0 APPLICATIONS PENDING 0 0 0 0 0 0 PERSONS 13 1 2 2 2						
*** BCCT PERSONS 7 5 4 3 PRESUMPTIVE ELIGIBILITY PERSONS 0 0 0 0 **** PE FOR KIDS 0 0 0 0 0 **** MHCC APPLICATIONS RECEIVED 0 0 0 0 0 APPLICATIONS REJECTED 0 0 0 0 0 APPLICATIONS REJECTED 0 0 0 0 0 APPLICATIONS PENDING 0 0 0 0 PERSONS 13 1 2 2				_	_	
PERSONS 7 5 4 3 PRESUMPTIVE ELIGIBILITY PERSONS 0 0 0 0 **** PE FOR KIDS 0 0 0 0 **** MHCC **** MHCC **** MPCICATIONS RECEIVED 0 0 0 0 APPLICATIONS APPROVED 0 0 0 0 0 0 APPLICATIONS REJECTED 0 0 0 0 0 0 APPLICATIONS PENDING 0 0 0 0 0 0 PERSONS 13 1 2 2 2	PERSONS	0	2	/	5	32
PRESUMPTIVE ELIGIBILITY PERSONS 0 0 0 0 **** PE FOR KIDS 0 0 0 0 **** MHCC **** MHCC **** MPLICATIONS RECEIVED 0 0 0 0 APPLICATIONS APPROVED 0 0 0 0 0 0 APPLICATIONS REJECTED 0 0 0 0 0 0 APPLICATIONS PENDING 0 0 0 0 0 0 PERSONS 13 1 2 2 2	*** BCCT					
*** PE FOR KIDS 0 0 0 0 *** MHCC APPLICATIONS RECEIVED APPLICATIONS APPROVED 0 0 0 0 APPLICATIONS REJECTED 0 0 0 0 APPLICATIONS REJECTED 0 0 0 0 APPLICATIONS PENDING 0 0 0 0 PERSONS 13 1 2 2	PERSONS	7	5	4	3	8
*** MHCC APPLICATIONS RECEIVED O APPLICATIONS APPROVED O APPLICATIONS REJECTED O APPLICATIONS PENDING O APPLICATIONS PENDING O APPLICATIONS PENDING O D D D D D D D D D D D D	PRESUMPTIVE ELIGIBILITY PERSONS	0	0	0	0	0
*** MHCC APPLICATIONS RECEIVED O APPLICATIONS APPROVED O APPLICATIONS REJECTED O APPLICATIONS PENDING O APPLICATIONS PENDING O D D D D D D D D D D D D			_			
APPLICATIONS RECEIVED 0 0 0 0 APPLICATIONS APPROVED 0 0 0 0 APPLICATIONS REJECTED 0 0 0 0 APPLICATIONS PENDING 0 0 0 0 PERSONS 13 1 2 2	*** PE FOR KIDS	0	0	0	0	0
APPLICATIONS RECEIVED 0 0 0 0 APPLICATIONS APPROVED 0 0 0 0 APPLICATIONS REJECTED 0 0 0 0 APPLICATIONS PENDING 0 0 0 0 PERSONS 13 1 2 2	*** MHCC					
APPLICATIONS REJECTED 0 0 0 0 APPLICATIONS PENDING 0 0 0 0 PERSONS 13 1 2 2	APPLICATIONS RECEIVED	0	0	0	0	3
APPLICATIONS PENDING 0 0 0 0 PERSONS 13 1 2 2		0				
PERSONS 13 1 2 2	APPLICATIONS REJECTED	0	0	0	0	0
	APPLICATIONS PENDING	0	0	0	0	0
	PERSONS	13	1	2	2	6
1*** DECLICEE	*** PEELICEE					
*** REFUGEE APPLICATIONS RECEIVED O O O O			^	^		
APPLICATIONS RECEIVED 0 0 0 0 APPLICATIONS APPROVED 0 0 0 0						

	0.5	0.5	0.5	05	0.5
	SE NEW MADRID	SE OREGON	SE PEMISCOT	SE PERRY	SE PHELPS
*** REFUGEE (CONTINUED)	NEW WADKID	OKLGON	FLINISCOT	FLIXIVI	FILLES
APPLICATIONS REJECTED	0	0	0	0	0
APPLICATIONS PENDING	0	0		0	0
CASES	0	0		0	0
PERSONS	0	0	0	0	0
TOTAL PAYMENTS	\$0	\$0		\$0	\$0
			·		
*** SSI ONLY					
PERSONS	0	0	0	0	1
*** SSI-SP		_			
PERSONS	1	0	0	0	0
TOTAL PAYMENTS	\$10	\$0	\$0	\$0	\$0
*** SP ONLY					
PERSONS	0	0	0	0	0
TOTAL PAYMENTS	\$0	\$0	\$0	\$0	\$0
*** MHABD					
APPLICATIONS RECEIVED	53	29	77	47	108
APPLICATIONS APPROVED	28	19	40	16	37
APPLICATIONS REJECTED	20	11	34	28	47
APPLICATIONS PENDING	46	34	77	40	117
BLIND PENSION					
PERSONS	14	4	8	5	10
PAYMENTS	\$10,500	\$3,000	\$6,000	\$3,750	\$7,500
	+ -,	* - /	+ - /	, . ,	* /
SUPPLEMENTAL AID TO THE BLIND	7	3	8	1	9
PERSONS	4,311	1,992	4,656	378	6,223
PAYMENTS					
ODENIDO ONAL					
SPENDDOWN	400	00	470	70	407
PERSONS	162	82	173	73	167
NON-SPENDDOWN					
PERSONS	916	663	1,361	415	1,379
	010	000	1,001	110	1,010
TICKET-TO-WORK					
NON-PREMIUM PERSONS	0	0	2	7	3
PREMIUM PERSONS	2	0	3	14	12
NURSING CARE				4	
TOTAL PERSONS	0	9		17	69
RCF-II	0	9		16	66
RCF-I	0	0		1	3
SNF-ICF TOTAL PAYMENTS	0 \$0	0 \$2,975		0 \$5,420	0 \$22,248
RCF-II	\$0 \$0	\$2,975 \$2,975		\$5,420 \$5,214	\$22,248 \$21,637
RCF-II	\$0 \$0	\$2,975		\$5,214 \$206	\$21,637 \$611
SNF-ICF	\$0	\$0		\$206	\$011
	φυ	Ψ0	φ0	Ψ0	φυ
QMB					
PERSONS	58	59	73	28	136
SLMB	<u>.</u>				_
PERSONS	100	112	115	54	232
VENDOR					
PERSONS	302	96	318	158	283
<u> </u>	502	30	310	100	200

	OF.	OF.	OF.	CF.	05
	SE PULASKI	SE REYNOLDS	SE RIPLEY	SE ST FRANCOIS	SE STE GENEVIEVE
*** FAMILY MO HEALTHNET NON-FFM	1 OL/KOKI	KETHOLDO	IXII LL I	01110110010	OTE GENEVIEVE
APPLICATIONS RECEIVED	60	2	23	84	12
APPLICATIONS APPROVED	30	3	14	40	
APPLICATIONS REJECTED	13	1	6	5	3
APPLICATIONS WITHDRAWN	25	4	16	52	12
APPLICATIONS PENDING	67	0	22	83	17
*** FAMILY MO HEALTHNET FFM					
APPLICATIONS RECEIVED	12	2	1	17	C
APPLICATIONS APPROVED	2	0	1	4	
APPLICATIONS REJECTED	4	2	0	12	
APPLICATIONS WITHDRAWN	3	0	1	8	
APPLICATIONS PENDING	11	1	4	20	
MO HEALTHNET FOR KIDS					
NON-CHIP POVERTY CHILDREN	2,172	449	1,213	4,256	817
CHIP NO COST CHILDREN	15	3	3	4,230	
CHIP PREMIUM CHILDREN	205	32	91	298	
OTHER TREMION OF IEBREIT	200	52	31	230	01
MO HEALTHNET FOR FAMILIES					
PARENTS/CARETAKERS	711	123	400	1,266	
CHILDREN	1,222	235	663	2,220	428
TRANSITIONAL MO HEALTHNET					
PARENTS/CARETAKERS	11	0	4	12	2
CHILDREN	19	1	13	34	5
TOTAL MHK/MHF/TMH					
FAMILIES	1,943	386	1,075	3,711	701
PARENTS/CARETAKERS	722	123	404	1,278	
CHILDREN	3,633	720	1,983	6,828	
NEWBORNS					
CHILDREN	250	61	158	500	86
OTHEBIXEN	230	01	130	300	00
MPW					
MO HEALTHNET FOR PREG WOMEN	145	41	84	310	55
EXTENDED WOMEN'S HEALTH	160	25	72	264	46
UWHS					
PERSONS	251	59	135	547	111
SHOW ME HEALTHY BABIES					
PERSONS	10	1	6	4	2
*** BCCT					
PERSONS	8	2	12	27	5
PRESUMPTIVE ELIGIBILITY PERSONS	0	0	1	2	C
*** PE FOR KIDS	12	0	0	0	0
*** MUCC				_	
*** MHCC APPLICATIONS RECEIVED			^	^	
APPLICATIONS RECEIVED APPLICATIONS APPROVED	0	0	0	0	
APPLICATIONS APPROVED APPLICATIONS REJECTED	0	0	0	0	
APPLICATIONS REJECTED APPLICATIONS PENDING	0	0	0	0	
PERSONS	0	4	0	10	
*** REFUGEE					
APPLICATIONS RECEIVED	0	0	0	0	
APPLICATIONS APPROVED	0	0	0	0	(

	0.5	0.5	0.5	25	0.5
	SE PULASKI	SE REYNOLDS	SE RIPLEY	SE ST FRANCOIS	SE STE GENEVIEVE
*** REFUGEE (CONTINUED)	FULASKI	KETNOLD3	RIFLET	31 FRANCOIS	31E GENEVIEVE
APPLICATIONS REJECTED	0	0	0	0	0
APPLICATIONS PENDING	0	0	0	0	0
CASES	0	0	0	0	0
PERSONS	0	0	0	0	0
TOTAL PAYMENTS	\$0	\$0	\$0	\$0	\$0
*** SSI ONLY					
PERSONS	0	0	0	0	0
				•	J
*** SSI-SP					
PERSONS	0	0	0	0	0
TOTAL PAYMENTS	\$0	\$0	\$0	\$0	\$0
*** SP ONLY					
PERSONS	0	0	0	1	0
TOTAL PAYMENTS	\$0	\$0	\$0	\$61	\$0
*** MUADD					
*** MHABD	70	4-	40	404	40
APPLICATIONS RECEIVED APPLICATIONS APPROVED	78 37	15 6	43 18	164 89	42 13
APPLICATIONS APPROVED APPLICATIONS REJECTED	37			89	13
APPLICATIONS REJECTED APPLICATIONS PENDING		11	25		37
APPLICATIONS PENDING	76	15	54	158	37
BLIND PENSION					
PERSONS	15	4	12	59	0
PAYMENTS	\$11,250	\$3,000	\$9,000	\$44,250	\$0
OURDI EMENTAL AIR TO THE RUND					_
SUPPLEMENTAL AID TO THE BLIND	2	1	2	14	5
PERSONS	1,485	750	1,307	8,691	3,245
PAYMENTS					
SPENDDOWN					
PERSONS	103	51	129	348	66
NON-SPENDDOWN					
PERSONS	1,013	335	910	2,737	379
FERSONS	1,013	333	910	2,131	319
TICKET-TO-WORK					
NON-PREMIUM PERSONS	0	0	1	5	3
PREMIUM PERSONS	9	1	0	19	6
NURSING CARE					
TOTAL PERSONS	1	9	27	364	63
RCF-II	0	1	27	258	63
RCF-I	1	8	0	106	
SNF-ICF	0	0	0	0	0
TOTAL PAYMENTS	\$206	\$1,990	\$9,234	\$106,487	\$21,196
RCF-II	\$0	\$342	\$9,234	\$85,879	\$21,196
RCF-I	\$206	\$1,648	\$0	\$20,608	\$0
SNF-ICF	\$0	\$0	\$0	\$0	
QMB	65	<u> </u>		92.	
PERSONS	89	31	64	224	33
SLMB					
PERSONS	136	42	121	435	61
VENDOR					
PERSONS	172	71	191	657	111

	25	05	0.5	0.5	0.5
	SE SCOTT	SE SHANNON	SE STODDARD	SE TEXAS	SE WASHINGTON
*** FAMILY MO HEALTHNET NON-FFM	30011	SHANNON	STODDARD	TEXAS	WASHINGTON
APPLICATIONS RECEIVED	61	10	45	47	27
APPLICATIONS APPROVED	32	7	21	19	
APPLICATIONS REJECTED	7	4	5	8	5
APPLICATIONS WITHDRAWN	33	5	23	18	
APPLICATIONS PENDING	66	12	43	40	37
*** FAMILY MO HEALTHNET FFM					
APPLICATIONS RECEIVED	11	0	6	6	9
APPLICATIONS APPROVED	0	0	1	1	C
APPLICATIONS REJECTED	4	0	3	3	6
APPLICATIONS WITHDRAWN	5	0	0	4	1
APPLICATIONS PENDING	17	1	7	4	4
MO HEALTHNET FOR KIDS					
NON-CHIP POVERTY CHILDREN	3,148	724	2,110	1,677	1,871
CHIP NO COST CHILDREN	17	4	8	13	6
CHIP PREMIUM CHILDREN	196	70	217	120	103
MO HEALTHNET FOR FAMILIES					
PARENTS/CARETAKERS	940	173	595	479	604
CHILDREN	1,851	366	1,083	833	1,056
TRANSITIONAL MO HEALTHNET					
PARENTS/CARETAKERS	6	0	5	8	5
CHILDREN	22	0	8	12	7
TOTAL MHK/MHF/TMH					
FAMILIES	2.914	585	1,839	1,357	1,651
PARENTS/CARETAKERS	2,814 946	173	600	487	609
CHILDREN	5,234	1,164	3,426	2,655	
NEWBORNS					
CHILDREN	366	77	230	198	213
MPW					
MO HEALTHNET FOR PREG WOMEN	240	53	176	106	128
EXTENDED WOMEN'S HEALTH	221	58	120	119	124
UWHS					
PERSONS	448	95	280	198	214
FERSONS	440	95	200	190	214
SHOW ME HEALTHY BABIES					
PERSONS	11	2	11	4	1
*** BCCT					
PERSONS	13	9	7	13	24
PRESUMPTIVE ELIGIBILITY PERSONS	0	0	2	0	
*** PE FOR KIDS	0	0	0	4	0
*** MHCC					
APPLICATIONS RECEIVED	0	0	2	0	C
APPLICATIONS RECEIVED	0	0	1	0	
APPLICATIONS REJECTED	0	0	1	0	
APPLICATIONS PENDING	0	0	0	0	
PERSONS	8	0	7	23	
*** PETUOFE					
*** REFUGEE		=	_	-	
APPLICATIONS RECEIVED	0	0	0	0	
APPLICATIONS APPROVED	0	0	0	0	(

	SE SCOTT	SE SHANNON	SE STODDARD	SE TEXAS	SE WASHINGTON
*** REFUGEE (CONTINUED)	333.1	G	0.0227(2	1 1 7 0 10	***************************************
APPLICATIONS REJECTED	0	0	0	0	0
APPLICATIONS PENDING	0	0	0	0	0
CASES	0	0	0	0	0
PERSONS	0	0	0	0	0
TOTAL PAYMENTS	\$0	\$0	\$0	\$0	\$0
*** SSI ONLY					
PERSONS	0	0	0	0	2
PERSONS	0	0	0	0	2
*** SSI-SP					
PERSONS	0	0	0	0	0
TOTAL PAYMENTS	\$0	\$0	\$0	\$0	\$0
*** SP ONLY					
PERSONS	0	0	0	0	1
TOTAL PAYMENTS	\$0	\$0	\$0	\$0	\$28
*** MHABD					
APPLICATIONS RECEIVED	119	29	75	40	71
APPLICATIONS APPROVED	76	14	33	21	24
APPLICATIONS REJECTED	63	8	31	23	31
APPLICATIONS PENDING	99	25	68	47	81
AFF LICATIONS F LINDING	99	23	00	47	01
BLIND PENSION					
PERSONS	29	3	19	12	19
PAYMENTS	\$21,750	\$2,250	\$14,250	\$9,000	\$14,250
SUPPLEMENTAL AID TO THE BLIND	13	3	8	1	0
PERSONS	8,308	1,945	4,734	706	6,132
PAYMENTS	0,300	1,945	4,734	700	0,132
SPENDDOWN					
PERSONS	255	48	218	113	160
NON-SPENDDOWN					
PERSONS	1,938	500	1,308	905	1,410
TICKET-TO-WORK	0	0		0	0
NON-PREMIUM PERSONS PREMIUM PERSONS	2 15	3	5	3	2
	. •				
NURSING CARE					
TOTAL PERSONS	82	15	85	27	69
RCF-II	81	0	66	26	63
RCF-I	1	15	18	1	6
SNF-ICF	0	0	1 000 474	0	0
TOTAL PAYMENTS RCF-II	\$27,819 \$27,613	\$3,090 \$0	\$26,471 \$22,572	\$8,965 \$8,759	\$22,632 \$21,206
RCF-I	\$27,613	\$3,090	\$22,572 \$3,690	\$206	\$21,396 \$1,236
SNF-ICF	\$200	\$3,090	\$209	\$200	\$1,230
	Ψ0	Ψ0	Ψ - 30	4 0	* 0
QMB					
PERSONS	154	27	113	120	107
SLMB					
PERSONS	276	76	217	198	170
VENDOD					
VENDOR PERSONS	517	73	338	153	199
1 2130110	317	73	330	100	199

	SE	SE	SW	SW	SW
	WAYNE	WRIGHT	BARRY	BARTON	BATES
*** FAMILY MO HEALTHNET NON-FFM					
APPLICATIONS RECEIVED	21	28	48	19	27
APPLICATIONS APPROVED	10	17	26	9	8
APPLICATIONS REJECTED	1	2	5	4	7
APPLICATIONS WITHDRAWN	13	18	21	6	14
APPLICATIONS PENDING	16	37	53	21	33
*** FAMILY MO HEALTHNET FFM					
APPLICATIONS RECEIVED	4	7	7	3	
APPLICATIONS APPROVED	2	0	0	0	С
APPLICATIONS REJECTED	3	2	5	0	
APPLICATIONS WITHDRAWN	1	2	2	2	
APPLICATIONS PENDING	2	5	6	2	8
MO HEALTHNET FOR KIDS					
NON-CHIP POVERTY CHILDREN	1,048	1,796	2,930	906	944
CHIP NO COST CHILDREN	9	13	2,000	2	
CHIP PREMIUM CHILDREN	60	172	148	65	
		112	140		
MO HEALTHNET FOR FAMILIES					
PARENTS/CARETAKERS	286	455	624	213	
CHILDREN	503	803	1,158	351	406
TRANSITIONAL MO HEALTHNET					
PARENTS/CARETAKERS	9	4	11	1	1
CHILDREN	18	15	22	2	
CHIEDREN	10	13			<u> </u>
TOTAL MHK/MHF/TMH					
FAMILIES	866	1,397	2,158	696	749
PARENTS/CARETAKERS	295	459	635	214	229
CHILDREN	1,638	2,799	4,262	1,326	1,450
NEWBORNS					
CHILDREN	112	172	300	95	101
MPW					
MO HEALTHNET FOR PREG WOMEN	70	123	164	48	63
EXTENDED WOMEN'S HEALTH	62	124	168	45	
UWHS					
PERSONS	129	207	248	92	100
SHOW ME HEALTHY BABIES		7	0.4	0	
PERSONS	1	7	31	3	3
*** BCCT					
PERSONS	5	9	13	0	3
PRESUMPTIVE ELIGIBILITY PERSONS	0	1	2	0	
*** PE FOR KIDS	0	21	10	0	C
*** MUCC					
*** MHCC		^		^	
APPLICATIONS APPROVED	0	8	0	0	
APPLICATIONS APPROVED APPLICATIONS REJECTED	0	8	0	0	
	0	0	0	0	
APPLICATIONS PENDING PERSONS	0	0	0	0	21
I LINGUING	0	2	0	1	21
*** REFUGEE					
APPLICATIONS RECEIVED	0	0	0	0	C
APPLICATIONS APPROVED	0	0	0	0	C

	OF.	CE.	CM	C/M/	SW
	SE WAYNE	SE WRIGHT	SW BARRY	SW BARTON	BATES
*** REFUGEE (CONTINUED)	VV/(IIVL	WIGHT	D/ (((()	BARTON	DATES
APPLICATIONS REJECTED	0	0	0	0	0
APPLICATIONS PENDING	0	0	0	0	0
CASES	0	0	0	0	0
PERSONS	0	0	0	0	0
TOTAL PAYMENTS	\$0	\$0	\$0	\$0	\$0
*** SSI ONLY					
PERSONS	0	1	0	0	0
*** SSI-SP					
PERSONS	1	1	0	0	0
TOTAL PAYMENTS	\$5	\$14	\$0	\$0	\$0
*** SP ONLY					
PERSONS	0	0	0	0	0
TOTAL PAYMENTS	\$0	\$0	\$0	\$0	\$0
*** MIJADD					
*** MHABD	_	_	_		
APPLICATIONS RECEIVED	36	55	98	15	38
APPLICATIONS APPROVED	15	28	30	11	23
APPLICATIONS REJECTED	16	35	58	10	15
APPLICATIONS PENDING	48	60	99	21	50
BLIND PENSION					
PERSONS	11	5	15	2	11
PAYMENTS	\$8,250	\$3,750	\$11,250	\$1,500	\$8,250
SUPPLEMENTAL AID TO THE BLIND	6	5	9	5	1
PERSONS	4,500	3,448	6,169	3,195	750
PAYMENTS					
SPENDDOWN					
PERSONS	108	99	133	43	63
NON-SPENDDOWN					
PERSONS	833	944	1,157	367	463
PERSONS	833	944	1,157	307	403
TICKET-TO-WORK					
NON-PREMIUM PERSONS	0	1	0	0	0
PREMIUM PERSONS	3	3	2	2	0
AU DOING CARE					
NURSING CARE TOTAL PERSONS	12	11	55	11	10
RCF-II	12	11	38	1	0
RCF-I	0	0	17	10	10
SNF-ICF	0	0	0	0	0
TOTAL PAYMENTS	\$4,104	\$3,420	\$16,518	\$2,402	\$2,037
RCF-II	\$4,104	\$3,420	\$12,996	\$342	\$0
RCF-I	\$0	\$0	\$3,522	\$2,060	·
SNF-ICF	\$0 \$0	\$0	\$0,522	\$2,000	
	,	* -	•	•	**
QMB					
PERSONS	64	110	137	44	64
SLMB					
PERSONS	107	194	253	88	87
VENDOR					
PERSONS	153	183	176	120	130

	SW	SW	SW	SW	SW
	BENTON	CAMDEN	CEDAR	CHRISTIAN	DADE
*** FAMILY MO HEALTHNET NON-FFM	BEITTOIT	O/ (IVIDEIY	OEDITIO	OT II (IO TI) (IV	DNDL
APPLICATIONS RECEIVED	17	54	17	109	4
APPLICATIONS APPROVED	12	27	14	59	3
APPLICATIONS REJECTED	2	8	1	23	1
APPLICATIONS WITHDRAWN	16	22	7	54	2
APPLICATIONS PENDING	25	69	22	102	7
*** FAMILY MO HEALTHNET FFM					
APPLICATIONS RECEIVED	4	12	6	23	0
APPLICATIONS APPROVED	0	1	2	5	0
APPLICATIONS REJECTED	3	11	4	12	0
APPLICATIONS WITHDRAWN	2	5	0	15	0
APPLICATIONS PENDING	3	4	5		0
MO HEALTHNET FOR KIDS					
NON-CHIP POVERTY CHILDREN	1,153	2,521	1,108	4,983	558
CHIP NO COST CHILDREN	6	21	6	33	2
CHIP PREMIUM CHILDREN	90	254	93	672	53
MO HEALTHNET FOR FAMILIES					
PARENTS/CARETAKERS	289	601	278	1,021	102
CHILDREN	508	976	448	1,713	188
TRANSITIONAL MO HEALTHNET					
PARENTS/CARETAKERS	1	8	2	15	1
CHILDREN	2	10	3	23	0
CHEDREN	2	10	3	23	
TOTAL MHK/MHF/TMH					
FAMILIES	941	2,019	812	3,862	402
PARENTS/CARETAKERS	290	609	280	1,036	103
CHILDREN	1,759	3,782	1,658	7,424	801
NEWBORNS					
CHILDREN	134	206	101	490	50
MPW					
MO HEALTHNET FOR PREG WOMEN	71	128	83	355	34
EXTENDED WOMEN'S HEALTH	60	145	67	318	23
UWHS					
PERSONS	118	265	113	549	53
SHOW ME HEALTHY BABIES					
PERSONS	2	9	1	23	0
*** BCCT					
PERSONS	7	19	5	20	2
PRESUMPTIVE ELIGIBILITY PERSONS	0	0	0	2	0
*** PE FOR KIDS	0	6	0	9	0
*** MHCC					
APPLICATIONS RECEIVED	0	1	0	0	1
APPLICATIONS APPROVED	0	1	0	1	0
APPLICATIONS REJECTED	0	0	0	0	0
APPLICATIONS PENDING	0	0	0	0	0
PERSONS	1	0	1	27	C
*** REFUGEE					
APPLICATIONS RECEIVED	0	0	0	0	C
APPLICATIONS APPROVED	0	0	0		0

	014/	0)4/	0)4/	014/	014/
	SW BENTON	SW CAMDEN	SW CEDAR	SW CHRISTIAN	SW DADE
*** REFUGEE (CONTINUED)	BLITTON	CAMBEN	OLDAN	CHRISTIAN	DADL
APPLICATIONS REJECTED	0	0	0	0	0
APPLICATIONS PENDING	0	0	0	0	0
CASES	0	0	0	0	0
PERSONS	0	0	0	0	0
TOTAL PAYMENTS	\$0	\$0	\$0	\$0	\$0
*** SSI ONLY					
PERSONS	0	0	1	1	0
*** SSI-SP					
PERSONS	0	0	0	0	0
TOTAL PAYMENTS	\$0	\$0	\$0	\$0	\$0
*** SP ONLY					
PERSONS	0	0	0	0	0
TOTAL PAYMENTS	\$0	\$0	\$0	\$0	
*** MHABD	1				
APPLICATIONS RECEIVED	46	72	45	100	22
APPLICATIONS APPROVED	27	32	22	41	5
APPLICATIONS REJECTED	27	37	34	54	13
APPLICATIONS PENDING	51	74	47	115	15
BLIND PENSION					
PERSONS	14	10	1	21	2
PAYMENTS	\$10,500	\$7,500	\$750	\$15,750	\$1,500
SUPPLEMENTAL AID TO THE BLIND	7	8	4	8	0
PERSONS	4,730	4,390	2,380	5,407	0
PAYMENTS					
SPENDDOWN					
PERSONS	97	126	63	146	27
NON-SPENDDOWN					
PERSONS	743	896	571	1,265	234
TICKET-TO-WORK					
NON-PREMIUM PERSONS	0	7	0	2	0
PREMIUM PERSONS	3	8	4	11	1
NURSING CARE					
TOTAL PERSONS	41	8	38	190	1
RCF-II	31	3	1	167	1
RCF-I	9	5	37	19	
SNF-ICF	1	0	0	4	0
TOTAL PAYMENTS	\$12,352	\$1,982	\$7,964	\$62,344	\$342
RCF-II	\$10,156	\$952	\$342	\$56,398	
RCF-I SNF-ICF	\$1,854 \$342	\$1,030 \$0	\$7,622 \$0	\$4,186 \$1,760	
0.11.101	Φ 342	ΦΟ	\$0	\$1,760	
QMB					
PERSONS	95	116	81	151	27
OL MD					
SLMB PERSONS	172	200	404	200	63
I LIGOING	1/2	200	121	328	63
VENDOR					
PERSONS	167	160	126	200	65

	SW	SW	SW	SW	SW
	DALLAS	DOUGLAS	GREENE	HENRY	HICKORY
*** FAMILY MO HEALTHNET NON-FFM					
APPLICATIONS RECEIVED	19	25	426	29	6
APPLICATIONS APPROVED	12	12	201	21	6
APPLICATIONS REJECTED	3	6	58	4	3
APPLICATIONS WITHDRAWN	11	13	229	17	5
APPLICATIONS PENDING	21	26	414	39	7
*** FAMILY MO HEALTHNET FFM					
APPLICATIONS RECEIVED	4	3	78	5	1
APPLICATIONS APPROVED	2	1	13	0	0
APPLICATIONS REJECTED	3	1	37	2	0
APPLICATIONS WITHDRAWN	0	3	36	0	1
APPLICATIONS PENDING	5	2	83	9	2
MO HEALTHNET FOR KIDS					
NON-CHIP POVERTY CHILDREN	1,123	1,071	16,344	1,329	557
CHIP NO COST CHILDREN	3	4	96	12	4
CHIP PREMIUM CHILDREN	130	107	1,280	169	45
MO HEALTHNET FOR FAMILIES					
PARENTS/CARETAKERS	320	272	4,153	381	160
CHILDREN	529	484	7,299	690	246
TRANSITIONAL MO HEALTHNET					
<u> </u>			00	_	
PARENTS/CARETAKERS	3	2	30	5	2
CHILDREN	4	3	101	6	3
TOTAL MHK/MHF/TMH					
FAMILIES	944	845	13,633	1,191	447
PARENTS/CARETAKERS	323	274	4,183	386	162
CHILDREN	1,789	1,669	25,120	2,206	855
NEWBORNS					
CHILDREN	121	120	1,868	171	66
MPW					
MO HEALTHNET FOR PREG WOMEN	80	78	1,387	91	31
EXTENDED WOMEN'S HEALTH	83	78	1,110	80	38
UWHS					
PERSONS	112	114	2,215	157	69
SHOW ME HEALTHY BABIES					
PERSONS	2	4	102	4	1
*** BCCT	_			_	
PERSONS PRESUMPTIVE ELIGIBILITY PERSONS	5 0	<u>8</u> 1	205 3	9	1
TRESON THE ELISIBLET PERSONS	J		3	O .	
*** PE FOR KIDS	1	8	73	2	4
*** MHCC					
APPLICATIONS RECEIVED	0	0	3	0	0
APPLICATIONS APPROVED	0	0	3	0	0
APPLICATIONS REJECTED	0	0	0	0	0
APPLICATIONS PENDING	0	0	0	0	0
PERSONS	1	0	49	11	1
*** REFUGEE					
APPLICATIONS RECEIVED	0	0	0	0	0
APPLICATIONS APPROVED	0	0	0		0

	0144	011/	0144	0144	014/
	SW DALLAS	SW DOUGLAS	SW GREENE	SW HENRY	SW HICKORY
*** REFUGEE (CONTINUED)	DALLAG	DOUGLAG	GILLINE	HEINIXI	THORORT
APPLICATIONS REJECTED	0	0	0	0	0
APPLICATIONS PENDING	0	0	0	0	0
CASES	0	0	1	0	0
PERSONS	0	0	1	0	0
TOTAL PAYMENTS	\$0	\$0	\$0	\$0	\$0
	·	·			·
*** SSI ONLY					
PERSONS	0	0	0	0	0
*** SSI-SP					
PERSONS	0	1	3	0	0
TOTAL PAYMENTS	\$0	\$60	\$136	\$0	
	**	7.00	4 .00	**	7.
*** SP ONLY					
PERSONS	0	0	0	0	0
TOTAL PAYMENTS	\$0	\$0	\$0	\$0	\$0
*** MHABD					
APPLICATIONS RECEIVED	35	23	549	46	23
APPLICATIONS APPROVED	23	19	288	31	9
APPLICATIONS REJECTED	25	15	377	34	8
APPLICATIONS PENDING	40	25	575	52	28
			•, •	<u> </u>	
BLIND PENSION					
PERSONS	8	4	125	14	0
PAYMENTS	\$6,000	\$3,000	\$93,738	\$10,500	\$0
CURRIEMENTAL AIR TO THE RUND		4	00	•	
SUPPLEMENTAL AID TO THE BLIND	3	1	60	3	0
PERSONS PAYMENTS	1,929	750	37,332	2,091	0
PATMENTS					
SPENDDOWN					
PERSONS	81	60	906	93	44
NON-SPENDDOWN					
PERSONS	660	FOF	7.027	002	323
PERSONS	662	595	7,937	883	323
TICKET-TO-WORK					
NON-PREMIUM PERSONS	0	1	10	0	0
PREMIUM PERSONS	4	1	79	6	1
NURSING CARE					
TOTAL PERSONS	25	8	260	49	0
RCF-II	1	8	231	41	0
RCF-I	24	0	26	8	0
SNF-ICF	0	0	3	0	0
TOTAL PAYMENTS	\$5,145	\$2,717	\$83,716	\$14,680	
RCF-II	\$342	\$2,717	\$77,198	\$13,032	\$0
RCF-I	\$4,803	\$0	\$5,492	\$1,648	
SNF-ICF	\$0	\$0	\$1,026	\$0	\$0
QMB					
PERSONS	89	83	842	82	50
SLMB					
PERSONS	142	126	1,276	172	101
VENDOR					
PERSONS	131	100	1,499	173	65
I LINOUNO	131	100	1,499	1/3	65

	SW	SW	SW	SW	SW
	JASPER	LACLEDE	LAWRENCE	MCDONALD	MILLER
*** FAMILY MO HEALTHNET NON-FFM	ONO! EN	L/ (OLLBL	Littine	111020117122	WILLER
APPLICATIONS RECEIVED	229	62	59	43	42
APPLICATIONS APPROVED	102	26	32	22	17
APPLICATIONS REJECTED	41	8	5	15	
APPLICATIONS WITHDRAWN	103	31	23	18	25
APPLICATIONS PENDING	200	61	55	53	52
*** FAMILY MO HEALTHNET FFM					
APPLICATIONS RECEIVED	36	10	7	4	7
APPLICATIONS APPROVED	5	1	4	0	1
APPLICATIONS REJECTED	14	4	1	5	3
APPLICATIONS WITHDRAWN	15	4	7	3	4
APPLICATIONS PENDING	25	11	15	5	5
MO HEALTHNET FOR KIDS					
NON-CHIP POVERTY CHILDREN	8,897	2,820	2,894	2,100	1,845
CHIP NO COST CHILDREN	45	23	21	3	12
CHIP PREMIUM CHILDREN	613	287	219	109	167
MO HEALTHNET FOR FAMILIES PARENTS/CARETAKERS	0.444	700	700	476	400
CHILDREN	2,111	726	706		423
CHILDREN	4,262	1,259	1,328	930	749
TRANSITIONAL MO HEALTHNET					
PARENTS/CARETAKERS	17	3	6	6	
CHILDREN	68	8	17	8	10
TOTAL MHK/MHF/TMH					
FAMILIES	7,267	2,311	2,226	1,542	1,475
PARENTS/CARETAKERS	2,128	729	712	482	429
CHILDREN	13,885	4,397	4,479	3,150	2,783
NEWBORNS					
CHILDREN	948	377	323	213	194
	0.0	<u> </u>	920		
MPW					
MO HEALTHNET FOR PREG WOMEN	567	247	203	144	118
EXTENDED WOMEN'S HEALTH	506	198	187	97	102
UWHS					
PERSONS	1,033	281	256	147	186
	.,000				
SHOW ME HEALTHY BABIES					
PERSONS	141	7	27	57	8
*** BCCT					
PERSONS	41	10	11	8	6
PRESUMPTIVE ELIGIBILITY PERSONS	0	0	0	0	0
*** PE FOR KIDS	28	11	5	3	26
*** MUCC					
*** MHCC APPLICATIONS RECEIVED	1			4	
APPLICATIONS RECEIVED APPLICATIONS APPROVED	0	0		0	0
APPLICATIONS APPROVED APPLICATIONS REJECTED	0	0		0	0
APPLICATIONS REJECTED APPLICATIONS PENDING	1	0		1	0
PERSONS	14	0	29	1	3
*** REFUGEE					
APPLICATIONS RECEIVED	0	0		0	0
APPLICATIONS APPROVED	0	0	0	0	C

	CIM	CW	CW	CW	CW
	SW JASPER	SW LACLEDE	SW LAWRENCE	SW MCDONALD	SW MILLER
*** REFUGEE (CONTINUED)	ONOT LIK	LAGELDE	LAWRENGE	WODOWNED	WIILLER
APPLICATIONS REJECTED	0	0	0	0	0
APPLICATIONS PENDING	0	0	0	0	0
CASES	0	0	0	0	0
PERSONS	0	0	0	0	0
TOTAL PAYMENTS	\$0	\$0	\$0	\$0	\$0
*** SSI ONLY					
PERSONS	0	0	0	0	0
*** SSI-SP					
PERSONS	0	0	0	0	0
TOTAL PAYMENTS	\$0	\$0	\$0	\$0	\$0
*** SP ONLY					
PERSONS	0	0	0	0	0
TOTAL PAYMENTS	\$0	\$0	\$0	\$0	\$0
*** MUADO					
*** MHABD	050	20	405	0.7	
APPLICATIONS RECEIVED	250	89	105	37	56
APPLICATIONS APPROVED	131	42	39	13	26
APPLICATIONS REJECTED	141	49	71	32	27
APPLICATIONS PENDING	287	95	107	49	68
BLIND PENSION					
PERSONS	45	19	14	6	12
PAYMENTS	\$33,750	\$14,250	\$10,500	\$4,500	\$9,000
SUPPLEMENTAL AID TO THE BLIND	21	12	4	5	5
PERSONS	12,509	5,885	2,498	2,865	2,972
PAYMENTS					
SPENDDOWN					
PERSONS	524	135	172	77	106
NON-SPENDDOWN					
PERSONS	3,717	1,421	1,134	630	785
PERSONS	3,717	1,421	1,134	630	785
TICKET-TO-WORK					
NON-PREMIUM PERSONS	2	3	1	0	2
PREMIUM PERSONS	21	6	4	1	10
NURSING CARE					
TOTAL PERSONS	96	86	35	1	7
RCF-II	76	58	33	1	2
RCF-I	20	26	2	0	5
SNF-ICF	0	2	0	0	0
TOTAL PAYMENTS	\$28,512	\$25,456		\$342	\$1,641
RCF-II	\$24,392	\$19,617	\$11,184	\$342	\$631
RCF-I	\$4,120	\$5,286	·	\$0	\$1,010
SNF-ICF	\$0	\$553	\$0	\$0	\$0
OMB					
QMB DEDSONS	050	450	407	70	22
PERSONS	350	150	137	76	96
SLMB					
PERSONS	622	247	265	118	195
VENDOR					
VENDOR PERSONS	571	225	210	99	207
I LIVOONO	5/1	225	210	99	207

APPLICATIONS RECEIVED APPLICATIONS PRECEIVED APPLICATIONS PREVENDED APPLICATIONS REJECTED APPLICATIONS PREJECTED APPLICATIONS PREJECTED APPLICATIONS PROJUNG APPLICATIONS APPROVED APPLICATIONS APPROVED APPLICATIONS APPROVED APPLICATIONS APPROVED APPLICATIONS APPROVED APPLICATIONS APPROVED APPLICATIONS PREJECTED APPLICATIONS APPROVED AP		SW	SW	SW	SW	SW
APPLICATIONS RECEIVED APPLICATIONS PRECEIVED APPLICATIONS PREVENDED APPLICATIONS REJECTED APPLICATIONS PREJECTED APPLICATIONS PREJECTED APPLICATIONS PROJUNG APPLICATIONS APPROVED APPLICATIONS APPROVED APPLICATIONS APPROVED APPLICATIONS APPROVED APPLICATIONS APPROVED APPLICATIONS APPROVED APPLICATIONS PREJECTED APPLICATIONS APPROVED AP		MORGAN	NEWTON	OZARK	POLK	ST CLAIR
APPLICATIONS APPROVED APPLICATIONS RELECTED 1 1 44 1 5 5 6 APPLICATIONS RELECTED 1 1 14 1 5 5 6 APPLICATIONS RELECTED 1 1 14 1 5 5 6 APPLICATIONS PENDING APPLICATIONS WITHDRAWN 15 39 9 18 11 12 12 12 12 12 12 12 12 12 12 12 12	*** FAMILY MO HEALTHNET NON-FFM					
APPLICATIONS REJECTED 1 14 1 5 3 4 9 18 3 APPLICATIONS WITHDRAWN 15 38 9 18 18 44 11; ***PARILLY MO HEALTHNET FFM APPLICATIONS PERCINED ***PARILLY MO HEALTHNET FFM APPLICATIONS RECEIVED 0 19 19 0 8 APPLICATIONS REJECTED 1 10 0 0 8 APPLICATIONS REJECTED 1 12 1 2 0 APPLICATIONS REJECTED 1 12 1 2 0 0 APPLICATIONS REJECTED 1 12 1 2 0 0 APPLICATIONS REJECTED 1 1 2 1 2 0 0 APPLICATIONS PRINCIPAL OF APPLICATI	APPLICATIONS RECEIVED	34	71	13	34	10
APPLICATIONS WITHDRAWN 15 39 9 18 1 APPLICATIONS PENDING 34 76 15 44 11 ****FAMILY MO HEALTHNET FFM APPLICATIONS PECEVED 49 19 0 6 8 APPLICATIONS PECEVED 50 19 19 0 6 8 APPLICATIONS PECEVED 50 10 1 1 1 1 1 1 1 1 1 1 1 1 1 1 1 1 1	APPLICATIONS APPROVED	18	43	4	15	3
APPLICATIONS PENDING 34 76 15 44 1: ***********************************	APPLICATIONS REJECTED	1	14	1	5	0
**************************************	APPLICATIONS WITHDRAWN	15	39	9	18	5
APPLICATIONS RECEIVED APPLICATIONS APPROVED APPLICATIONS APPROVED APPLICATIONS REJECTED 1 1 2 1 2 1 2 0 APPLICATIONS REJECTED APPLICATIONS REJECTED 1 1 12 1 1 2 1 2 0 APPLICATIONS REJECTED APPLICATIONS REJECTED T 1 1 1 9 2 2 0 APPLICATIONS PENDING T 1 9 1 1 9 2 2 0 APPLICATIONS PENDING T 1 9 1 1 9 2 2 0 APPLICATIONS PENDING MO HEALTHNET FOR KIDS NON-CHIP POVERTY CHILDREN AND HEALTHNET FOR KIDS NON-CHIP POVERTY CHILDREN AND HEALTHNET FOR FAMILIES CHILDREN T 1 3 2 1 5 1 11 2 4 APPLICATION CHILDREN APPLICATION APPLICATION APPLICATION APPLICATION APPLICATION APPLICATION APPLICATION APPLICATION APPLICATION APPROVED TRANSITIONAL MOHEALTHNET PARENT'S CARETAKERS T 1 4 1 1 1 1 1 1 1 1 1 1 1 1 1 1 1 1 1	APPLICATIONS PENDING	34	76	15	44	12
APPLICATIONS RECEIVED APPLICATIONS APPROVED APPLICATIONS APPROVED APPLICATIONS REJECTED 1 1 2 1 2 1 2 0 APPLICATIONS REJECTED APPLICATIONS REJECTED 1 1 12 1 1 2 1 2 0 APPLICATIONS REJECTED APPLICATIONS REJECTED T 1 1 1 9 2 2 0 APPLICATIONS PENDING T 1 9 1 1 9 2 2 0 APPLICATIONS PENDING T 1 9 1 1 9 2 2 0 APPLICATIONS PENDING MO HEALTHNET FOR KIDS NON-CHIP POVERTY CHILDREN AND HEALTHNET FOR KIDS NON-CHIP POVERTY CHILDREN AND HEALTHNET FOR FAMILIES CHILDREN T 1 3 2 1 5 1 11 2 4 APPLICATION CHILDREN APPLICATION APPLICATION APPLICATION APPLICATION APPLICATION APPLICATION APPLICATION APPLICATION APPLICATION APPROVED TRANSITIONAL MOHEALTHNET PARENT'S CARETAKERS T 1 4 1 1 1 1 1 1 1 1 1 1 1 1 1 1 1 1 1	*** EAMILY MO HEALTHNET EEM					
APPLICATIONS REPORTUPE APPLICATIONS REJECTED 1 12 1 2 6 APPLICATIONS WITHDRAWN 2 5 6 0 4 4 6 6 APPLICATIONS WITHDRAWN 2 5 6 0 4 4 6 6 APPLICATIONS WITHDRAWN 2 5 6 0 4 4 6 6 APPLICATIONS WITHDRAWN 2 5 6 0 4 4 6 6 APPLICATIONS PENDING 7 19 1 1 9 2 APPLICATIONS WITHDRAWN 2 2 2 2 85 5 88 588 588 588 588 588 588		0	10	0	0	1
APPLICATIONS REJECTED 1 12 1 2 APPLICATIONS WITHDRAWN 2 5 6 0 4 APPLICATIONS PENDING 7 19 1 9 9 2 MO HEALTHNET FOR KIDS MON-CHIP POVERTY CHILDREN 1.444 4,109 758 2.085 580 CHIP NO COST CHILDREN 1.445 3.00 81 213 440 MO HEALTHNET FOR FAMILIES APPLEATIONS AND 1.144 1.145 1.145 1.145 1.145 1.145 1.145 1.145 1.145 1.145 1.145 1.145 1.145 1.145 1.145 1.145 1.145 1.145 1.145 1.145 1.145 1.145 1.145 1.145 1.145 1.145 1.145 1.145 1.145 1.145 1.145 1.145 1.145 1.145 1.145 1.145 1.145 1.145 1.145 1.145 1.145 1.145 1.145 1.145 1.145 1.145 1.145 1.145 1.145 1.145 1.145 1.145 1.145 1.145 1.145 1.145 1.145 1.145 1.145 1.145 1.145 1.145 1.145 1.145 1.145 1.145 1.145 1.145 1.145 1.145 1.145 1.145 1.145 1.145 1.145 1.145 1.145 1.145 1.145 1.145 1.145 1.145 1.145 1.145 1.145 1.145 1.145 1.145 1.145 1.145 1.145 1.145 1.145 1.145 1.145 1.145 1.145 1.145 1.145 1.145 1.145 1.145 1.145 1.145 1.145 1.145 1.145 1.145 1.145 1.145 1.145 1.145 1.145 1.145 1.145 1.145 1.145 1.145 1.145 1.145 1.145 1.145 1.145 1.145 1.145 1.145 1.145 1.145 1.145 1.145 1.145 1.145 1.145 1.145 1.145 1.145 1.145 1.145 1.145 1.145 1.145 1.145 1.145 1.145 1.145 1.145 1.145 1.145 1.145 1.145 1.145 1.145 1.145 1.145 1.145 1.145 1.145 1.145 1.145 1.145 1.145 1.145 1.145 1.145 1.145 1.145 1.145 1.145 1.145 1.145 1.145 1.145 1.145 1.145 1.145 1.145 1.145 1.145 1.145 1.145 1.145 1.145 1.145 1.145 1.145 1.145 1.145 1.145 1.145 1.145 1.145 1.145 1.145 1.145 1.145 1.145 1.145 1.145 1.145 1.145 1.145 1.145 1.145 1.145 1.145 1.145 1.145 1.145 1.145 1.145 1.145 1.145 1.145 1.145 1.145 1.145 1.145 1.145 1.145 1.145 1.145 1.145 1.145 1.145 1.145 1.145 1.145 1.145 1.145 1.145 1.145 1.145 1.145 1.145 1.145 1.145 1.145 1.145 1.145 1.145 1.145 1.145 1.145 1.145 1.145 1.145 1.145 1.145 1.145 1.145 1.145 1.145 1.145 1.145 1.145 1.145 1.145 1.145 1.145 1.145 1.145 1.145 1.145	1					0
APPLICATIONS WITHORAWN 2 5 0 4 APPLICATIONS PENDING 7 19 1 9 MO HEALTHNET FOR KIDS NON-CHIP POVERTY CHILDREN 1,444 4,109 758 2,065 581 CHIP NO COST CHILDREN 3 21 5 11 21 44 MO HEALTHNET FOR FAMILIES PARENTS/CARETAKERS 382 879 175 500 177 CHILDREN 670 1,653 294 919 32 TRANSITIONAL MO HEALTHNET PARENTS/CARETAKERS 8 14 1 1 10 3 TRANSITIONAL MO HEALTHNET PARENTS/CARETAKERS 8 14 1 1 10 3 TOTAL MIK/MIF/TMH ARMILIES 1,168 3,153 593 1,634 500 PARENTS/CARETAKERS 390 893 176 510 177 CHILDREN 15 34 2 2 22 1 MOHEALTHNET FOR FAMILIES PARENTS/CARETAKERS 8 14 1 1 10 3 CHILDREN 15 34 2 2 22 1 MOHEALTHNET FOR FAMILIES 1,168 3,153 593 1,634 500 PARENTS/CARETAKERS 990 893 176 510 177 CHILDREN 2293 6,117 1,140 3,230 861 NEWBORNS CHILDREN 154 446 56 244 661 MPW MOHEALTHNET FOR PREG WOMEN 87 272 38 179 34 EXTENDED WOMEN'S HEALTH 8 6 243 33 3 132 44 MUWHS PERSONS 160 419 96 212 56 SHOW ME HEALTHY BABIES PERSONS 6 6 7 3 12 2 ***BCCT PERSONS 6 0 0 0 0 0 0 APPLICATIONS RECEIVED 1 0 0 0 0 0 0 APPLICATIONS RECEIVED 1 0 0 0 0 0 APPLICATIONS RECEIVED 1 0 0 0 0 0 APPLICATIONS RECEIVED 0 0 0 0 0 ***REFUGEE ***CONTINUE OF THE PROPERTY OF THE PROPERTY OF THE PROPING OF THE PRO		1				0
APPLICATIONS PENDING 7 19 1 9 1 9 1 9 1 9 1 9 1 9 1 9 1 9 1	1	2				0
MO HEALTHNET FOR KIDS NON-CHIP POVERTY CHILDREN 1,444						
NON-CHIP POVERTY CHILDREN	ATT EIGATIONS I ENDING	,	13	1	3	
CHIP NO COST CHILDREN CHIP PREMIUM CHILDREN 161 300 81 213 41 41 41 41 41 41 41 41 41 41 41 41 41	MO HEALTHNET FOR KIDS					
CHIP PREMIUM CHILDREN 161 300 81 213 44 MO HEALTHNET FOR FAMILIES PARENTS/CARETAKERS 382 879 175 500 17. CHILDREN 670 1,653 294 919 32 TRANSITIONAL MO HEALTHNET PARENTS/CARETAKERS 8 14 1 1 10 3 CHILDREN 15 34 2 22 5 TOTAL MHK/MHF/TMH FAMILIES 1,168 3,153 593 1,634 500 PARENTS/CARETAKERS 390 893 176 510 177 CHILDREN 2,293 6,117 1,140 3,230 96: NEWBORNS CHILDREN 154 446 56 244 66 MPW MPW MPW MPW MPW MPW MPW	NON-CHIP POVERTY CHILDREN	1,444	4,109	758	2,065	586
MO HEALTHNET FOR FAMILIES	CHIP NO COST CHILDREN	3	21	5	11	5
PARENTS/CARETAKERS 382 879 175 500 177 CHILDREN 670 1.653 294 919 32 TRANSITIONAL MO HEALTHNET	CHIP PREMIUM CHILDREN	161	300	81	213	46
PARENTS/CARETAKERS 382 879 175 500 177 CHILDREN 670 1.653 294 919 32 TRANSITIONAL MO HEALTHNET	MO HEALTHNET FOR FAMILIES					
CHILDREN 670 1,653 294 919 32 TRANSITIONAL MO HEALTHNET PARENTS/CARETAKERS 8 14 1 10 5 CHILDREN 15 34 2 22 19 TOTAL MHK/MHF/TMH TOTAL MHK/MHF/TMH TAMILIES 1,168 3,153 593 1,634 503 PARENTS/CARETAKERS 390 893 176 510 177 CHILDREN 2,293 6,117 1,140 3,230 963 NEWBORNS CHILDREN 154 446 56 244 66 MPW MPW MO HEALTHNET FOR PREG WOMEN 87 272 38 179 33 EXTENDED WOMEN SHEALTH 86 243 33 132 44 UWHS PERSONS 160 419 96 212 56 SHOW ME HEALTHY BABIES 9 PERSONS 6 6 67 3 12 3 ""BECT 9 PRESUMPTIVE ELIGIBILITY PERSONS 0 2 0 0 0 0 0 0 0 0 0 0 0 0 0 0 0 0 0		382	870	175	500	172
PARENTS/CARETAKERS 8 14 1 1 10 3 3 3 4 2 2 22 3 5 5 5 5 5 5 5 7 6 9 9 5 5 5 6 7 9 KIDS NEW BY LIGHBLITY PERSONS 5 5 17 6 9 9 5 5 5 7 7 6 9 9 5 5 5 7 7 6 9 9 5 5 7 9 F PESUMPTIVE ELIGIBILITY PERSONS 0 0 0 0 0 0 0 0 0 0 0 0 0 0 0 0 0 0 0	CHILDREN					321
PARENTS/CARETAKERS 8 14 1 1 10 3 3 3 4 2 2 22 3 5 5 5 5 5 5 5 7 6 9 9 5 5 5 6 7 9 KIDS NEW BY LIGHBLITY PERSONS 5 5 17 6 9 9 5 5 5 7 7 6 9 9 5 5 5 7 7 6 9 9 5 5 7 9 F PESUMPTIVE ELIGIBILITY PERSONS 0 0 0 0 0 0 0 0 0 0 0 0 0 0 0 0 0 0 0			·			
CHILDREN	TRANSITIONAL MO HEALTHNET					
TOTAL MHK/MHF/TMH FAMILIES 1,188 3,153 593 1,634 500 PARENTS/CARETAKERS 390 893 176 510 175 CHILDREN 2,293 6,117 1,140 3,230 965 NEWBORNS CHILDREN 154 446 56 244 66 MPW MO HEALTHNET FOR PREG WOMEN 87 272 38 179 33 EXTENDED WOMEN'S HEALTH 86 243 33 132 45 UWHS PERSONS 160 419 96 212 56 SHOW ME HEALTHY BABIES PERSONS 6 6 67 3 12 56 PERSONS 5 17 6 9 5 5 PRESUMPTIVE ELIGIBILITY PERSONS 0 2 0 0 0 0 0 0 0 0 0 0 0 0 0 0 0 0 0						
FAMILIES 1,168 3,153 593 1,634 507 PARENTS/CARETAKERS 390 893 176 510 177 CHILDREN 2,293 6,117 1,140 3,230 967 NEWBORNS CHILDREN 154 446 56 244 667 MPW MPW MPW MO HEALTHNET FOR PREG WOMEN 87 272 38 179 38 EXTENDED WOMEN'S HEALTH 86 243 33 132 44 UWHS PERSONS 160 419 96 212 55 SHOW ME HEALTHY BABIES PERSONS 6 6 67 3 12 55 SHOW ME HEALTHY BABIES PERSONS 5 17 6 9 5 PRESUMPTIVE ELIGIBILITY PERSONS 0 2 0 0 0 0 0 0 0 0 0 0 0 0 0 0 0 0 0	CHILDREN	15	34	2	22	9
FAMILIES 1,168 3,153 593 1,634 507 PARENTS/CARETAKERS 390 893 176 510 177 CHILDREN 2,293 6,117 1,140 3,230 967 NEWBORNS CHILDREN 154 446 56 244 667 MPW MPW MPW MO HEALTHNET FOR PREG WOMEN 87 272 38 179 38 EXTENDED WOMEN'S HEALTH 86 243 33 132 44 UWHS PERSONS 160 419 96 212 55 SHOW ME HEALTHY BABIES PERSONS 6 6 67 3 12 55 SHOW ME HEALTHY BABIES PERSONS 5 17 6 9 5 PRESUMPTIVE ELIGIBILITY PERSONS 0 2 0 0 0 0 0 0 0 0 0 0 0 0 0 0 0 0 0	TOTAL MHK/MHF/TMH					
PARENTS/CARETAKERS 390 893 176 510 177 CHILDREN 2,293 6,117 1,140 3,230 963 NEWBORNS CHILDREN 154 446 56 244 66 MPW MO HEALTHNET FOR PREG WOMEN 87 272 38 179 33 EXTENDED WOMEN'S HEALTH 86 243 33 132 44 UWHS PERSONS 160 419 96 212 56 SHOW ME HEALTHY BABIES PERSONS 6 6 67 3 12 56 SHOW ME HEALTHY BABIES PERSONS 5 177 6 9 3 57 PRESUMPTIVE ELIGIBILITY PERSONS 0 2 0 0 0 0 0 0 0 0 0 0 0 0 0 0 0 0 0	FAMILIES	1.168	3.153	593	1.634	502
CHILDREN 2,293 6,117 1,140 3,230 96 NEWBORNS	PARENTS/CARETAKERS				,	
CHILDREN	CHILDREN					
CHILDREN						
MPW MO HEALTHNET FOR PREG WOMEN 87 272 38 179 38 EXTENDED WOMEN'S HEALTH 86 243 33 132 44 WWHS PERSONS 160 419 96 212 56 SHOW ME HEALTHY BABIES PERSONS 6 6 67 3 12 56 **** BCCT PERSONS 5 17 6 9 9 PRESUMPTIVE ELIGIBILITY PERSONS 0 2 0 0 0 6 **** PE FOR KIDS 0 0 0 3 1 1 2 **** PE FOR KIDS 0 0 0 0 0 0 0 0 0 0 0 0 0 0 0 0 0 0 0						
MO HEALTHNET FOR PREG WOMEN 87 272 38 179 33 EXTENDED WOMEN'S HEALTH 86 243 33 132 445 45	CHILDREN	154	446	56	244	66
EXTENDED WOMEN'S HEALTH 86 243 33 132 45 UWHS PERSONS 160 419 96 212 56 SHOW ME HEALTHY BABIES PERSONS 6 6 67 3 12 56 **** BCCT 5 9 56 PRESUMPTIVE ELIGIBILITY PERSONS 0 2 0 0 0 0 0 0 0 0 0 0 0 0 0 0 0 0 0	MPW					
EXTENDED WOMEN'S HEALTH	MO HEALTHNET FOR PREG WOMEN	87	272	38	179	35
PERSONS	EXTENDED WOMEN'S HEALTH	86	243	33	132	45
PERSONS						
SHOW ME HEALTHY BABIES PERSONS 6 67 3 12 12 12 13 12 13 14 14 14 14 14 14 14		400	110	00	0.10	
PERSONS 6 6 67 3 12 **** BCCT PERSONS 5 17 6 9 5 PRESUMPTIVE ELIGIBILITY PERSONS 0 2 0 0 0 **** PE FOR KIDS 0 0 3 1 1 2 **** MHCC APPLICATIONS RECEIVED 1 0 0 0 0 0 0 APPLICATIONS REJECTED 0 0 0 0 0 0 0 APPLICATIONS REJECTED 0 0 0 0 0 0 0 0 0 0 0 0 0 0 0 0 0 0 0	PERSONS	160	419	96	212	56
*** BCCT PERSONS 5 17 6 9 PRESUMPTIVE ELIGIBILITY PERSONS 0 2 0 0 0 **** PE FOR KIDS 0 0 3 1 2 **** MHCC APPLICATIONS RECEIVED 1 0 0 0 0 0 APPLICATIONS APPROVED 1 0 0 0 0 0 APPLICATIONS REJECTED 0 0 0 0 0 0 APPLICATIONS PENDING 0 0 0 0 0 0 **** REFUGEE APPLICATIONS RECEIVED 0 0 0 0 0 0 0 0 0 0 0 0 0 0 0 0 0 0 0	SHOW ME HEALTHY BABIES					
PERSONS 5 17 6 9 5 PRESUMPTIVE ELIGIBILITY PERSONS 0 2 0 0 0 **** PE FOR KIDS 0 0 3 1 2 **** MHCC **** MHCC **** 0 0 0 0 0 APPLICATIONS RECEIVED 1 0 0 0 0 0 0 APPLICATIONS REJECTED 0 0 0 0 0 0 0 0 0 0 0 0 0 0 0 0 0 0 0 0 0 0 0 0 0 0 0 0 0 0 0 0 0 0 0 0 0 0 0 0 0 0 0 0 0 0 0 0 0 0 0 0 0 0 0 0 0 0 0 0 0	PERSONS	6	67	3	12	1
PERSONS 5 17 6 9 5 PRESUMPTIVE ELIGIBILITY PERSONS 0 2 0 0 0 **** PE FOR KIDS 0 0 3 1 2 **** MHCC **** MHCC **** 0 0 0 0 0 APPLICATIONS RECEIVED 1 0 0 0 0 0 0 APPLICATIONS REJECTED 0 0 0 0 0 0 0 0 0 0 0 0 0 0 0 0 0 0 0 0 0 0 0 0 0 0 0 0 0 0 0 0 0 0 0 0 0 0 0 0 0 0 0 0 0 0 0 0 0 0 0 0 0 0 0 0 0 0 0 0 0	*** 5007					
PRESUMPTIVE ELIGIBILITY PERSONS 0 2 0 0 0 0 0 0 0 0 0 0 0 0 0 0 0 0 0	1		4-	•		_
*** PE FOR KIDS 0 0 3 1 1 2 *** MHCC APPLICATIONS RECEIVED 1 0 0 0 0 0 APPLICATIONS APPROVED 1 0 0 0 0 0 0 APPLICATIONS REJECTED 0 0 0 0 0 0 0 APPLICATIONS PENDING 0 0 0 0 0 0 0 PERSONS 3 9 0 2 0 *** REFUGEE APPLICATIONS RECEIVED 0 0 0 0 0 0 0 0 0 0 0 0 0 0 0 0 0 0 0	1					
*** MHCC APPLICATIONS RECEIVED APPLICATIONS APPROVED APPLICATIONS REJECTED O APPLICATIONS PENDING O APPLICATIONS BEDEE *** REFUGEE APPLICATIONS RECEIVED O O O O O O O O O O O O O	TREGOMETIVE ELIGIBLETT I ENGONO	0		0	0	
APPLICATIONS RECEIVED 1 0 0 0 0 0 0 0 0 0 0 0 0 0 0 0 0 0 0	*** PE FOR KIDS	0	0	3	1	2
APPLICATIONS RECEIVED 1 0 0 0 0 0 0 0 0 0 0 0 0 0 0 0 0 0 0	*** MHCC					
APPLICATIONS APPROVED 1 0 0 0 0 0 0 0 0 0 0 0 0 0 0 0 0 0 0		1	n	n	n	0
APPLICATIONS REJECTED 0 0 0 0 0 0 0 0 0 0 0 0 0 0 0 0 0 0 0	-	1				0
APPLICATIONS PENDING 0 0 0 0 0 0 0 0 0 0 0 0 0 0 0 0 0 0 0	APPLICATIONS REJECTED	0			_	0
PERSONS 3 9 0 2	APPLICATIONS PENDING					0
APPLICATIONS RECEIVED 0 0 0 0	PERSONS					1
APPLICATIONS RECEIVED 0 0 0 0						
		_		_		
	APPLICATIONS RECEIVED APPLICATIONS APPROVED	0	0	0		

	0144	0)4/	0144	0144	014/
	SW MORGAN	SW NEWTON	SW OZARK	SW POLK	SW ST CLAIR
*** REFUGEE (CONTINUED)	MORGAN	NEWTON	UZARK	FOLK	31 CLAIR
APPLICATIONS REJECTED	0	0	0	0	0
APPLICATIONS PENDING	0	0	0	0	0
CASES	0	0	0	0	0
PERSONS	0	0	0	0	0
TOTAL PAYMENTS	\$0	\$0	\$0	\$0	\$0
	**		**	**	7.
*** SSI ONLY					
PERSONS	0	0	0	0	0
*** SSI-SP					
PERSONS	0	0	0	2	0
TOTAL PAYMENTS	\$0	\$0	\$0	\$203	\$0
*** SP ONLY					
PERSONS	0	0	0	0	0
TOTAL PAYMENTS	\$0	\$0	\$0	\$0	
*** MHABD					
APPLICATIONS RECEIVED	39	126	28	77	22
APPLICATIONS APPROVED	21	66	11	31	9
APPLICATIONS REJECTED	26	66	17	47	12
APPLICATIONS PENDING	48	130	29	66	20
BLIND PENSION			_	_	_
PERSONS	11	30	6	9	9
PAYMENTS	\$8,250	\$22,500	\$4,500	\$6,750	\$6,750
SUPPLEMENTAL AID TO THE BLIND	1	9	3	5	3
PERSONS	386	5,568	1,639	3,121	2,250
PAYMENTS	500	3,300	1,000	0,121	2,200
SPENDDOWN					
PERSONS	85	209	27	126	39
NON-SPENDDOWN					
PERSONS	832	1,441	386	1,028	381
TICKET TO MODIK					
TICKET-TO-WORK NON-PREMIUM PERSONS	2	4	4	0	0
PREMIUM PERSONS	2 5	1 11	1 0	<u> </u>	0
FICEINION FERSONS	3	11	U	0	<u>'</u>
NURSING CARE					
TOTAL PERSONS	24	31	12	114	1
RCF-II	22	20	11	111	1
RCF-I	2	11	1	3	0
SNF-ICF	0	0	0	0	0
TOTAL PAYMENTS	\$7,904	\$9,106	\$3,968	\$37,943	\$342
RCF-II	\$7,511	\$6,840	\$3,762	\$37,325	\$342
RCF-I	\$393	\$2,266	\$206	\$618	
SNF-ICF	\$0	\$0	\$0	\$0	\$0
OMB					
QMB DEDEONS		4-4	22	404	
PERSONS	97	171	60	124	35
SLMB					
PERSONS	159	312	73	207	67
	.30		. •		<u>"</u>
VENDOR					
PERSONS	153	347	90	235	62

	CW	CVA	CW	CW	1/0
	SW STONE	SW TANEY	SW VERNON	SW WEBSTER	KC ANDREW
*** FAMILY MO HEALTHNET NON-FFM	STONE	IANLI	VERNON	WEDSTER	ANDILLIV
APPLICATIONS RECEIVED	32	112	28	56	17
APPLICATIONS APPROVED	12	62	15	22	7
APPLICATIONS REJECTED	4	14	3	8	2
APPLICATIONS WITHDRAWN	12	52	11	20	9
APPLICATIONS PENDING	34	99	25	59	15
*** FAMILY MO HEALTHNET FFM					
	40	04	2	44	2
APPLICATIONS RECEIVED APPLICATIONS APPROVED	10	21	3	11	3
APPLICATIONS REJECTED	0	3	1 0	0	3
APPLICATIONS WITHDRAWN	<u>4</u> 1	<u>3</u> 14	3	7	3
APPLICATIONS PENDING	10	22	3	14	3
ALL FIGURES LENDING	10	22		14	,
MO HEALTHNET FOR KIDS					
NON-CHIP POVERTY CHILDREN	1,705	4,125	1,401	2,672	609
CHIP NO COST CHILDREN	15	30	7	17	8
CHIP PREMIUM CHILDREN	185	393	98	241	47
MO HEALTHNET FOR FAMILIES					
PARENTS/CARETAKERS	417	866	336	581	160
CHILDREN	671	1,513	672	1,032	292
TRANSITIONAL MO HEALTHNET					
PARENTS/CARETAKERS	3	9	5	4	2
CHILDREN	6	18	8	14	12
TOTAL MHK/MHF/TMH					
FAMILIES	1,367	3,269	1,128	1,995	535
PARENTS/CARETAKERS	420	875	341	585	162
CHILDREN	2,582	6,079	2,186	3,976	968
WEW OR DO					
NEWBORNS	400	100	454	075	77
CHILDREN	166	439	154	275	77
MPW					
MO HEALTHNET FOR PREG WOMEN	119	355	90	197	51
EXTENDED WOMEN'S HEALTH	105	272	91	182	36
UWHS	407	407	400	074	
PERSONS	187	467	129	271	62
SHOW ME HEALTHY BABIES					
PERSONS	10	59	5	9	5
*** BCCT	0	20	7	0	1
PERSONS PRESUMPTIVE ELIGIBILITY PERSONS	9		7	9	4
		<u> </u>	•	Ţ.	J
*** PE FOR KIDS	4	2	3	6	0
*** MHCC					
APPLICATIONS RECEIVED	0	0	0	0	0
APPLICATIONS RECEIVED APPLICATIONS APPROVED	0	0	0	0	0
APPLICATIONS REJECTED	0	0	0	0	0
APPLICATIONS RESECTED APPLICATIONS PENDING	0	0	0	0	0
PERSONS	0	2	8	0	0
*** REFUGEE					
APPLICATIONS RECEIVED	0	0		0	0
APPLICATIONS APPROVED	0	0	0	0	C

**************************************		CVA	CVA	CVA	CVA	1/0
**************************************		SW	SW	SW	SW	KC ANDREW
APPLICATIONS REJECTED 0 0 0 0 0 0 0 0 0 0 0 0 0	*** REFUGEE (CONTINUED)	STONE	IANLI	VERNON	WEDSTER	ANDICEV
APPLICATIONS PENDING O O O O O O O O O O O O O		0	0	0	0	0
CASES O O O O O O O O O O O O O O O O O O O	APPLICATIONS PENDING	0			0	0
DERSONS	CASES	0			0	0
TOTAL PAYMENTS	PERSONS	0			0	0
**************************************	TOTAL PAYMENTS	\$0			\$0	\$0
PERSONS 0 0 0 0 0 1 ***SSLSP ***SP ***SP ***SSLSP ***PERSONS 0 0 0 0 0 0 0 0 0 0 0 0 0 0 0 0 0 0 0		·				·
**************************************	*** SSI ONLY					
PERSONS 0 0 0 0 0 0 0 0 0 0 0 0 0 0 0 0 0 0 0	PERSONS	0	0	0	1	0
TOTAL PAYMENTS \$0 \$0 \$0 \$0 \$0 \$0 \$0 \$0 \$0 \$0 \$0 \$0 \$0	*** SSI-SP					
**************************************	PERSONS	0	0	0	0	0
PERSONS 0 0 0 0 0 0 0 0 0 0 0 0 0 0 0 0 0 0 0	TOTAL PAYMENTS	\$0	\$0	\$0	\$0	\$0
PERSONS 0 0 0 0 0 0 0 0 0 0 0 0 0 0 0 0 0 0 0	*** SP ONLY					
**************************************	PERSONS	0	0	0	0	0
APPLICATIONS RECEIVED 73 146 61 73 31 APPLICATIONS REPROVED 32 63 31 48 4 4 APPLICATIONS PREPOVED 32 63 31 48 4 APPLICATIONS PREPOVED 32 65 61 33 32 2 11 APPLICATIONS PREJECTED 36 61 33 32 2 11 APPLICATIONS PENDING 52 150 62 76 36 BLIND PENSION 1	TOTAL PAYMENTS	\$0	\$0	\$0	\$0	\$0
APPLICATIONS RECEIVED 73 146 61 73 31 APPLICATIONS REPROVED 32 63 31 48 4 4 APPLICATIONS PREPOVED 32 63 31 48 4 APPLICATIONS PREPOVED 32 65 61 33 32 2 11 APPLICATIONS PREJECTED 36 61 33 32 2 11 APPLICATIONS PENDING 52 150 62 76 36 BLIND PENSION 1	*** MUADD					
APPLICATIONS APPROVED 32 63 31 48 48 48 48 48 48 48 48 48 48 48 48 48		72	1.16	61	72	21
APPLICATIONS REJECTED 36 61 33 32 1.4 APPLICATIONS PENDING 52 150 62 76 36 BLIND PENSION						
APPLICATIONS PENDING 52 150 62 76 36 BLIND PENSION						·
BLIND PENSION						
PERSONS 11 22 10 11 2 PAYMENTS \$8.250 \$16.500 \$7.500 \$8.250 \$1,500 SUPPLEMENTAL AID TO THE BLIND 1 12 2 7 7 16 PERSONS 750 75.33 952 3,144 655 PAYMENTS	AFF LICATIONS F LINDING	52	130	02	70	30
PAYMENTS \$8,250 \$16,500 \$7,500 \$8,250 \$1,500 SUPPLEMENTAL AID TO THE BLIND 1 1 12 2 7 7 1 PERSONS 750 7,533 952 3,144 650 PAYMENTS	BLIND PENSION					
SUPPLEMENTAL AID TO THE BLIND	PERSONS	11	22	10	11	2
PERSONS 750 7,533 952 3,144 650 PAYMENTS	PAYMENTS	\$8,250	\$16,500	\$7,500	\$8,250	\$1,500
PERSONS 750 7,533 952 3,144 650 PAYMENTS						
PAYMENTS SPENDOWN PERSONS 77 151 116 111 31 NON-SPENDDOWN PERSONS 696 1,481 805 902 248 TICKET-TO-WORK NON-PREMIUM PERSONS 0 2 0 1 1 (0 PREMIUM PERSONS) 1 10 7 5 (0 PREMIUM PERSONS) 1 10 7 5 (0 NURSING CARE TOTAL PERSONS 41 45 49 43 (0 RCF-II 11 11 13 38 31 (0 RCF-II 30 32 11 11 (0 TOTAL PAYMENTS \$9,831 \$10,932 11 11 (0 TOTAL PAYMENTS \$9,831 \$10,932 \$15,130 \$13,254 \$(0 RCF-II \$3,762 \$4,466 \$12,925 \$10,602 \$(0 RCF-II \$5,069 \$6,486 \$2,205 \$2,310 \$(0 SNF-ICF \$0 \$0 \$0 \$0 \$342 \$(0 SNF-ICF \$0 \$0 \$0 \$0 \$342 \$(0 SNF-ICF \$0 \$0 \$0 \$0 \$0 \$0 \$0 \$0 \$0 SNF-ICF \$0 \$0 \$0 \$0 \$0 \$0 \$0 \$0 SNF-ICF \$0 \$0 \$0 \$0 \$0 \$0 \$0 \$0 \$0 SNF-ICF \$0 \$0 \$0 \$0 \$0 \$0 \$0 \$0 \$0 SNF-ICF \$0 \$0 \$0 \$0 \$0 \$0 \$0 \$0 \$0 SNF-ICF \$0 \$0 \$0 \$0 \$0 \$0 \$0 \$0 \$0 SNF-ICF \$0 \$0 \$0 \$0 \$0 \$0 \$0 \$0 \$0 \$0 SNF-ICF \$0 \$0 \$0 \$0 \$0 \$0 \$0 \$0 \$0 \$0 SNF-ICF \$0 \$0 \$0 \$0 \$0 \$0 \$0 \$0 \$0 \$0 SNF-ICF \$0 \$0 \$0 \$0 \$0 \$0 \$0 \$0 \$0 \$0 SNF-ICF \$0 \$0 \$0 \$0 \$0 \$0 \$0 \$0 \$0 \$0 \$0 \$0 SNF-ICF \$0 \$0 \$0 \$0 \$0 \$0 \$0 \$0 \$0 \$0 \$0 \$0 \$0		•				1
SPENDDOWN		750	7,533	952	3,144	650
PERSONS 77 151 116 111 33 NON-SPENDDOWN PERSONS 696 1,481 805 902 245 TICKET-TO-WORK NON-PREMIUM PERSONS 0 2 0 1 () () () () () () () () () (PAYMENTS					
PERSONS 77 151 116 111 33 NON-SPENDDOWN PERSONS 696 1,481 805 902 245 TICKET-TO-WORK NON-PREMIUM PERSONS 0 2 0 1 () () () () () () () () () (SPENDDOWN					
PERSONS 696	PERSONS	77	151	116	111	31
PERSONS 696						
TICKET-TO-WORK NON-PREMIUM PERSONS 0 2 0 1 1 (0) PREMIUM PERSONS 1 10 7 5 (0) NURSING CARE TOTAL PERSONS 41 45 49 43 (0) RCF-II 11 11 13 38 31 (0) RCF-ICF 0 0 0 0 0 1 1 (0) SNF-ICF 0 0 0 0 0 1 1 (0) TOTAL PAYMENTS \$9,831 \$10,932 \$15,130 \$13,254 \$5 RCF-II \$3,762 \$4,446 \$12,925 \$10,602 \$6 RCF-II \$6,069 \$6,486 \$2,205 \$2,310 \$6 SNF-ICF \$0 \$0 \$0 \$0 \$0 \$342 \$6 RCF-I \$6,069 \$6,486 \$2,205 \$2,310 \$6 SNF-ICF \$0 \$0 \$0 \$0 \$0 \$342 \$6 SNF-ICF \$0 \$0 \$0 \$0 \$0 \$342 \$6 SNF-ICF \$0 \$0 \$0 \$0 \$0 \$342 \$6 SNF-ICF \$0 \$0 \$0 \$0 \$0 \$342 \$6 SNF-ICF \$0 \$0 \$0 \$0 \$0 \$342 \$6 SNF-ICF \$0 \$0 \$0 \$0 \$0 \$342 \$6 SNF-ICF \$0 \$0 \$0 \$0 \$0 \$342 \$6 SNF-ICF \$0 \$0 \$0 \$0 \$0 \$342 \$6 SNF-ICF \$0 \$0 \$0 \$0 \$0 \$0 \$0 \$0 \$0 \$0 SNF-ICF \$0 \$0 \$0 \$0 \$0 \$0 \$0 \$0 \$0 \$0 SNF-ICF \$0 \$0 \$0 \$0 \$0 \$0 \$0 \$0 \$0 \$0 \$0 \$0 \$0						
NON-PREMIUM PERSONS 0 2 0 1 (PREMIUM PERSONS 1 1 10 7 5 (PREMIUM PERSONS 1 1 10 7 5 (PREMIUM PERSONS 1 1 10 7 5 (PREMIUM PERSONS 1 1 10 10 7 5 (PREMIUM PERSONS 1 1 1 10 1 1 1 1 1 1 1 1 1 1 1 1 1 1 1	PERSONS	696	1,481	805	902	245
NON-PREMIUM PERSONS 0 2 0 1 (PREMIUM PERSONS 1 1 10 7 5 (PREMIUM PERSONS 1 1 10 7 5 (PREMIUM PERSONS 1 1 10 7 5 (PREMIUM PERSONS 1 1 10 10 7 5 (PREMIUM PERSONS 1 1 1 10 1 1 1 1 1 1 1 1 1 1 1 1 1 1 1	TICKET-TO-WORK					
PREMIUM PERSONS		0	2	0	1	0
NURSING CARE TOTAL PERSONS 41					•	0
TOTAL PERSONS 41 45 49 43 (RCF-II 11 11 13 38 31 (RCF-II 30 32 11 11 11 (RCF-II 30 32 32 11 11 11 11 (RCF-II 30 32 32 11 11 11 11 (RCF-II 30 32 32 32 31 11 11 11 (RCF-II 30 32 32 32 32 32 32 32 32 32 32 32 32 32						
RCF-II 11 13 38 31 (0) RCF-I 30 32 11 11 11 (0) SNF-ICF 0 0 0 0 0 1 (0) TOTAL PAYMENTS \$9,831 \$10,932 \$15,130 \$13,254 \$(0) RCF-II \$3,762 \$4,446 \$12,925 \$10,602 \$(0) RCF-I \$6,069 \$6,486 \$2,205 \$2,310 \$(0) SNF-ICF \$0 \$0 \$0 \$0 \$342 \$(0) SNF-ICF \$0 \$0 \$0 \$0 \$0 \$342 \$(0) SNF-ICF \$0 \$0 \$0 \$0 \$0 \$0 \$0 \$0 \$0 \$0 \$0 \$0 \$0	NURSING CARE					
RCF-I 30 32 11 11 11 (SNF-ICF 0 0 0 0 0 1 1 0 0 1 1 0 0 0 1 1 0 0 0 0 0 0 0 0 0 0 0 0 0 0 0 0 0 0 0 0						0
SNF-ICF 0 0 0 1 0 TOTAL PAYMENTS \$9,831 \$10,932 \$15,130 \$13,254 \$6 RCF-II \$3,762 \$4,446 \$12,925 \$10,602 \$6 RCF-I \$6,069 \$6,486 \$2,205 \$2,310 \$0 SNF-ICF \$0 \$0 \$0 \$342 \$0 QMB \$0 \$0 \$342 \$0 QMB \$0 \$0 \$0 \$0 \$0 SLMB \$0 \$0 \$0 \$0 \$0 \$0 \$0 \$0 \$0 \$0 \$0 \$0 \$0 \$0 \$0 \$0 \$0 \$0 \$0 \$0 \$0 \$0 \$0 \$0 \$0 \$0 \$0 \$0 \$0 \$0 \$0 \$0 \$0 \$0 \$0 \$0 \$0 \$0 \$0 \$0 \$0 \$0 \$0 \$0 \$0 \$0 \$0 \$0 \$0 <td></td> <td></td> <td></td> <td></td> <td></td> <td>0</td>						0
TOTAL PAYMENTS \$9,831 \$10,932 \$15,130 \$13,254 \$6 RCF-II \$3,762 \$4,446 \$12,925 \$10,602 \$6 RCF-I \$6,069 \$6,486 \$2,205 \$2,310 \$6 SNF-ICF \$0 \$0 \$0 \$0 \$342 \$6 QMB PERSONS 106 202 71 143 27 SLMB PERSONS 176 327 143 228 42 VENDOR					11	0
RCF-II \$3,762 \$4,446 \$12,925 \$10,602 \$0 RCF-I \$6,069 \$6,486 \$2,205 \$2,310 \$0 SNF-ICF \$0 \$0 \$0 \$342 \$0 QMB PERSONS 106 202 71 143 27 SLMB PERSONS 176 327 143 228 42 VENDOR VENDOR 42 42 43 44 44 44 44 44 44 44 44 44 44 44 44 44 44 44 44 44 44 44 44 44 44 44 44 44 44 44 44 44 44 44 44 44 44 44 44 44 44 44 44 44 44 44 44 44 44 44 44 44 44 44 44 44 44 44 44 44 44 44 44 44 44 44 44 44 44					1	0
RCF-I \$6,069 \$6,486 \$2,205 \$2,310 \$0 SNF-ICF \$0 \$0 \$0 \$342 \$0 QMB PERSONS 106 202 71 143 27 SLMB PERSONS 176 327 143 228 42 VENDOR VENDOR 42 42 43 43 43 44 44 44 44 44 44 44 44 44 44 44 44 44 44 44 44 44 44 44 44 44 44 44 44 44 44 44 44 44 44 44 44 44 44 44 44 44 44 44 44 44 44 44 44 44 44 44 44 44 44 44 44 44 44 44 44 44 44 44 44 44 44 44 44 44 44 44 44 44 44 44 44					·	
SNF-ICF \$0 \$0 \$342 \$0 QMB PERSONS 106 202 71 143 27 SLMB PERSONS 176 327 143 228 42 VENDOR VENDOR 176 327 143 228 42				·	· ·	
QMB PERSONS 106 202 71 143 27 SLMB PERSONS 176 327 143 228 42 VENDOR				·	· ·	
PERSONS 106 202 71 143 27 SLMB PERSONS 176 327 143 228 42 VENDOR VENDOR 176 176 176 176 176 176 176 176 176 176 176 176 176 176 176 176 176 176 176 176 176 176 176 176 176 176 176 176 176 176 176 176 176 176 176 176 176 176 176 176 176 176 176 176 176 176 176 176 176 176 176 176 176 176 176 176 176 176 176 176 176 176 176 176 176 176 176 176 176 176 176 176 176 176 176 176 176 176 176 <th< td=""><td>SNF-ICF</td><td>\$0</td><td>\$0</td><td>\$0</td><td>\$342</td><td>\$0</td></th<>	SNF-ICF	\$0	\$0	\$0	\$342	\$0
PERSONS 106 202 71 143 27 SLMB PERSONS 176 327 143 228 42 VENDOR VENDOR 176 176 176 176 176 176 176 176 176 176 176 176 176 176 176 176 176 176 176 176 176 176 176 176 176 176 176 176 176 176 176 176 176 176 176 176 176 176 176 176 176 176 176 176 176 176 176 176 176 176 176 176 176 176 176 176 176 176 176 176 176 176 176 176 176 176 176 176 176 176 176 176 176 176 176 176 176 176 176 <th< td=""><td>QMB</td><td></td><td></td><td></td><td></td><td></td></th<>	QMB					
PERSONS 176 327 143 228 42 VENDOR	PERSONS	106	202	71	143	27
PERSONS 176 327 143 228 42 VENDOR						
VENDOR VENDOR	SLMB					
	PERSONS	176	327	143	228	42
	VENDOR					
	PERSONS	170	266	174	160	110

### BUCHANAN CLAY DE KALB JACKSON PLATTE ### PLATTONS RECEIVED 127 232 4 968 8 ### PAPILACTIONS RECEIVED 15 194 2 417 3 ### APPILACTIONS REJECTED 15 32 0 161 2 ### APPILACTIONS REJECTED 15 32 0 161 2 ### APPILACTIONS REJECTED 15 32 0 161 2 ### APPILACTIONS PRODRING 128 230 7 1,003 8 ### APPILACTIONS PENDING 128 230 7 1,003 8 ### APPILACTIONS PERDING 140 25 6 114 1 1 1 1 1 1 1 1		KC	KC	KC	KC	KC
**** FAMILY MO HEALTHNET NON-FFM APPLICATIONS RECEIVED		-				
APPLICATIONS APPROVED 75 104 2 417 3 APPLICATIONS REJECTED 15 32 0 181 2 APPLICATIONS REJECTED 15 32 0 181 2 APPLICATIONS WITHORAWN 79 134 3 588 5 APPLICATIONS WITHORAWN 79 134 3 588 5 APPLICATIONS PERDING 128 230 7 1,000 8 ***FAMILY MO HEALTHNET FFM APPLICATIONS PERDING 2 2 206 2 206 2 2 206 2 2 APPLICATIONS REJECTED 2 2 65 2 206 2 2 APPLICATIONS REJECTED 14 25 0 111 1 1 1 1 1 1 APPLICATIONS REJECTED 14 25 0 111 1 1 1 1 1 1 1 1 1 1 1 1 1 1 1 1	*** FAMILY MO HEALTHNET NON-FFM					
APPLICATIONS REJECTED 15 32 0 181 2 APPLICATIONS WITHDRAWN 79 134 3 568 5 APPLICATIONS PENDING 128 230 7 1,003 8 ****FAMILY MO HEALTHIEF FIN	APPLICATIONS RECEIVED	127	232	4	963	89
APPLICATIONS WITHDRAWN 79 134 3 568 5 77 1,003 8 87 FAMILY MO HEALTHNET FFM APPLICATIONS RECEIVED APPLICATIONS RECEIVED APPLICATIONS RECEIVED APPLICATIONS REFROYED 23 65 2 206 2 APPLICATIONS REFROYED 24 17 0 34 APPLICATIONS REFROYED APPLICATIONS REFROYED 35 65 2 206 2 APPLICATIONS REFROYED APPLICATIONS REFROYED APPLICATIONS REFROYED APPLICATIONS PENDING APPLICATIONS A	APPLICATIONS APPROVED	75	104	2	417	31
APPLICATIONS PENDING 128 230 7 1,003 8 ****FAMILY MO HEALTHNET FFM APPLICATIONS RECEVED 2 2 17 0 34 APPLICATIONS RECEVED 2 2 17 0 34 APPLICATIONS RECEVED 1 2 17 0 34 APPLICATIONS APPROVED 2 17 0 34 APPLICATIONS WITHDRAWN 3 30 1 0 3 1 APPLICATIONS WITHDRAWN 3 1 30 1 1 03 1 APPLICATIONS FENDING 19 85 3 210 3 ****MO HEALTHNET FOR KIDS MO HEALTHNET FOR KIDS MO HEALTHNET FOR KIDS MONICHIP POVERTY CHILDREN 5,315 9,218 448 41,901 2,90 CHIP PREMUNIC MICHIDREN 360 938 48 2,791 33 MO HEALTHNET FOR FAMILIES PARENTS/CARETAKERS 1,608 2,440 103 11,887 78 APRICATIONAL MO HEALTHNET 1 1 1 1 1 1 1 1 1 1 1 1 1 1 1 1 1 1 1	APPLICATIONS REJECTED	15	32	0	181	24
*** FAMILY MO HEALTHNET FFM APPLICATIONS RECEIVED APPLICATIONS RECEIVED APPLICATIONS RECEIVED 23 65 2 206 2 APPLICATIONS PERFORMED 14 25 0 1114 1 APPLICATIONS REJECTED 14 25 0 1114 1 APPLICATIONS REJECTED 15 14 25 0 1114 1 APPLICATIONS WITHDRAWN 16 3 3 30 1 93 1 APPLICATIONS WITHDRAWN 17 19 85 3 210 AMO HEALTHNET FOR KIDS AND-HEALTHNET FOR KIDS AND-HEALTHNET FOR KIDS AND-HEALTHNET FOR KIDS AND-HEALTHNET FOR FAMILIES APPLICATIONS AND	APPLICATIONS WITHDRAWN	79	134	3	568	56
APPLICATIONS RECEIVED APPLICATIONS ARECEIVED APPLICATIONS APPROVED 2 17 0 34 APPLICATIONS REPROVED 2 17 0 34 APPLICATIONS RELECTED 14 25 0 1114 1 APPLICATIONS RELECTED 14 25 0 1114 1 APPLICATIONS RELECTED 15 25 0 1114 1 APPLICATIONS RELECTED 16 25 0 1114 1 APPLICATIONS RELECTED 17 0 34 APPLICATIONS RELECTED 18 3 3 210 3 APPLICATIONS PENDING 19 85 3 210 3 AMO HEALTHNET FOR KIDS NON-CHIP POVERTY CHILDREN 5,315 9,218 448 41,901 2,90 CHIP NO COST CHILDREN 24 68 3 243 2 CHIP PREMIUM CHILDREN 300 938 48 2,791 33 AMO HEALTHNET FOR FAMILES CHILDREN 301 303 4,561 166 26,167 1,37 TRANSITIONAL MO HEALTHNET APPRENT'S CARETAKERS 13 19 0 126 CHILDREN 32 44 2 387 1 TOTAL MHK/MHF/TMH AMOLIES ALONG APPLICATIONS APPROVED APPLICATION SHEELED APPROVED APPLICATION SHEELED APPROVED APPLICATION SHEELED APPROVED APPLICATIONS RELECTED O 16 50 4,817 32 SHOW ME HEALTHY BABIES PERSONS 68 978 50 4,817 32 ***MICC APPLICATIONS RELECTED O 0 16 APPLICATIONS RELECTED O 0 1 APPLICATIONS RELECTED O 0 0 0 ***WINGC APPLICATIONS RECEIVED O 0 0 0 ***WINGC APPLICATIONS RECEIVED O 0 0 0 O 0 0 ***WINGC ***REFUGEE ***REFUGEE ***REFUGEE ***REFUGEE ***REFUGEE O 0 0 0 O 0 0 O 0 0 O 0 0 O 0 0 O 0 0 O 0 0 O 0 0 0 O 0 0 0 O 0 0 0 0	APPLICATIONS PENDING	128	230	7	1,003	88
APPLICATIONS RECEIVED APPLICATIONS ARECEIVED APPLICATIONS APPROVED 2 17 0 34 APPLICATIONS REPROVED 2 17 0 34 APPLICATIONS RELECTED 14 25 0 1114 1 APPLICATIONS RELECTED 14 25 0 1114 1 APPLICATIONS RELECTED 15 25 0 1114 1 APPLICATIONS RELECTED 16 25 0 1114 1 APPLICATIONS RELECTED 17 0 34 APPLICATIONS RELECTED 18 3 3 210 3 APPLICATIONS PENDING 19 85 3 210 3 AMO HEALTHNET FOR KIDS NON-CHIP POVERTY CHILDREN 5,315 9,218 448 41,901 2,90 CHIP NO COST CHILDREN 24 68 3 243 2 CHIP PREMIUM CHILDREN 300 938 48 2,791 33 AMO HEALTHNET FOR FAMILES CHILDREN 301 303 4,561 166 26,167 1,37 TRANSITIONAL MO HEALTHNET APPRENT'S CARETAKERS 13 19 0 126 CHILDREN 32 44 2 387 1 TOTAL MHK/MHF/TMH AMOLIES ALONG APPLICATIONS APPROVED APPLICATION SHEELED APPROVED APPLICATION SHEELED APPROVED APPLICATION SHEELED APPROVED APPLICATIONS RELECTED O 16 50 4,817 32 SHOW ME HEALTHY BABIES PERSONS 68 978 50 4,817 32 ***MICC APPLICATIONS RELECTED O 0 16 APPLICATIONS RELECTED O 0 1 APPLICATIONS RELECTED O 0 0 0 ***WINGC APPLICATIONS RECEIVED O 0 0 0 ***WINGC APPLICATIONS RECEIVED O 0 0 0 O 0 0 ***WINGC ***REFUGEE ***REFUGEE ***REFUGEE ***REFUGEE ***REFUGEE O 0 0 0 O 0 0 O 0 0 O 0 0 O 0 0 O 0 0 O 0 0 O 0 0 0 O 0 0 0 O 0 0 0 0	*** FAMILY MO HEALTHNET FFM					
APPLICATIONS APPROVED 2 17 0 34 APPLICATIONS REJECTED 114 25 0 1114 1 1 APPLICATIONS WITHDRAWN 3 3 30 1 93 1 APPLICATIONS WITHDRAWN 3 3 30 1 93 1 APPLICATIONS WITHDRAWN 3 3 30 1 93 1 APPLICATIONS PENDING 19 85 3 210 3 MO HEALTHNET FOR KIDS NON-CHIP POVERTY CHILDREN 5,315 9,218 448 41,901 2,90 CHIP NO COST CHILDREN 24 68 3 243 2 CHIP PREMIUN CHILDREN 360 938 48 2,791 33 MO HEALTHNET FOR FAMILIES PARENT SICARETAKERS 1,608 2,440 103 11,887 78 CHILDREN 3,203 4,561 186 26,167 1,37 TRANSITIONAL MO HEALTHNET TARASITIONAL MO HEALTHNET PARENT SICARETAKERS 13 19 0 126 CHILDREN 32 44 2 367 1 TOTAL MIKIMHFITMH TOTAL MIKIMHFITMH FAMILIES 4,826 7,878 367 36,284 2,55 PARENT SICARETAKERS 1,621 2,499 103 12,013 78 CHILDREN 8,934 14,829 687 71,469 4,66 NEWBORNS CHILDREN 746 1,058 44 4,873 28 MPW MO HEALTHNET FOR PREG WOMEN 421 718 26 2,719 21 CHILDREN 746 1,058 44 4,873 28 MPW MO HEALTHNET FOR PREG WOMEN 421 718 26 2,719 21 TOTAL MIKIMHFITHH 361 587 32 2,407 17 UWHS PERSONS 688 978 50 4,817 32 SHOW ME HEALTHY BABIES PERSONS 68 68 978 50 4,817 32 SHOW ME HEALTHY BABIES PERSONS 69 12 0 0 166 PRESUMPTIVE ELIGIBILITY PERSONS 0 1 1 0 9 *** PRESONS 6 6 6 0 0 54 *** MICC APPLICATIONS RECEIVED 0 0 0 0 0 *** PRESONS 12 56 1 193 *** NEW REFULCATIONS RECEIVED 0 0 0 0 0 *** PRESONS 12 56 1 1 193 *** REFUGEE 1 1 1 1 1 1 1 1 1 1 1 1 1 1 1 1 1 1		23	65	2	206	28
APPLICATIONS REJECTED 14 25 0 114 1 1 APPLICATIONS REJECTED 14 25 0 1 14 9 3 1 1 93 1 1 93 1 1 93 1 1 93 1 1 93 1 1 93 1 1 93 1 1 94 85 3 3 210 3 3 210 3 3 210 3 3 210 3 3 210 3 3 210 3 3 210 3 3 210 3 3 210 3 3 210 3 3 210 3 3 210 3 3 210 3 3 210 3 3 210 3 3 210 3 3 210 3 3 210 3 3 210 3 3 210 3 3 210 3 3 210 3 3 210 3 3 210 3 3 210 3 3 210 3 3 210 3 3 210 3 3 210 3 3 210 3 3 210 3 3 210 3 3 210 3 3 210 3 3 210 3 3 210 3 3 210 3 3 210 3 3 210 3 3 210 3 3 210 3 3 210 3 3 210 3 3 210 3 3 210 3 3 210 3 3 210 3 3 210 3 3 210 3 3 210 3 3 210 3 3 210 3 3 210 3 3 210 3 3 210 3 3 210 3 3 210 3 3 210 3 3 210 3 3 210 3 3 210 3 3 210 3 3 210 3 3 210 3 3 210 3 3 210 3 3 210 3 3 210 3 3 210 3 3 210 3 3 210 3 3 210 3 3 210 3 3 210 3 3 210 3 3 210 3 3 210 3 3 210 3 3 210 3 3 210 3 3 210 3 3 210 3 3 210 3 3 210 3 3 210 3 3 210 3 3 210 3 3 210 3 3 210 3 3 210 3 3 210 3 3 210 3 3 210 3 3 210 3 3 210 3 3 210 3 3 210 3 3 210 3 3 210 3 3 210 3 3 210 3 3 210 3 3 210 3 3 210 3 3 210 3 3 210 3 3 210 3 3 210 3 3 210 3 3 210 3 3 210 3 3 210 3 3 210 3 3 210 3 3 210 3 3 210 3 3 210 3 3 210 3 3 210 3 3 210 3 3 210 3 3 210 3 3 210 3 3 210 3 3 210 3 3 210 3 3 210 3 3 210 3 3 210 3 3 210 3 3 210 3 3 210 3 3 210 3 3 210 3 3 210 3 3 210 3 3 210 3 3 210 3 3 210 3 3 210 3 3 210 3 3 210 3 3 210 3 3 210 3 3 210 3 3 210 3 3 210 3 3 210 3 3 210 3 3 210 3 3 210 3 3 3 210 3 3 210 3 3 210 3 3 210 3 3 210 3 3 210 3 3 210 3 3 210 3 3 210 3 3 210 3 3 210 3 3 210 3 3 210 3 3 210 3 3 210 3 3 210 3 3 210 3 3 210 3 3 210 3 3 210 3 3 210 3 3 210 3 3 210 3 3 210 3 3 3 210 3 3 3 210 3 3 3 3 3 3 3 3 3 3 3 3 3 3 3 3 3 3 3						8
APPLICATIONS WITHORAWN 3	APPLICATIONS REJECTED					13
APPLICATIONS PENDING 19 85 3 210 3 MOHEALTHNET FOR KIDS NON-CHIP POVERTY CHILDREN 5,315 9,218 448 41,901 2,90 CHIP NO COST CHILDREN 24 68 3 243 2 CHIP PREMIUM CHILDREN 360 938 48 2,791 33 MOHEALTHNET FOR FAMILIES PARENTISCARETAKERS 1,608 2,440 103 11,887 76 CHILDREN 3,203 4,561 186 26,167 1,37 TRANSITIONAL MO HEALTHNET 76 FAMILIES 1 1 1 1 1 1 1 1 1 1 1 1 1 1 1 1 1 1 1	APPLICATIONS WITHDRAWN					16
NON-CHIP POVERTY CHILDREN	APPLICATIONS PENDING	19		3	210	36
NON-CHIP POVERTY CHILDREN	MO HEALTHNET FOR KIDS					
CHIP NO COST CHILIDREN 24 68 3 243 2 CHIP PREMIUM CHILDREN 360 938 48 2,791 33 MO HEALTHNET FOR FAMILIES PARENTS/CARETAKERS 1,608 2,440 103 11,887 78 CHILDREN 3,203 4,561 186 26,167 1,37 TRANSITIONAL MO HEALTHNET PARENTS/CARETAKERS 13 19 0 126 CHILDREN 32 44 2 387 1 TOTAL MHKMHFITMH FAMILIES 4,826 7,878 367 36,284 2,55 PARENTS/CARETAKERS 1,621 2,459 103 12,013 78 CHILDREN 8,934 14,829 687 71,489 4,66 NEWBORNS CHILDREN 746 1,058 44 4,873 28 MPW MO HEALTHNET FOR PREG WOMEN 421 718 26 2,719 21 WHY MO HEALTHNET FOR PREG WOMEN 421 718 26 2,719 21 WHY MO HEALTHNET FOR PREG WOMEN 421 718 26 2,719 21 WHY SEPERSONS 688 978 50 4,817 32 SHOW ME HEALTHY BABIES PERSONS 689 978 50 4,817 32 SHOW ME HEALTHY BABIES PERSONS 669 0 78 50 4,817 32 SHOW ME HEALTHY BABIES PERSONS 6 6 6 0 0 54 *** BCCT PERSONS 6 6 6 0 0 54 *** BCCT PERSONS 6 6 6 0 0 54 *** PECT UNITS APPLICATIONS PERSONS 1 1 1 1 1 1 1 1 1 1 1 1 1 1 1 1 1 1 1		E 045	0.040	440	44.004	0.004
CHIP PREMIUM CHILDREN 360 938 48 2,791 33 MO HEALTHNET FOR FAMILIES PARENTS/CARETAKERS 1,008 2,440 103 11,867 78 CHILDREN 3,203 4,561 186 26,167 1,37 TRANSITIONAL MO HEALTHNET PARENTS/CARETAKERS 13 19 0 126 CHILDREN 32 44 2 387 1 TOTAL MHK/MHF/TIMH TOTAL MHK/MHF/TIMH FAMILIES 4,826 7,878 367 36,284 2,55 ARENTS/CARETAKERS 1,021 2,459 103 12,013 78 CHILDREN 8,934 14,829 687 71,489 4,66 CHILDREN 8,934 14,829 687 71,489 4,66 NEWBORNS CHILDREN 746 1,058 44 4,873 28 MPW MPW MPW MOHEALTHNET FOR PREG WOMEN 421 718 26 2,719 21 EXTENDED WOMEN'S HEALTH 361 587 32 2,407 17 UWHS PERSONS 688 978 50 4,817 32 SHOW ME HEALTHY BABIES FERSONS 62 126 0 801 63 FERSONS 64 74 74 75 76 76 76 77 77 78 78 78 78 78		· · · · · · · · · · · · · · · · · · ·			,	
MO HEALTHNET FOR FAMILIES						
PARENTS/CARETAKERS	CHIP PREMIONI CHILDREN	360	938	48	2,791	338
CHILDREN 3,203 4,561 186 26,167 1,37 TRANSITIONAL MO HEALTHNET PARENTS/CARETAKERS 13 19 0 126 CHILDREN 32 44 2 387 1 TOTAL MIK/MIF/TIMH TOTAL MIK/MIF/TIMH ABMILIES 4,826 7,878 367 36,284 2,55 PARENTS/CARETAKERS 1,621 2,459 103 12,013 78 CHILDREN 8,934 14,829 687 71,489 4,66 NEWBORNS CHILDREN 746 1,058 44 4,873 28 MPW M MO HEALTHNET FOR PREG WOMEN 421 718 26 2,719 21 EXTENDED WOMEN'S HEALTH 361 587 32 2,407 17 UWHS PERSONS 688 978 50 4,817 32 SHOW ME HEALTHY BABIES PERSONS 62 126 0 801 66 *** BCCT PERSONS 62 126 0 801 66 *** BCCT PRESONS 6 6 6 0 54 *** BCCT PRESONS 6 6 6 0 54 *** MHCC APPLICATIONS RECEIVED 2 3 0 166 APPLICATIONS RECEIVED 1 193 APPLICATIONS PERSONS 1 193 *** PERSONS 1 2 0 1 13 APPLICATIONS PERSONS 1 1 193 *** REFUGEE APPLICATIONS RECEIVED 0 0 0 0 0 0 0 0 0 0 0 0 0 0 0 0 0 0 0	MO HEALTHNET FOR FAMILIES					
TRANSITIONAL MO HEALTHNET PARENTS/CARETAKERS 13 19 0 126 CHILDREN 32 44 2 387 1 TOTAL MHK/MHF/TMH FAMILIES 4,826 7,878 367 36,284 2,55 CHILDREN 8,934 14,829 687 71,489 4,66 NEWBORNS CHILDREN 746 1,058 44 4,873 28 MPW MO HEALTHNET FOR PREG WOMEN 421 718 26 2,719 21 EXTENDED WOMEN'S HEALTH 361 587 32 2,407 17 UWHS PERSONS 688 978 50 4,817 32 SHOW ME HEALTHY BABIES FPERSONS 62 126 0 801 66 **** BCCT PERSONS 62 126 0 801 65 **** BCCT PERSONS 6 6 6 6 0 54 ***** MHCC APPLICATIONS RECEIVED 2 3 0 16 APPLICATIONS REJECTED 0 0 0 12 APPLICATIONS REJECTED 0 0 0 12 APPLICATIONS REJECTED 0 0 0 12 APPLICATIONS REJECTED 0 0 0 0 2 APPLICATIONS REJECTED 0 0 0 0 0 0 **** REFUGEE APPLICATIONS REJECTED 0 0 0 0 0 0 0 0 **** REFUGEE APPLICATIONS RECEIVED 0 0 0 0 0 0 0 0 0 0 **** REFUGEE APPLICATIONS RECEIVED 0 0 0 0 0 0 0 0 0 0 0 0 0 0 0 0 0 0 0	-	1,608	2,440		11,887	780
PARENTS/CARETAKERS 13 19 0 126 CHILDREN 32 44 2 387 1 TOTAL MHK/MHF/TMH FAMILIES 4,826 7,878 367 36,284 2,55 PARENTS/CARETAKERS 1,621 2,459 103 12,013 78 CHILDREN 8,934 14,829 687 71,489 4,66 NEWBORNS CHILDREN 746 1,058 44 4,873 28 MPW MO HEALTHNET FOR PREG WOMEN 421 718 26 2,719 21 EXTENDED WOMEN'S HEALTH 361 587 32 2,407 17 UWHS PERSONS 688 978 50 4,817 32 SHOW ME HEALTHY BABIES PERSONS 62 126 0 801 66 "**BCCT PERSONS 6 6 6 0 54 "**PERSONS 6 6 6 0 54 "**PERSONS 6 6 6 0 54 "**PERSONS 6 6 6 0 0 54 "**PERSONS 6 6 6 0 0 13 APPLICATIONS RECEIVED 0 0 1 0 13 APPLICATIONS REJECTED 0 0 0 0 0 0 0 0 "**REFUGEE APPLICATIONS REJECTED 0 0 0 0 0 0 0 "**REFUGEE APPLICATIONS RECEIVED 0 0 0 0 0 0 0 "**REFUGEE APPLICATIONS RECEIVED 0 0 0 0 0 0 0 "**REFUGEE APPLICATIONS RECEIVED 0 0 0 0 0 0 0 0 "**REFUGEE APPLICATIONS RECEIVED 0 0 0 0 0 0 0 0 "**REFUGEE APPLICATIONS RECEIVED 0 0 0 0 0 0 0 0 0 "**REFUGEE APPLICATIONS RECEIVED 0 0 0 0 0 0 0 0 0 "**REFUGEE APPLICATIONS RECEIVED 0 0 0 0 0 0 0 0 0 0 "**REFUGEE APPLICATIONS RECEIVED 0 0 0 0 0 0 0 0 0 0 "**REFUGEE APPLICATIONS RECEIVED 0 0 0 0 0 0 0 0 0 0 0 0 0 0 0 0 0 0 0	CHILDREN	3,203	4,561	186	26,167	1,379
CHILDREN 32	TRANSITIONAL MO HEALTHNET					
CHILDREN 32 44 2 387 1 TOTAL MHK/MHF/TMH FAMILIES 4,826 7,878 367 36,284 2,55 PARENTS/CARETAKERS 1,621 2,459 103 12,013 78 CHILDREN 8,934 14,829 687 71,489 4,66 NEWBORNS CHILDREN 746 1,058 44 4,873 28 MPW MO HEALTHNET FOR PREG WOMEN 421 718 26 2,719 21 EXTENDED WOMEN'S HEALTH 381 587 32 2,407 177 UWHS PERSONS 688 978 50 4,817 32 SHOW ME HEALTHY BABIES PERSONS 62 126 0 801 6 **** BCCT** PERSONS 42 20 0 165 PRESUMPTIVE ELIGIBILITY PERSONS 0 1 0 9 **** PEF FOR KIDS 6 6 6 0 54 **** PHE FOR KIDS 6 6 6 0 54 **** PHE FOR KIDS 6 6 6 0 54 **** PHE FOR KIDS 7 1 0 13 APPLICATIONS REJECTED 0 1 0 13 APPLICATIONS REJECTED 0 1 0 13 APPLICATIONS PENDING 0 2 0 1 **** PERSONS 1 1 1 1 1 1 1 1 1 1 1 1 1 1 1 1 1 1 1	PARENTS/CARETAKERS	13	19	0	126	7
FAMILIES	CHILDREN					19
FAMILIES	TOTAL MILLU/MILLE/TRALL					
PARENTS/CARETAKERS 1,621 2,459 103 12,013 78 CHILDREN 8,934 14,829 687 71,489 4,66 NEWBORNS CHILDREN 746 1,058 44 4,873 28 MPW MO HEALTHNET FOR PREG WOMEN 421 718 26 2,719 21 EXTENDED WOMEN'S HEALTH 361 587 32 2,407 17 UWHS PERSONS 688 978 50 4,817 32 SHOW ME HEALTHY BABIES PERSONS 62 126 0 801 66 **** BCCT PERSONS 42 20 0 165 PRESUMPTIVE ELIGIBILITY PERSONS 0 1 0 9 *******PE FOR KIDS 6 6 6 0 54 ********MHCC APPLICATIONS RECEIVED 2 3 3 0 16 APPLICATIONS RECEIVED 0 0 13 APPLICATIONS PENDING 0 2 0 1 PERSONS 12 58 1 193 *****REFUGEE APPLICATIONS PENDING 0 0 0 0 0 0 ******REFUGEE APPLICATIONS RECEIVED 0 0 0 0 0 0 0 ***********REFUGEE APPLICATIONS RECEIVED 0 0 0 0 0 0 0 ***********************		4.000	7.070	007	00.004	0.554
CHILDREN 8,934		, , , , , , , , , , , , , , , , , , , ,	,		,	
NEWBORNS CHILDREN 746 1,058 44 4,873 28 MPW MO HEALTHNET FOR PREG WOMEN 421 718 26 2,719 21 EXTENDED WOMEN'S HEALTH 361 587 32 2,407 17 UWHS PERSONS 688 978 50 4,817 32 SHOW ME HEALTHY BABIES PERSONS 62 126 0 801 6 **** BCCT PERSONS 42 20 0 165 PRESUMPTIVE ELIGIBILITY PERSONS 0 1 0 9 **** PE FOR KIDS 6 6 6 0 54 **** MHCC APPLICATIONS RECEIVED APPLICATIONS PENDING 0 2 APPLICATIONS RECEIVED 4 PERSONS 12 58 1 193 **** REFUGEE APPLICATIONS RECEIVED 0 0 0 0 0 0 0 0 0 0 0 0 0 0 0 0 0 0 0		,	,			4,664
MPW		,,,,,,	,		,	.,
MPW MO HEALTHNET FOR PREG WOMEN	NEWBORNS					
MO HEALTHNET FOR PREG WOMEN 421 718 26 2,719 21 EXTENDED WOMEN'S HEALTH 361 587 32 2,407 17 17 17 17 18 19 19 19 19 19 19 19 19 19 19 19 19 19	CHILDREN	746	1,058	44	4,873	285
MO HEALTHNET FOR PREG WOMEN 421 718 26 2,719 21 EXTENDED WOMEN'S HEALTH 361 587 32 2,407 17 17 17 17 18 19 19 19 19 19 19 19 19 19 19 19 19 19	MPW					
EXTENDED WOMEN'S HEALTH 361 587 32 2,407 17 UWHS PERSONS 688 978 50 4,817 32 SHOW ME HEALTHY BABIES PERSONS 62 126 0 801 6 **** BCCT PERSONS 42 20 0 165 PRESUMPTIVE ELIGIBILITY PERSONS 0 1 0 9 ***** PE FOR KIDS 6 6 6 0 54 ***** MHCC APPLICATIONS RECEIVED 2 3 0 16 APPLICATIONS REJECTED 0 0 0 13 APPLICATIONS PENDING 0 2 0 1 PERSONS 1 2 58 1 193 **** REFUGEE APPLICATIONS RECEIVED 0 0 0 0 0 0 ***** REFUGEE APPLICATIONS RECEIVED 0 0 0 0 0 0 0 0 0 0 0 0 0 0 0 0 0 0 0		421	718	26	2 719	210
PERSONS 688 978 50 4,817 32	EXTENDED WOMEN'S HEALTH					173
PERSONS 688 978 50 4,817 32						
SHOW ME HEALTHY BABIES PERSONS 62 126 0 801 6						
PERSONS 62	PERSONS	688	978	50	4,817	323
*** BCCT PERSONS 42 20 0 165 PRESUMPTIVE ELIGIBILITY PERSONS 0 1 0 9 **** PE FOR KIDS 6 6 6 0 54 **** MHCC APPLICATIONS RECEIVED 2 3 0 16 APPLICATIONS APPROVED 2 1 0 13 APPLICATIONS REJECTED 0 0 0 0 2 APPLICATIONS PENDING 0 2 0 1 PERSONS 12 58 1 193 **** REFUGEE APPLICATIONS RECEIVED 0 0 0 0 0 0	SHOW ME HEALTHY BABIES					
PERSONS 42 20 0 165 PRESUMPTIVE ELIGIBILITY PERSONS 0 1 0 9 **** PE FOR KIDS 6 6 0 54 **** MHCC 3 0 16 APPLICATIONS RECEIVED 2 3 0 16 APPLICATIONS APPROVED 2 1 0 13 APPLICATIONS REJECTED 0 0 0 2 APPLICATIONS PENDING 0 2 0 1 PERSONS 12 58 1 193 **** REFUGEE APPLICATIONS RECEIVED 0 0 0 0 0	PERSONS	62	126	0	801	64
PERSONS 42 20 0 165 PRESUMPTIVE ELIGIBILITY PERSONS 0 1 0 9 **** PE FOR KIDS 6 6 0 54 **** MHCC 3 0 16 APPLICATIONS RECEIVED 2 3 0 16 APPLICATIONS APPROVED 2 1 0 13 APPLICATIONS REJECTED 0 0 0 2 APPLICATIONS PENDING 0 2 0 1 PERSONS 12 58 1 193 **** REFUGEE APPLICATIONS RECEIVED 0 0 0 0 0	*** PCCT					
PRESUMPTIVE ELIGIBILITY PERSONS 0 1 0 9 **** PE FOR KIDS 6 6 6 0 54 **** MHCC APPLICATIONS RECEIVED 2 3 0 16 APPLICATIONS REJECTED 0 0 0 13 APPLICATIONS REJECTED 0 0 0 1 PERSONS 12 58 1 193 **** REFUGEE APPLICATIONS RECEIVED 0 0 0 0 0		42	20	0	165	9
**** MHCC APPLICATIONS RECEIVED	PRESUMPTIVE ELIGIBILITY PERSONS					0
**** MHCC APPLICATIONS RECEIVED						
APPLICATIONS RECEIVED 2 3 0 16 APPLICATIONS APPROVED 2 1 0 13 APPLICATIONS REJECTED 0 0 0 2 APPLICATIONS PENDING 0 2 0 1 PERSONS 12 58 1 193 **** REFUGEE APPLICATIONS RECEIVED 0 0 0 0 0	*** PE FOR KIDS	6	6	0	54	1
APPLICATIONS RECEIVED 2 3 0 16 APPLICATIONS APPROVED 2 1 0 13 APPLICATIONS REJECTED 0 0 0 2 APPLICATIONS PENDING 0 2 0 1 PERSONS 12 58 1 193 **** REFUGEE APPLICATIONS RECEIVED 0 0 0 0 0	*** MHCC					
APPLICATIONS APPROVED 2 1 0 13 APPLICATIONS REJECTED 0 0 0 2 APPLICATIONS PENDING 0 2 0 1 PERSONS 12 58 1 193 **** REFUGEE APPLICATIONS RECEIVED 0 0 0 0 0	APPLICATIONS RECEIVED	2	3	0	16	0
APPLICATIONS REJECTED 0 0 0 2 APPLICATIONS PENDING 0 2 0 1 PERSONS 12 58 1 193 *** REFUGEE APPLICATIONS RECEIVED 0 0 0 0	APPLICATIONS APPROVED					0
APPLICATIONS PENDING 0 2 0 1 PERSONS 12 58 1 193 *** REFUGEE APPLICATIONS RECEIVED 0 0 0 0	APPLICATIONS REJECTED					0
PERSONS 12 58 1 193 **** REFUGEE APPLICATIONS RECEIVED 0 0 0 0	APPLICATIONS PENDING				1	0
APPLICATIONS RECEIVED 0 0 0	PERSONS	12	58		193	6
APPLICATIONS RECEIVED 0 0 0	*** DECLICE					
			^	^	^	
	APPLICATIONS RECEIVED APPLICATIONS APPROVED	0	0			0

TABLE 9 MO HEALTHNET ELIGIBILITY BY REGION AND COUNTY FOR SEPTEMBER 2018

	KC .	VC.	VC.	KC	KC
	KC BUCHANAN	KC CLAY	KC DE KALB	KC JACKSON	KC PLATTE
*** REFUGEE (CONTINUED)	BOOTHWAI	OL/(I	DE TALES	5/10/1001 1	TEATTE
APPLICATIONS REJECTED	0	0	0	0	0
APPLICATIONS PENDING	0	0	0	0	0
CASES	2	0	0	13	0
PERSONS	2	0	0	13	0
TOTAL PAYMENTS	\$272	\$0	\$0	\$680	\$0
*** SSI ONLY					
PERSONS	1	0	0	1	0
LINGONO	'	J	Ü	'	
*** SSI-SP					
PERSONS	0	0	0	1	0
TOTAL PAYMENTS	\$0	\$0	\$0	\$82	\$0
*** SP ONLY					
PERSONS	0	0	0	2	0
TOTAL PAYMENTS	\$0	\$0	\$0	\$102	\$0
*** MHABD					
APPLICATIONS RECEIVED	241	251	10	1 471	90
APPLICATIONS APPROVED	105	103	18 7	1,471 681	37
APPLICATIONS REJECTED	146	175	4	938	56
APPLICATIONS PENDING	250	265	18	1,317	81
AFFLICATIONS FEIDLING	250	200	10	1,317	01
BLIND PENSION					
PERSONS	36	89	6	437	18
PAYMENTS	\$27,000	\$66,750	\$4,500	\$327,750	\$13,500
SUPPLEMENTAL AID TO THE BLIND	13	24	1	147	2
PERSONS	7,129	15,475	750	90,840	828
PAYMENTS	+				
SPENDDOWN					
PERSONS	353	557	28	2,137	118
NON-SPENDDOWN	-				
PERSONS	2,757	2,934	224	17,455	732
LINGSING	2,707	2,004	22-1	17,400	702
TICKET-TO-WORK					
NON-PREMIUM PERSONS	4	5	1	24	1
PREMIUM PERSONS	28	51	2	155	24
NURSING CARE					
TOTAL PERSONS	145	194	31	516	94
RCF-II	78	175	29	379	50
RCF-I	67	18	2	82	44
SNF-ICF	0	1	0	55	0
TOTAL PAYMENTS	\$36,251	\$63,031	\$10,330	\$160,068	\$24,604
RCF-II	\$24,252	\$59,133	\$9,918	\$122,656	\$15,621
RCF-I	\$11,999	\$3,556	\$412	\$15,550	\$8,983
SNF-ICF	\$0	\$342	\$0	\$21,862	\$0
QMB	+				
PERSONS	230	329	36	1,567	72
	200	020		1,001	
SLMB					
PERSONS	424	570	53	2,543	151
VENDOR					
PERSONS	458	620	94	3,675	274
. 2.30110	400	020	34	3,073	214

TABLE 9 MO HEALTHNET ELIGIBILITY BY REGION AND COUNTY FOR SEPTEMBER 2018

	0.71	OTI	O.T.I	O.T.I	O.T.I	
	STL FRANKLIN	STL JEFFERSON	STL ST CHARLES	STL ST LOUIS COUNTY	STL ST LOUIS CITY	UNKNOWN
*** FAMILY MO HEALTHNET NON-FFM	FRANKLIN	JEFFERSON	31 CHARLES	31 LOUIS COUNTY	31 LOUIS CIT F	UNKNOWN
APPLICATIONS RECEIVED	108	207	217	870	420	57
APPLICATIONS APPROVED	47	95	96	392	200	7
APPLICATIONS REJECTED	22	37	33	113	39	10
APPLICATIONS WITHDRAWN	64	127	109	483	264	6
APPLICATIONS PENDING	130	213	246	859	374	86
*** FAMILY MO UEAL TUNET FEM						
*** FAMILY MO HEALTHNET FFM	24	00	400	050	7.4	00
APPLICATIONS APPROVED	34	69	100	250	74	93
APPLICATIONS APPROVED APPLICATIONS REJECTED	3	9	23	49	9	0 86
APPLICATIONS WITHDRAWN	15 9	32 37	54 61	145 132	29	5
APPLICATIONS WITHDRAWN APPLICATIONS PENDING	33	73	85	231	59	287
APPLICATIONS PENDING	აა	/3	65	231	59	201
MO HEALTHNET FOR KIDS						
NON-CHIP POVERTY CHILDREN	5,145	9,568	9,968	42,885	21,333	13
CHIP NO COST CHILDREN	38	53	59	270	61	0
CHIP PREMIUM CHILDREN	421	922	1,133	3,183	797	0
MO HEALTHNET FOR FAMILIES						
PARENTS/CARETAKERS	1,458	2,962	2,540	11.149	6,776	11
CHILDREN	2,446	4,814	4,613	23,245	-, -	13
OTHEDIXEN	2,440	4,014	4,013	23,243	13,172	13
TRANSITIONAL MO HEALTHNET						
PARENTS/CARETAKERS	13	23	21	114	68	0
CHILDREN	23	59	34	302	184	1
TOTAL MHK/MHF/TMH						
FAMILIES	4,343	8,657	8.699	36,911	19,445	3
PARENTS/CARETAKERS	1,471	2,985	2,561	11,263		11
CHILDREN	8,073	15,416	15,807	69.885	·	27
	0,0.0	,		33,333	0.,0	
NEWBORNS						
CHILDREN	589	1,249	956	5,010	2,942	2
MPW						
MO HEALTHNET FOR PREG WOMEN	25.4	7.47	605	0.400	4.070	
EXTENDED WOMEN'S HEALTH	354	747	605	3,132	1,679	4
EXTENDED WOMEN'S HEALTH	331	614	565	2,589	1,400	2
uwhs						
PERSONS	581	1,307	1,204	6,569	4,001	2
SHOW ME HEALTHY BABIES						
PERSONS	22	44	129	513	242	0
*** BCCT						
PERSONS	34	40	48	333	245	0
PRESUMPTIVE ELIGIBILITY PERSONS	0	3	5	9		0
*** PE FOR KIDS	14	1	8	90	105	0
*** MHCC						
APPLICATIONS RECEIVED	0	6	1	13	2	0
APPLICATIONS APPROVED	0	6	1	13		0
APPLICATIONS REJECTED	0	0	0			0
APPLICATIONS PENDING	0	0	0	0	0	0
PERSONS	9	31	17	178	39	0
*** PETIOE						
*** REFUGEE APPLICATIONS RECEIVED			^	^		
APPLICATIONS RECEIVED APPLICATIONS APPROVED	0	0	0			0

TABLE 9 MO HEALTHNET ELIGIBILITY BY REGION AND COUNTY FOR SEPTEMBER 2018

	0.71	0.71	071	271	0.71	
	STL	STL	STL	STL ST LOUIS COUNTY	STL	LINIKNIOWNI
*** REFUGEE (CONTINUED)	FRANKLIN	JEFFERSON	ST CHARLES	ST LOUIS COUNTY	ST LOUIS CITY	UNKNOWN
APPLICATIONS REJECTED	0	0	0	0	0	0
APPLICATIONS PENDING	0	0			0	0
CASES	0	0	0		7	0
PERSONS	0	0	0		8	0
TOTAL PAYMENTS	\$0	\$0	\$0		\$136	\$0
TOTAL PATIVILINIS	φυ	ΦΟ	φυ	\$130	φ130	φυ
*** SSI ONLY						
PERSONS	0	2	0	2	18	0
				_		
*** SSI-SP						
PERSONS	0	0	1	4	4	0
TOTAL PAYMENTS	\$0	\$0	\$110		\$103	\$0
	40	Ψ	4.1.0	\$100	ψ.σσ	Ψ.
*** SP ONLY						
PERSONS	0	0	0	0	1	0
TOTAL PAYMENTS	\$0	\$0			\$63	\$0
	\$ 0	Ψ0	Ψ0	Ψ	\$30	Ψ0
*** MHABD						
APPLICATIONS RECEIVED	167	298	313	1,636	1,268	0
APPLICATIONS APPROVED	76	119	126	887	781	0
APPLICATIONS REJECTED	79	162	158	852	498	0
APPLICATIONS PENDING	163	278	334	1,457	978	0
	100	2.0	551	1,101	0.0	J
BLIND PENSION						
PERSONS	31	64	77	438	218	0
PAYMENTS	\$23,250	\$48,000	\$57,750	\$328,500	\$163,500	\$0
1741ME1419	Ψ20,200	Ψ-10,000	φοι,του	ψ020,000	ψ100,000	ΨΟ
SUPPLEMENTAL AID TO THE BLIND	13	29	20	150	88	0
PERSONS	7,197	18,571	11,454	94,862	53,098	0
PAYMENTS	.,		,	0 1,002	33,333	
SPENDDOWN						
PERSONS	282	614	649	2,635	1,654	0
				_,,,,,	.,	
NON-SPENDDOWN						
PERSONS	2,064	3,724	3,410	18,138	16,105	12
	_,	-,	5,	10,100	,	
TICKET-TO-WORK						
NON-PREMIUM PERSONS	5	2	15	26	14	0
PREMIUM PERSONS	23	39		211	91	1
	20		01	211	0.1	
NURSING CARE						
TOTAL PERSONS	132	314	128	309	618	0
RCF-II	79	186			513	0
RCF-I	53	128			95	0
SNF-ICF	0	0	6			0
TOTAL PAYMENTS	\$37,600	\$88,969	\$38,938		\$194,318	\$0
RCF-II	\$26,706	\$62,622	\$31,527			\$0
RCF-I	\$10,894	\$26,347	\$5,261	\$16,230		\$0
SNF-ICF	\$0	\$0			\$3,420	\$0
-	\$0	Ψ0	Ψ2,100	Ψ-1,000	ΨΟ, 120	ΨΟ
QMB						
PERSONS	231	414	347	1,424	964	1
	201	114	<u> </u>	1,121	554	
SLMB						
PERSONS	512	704	608	2,405	1,485	2
	5.2	. 5 1	230	2, 100	1,130	
VENDOR						
PERSONS	441	1,049	805	5,657	2,532	0
		1,010	550	0,007	2,002	

TABLE 10 FAMILY MO HEALTHNET APPLICATIONS - NON FFM SEPTEMBER 2018

								DAYS FOR A	APPLICATION I	RESOLUTION		
		#	#	#	#	PERCENT	TOTAL	15 DAYS	16-30	OVER 30		AVERAGE
NIM DECION	ATCHICON	RECEIVED	_	WITHDRAWN			RESOLVED	OR LESS	DAYS 0	DAYS	30 DAYS	DAYS
NW REGION	CALDWELL	5 10	0 5	3 8	3	40.0% 18.8%	5 16	2 5	4	3 7	60.0% 43.8%	37 29
	CARROLL	11	5	1	1	14.3%	7	3	1	3		123
	CARROLL	114	62	56	16	11.9%	134	45	24	65		66
-	CHARITON	12	1	8	0	0.0%	9	6	1	2	22.2%	19
	CLINTON	21	11	9		4.8%	21	11	3		33.3%	35
	COOPER	19	11	7	2	10.0%	20	6	3		55.0%	72
	DAVIESS	13	7	7	0		14	9	1	4	28.6%	
	GENTRY	9	7	6	0	0.0%	13	5	0	8	61.5%	
	GRUNDY	18	12	2	3	17.6%	17	8	1	8	47.1%	
	HARRISON	10	3	6	1	10.0%	10	4	1	5	50.0%	43
	HOLT	3	2	2	0	0.0%	4	0	0	4	100.0%	47
	JOHNSON	52	23	29	14	21.2%	66	22	8	36	54.5%	55
	LAFAYETTE	35	13	21	6	15.0%	40	13	6	21	52.5%	63
	LINN	16	5	8	2	13.3%	15	9	1	5	33.3%	23
	LIVINGSTON	14	7	12	2	9.5%	21	7	3	11	52.4%	138
	MERCER	3	3	3	0	0.0%	6	2	1	3		29
	NODAWAY	16	10		1	6.3%	16	8	0		50.0%	33
	PETTIS	60	29	40	6	8.0%	75	27	10			50
	PUTNAM	2	1	1	1	33.3%	3	2	1	0		18
	RAY	28	21	12	3	8.3%	36	16	7	13		59
	SALINE	33	15	24	4	9.3%	43	12	10		48.8%	68
	SULLIVAN	13	5	3		33.3%	12	3	2	7	58.3%	37
	WORTH	2	1	2	0	0.0%	3	2	0	1	33.3%	22
NE DECION	NW TOTAL	519	259	275	72	11.9%	606	227	88 7	291	48.0%	57
NE REGION	ADAIR AUDRAIN	33 40	14 17	9	6	20.7% 7.7%	29 39	10 19	5	12 15	41.4% 38.5%	31 26
	BOONE	133	78	59	24	14.9%	161	48	28	85		47
	CALLAWAY	42	26	22	5	9.4%	53	18	10	25		73
	CLARK	6	6	1	3		10	0	2	8		273
	COLE	73	46	43	9		98	38	12	48		59
	GASCONADE	9	7	4	0		11	5	12	5		94
	HOWARD	13	5	5	<u> </u>	16.7%	12	2	2			49
	KNOX	3	1	1	1	33.3%	3	1	1	1	33.3%	32
	LEWIS	10	8	2	2			6	3	3		
	LINCOLN	52	30	33	5			24	7	37	54.4%	40
	MACON	12	10	8	2	10.0%	20	8	4	8	40.0%	30
	MARION	38	22	14	2	5.3%	38	19	5	14	36.8%	25
	MONITEAU	16	9	7	2	11.1%	18	1	3	14	77.8%	135
	MONROE	11	8	4	0	0.0%	12	3	1	8	66.7%	78
	MONTGOMERY	12	10		2	12.5%			2	7	43.8%	
	OSAGE	8	7	3					3			
	PIKE	21	12		2	9.5%		7	5			
	RALLS	7	11	7	1	5.3%			1	10		
	RANDOLPH	33	19		10				12			
	SCHUYLER SCOTI AND	7	5	2		12.5%		1	1	6		
	SCOTLAND	7	2	4	0	0.070		3	2	1	16.7%	
	SHELBY	9	4	20 20	1	14.3%		2	3			
	WARREN NE TOTAL	31 626	13 370		3 86	8.3% 11.4%	36 757	15 261	5 125	16 371	44.4% 49.0%	
SE REGION	BOLLINGER	18	8				19	261	125	8		
SE KEGION	BUTLER	68	38			9.9%	71	23	16			
<u> </u>	CAPE GIRARDEAU	69	36			12.6%	87	30	10		54.0%	
	CARTER	4	4	6					0			
	CRAWFORD	28	14	16				12	5			
	DENT	16	16						5			
	DUNKLIN	56	33					27	9			
	HOWELL	52	35					26	11	39		
	IRON	18	11	7				5	5			
	MADISON	12	15			4.2%		7	2			
	MARIES	8	5			9.1%		6	3			

TABLE 10 FAMILY MO HEALTHNET APPLICATIONS - NON FFM SEPTEMBER 2018

	DAYS FOR APPLICATION RESOLUTION											
		#	#	#	#	PERCENT	TOTAL	15 DAYS	16-30	OVER 30		AVERAGE
SE REGION	MISSISSIPPI	RECEIVED 18	APPROVED 15	WITHDRAWN 8	REJECTED 1	REJECTED 4.2%	RESOLVED 24	OR LESS 13	DAYS 2	DAYS 9	30 DAYS 37.5%	DAYS 25
	NEW MADRID	23	14	9	3	11.5%	26	9	2	15		
	OREGON	15	13	5	5	21.7%	23	4	2	17	73.9%	1
	PEMISCOT	32	16	14	3	9.1%	33	14	5	14	42.4%	
	PERRY	18	6	9	4	21.1%	19	9	5	5		_
	PHELPS	56	24	29	7	11.7%	60	16	10	34		
	PULASKI	60	30	25	13	19.1%	68	14	13	41	60.3%	
	REYNOLDS	2	3 14	4	1	12.5%	8	3	7	5		
	RIPLEY ST FRANCOIS	23 84	40	16 52	6 5	16.7% 5.2%	36 97	6 40	9	23 48	63.9% 49.5%	59 48
	STE GENEVIEVE	12	11	12	3	11.5%	26	7	3	16		
	SCOTT	61	32	33	7	9.7%	72	22	13	37	51.4%	68
	SHANNON	10	7	5	4	25.0%	16	6	1	9	56.3%	35
	STODDARD	45	21	23	5	10.2%	49	18	9	22	44.9%	30
	TEXAS	47	19	18	8	17.8%	45	17	9	19	42.2%	67
	WASHINGTON	27	19	11	5	14.3%	35	10	5	20		
	WAYNE	21	10	13	1	4.2%	24	10	5	9		27
	WRIGHT	28	17	18	2	5.4%	37	14	3	20		70
SW REGION	SE TOTAL BARRY	931 48	526 26	491 21	133 5	11.6% 9.6%	1,150 52	391 21	171 6	588 25	51.1% 48.1%	60 54
	BARTON	19	9	6	4	21.1%	19	4	5	10		92
	BATES	27	8	14	7	24.1%	29	8	5	16		52
	BENTON	17	12	16	2	6.7%	30	13	2	15		36
	CAMDEN	54	27	22	8	14.0%	57	20	6	31	54.4%	51
	CEDAR	17	14	7	1	4.5%	22	9	5	8	36.4%	63
	CHRISTIAN	109	59	54	23	16.9%	136	47	23	66	48.5%	
	DADE	4	3	2	1	16.7%	6	2	1	3	50.0%	
	DALLAS	19	12	11	3	11.5%	26	8	2	16		
	DOUGLAS	25	12	13	6	19.4%	31	9	8	14		_
	GREENE HENRY	426 29	201 21	229 17	58 4	11.9% 9.5%	488 42	192 15	78 6	218 21	44.7% 50.0%	50 34
	HICKORY	29 6	6	5	3	21.4%	14	15	2	11	78.6%	43
	JASPER	229	102	103	41	16.7%	246	96	32	118	48.0%	50
	LACLEDE	62	26	31	8	12.3%	65	25	9	31	47.7%	38
	LAWRENCE	59	32	23	5	8.3%	60	25	3	32	53.3%	
	MCDONALD	43	22	18	15	27.3%	55	11	10	34	61.8%	53
	MILLER	42	17	25	6	12.5%	48	18	5	25		
	MORGAN	34	18		1	2.9%	34	20	2	12		
	NEWTON	71	43	39	14	14.6%	96	32	12			
	OZARK	13	4	9	1	7.1%	14	8	2	4	28.6%	
	POLK ST CLAIR	34 10	15 3	18 5	5 0	13.2% 0.0%	38 8	10 3	6	22 4		
	STONE	32	12	12	4	14.3%	28	11	4	13		
	TANEY	112	62	52	14	10.9%	128	49	11	68		
	VERNON	28	15	11	3	10.3%	29	11	6	12		
	WEBSTER	56	22	20	8	16.0%	50	16	5	29		60
	SW TOTAL	1,625	803	798	250	13.5%	1,851	684	257	910		
	ANDREW	17	7	9	2	11.1%	18	9	1	8		
	BUCHANAN	127	75	79	15	8.9%	169	55	23	91		
	CLAY	232	104	134	32	11.9%	270	98	42	130		
	DE KALB JACKSON	963	2 417	568	0 181	0.0% 15.5%	5 1,166	1 365	0 165	636		
	PLATTE	89	31	56	24	21.6%	1,100	40	17	54		
	KC TOTAL	1,432	636		254	14.6%	1,739	568	248	923		
STL REGION		108	47	64	22	16.5%	133	45	22	66		
	JEFFERSON	207	95	127	37	14.3%	259	87	35	137	52.9%	
	ST CHARLES	217	96	109	33	13.9%	238	77	33	128		50
	ST LOUIS COUNTY	870	392	483	113	11.4%	988	328	141	519		
	ST LOUIS CITY	420	200	264	39	7.8%	503	204	53	246		
	STL TOTAL	1,822	830	1,047	244	11.5%	2,121	741	284	1,096		
UNKNOWN		57	7	6	10	43.5%	23	5	4 4 7 7	14		
STATEWIDE		7,012	3,431	3,767	1,049	12.7%	8,247	2,877	1,177	4,193	50.8%	51

DSS MONTHLY MANAGEMENT REPORT / PAGE 73




TABLE 10A FAMILY MO HEALTHNET APPLICATIONS RESOLVED AS OF SEPTEMBER 30, 2018

		DAYS FOR	APPLICATION RE	SOLUTION		
MONTH RECEIVED	TOTAL	15 DAYS	16-30	OVER 30	% OVER	AVERAGE
BY FSD	RESOLVED	OR LESS	DAYS	DAYS	30 DAYS	DAYS
JAN-2014	13,710	280	944	12,486	91.1%	95
FEB-2014	13,265	1,838	1,410	10,017	75.5%	72
MAR-2014	20,486	2,234	3,011	15,241	74.4%	86
APR-2014	14,755	1,718	1,229	11,808	80.0%	90
MAY-2014	11,132	858	1,425	8,849	79.5%	71
JUN-2014	12,302	1,747	1,432	9,123	74.2%	69
JUL-2014	14,049	2,039	2,685	9,325	66.4%	57
AUG-2014 SEP-2014	14,539	2,969	2,488	9,082	62.5% 62.6%	53
OCT-2014	14,199 13,212	2,462 1.947	2,849 975	8,888 10,290	77.9%	46 64
NOV-2014	10,995	1,757	975 856	8,382	77.9% 76.2%	64
DEC-2014	12,111	2,101	1,857	8,153	67.3%	51
JAN-2015	12,623	3,437	2,746	6,440	51.0%	43
FEB-2015	10,520	2,876	3,407	4,237	40.3%	43
MAR-2015	10,516	4,808	3,230	2,478	23.6%	29
APR-2015	10,524	4,579	3,576	2,369	22.5%	36
MAY-2015	8,612	5,698	1,839	1,075	12.5%	33
JUN-2015	9,440	6,132	2,151	1,157	12.3%	28
JUL-2015	10,433	6,869	2,318	1,246	11.9%	28
AUG-2015	10,293	5,310	3,276	1,707	16.6%	32
SEP-2015	10,228	5,509	2,629	2,090	20.4%	30
OCT-2015	9,930	5,160	2,896	1,874	18.9%	30
NOV-2015	9,440	6,797	1,546	1,097	11.6%	26
DEC-2015	9,956	5,225	2,689	2,042	20.5%	29
JAN-2016	10,966	3,732	4,696	2,538	23.1%	30
FEB-2016	8,797	2,989	3,475	2,333	26.5%	33
MAR-2016	8,749	3,326	3,515	1,908	21.8%	33
APR-2016	7,827	2,791	3,317	1,719	22.0%	36
MAY-2016	7,151	2,318	2,708	2,125	29.7%	38
JUN-2016	7,400	2,668	2,597	2,135	28.9%	38
JUL-2016	7,496	2,558	3,195	1,743	23.3%	34
AUG-2016	9,312	2,475	1,604	5,233	56.2%	38
SEP-2016	7,303	3,349	1,259	2,695	36.9%	26
OCT-2016	7,341	4,229	2,217	895	12.2%	18
NOV-2016	7,605	2,992	1,084	3,529	46.4%	37
DEC-2016	6,414	846	1,405	4,163	64.9%	58
JAN-2017	7,313	1,087	2,075	4,151	56.8%	51
FEB-2017	5,677	1,706	1,953	2,018	35.5%	34
MAR-2017	6,753	2,208	2,409	2,136	31.6%	30
APR-2017	6,220	2,624	959	2,637	42.4%	40
MAY-2017	6,660	2,406	758	3,496	52.5%	45
JUN-2017	6,880	1,740	1,372	3,768	54.8% 58.4%	40 41
JUL-2017 AUG-2017	7,100 8,106	1,849 2,295	1,103 1,019	4,148 4,792	59.1%	41
SEP-2017	7,260		970	4,792	63.2%	41
OCT-2017	8,449	1,701 2,138	1,021	5,290	62.6%	42
NOV-2017	8,401	2,130	974	5,257	62.6%	48
DEC-2017	7,427	2,435	969	4,023	54.2%	56
JAN-2018	8,142	3,769	1,141	3,232	39.7%	37
FEB-2018	6,632	2,816	1,252	2,564	38.7%	35
MAR-2018	7,156	2,459	1,559	3,138	43.9%	39
APR-2018	6,630	3,774	958	1,898	28.6%	25
MAY-2018	6,276	2,637	1,124	2,515	40.1%	33
JUN-2018	6,412	2,090	1,406	2,916	45.5%	34
JUL-2018	6,858	2,542	1,039	3,277	47.8%	30
AUG-2018	6,045	2,828	1,267	1,950	32.3%	23
SEP-2018	2,149	1,931	218	0	0.0%	11

NOTE: APPLICATIONS RECEIVED IN ONE MONTH MAY BE RESOLVED IN LATER MONTHS. DAYS TO RESOLVE REPRESENT THE DIFFERENCE BETWEEN THE DATE RESOLVED AND THE DATE RECEIVED BY THE FSD OFFICE FOR THOSE APPLICATIONS THAT HAVE BEEN RESOLVED AS OF THE LAST DAY OF THE REPORT MONTH. APPLICATIONS RESOLVED INCLUDE THOSE APPLICATIONS APPROVED, REJECTED OR WITHDRAWN.

TABLE 11 FAMILY MO HEALTHNET APPLICATIONS SEPTEMBER 2018

		HOW APPLICATIONS WERE RECEIVED								
		FAX	FFM	IN PERSON	ONLINE	PAPER	PHONE	TOTAL		
NW REGION	ATCHISON	0	1	0	3	0		6		
	CALDWELL	0	3	0	7	0	3	13		
	CARROLL	0	1	0	7	1	3	12		
	CASS	0	35	0	83	6	25	149		
	CHARITON	0	2	0	10	1	1	14		
	CLINTON	0	4	0	11	3	7	25		
	COOPER	0	2	0	12	4	3	21		
	DAVIESS	0	1	0	6	3	4	14		
	GENTRY	0	0	0	4	3	2	9		
	GRUNDY	0	1	0	8	7	3	19		
	HARRISON	0	6	0	7	3	0	16		
	HOLT	0	0	0	3	0	0	3		
	JOHNSON	0	16	0	24	0	28	68		
	LAFAYETTE	0	13	0	22	2		48		
	LINN	0	4	0	7	4		20		
	LIVINGSTON	0	3	0	7	2		17		
	MERCER	0	1	0	3	0				
	NODAWAY	0	3	0	10	5		19		
	PETTIS	0	3	0	32	1		63		
	PUTNAM	0	1	0	0	1		3		
		0	9	0	13	9		37		
	RAY	0	4	0	21	2		37		
	SALINE	_		_						
	SULLIVAN	0	3	0	6	7		16		
	WORTH	0	2	0	0	2		4		
	NW TOTAL	0	118	0	306	66		637		
NE REGION	ADAIR	0	1	0	17	11	5	34		
	AUDRAIN	0	5	0	23	11	6	45		
	BOONE	0	29	0	82	26		162		
	CALLAWAY	0	6	0	23	10		48		
	CLARK	0	0	0	1	4		6		
	COLE	0	10	0	43	4	26	83		
	GASCONADE	0	9	0	3	4	2	18		
	HOWARD	0	3	0	8	1	4	16		
	KNOX	0	0	0	2	1	0	3		
	LEWIS	0	4	0	4	4	2	14		
	LINCOLN	0	11	0	30	4	18	63		
	MACON	0	4	0	6	4	2	16		
	MARION	0	4	0	12	21	5	42		
	MONITEAU	0	0	0	12	3	1	16		
	MONROE	0	4	0	5	5		15		
	MONTGOMERY	0	2	0	3	4		14		
	OSAGE	0	3	0	3	1		 11		
	PIKE	0	2	0	11	6		23		
	RALLS	0	5	0	3	3		12		
	RANDOLPH	0	2	0	18	4		35		
	SCHUYLER	0	0	0	2	3		7		
	SCHUTLER	0	1	0	2	2				
		0	0	0	3	4		9		
	SHELBY		10		21	5				
	WARREN	0	_	0				41		
0E DE01011	NE TOTAL	0	115	0	337	145		741		
SE REGION	BOLLINGER	0	2	0	10	1		20		
	BUTLER	0	12	0	32	16		80		
	CAPE GIRARDEAU	0	19	0	34	9		88		
	CARTER	0	0	0	2	1				
	CRAWFORD	0	7	0	16	1		35		
	DENT	0	4	0	5	2		20		
	DUNKLIN	0	5	0	31	13		61		
	HOWELL	0	3	0	30	1	21	55		
	IRON	0	4	0	4	4	10	22		
	MADISON	0	4	0	4	2	6	16		
	MARIES	0	1	0	1	2	5	9		

TABLE 11 FAMILY MO HEALTHNET APPLICATIONS SEPTEMBER 2018

				HOW APPLI	CATIONS WER	E RECEIVED		
		FAX	FFM	IN PERSON	ONLINE	PAPER	PHONE	TOTAL
SE REGION	MISSISSIPPI	0	2	0	6	1	11	20
	NEW MADRID	0	5	0	4	11	8	28
	OREGON	0	5	0	7	1	7	20
	PEMISCOT	0	1	0	17	6		33
	PERRY	0	3	0	7	2		21
	PHELPS	0	7	0	27	8	21	63
	PULASKI	0	12	0	30	15	15	72
	REYNOLDS	0	2	0	1	0	1	4
	RIPLEY	0	1	0	10	3		24
	ST FRANCOIS	0	17	0	36	2	46	101
	STE GENEVIEVE	0	0	0	5	0	7	12
	SCOTT	0	11	1	25	2	33	72
	SHANNON	0	0	0	5	1	4	10
	STODDARD	0	6	0	22	2	21	51
	TEXAS	0	6	0	12	5	30	53
	WASHINGTON	0	9	0	12	1	14	36
	WAYNE	0	4	0	11	3	7	25
	WRIGHT	0	7	0	13	0	15	35
	SE TOTAL	0	159	1	419	115	396	1,090
SW REGION	BARRY	0	7	0	18	20	10	55
	BARTON	1	3	0	10	6	2	22
	BATES	0	2	0	12	1	14	29
	BENTON	0	4	0	9	2	6	21
	CAMDEN	0	12	0	26	2	26	66
	CEDAR	0	6	0	6	5	6	23
	CHRISTIAN	0	23	0	73	20	16	132
	DADE	0	0	0	3	1	0	4
	DALLAS	0	4	0	9	0	10	23
	DOUGLAS	0	3	0	11	5	9	28
	GREENE	0	78	0	317	22	87	504
	HENRY	0	5	0	15	1	13	34
	HICKORY	0	1	0	1	3	2	7
	JASPER	0	36	0	103	83	43	265
	LACLEDE	0	10	0	31	5	26	72
	LAWRENCE	0	7	0	33	15		66
	MCDONALD	0	4	0	22			47
	MILLER	0	7	0	18	2		49
	MORGAN	0	9	0	20	3		43
	NEWTON	0	19	0	35	19		90
	OZARK	0	0	0	6	2		13
	POLK	0	8	0	19			42
	ST CLAIR	0	1	0	7	1		11
	STONE	0	10	0	16			42
	TANEY	0	21	0	72	17	23	133
	VERNON	0	3	0	14	8		31
	WEBSTER	0	11	0	32	7	17	67
	SW TOTAL	1	294	0	938	-		1,919
KC REGION	ANDREW	0	3	0	10			20
	BUCHANAN	0	23	0	88	1		150
	CLAY	0	65	0	152	8		297
	DE KALB	0	2	0	2	1	1	6
	JACKSON	0	206	0	583	66	·	1,169
	PLATTE	0	28	0	70	1		1,103
	KC TOTAL	0	327	0	905	77	450	1,759
STL REGION	FRANKLIN	0	34	0	70	6		1,739
OTE REGION	JEFFERSON	0	69	0	126	7	74	276
	ST CHARLES	0	100	0	140	10	67	317
	ST LOUIS COUNTY	0	250	0	485	108	277	1,120
		0	250 74	0	216	35	169	494
	ST LOUIS CITY	0	527	0	1,037	166	619	2,349
UNKNOWN	STL TOTAL		93		1,037			
	ı	0	93	0	41	2	14	150

TABLE 12 MHK, MHF AND TMH FAMILIES SEPTEMBER 2018

		NON-CHIP CHILD AND PARENT FAMILIES	NON-CHIP CHILD ONLY FAMILIES	CHIP FAMILIES	CHIP/NON-CHIP CHILD AND PARENT FAMILIES	CHIP/NON-CHIP CHILD ONLY FAMILIES	TOTAL FAMILIES RECEIVING
NW REGION	ATCHISON	50	133	11	0		196
	CALDWELL	125	229	20	0	0	374
	CARROLL	110	260	23	0	1	394
	CASS	1,126	2,505	288	7	8	3,934
	CHARITON	68	222	27	1	2	320
	CLINTON	235	474	44	3		758
	COOPER	185	524	55	2	4	770
	DAVIESS	101	281	20	0		404
	GENTRY	68	203	21	0		295
	GRUNDY	135	335	30	0		502
	HARRISON	132	328	37	0		499
	HOLT	30	130	15	1	0	176
	JOHNSON	511	1,119	101	1	5	1,737
	LAFAYETTE	439	976	98	3		1,737
	LINN	168	423	26	0		618
			_		_		
	LIVINGSTON	181	426	31	0		643
	MERCER	32	85	8	0	_	125
	NODAWAY	143	358	48	1	2	552
<u> </u>	PETTIS	664	1,888	127	3		2,690
	PUTNAM	45	141	16	0		203
	RAY	293	664	47	1	3	1,008
	SALINE	334	817	51	0	_	1,208
	SULLIVAN	90	230	15	1	2	338
	WORTH	27	53	5	0	0	85
	NW TOTAL	5,292	12,804	1,164	24	67	19,351
NE REGION	ADAIR	283	683	80	1	3	1,050
	AUDRAIN	388	824	65	3	7	1,287
	BOONE	1,545	4,075	374	3	17	6,014
	CALLAWAY	568	1,241	103	1	5	1,918
	CLARK	105	223	33	1	3	365
	COLE	896	1,997	165	3	10	3,071
	GASCONADE	169	442	41	0	3	655
	HOWARD	108	333	35	0	2	478
	KNOX	43	113	16	0	2	174
	LEWIS	125	266	28	0		420
	LINCOLN	826	1,548	168		_	2,556
	MACON	170	512	60	2	3	747
	MARION	437	1,061	92	2	8	1,600
	MONITEAU	160	468	31	0		662
	MONROE	96	302	31	0		432
	MONTGOMERY	165	392	39	0		599
	OSAGE	80	251	17	0		352
<u> </u>	PIKE	237	605	40	0		885
	RALLS	96	248	25	0		371
	RANDOLPH	394	945	77	1	2	1,419
	SCHUYLER	50	150	15	0		
		50	167	22	0		216 241
	SCOTLAND						
	SHELBY	84	240	24	0		350
	WARREN	496	1,012	72	1	3	1,584
05.050000	NE TOTAL	7,572	18,098	1,653	23		27,446
SE REGION	BOLLINGER	205	479	50	1	1	736
	BUTLER	1,008	1,998	159	3		3,176
	CAPE GIRARDEAU	969	2,249	156	3		3,384
	CARTER	110	312	22	0		444
	CRAWFORD	485	946	81	1	5	1,518
	DENT	247	624	52	2	3	928
	DUNKLIN	876	1,662	88	3		2,633
	HOWELL	778	1,836	173	2	8	2,797
	IRON	199	429	33	0	2	663
	MADISON	222	496	44	1	4	767
	MARIES	98	205	11	1	2	317

TABLE 12 MHK, MHF AND TMH FAMILIES SEPTEMBER 2018

		NON-CHIP CHILD AND PARENT	NON-CHIP CHILD ONLY	CHIP	CHIP/NON-CHIP CHILD AND	CHIP/NON-CHIP CHILD ONLY	TOTAL FAMILIES
CE DECION	MISSISSIPPI	FAMILIES	FAMILIES	FAMILIES	PARENT FAMILIES		RECEIVING
SE REGION	NEW MADRID	307 354	643 824	43 52	1 2	4	998
	OREGON	196	520	45	0		1,235 763
	PEMISCOT	534	902	45	0		1,486
	PERRY	250	534	51	0		837
	PHELPS	598	1,425	109	3		2,142
	PULASKI	644	1,177	114	2		1,943
	REYNOLDS	111	256	18	0		386
	RIPLEY	353	665	53	0		1,075
	ST FRANCOIS	1,148	2,390	158	4		3,711
	STE GENEVIEVE	216	450	34	1		701
	SCOTT	867	1,818	115	3	11	2,814
	SHANNON	152	391	42	0		585
	STODDARD	529	1,182	115	5	8	1,839
	TEXAS	424	863	62	1	7	1,357
	WASHINGTON	519	1,065	59	1	7	1,651
	WAYNE	258	571	33	2	2	866
	WRIGHT	393	914	81	2	7	1,397
	SE TOTAL	13,050	27,826	2,098	44	131	43,149
SW REGION	BARRY	553	1,518	77	3	7	2,158
	BARTON	202	456	37	1	0	696
	BATES	204	490	52	1	2	749
	BENTON	255	637	45	1	3	941
	CAMDEN	518	1,337	153	4	7	2,019
	CEDAR	242	512	51	1	6	812
	CHRISTIAN	921	2,578	345	6		3,862
	DADE	87	284	29	1		402
	DALLAS	264	606	71	0		944
	DOUGLAS	222	561	60	0		845
	GREENE	3,796	9,046	742	15		13,633
	HENRY	352	741	91	3		1,191
	HICKORY	148	275	24	0	-	447
	JASPER	1,951	4,952	328	5		7,267
	LACLEDE	648	1,517	133	4		2,311
	LAWRENCE	621 423	1,485	109 51	5		2,226
	MCDONALD MILLER	388	1,067 997	83	0		1,542 1,475
	MORGAN	325	760	78	1	4	1,168
	NEWTON	801	2,193	149	2		3,153
	OZARK	154	399	38	1	1	5,133
	POLK	435	1,086	103	3		1,634
	ST CLAIR	155	320	22	1		502
	STONE	377	890	92	0		1,367
	TANEY	798	2,249	211	3		3,269
	VERNON	306	763	56	0		1,128
	WEBSTER	512	1,346	124	1	12	1,995
	SW TOTAL	15,658	39,065	3,354	63		58,329
KC REGION	ANDREW	151	357	27	0		535
	BUCHANAN	1,484	3,113	207	10	12	4,826
	CLAY	2,220	5,115	502	19	22	7,878
	DE KALB	89	249	26	1		367
	JACKSON	11,142	23,468	1,531	36	107	36,284
	PLATTE	713	1,645	182	4		2,551
	KC TOTAL	15,799	33,947	2,475	70		52,441
STL REGION		1,333	2,767	225	7		4,343
	JEFFERSON	2,702	5,397	504	18		8,657
	ST CHARLES	2,372	5,675	614	11		8,699
	ST LOUIS COUNTY	10,602	24,363	1,844	32		36,911
	ST LOUIS CITY	6,424	12,512	473	14		19,445
	STL TOTAL	23,433	50,714	3,660	82		78,055
UNKNOWN		1	2	0	0		3
STATEWIDE		80,805	182,456	14,404	306	803	278,774

TABLE 13 FAMILY MO HEALTHNET CHILDREN SEPTEMBER 2018

		NON CHIP	CHIP	CHIP				TOTAL
		POVERTY	NON-PREMIUM	PREMIUM	MHF	TMH	NEWBORNS	CHILDREN
NW REGION	ATCHISON	251	2	25	92	0	10	380
	CALDWELL	438	2	37	244	3	56	780
	CARROLL	465	3	44	189	4	62	767
	CASS	4,564	52	546	2,282	34	497	7,975
	CHARITON	414	5	44	138	5	33	639
	CLINTON	921	3	99	464	10	116	1,613
	COOPER	1,039	7	96	372	1	90	1,605
	DAVIESS	549	1	46	221	9	65	891
	GENTRY	395	3	42	131	1	47	619
	GRUNDY	656	0	64	232	6	_	1,034
	HARRISON	590	7	62	276	1	63	999
	HOLT	255	1	20	62	0	_	358
	JOHNSON	2,035	8	197	955	16	250	3,461
	LAFAYETTE	1,819	9	197	839	16	184	3,064
	LINN	787	1	53	335	6		1,274
	LIVINGSTON	805	3	71	342	7	78	1,306
	MERCER	163	0	16	76	0		271
	NODAWAY	667	11	96	270	2	70	1,116
	PETTIS	3,518	12	259	1,611	15	353	5,768
	PUTNAM	256	2	31	86	1	35	411
	RAY	1,172	7	84	586	1	140	1,990
	SALINE	1,516	7	95	699	12	136	2,465
	SULLIVAN	374	1	28	226	4	_	679
	WORTH	87	0	12	36	0		150
	NW TOTAL	23,736	147	2,264	10,764	154	2,550	39,615
NE REGION	ADAIR	1,276	12	144	547	10	162	2,151
	AUDRAIN	1,509	9	123	776	8		2,597
	BOONE	7,062	30	724	3,493	54	838	12,201
	CALLAWAY	2,239	9	202	1,175	12	275	3,912
	CLARK	429	0	58	192	0		720
	COLE	3,601	22	295	1,937	58	412	6,325
	GASCONADE	834	2	76	316	1	83	1,312
	HOWARD	662	3	64	192	0		985
	KNOX	249	1	32	63	0		375
	LEWIS	483	7	48	229	4	64	835
	LINCOLN	2,821	33	334	1,594	18		5,109
	MACON	982	3	122	314			1,528
	MARION	1,938	20	159	839		213	3,186
	MONITEAU	930	7	58	322	0		1,384
	MONROE	525	0	62	216			856
	MONTGOMERY	702	13	74	346			1,208
	OSAGE	446	4	39	162			700
	PIKE	1,104	3	84	449			1,772
	RALLS	431	2	56	207	0		742
	RANDOLPH	1,697	13	154	752			2,840
	SCHUYLER	289	1	26	103		33	453
	SCOTLAND	303	0	50	116		22	492
	SHELBY	461	0	62	142	2		714
	WARREN	1,870	13	135	1,068			3,281
0E DE01011	NE TOTAL	32,843	207	3,181	15,550			55,678
SE REGION	BOLLINGER	891	3	100	398			1,504
	BUTLER	3,441	17	280	1,898			6,126
	CAPE GIRARDEAU	3,884	16	288	2,104	40		6,796
	CARTER	571	1	39	242	4		922
	CRAWFORD	1,667	15	156	951	6		2,995
	DENT	1,147	2	114	519			1,917
	DUNKLIN	2,724	6	180	2,124			5,425
	HOWELL	3,510	19	347	1,555			5,852
	IRON	769	7	60	368			1,297
	MADISON	932	7	75				1,559
	MARIES	380	3	25	178	2	42	630

TABLE 13 FAMILY MO HEALTHNET CHILDREN SEPTEMBER 2018

		NON CHIP	CHIP	CHIP				TOTAL
		POVERTY	NON-PREMIUM	PREMIUM	MHF	TMH	NEWBORNS	CHILDREN
SE REGION	MISSISSIPPI	1,113	6	77	654	1	122	1,973
	NEW MADRID	1,380	6	85	788	4	162	2,425
	OREGON	947	4	77	461	5	96	1,590
	PEMISCOT	1,475	13	70	1,275	11	193	3,037
	PERRY	945	4	90	509	8	110	1,666
	PHELPS	2,506	19	219	1,144	18	283	4,189
	PULASKI	2,172	15	205	1,222	19	250	3,883
	REYNOLDS	449	3	32	235	1	61	781
	RIPLEY	1,213	3	91	663	13	158	2,141
	ST FRANCOIS	4,256	20	298	2,220	34	500	7,328
	STE GENEVIEVE	817	5	61	428	5	86	1,402
	SCOTT	3,148	17	196	1,851	22	366	5,600
	SHANNON	724	4	70	366	0		1,241
	STODDARD	2,110	8	217	1,083	8		3,656
	TEXAS	1,677	13	120	833	12	198	2,853
	WASHINGTON	1,871	6	103	1,056	7	213	3,256
	WAYNE	1,048	9	60	503	18		1,750
	WRIGHT	1,796	13	172	803	15	172	2,971
OW DECION	SE TOTAL	49,563	264	3,907	26,866	332	5,833	86,765
SW REGION	BARRY	2,930	4	148	1,158	22	300	4,562
	BARTON	906	2	65	351	2		1,421
	BATES BENTON	944 1,153	6 6	93	406 508	2	101 134	1,551 1,893
	CAMDEN	2,521	21	254	976	10	206	3,988
	CEDAR	1,108	6	93	448	3		1,759
	CHRISTIAN	4,983	33	672	1,713	23	490	7,914
	DADE	4,983 558	2	53	1,713	0		851
	DALLAS	1.123	3	130	529	4		1,910
	DOUGLAS	1,123	4	107	484	3		1,789
	GREENE	16,344	96	1,280	7,299	101	1,868	26,988
	HENRY	1,329	12	169	690	6	,	2,377
	HICKORY	557	4	45	246	3		921
	JASPER	8,897	45	613	4,262	68		14,833
	LACLEDE	2,820	23	287	1,259	8		4,774
	LAWRENCE	2,894	21	219	1,328	17	323	4,802
	MCDONALD	2,100	3	109	930			3,363
	MILLER	1,845	12	167	749			2,977
	MORGAN	1,444	3	161	670			2,447
	NEWTON	4,109	21	300	1,653	34	446	6,563
	OZARK	758	5	81	294	2	56	1,196
	POLK	2,065	11	213	919	22	244	3,474
	ST CLAIR	586	5	46	321	9	66	1,033
	STONE	1,705	15	185	671	6	166	2,748
	TANEY	4,125	30	393	1,513	18	439	6,518
	VERNON	1,401	7	98	672	8	154	2,340
	WEBSTER	2,672	17	241	1,032	14	275	4,251
	SW TOTAL	72,948	417	6,312	31,269	419	7,878	119,243
KC REGION	ANDREW	609	8	47	292	12	77	1,045
	BUCHANAN	5,315	24	360	3,203	32	746	9,680
	CLAY	9,218	68	938	4,561	44	1,058	15,887
	DE KALB	448	3	48	186	2	44	731
	JACKSON	41,901	243	2,791	26,167	387	4,873	76,362
	PLATTE	2,901	27	338	1,379	19	285	4,949
	KC TOTAL	60,392	373	4,522	35,788			108,654
STL REGION	FRANKLIN	5,145	38	421	2,446			8,662
	JEFFERSON	9,568	53	922	4,814	59		16,665
	ST CHARLES	9,968	59	1,133	4,613			16,763
	ST LOUIS COUNTY	42,885	270	3,183	23,245	302	5,010	74,895
	ST LOUIS CITY	21,333	61	797	15,172	184	2,942	40,489
	STL TOTAL	88,899	481	6,456	50,290		10,746	157,474
UNKNOWN		13	0	0	_		2	29
STATEWIDE		328,394	1,889	26,642	170,540	2,243	37,750	567,458

TABLE 14 FAMILY MO HEALTHNET PARENTS/CARETAKERS SEPTEMBER 2018

		MHF	TMH	MPW	EXTENDED WOMEN'S HEALTH	UNINSURED WOMEN'S HEALTH	TOTAL PARENTS/ CARETAKERS
NW REGION	ATCHISON	55	0	8	11	21	95
	CALDWELL	147	1	34	29	44	255
	CARROLL	123	2	30	33	51	239
	CASS	1,240	5	324	248	482	2,299
	CHARITON	75	1	30	18	36	160
	CLINTON	262	2	68	61	91	484
	COOPER	205	0	58	60	127	450
	DAVIESS	113	2	38	37	47	237
	GENTRY	69	0	25	24	38	156
	GRUNDY	149	4	37	48	66	304
	HARRISON	149	0	38	29	48	264
	HOLT	31	0	17	14	22	84
	JOHNSON	565	3	144	140	231	1,083
	LAFAYETTE LINN	477	6	112	117	192	904
	LIVINGSTON	183	4	52	47	84	370
	MERCER	201	0	62 10	62 7	99 13	424
	NODAWAY	35 455	1		_		65
	PETTIS	155	-	43	46	69	314
	PUTNAM	747 51	<u>6</u>	228 18	232 21	347 27	1,560
	RAY	320	0	90	60	110	118 580
	SALINE	370	3	83	70	159	685
	SULLIVAN	101	<u> </u>	26	25	28	181
	WORTH	32	0	4	7	9	52
	NW TOTAL	5,855	42	1,579	1,446	2.441	11,363
NE REGION	ADAIR	342	3	1,379	97	2,441	699
NE REGION	AUDRAIN	416	7	108	95	172	798
	BOONE	1,704	13	476	502	1,067	3,762
	CALLAWAY	638	4	181	136	296	1,255
	CLARK	116	1	26	23	52	218
	COLE	950	21	291	239	482	1,983
	GASCONADE	185	3	55	41	114	398
	HOWARD	125	1	29	31	73	259
	KNOX	43	0	16	15	24	98
	LEWIS	145	0	35	34	48	
	LINCOLN	892	7	212	154		
	MACON	186	2	67	59		•
	MARION	465	8	138	145	272	1,028
	MONITEAU	175	0	51	47	86	
	MONROE	108	1	31	35	63	
	MONTGOMERY	180	2	54	40	79	
	OSAGE	88	1	32	34	48	
	PIKE	262	4	68	71	140	
	RALLS	97	1	27	28	57	210
	RANDOLPH	434	5	161	109	235	944
	SCHUYLER	61	0	15	19	35	130
	SCOTLAND	65	3	12	14	32	126
	SHELBY	87	2	33	17	53	
	WARREN	520	4	123	96	220	
	NE TOTAL	8,284	93	2,354	2,081	4,221	17,033
SE REGION	BOLLINGER	226	4	66	59	99	454
	BUTLER	1,135	6	265	249	411	2,066
	CAPE GIRARDEAU	1,043	13	282	272	545	
	CARTER	124	1	51	27	74	277
	CRAWFORD	558	2	102	119	193	974
	DENT	282	4	83	91	126	586
	DUNKLIN	958	7	195	162	364	1,686
	HOWELL	879	11	252	263	327	1,732
	IRON	227	1	56	38	97	419
	MADISON	256	1	52	72	96	477
	MARIES	105	1	21	20	40	187

TABLE 14 FAMILY MO HEALTHNET PARENTS/CARETAKERS SEPTEMBER 2018

		MHF	TMH	MPW	EXTENDED WOMEN'S HEALTH	UNINSURED WOMEN'S HEALTH	TOTAL PARENTS/ CARETAKERS
SE REGION	MISSISSIPPI	330	2	85	75	156	648
	NEW MADRID	379	0	104	95	183	761
	OREGON	235	0	66	60	109	470
	PEMISCOT	570	1	108	88	224	991
	PERRY	272	4	59	58	113	506
	PHELPS	658	5	149	155	272	1,239
	PULASKI	711	11	145	160	251	1,278
	REYNOLDS	123	0	41	25	59	248
	RIPLEY	400	4	84	72	135	695
	ST FRANCOIS	1,266	12	310	264	547	2,399
	STE GENEVIEVE	243	2	55	46	111	457
	SCOTT	940	6	240	221	448	1,855
	SHANNON	173	0	53	58	95	379
	STODDARD	595	5	176	120	280	1,176
	TEXAS	479	8	106	119	198	910
	WASHINGTON	604	5	128	124	214	1,075
	WAYNE	286	9	70	62	129	556
	WRIGHT	455	4	123	124	207	913
	SE TOTAL	14,512	129	3,527	3,298	6,103	27,569
SW REGION	BARRY	624	11	164	168	248	1,215
	BARTON	213	1	48	45	92	399
	BATES	228	1	63	49	100	441
	BENTON	289	1	71	60	118	539
	CAMDEN	601	8	128	145	265	1,147
	CEDAR	278	2	83	67	113	543
	CHRISTIAN	1,021	15	355	318	549	2,258
	DADE	102	1	34	23	53	213
	DALLAS	320	3	80	83	112	598
	DOUGLAS	272	2	78	78	114	544
	GREENE	4,153	30	1,387	1,110	2,215	8,895
	HENRY	381	5	91	80	157	714
	HICKORY	160	2	31	38	69	300
	JASPER	2,111	17	567	506	1,033	4,234
	LACLEDE	726	3	247	198	281	1,455
	LAWRENCE	706	6	203	187	256	
	MCDONALD	476	6	144	97	147	870
	MILLER	423	6	118	102	186	835
	MORGAN	382	8	87	86	160	723
	NEWTON	879	14	272	243	419	1,827
	OZARK	175	1	38	33	96	343
	POLK	500	10	179	132	212	1,033
	ST CLAIR	172	3	35	45	56	311
	STONE	417	3	119	105	187	831
	TANEY	866	9	355	272	467	1,969
	VERNON	336	5	90	91	129	651
	WEBSTER	581	4	197	182	271	1,235
KC DECION	SW TOTAL	17,392	177	5,264	4,543	8,105	35,481
KC REGION	ANDREW	160	2	51	36	62	311
	BUCHANAN	1,608	13	421	361	688	3,091
	CLAY	2,440	19	718	587	978	4,742
	DE KALB	103	0	26	32	50	211
-	JACKSON DI ATTE	11,887	126 7	2,719 210	2,407	4,817	21,956
-	PLATTE	780 16.079	-		173	323	1,493
STI DECION	KC TOTAL	16,978	167	4,145	3,596	6,918	31,804
STL REGION		1,458	13	354 747	331	581	2,737
-	JEFFERSON ST.CHARLES	2,962	23 21		614	1,307	5,653
	ST CHARLES ST LOUIS COUNTY	2,540	114	605 3,132	565 2,589	1,204	4,935 23,553
		11,149		·		6,569	
-	ST LOUIS CITY	6,776	68	1,679	1,400	4,001	13,924
UNKNOWN	STL TOTAL	24,885 11	239	6,517 4	5,499 2	13,662 2	50,802 19
			847		20,465	41,452	
STATEWIDE		87,917	847	23,390	20,465	41,452	174,071

DSS MONTHLY MANAGEMENT REPORT / PAGE 83

TABLE 15 MHABD NON-BLIND APPLICATIONS FOR PERSONS < 65 YEARS OF AGE SEPTEMBER 2018

						DAYS	S FOR APPI	LICATION F	RESOLUTION	ON		
		#	#	PERCENT	TOTAL	30 DAYS	31-45	46-90	91-105	OVER		AVERAGE
NIM DECION	ATOURON	APPROVED	REJECTED	REJECTED	RESOLVED	OR LESS	DAYS	DAYS	DAYS	105 DAYS		DAYS
NW REGION		4	8	66.7%	12 7	5	4	0	0			54
-	CALDWELL	4 6	3 13	42.9%		6	7	0 1	0			15
	CARROLL CASS	48	66	68.4% 57.9%	114	11 69	30	9	3		0.070	28 29
-						4		_	1			53
	CHARITON	7	9 12	69.2% 63.2%	13 19	11	3 6	4 1	0	<u> </u>	, .	32
	CLINTON COOPER	11	12	52.2%	23	13	4	2	0			53
	DAVIESS	9	9	52.2%	23 18	12	3	1	1	1		32
	GENTRY	2	3	60.0%	5	2	2	1	0			34
	GRUNDY	5	<u>3</u> 16	76.2%	21	13	5	0	0			34
	HARRISON	7	6	46.2%	13	9	3	0	0			25
	HOLT	0	3	100.0%	3	3	0	0	0			14
	JOHNSON	22	33	60.0%	<u>5</u>	30	17	4	0		0.070	37
	LAFAYETTE	17	13	43.3%	30	17	7	4	0			29
	LINN	6	9	60.0%	15	7	5	1	0	1		39
	LIVINGSTON	15	16	51.6%	31	14	13	2	0	1		38
	MERCER	3	2	40.0%	5	3	13	0	0			62
	NODAWAY	3	6	66.7%	9	5	2	2	0	1		31
	PETTIS	42	64	60.4%	106	70	14	7	6		0.070	42
<u> </u>	PUTNAM	5	3	37.5%	8	2	14	2	0			95
—	RAY	9	22	71.0%	31	16	9	5	0			34
	SALINE	16	31	66.0%	47	27	9	8	0			36
	SULLIVAN	6	5	45.5%	11	8	1	2	0			22
	WORTH	0	2	100.0%	2	1	1	0	0			35
	NW TOTAL	251	366	59.3%	617	358	148	56	11		8.9%	36
NE REGION	ADAIR	16	23	59.0%	39	19	16	3	0	1		28
THE RESIGNA	AUDRAIN	11	23	67.6%	34	17	11	4	0	1		33
	BOONE	90	140	60.9%	230	113	72	27	10			34
	CALLAWAY	31	37	54.4%	68	38	20	4	2			32
	CLARK	4	6	60.0%	10	2	1	2	2			80
	COLE	46	60	56.6%	106	60	29	12	4			30
	GASCONADE	7	7	50.0%	14	7	2	4	1	1		35
	HOWARD	8	7	46.7%	15	10	2	1	0	2		46
	KNOX	1	2	66.7%	3	0	3	0	0	0	0.0%	40
	LEWIS	9	11	55.0%	20	12	5	2	1	0	5.0%	
	LINCOLN	33	31	48.4%	64	36	16	7	0	5	7.8%	36
	MACON	6	10	62.5%	16	11	5	0	0	1		23
	MARION	23	36	61.0%	59	32	16	4	1	6	11.9%	36
	MONITEAU	6	11	64.7%	17	12	2	2	0	1	5.9%	29
	MONROE	5	6	54.5%	11	6	3	2	0	0	0.0%	25
	MONTGOMERY	10	3	23.1%	13	5	4	1	1	2	23.1%	50
	OSAGE	6	3	33.3%	9	4	2	1	0	2	22.2%	75
	PIKE	8	15	65.2%	23	11	6	4	0	2	8.7%	38
	RALLS	7	3	30.0%	10	6	0	2	2	0	20.0%	40
	RANDOLPH	26	24	48.0%	50	27	10	9	1	3	8.0%	35
	SCHUYLER	4	2	33.3%	6	4	0	2	0	0	0.0%	25
	SCOTLAND	3	4	57.1%	7	4	0	1	1	1	28.6%	48
	SHELBY	5	7	58.3%	12	6	5	0	1	0	8.3%	29
	WARREN	20	24	54.5%	44	31	8	3	1	1	4.5%	
	NE TOTAL	385	495	56.3%	880	473	238	97	28	44	8.2%	34
SE REGION	BOLLINGER	6	18	75.0%	24	10	11	3			0.0%	31
	BUTLER	57	54	48.6%	111	78	20	8	2	3	4.5%	25
	CAPE GIRARDEAU	34	65	65.7%	99	45	40	9				
	CARTER	10	8	44.4%	18	10	3	4	0			
	CRAWFORD	22	25	53.2%	47	25	13		3	1		
	DENT	11	27	71.1%	38	16	16	4	0	2	5.3%	
	DUNKLIN	40	50	55.6%	90	55	20	7	2			33
	HOWELL	43	58	57.4%	101	50	33	14	1			33
	IRON	12	20	62.5%	32	21	7	3	1			
	MADISON	5	15	75.0%	20	13	4	2	0			31
	MARIES	2	5	71.4%	7	3	3	1	0	0	0.0%	29

TABLE 15 MHABD NON-BLIND APPLICATIONS FOR PERSONS < 65 YEARS OF AGE SEPTEMBER 2018

NEW MADRID 20 14 412% 34 25 6 1 1 1 1 5.59% 22 1 6 0 1 1 1 1 5.59% 22 1 6 0 0 0 0 0 0 0 0 0 0 0 0 0 0 0 0 0 0													
SERGION MISSISSIPPI 14 19 19 57.6% 0.00 19 10 10 10 10 10 10 10 10 10 10 10 10 10			щ	ш	DEDCENT	TOTAL						0/ OVED	۸۷۲۵۸۵۲
SEREGION MISSISSIPP 14 19 57.6% 33 23 5 3 0 2 6.1% 27					_	-		-					
NEW MADRID 20 14 412% 34 25 6 1 1 1 1 5.59% 22 1 6 0 1 1 1 1 5.59% 22 1 6 0 0 0 0 0 0 0 0 0 0 0 0 0 0 0 0 0 0	SE REGION	MISSISSIPPI											26
OREGON 16		NEW MADRID	20	14	41.2%		25		1	1	1	5.9%	24
PERRY S 19		OREGON	16	11	40.7%	27	13	5	9	0	0	0.0%	31
PHELPS 27 41 80.3% 88 34 17 10 4 3 10.3% 31.03% 31 PULASKI 28 36 55.3% 64 34 16 9 0 5 5.7% 32 REYNOLDS 4 8 66.7% 12 6 6 0 0 0 0 0 0.0% 32 REYNOLDS 4 8 66.7% 12 6 6 0 0 0 0 0 0.0% 32 REYNOLDS 4 8 66.7% 12 6 6 0 0 0 0 0 0.0% 32 REYNOLDS 4 8 66.7% 12 6 6 0 0 0 0 0 0.0% 32 REYNOLDS 4 8 66.7% 12 6 6 0 0 0 0 0 0.0% 32 REYNOLDS 4 8 66.7% 12 6 6 0 0 0 0 0 0.0% 32 REYNOLDS 4 1 11 5 5 1 5 1 5 1 5 16.7% 4 1 1 1 1 1 1 1 1 1 1 1 1 1 1 1 1 1 1		PEMISCOT	33	29	46.8%	62	37	16	4	0	5	8.1%	34
PULASKI 28 36 56.398 64 34 16 9 0 5 7.598 31		PERRY	8	19	70.4%	27	17	7	2	0	1	3.7%	28
REYNOLDS		PHELPS	27	41	60.3%	68	34	17	10	4	3	10.3%	38
RIPLEY 15 21 88.3% 36 14 11 5 1 5 16.7% 4.4 STRANCOIS 07 72 51.8% 130 80 36 16 4 6 5.8% 31 ST EGENEVIEVE 10 13 56.5% 23 14 6 4 5 0 0 0 0.00% 22 SCOTT 53 52 49.5% 106 65 26 12 0 3 2.2% 22 ST		PULASKI	28	36	56.3%	64	34	16	9	0	5	7.8%	35
STERANCOIS 67 72 51.83% 133 80 35 16 4 4 5.5% 31 STE GENEVIEVE 10 13 56.5% 123 14 4 6 0 0 0 0.0% 22 STE GENEVIEVE 10 13 56.5% 123 14 4 6 0 0 0 0.0% 22 STE GENEVIEVE 10 13 56.5% 123 14 4 6 0 0 0 0.0% 22 STE GENEVIEVE 10 13 52 0 0 1 3 2.9% 22 STE GENEVIEVE 10 13 52 0 0 1 3 2.9% 22 STE GENEVIEVE 10 13 52 0 0 1 3 2.9% 22 STE GENEVIEVE 10 15 15 0 0 0 0 0 0 0 0 0 0 0 0 0 0 0		REYNOLDS	4	8	66.7%	12	6	6	0	0	0	0.0%	26
STE GENEVIEVE		RIPLEY	15	21	58.3%	36	14	11	5	1	5	16.7%	47
SCOTT		ST FRANCOIS	67	72	51.8%	139	80	35	16	4	4	5.8%	30
SHANNON 6		STE GENEVIEVE	10	13	56.5%	23	14	4	5	0	0	0.0%	25
STODDARD 24 26 52.0% 50 26 16 3 2 3 10.0% 33 TEXAS 14 18 56.3% 32 17 6 6 6 2 1 9.4% 33 34 WASHINGTON 22 26 54.2% 48 24 15 3 1 5 12.9% 38 WASYNE 10 15 60.0% 25 15 7 1 1 1 1 2.0% 38 WASYNE 10 15 60.0% 25 15 7 1 1 1 1 2.0% 38 WASYNE 10 15 60.0% 25 15 7 1 1 1 1 1 2.0% 38 WASYNE 10 15 60.0% 25 15 7 1 1 1 1 1 2.0% 38 WASYNE 10 14 68.3% 60.0% 45 22 18 2 1 2 6.7% 33 33 38 38 38 38 38 3		SCOTT	53	52	49.5%	105	65	25	12	0	3	2.9%	26
TEXAS		SHANNON	6	7	53.8%	13	7	3	2	0	1	7.7%	40
WASHINGTON 22 22 54.2% 48 24 16 3 1 6 12.5% 33 WAYNE 10 15 80.0% 25 15 7 1 1 1 8.0% 34 WRIGHT 20 25 55.6% 46 22 18 2 1 2 6.7% 33 SETOTAL 633 797 55.7% 1,430 799 388 153 26 64 6.3% 33 33 83 83 83 83 83		STODDARD	24	26	52.0%	50	26	16	3	2	3	10.0%	33
WAYNE		TEXAS	14	18	56.3%	32	17	6	6	2	1	9.4%	37
WRIGHT		WASHINGTON	22	26	54.2%	48	24	15	3	1	5	12.5%	38
SWREGION BARRY 19 41 68.3% 60 34 10 8 11 7 13.3% 43. BARTON 4 66 60.0% 10 6 2 2 2 0 0 0 0.0% 43. BARTON 4 66 60.0% 10 6 2 2 2 0 0 0 0.0% 43. BARTON 23 11 47.8% 23 11 4 6 2 2 0 0 0 0.0% 33. BENTON 23 22 48.9% 45 20 17 5 1 2 6.7% 33. CAMDEN 28 30 51.7% 58 29 18 6 1 4 4 8.6% 44. CEDAR 17 29 63.0% 46 23 14 7 0 2 4.3% 34. CHRISTIAN 32 42 56.8% 74 40 21 8 11 4 6.8% 34. CHRISTIAN 32 42 56.8% 74 40 21 8 11 4 6.8% 34. CHRISTIAN 32 42 56.8% 74 40 21 8 11 4 6.8% 34. CHRISTIAN 33 16 9 3 1 1 4 6.8% 34. DADE 4 10 71.4% 14 11 3 0 0 0 0 0.0% 15. DOUGLAS 14 10 41.7% 24 16 5 2 11 0 4.2% 2. GREENE 207 305 59.6% 512 257 173 68 7 7 2.7% 4. HENRY 21 31 59.6% 52 26 12 8 2 2 1 10 0 4.2% 2. HENRY 21 31 59.6% 52 26 12 8 2 0 1 10.0% 4.2% 4. JASPER 97 112 53.8% 209 113 66 19 6 5 5.3% 33. LACLEDE 97 112 53.8% 209 113 66 19 6 5 5.3% 33. LACLEDE 98 39 57.4% 68 47 17 17 6 0 7 9.4% 33. MILLER 15 23 60.5% 33 15 12 6 0 0 0 0.0% 33. MILLER 15 23 60.5% 33 15 12 6 0 0 0 0.0% 33. MILLER 15 23 60.5% 33 15 12 6 0 0 0 0.0% 33. MILLER 15 23 60.5% 33 15 12 6 0 0 0 0.0% 33. MILLER 15 23 60.5% 33 15 12 6 0 0 0 0.0% 33. MILLER 15 23 60.5% 33 15 12 6 0 0 0 0.0% 33. MILLER 15 23 60.5% 33 15 16 6 1 1 0 0 0.0% 33. MILLER 15 24 59.0% 51 5 9 0 5 13.3% 15 12 6 0 0 0 0.0% 33. MILLER 15 24 50.5% 53.3% 15 12 6 0 0 0 0.0% 33. MILLER 15 24 60.5% 33 15 12 6 0 0 0 0.0% 33. MILLER 15 25 36 59.0% 51 5 9 4 1 10 6 6 1 1 0 0 0.0% 33. MILLER 15 40.5% 56.8% 18 4 47 12 6 0 0 0 0.0% 33. MILLER 15 40.5% 56.8% 18 4 47 12 6 0 0 0 0.0% 33. MILLER 15 40.5% 56.8% 18 4 47 12 6 0 0 0 0.0% 33. MILLER 15 40.5% 56.8% 18 4 47 12 6 0 0 0 0.0% 33. MILLER 15 40.5% 56.8% 18 4 47 12 6 0 0 0 0.0% 33. MILLER 15 50.9% 51 59.0% 51 59.0% 51 59.0% 51 59.0% 51 59.0% 51 59.0% 51 59.0% 51 59.0% 51 59.0% 51 59.0% 51 59.0% 51 59.0% 51 59.0% 51 59.0% 51 59.0% 51 59.0% 51 59.0% 51 59.0% 51 59.0% 51 59.0% 51 59.0% 51 59.0% 51 59.0% 51 59.0% 51 59.0% 51 59.0% 51 59.0% 51 59.0% 51 59.0% 51 59.0% 51 59.0% 51 59.0% 51 59.0% 51 59.0% 51 59.0% 51		WAYNE	10	15	60.0%	25	15	7	1	1	1	8.0%	34
SWREGION BARRY 19 41 68.3% 60 34 10 8 11 7 13.3% 42 BARTON 4 6 60.0% 10 6 2 2 0 0 0 0.0% 30 30 30 30 30 30 30 30 30 30 30 30 30		WRIGHT	20	25	55.6%	45	22	18	2	1	2	6.7%	33
BARTON		SE TOTAL	633	797	55.7%	1,430	799	388	153	26	64	6.3%	32
BATES 12 11 4 78% 23 11 4 6 2 0 8.7% 33	SW REGION	BARRY	19	41	68.3%	60	34	10	8	1	7	13.3%	43
BENTON 23 22 48.9% 45 20 17 5 1 2 6.7% 33		BARTON		6	60.0%		6	2	2	0	0		30
CAMDEN 28 30 51,7% 58 29 18 6 1 4 4 8.6% 4' CEDAR 17 29 63,0% 46 23 114 7 0 0 2 4.3% 34 CHRISTIAN 32 42 56,8% 74 40 21 8 1 4 6.8% 33 DADE 4 1 10 71,4% 14 11 3 0 0 0 0 0,0% 11 DALLAS 18 15 45,5% 33 16 9 3 1 4 4 15,2% 55 DOUGLAS 14 10 41,7% 24 16 5 2 1 0 4.2% 52 GREENE 207 305 59,6% 512 257 173 68 7 7 2.7% 32 GREENE 207 305 59,6% 512 257 173 68 7 7 2.7% 33 HENRY 21 31 59,6% 52 26 12 8 2 4 11,5% 34 HICKORY 5 5 5 50,0% 10 4 3 2 2 0 1 10,0% 44 JASPER 97 1112 53,6% 209 113 66 19 6 6 5 5,3% 33 LACLEDE 29 39 57,4% 68 47 12 3 3 3 8.8% 33 LAUWERNOE 26 51 66,2% 77 47 17 6 0 7 9,1% 33 MILLER 15 23 60,5% 38 19 9 5 0 5 13,2% 55 MORGAN 14 20 58,8% 34 15 16 2 1 0 0,0% 33 MILLER 15 65,2% 23 16 6 1 1 0 0,0% 33 OZARK 8 15 65,2% 23 16 6 1 1 0 0,0% 33 OZARK 8 15 65,2% 23 16 6 1 1 0 0,0% 32 FOLK 25 36 59,0% 61 37 18 2 1 1 0,29% 33 OZARK 8 15 65,2% 23 16 6 1 1 0 0,0% 32 FOLK 25 36 59,0% 61 37 18 2 1 1 0,29% 33 OZARK 8 15 65,2% 23 16 6 1 1 0 0,0% 32 FOLK 25 36 59,0% 61 37 18 2 1 1 0,0% 22 FOLK 25 36 59,0% 61 37 18 2 1 1 0,0% 33 OZARK 8 15 65,2% 23 16 6 1 1 0 0 0,0% 32 FOLK 25 36 59,0% 61 37 18 2 1 1 0 2,9% 33 ST.CLAIR 7 8 53,3% 15 9 4 1 1 1 0 6,7% 34 KC REGION ANDREW 2 11 84,6% 13 6 5 0 1 1 1 15,4% 44 BUCHANNAN 73 124 62,9% 17 10 6 5 27 5 0 3 3,0% 22 VERNON 23 24 51,1% 47 27 12 6 0 2 4,3% 22 KC REGION ANDREW 2 11 84,6% 13 6 5 0 1 1 1 15,4% 44 BUCHANNAN 73 124 62,9% 17 10 6 5 27 5 0 1 3 3,0% 22 SW TOTAL 805 1,058 5,68% 1,863 1,022 541 202 32 66 5 5,3% 33 ST.LAIR 5 1 49 49,0% 100 65 27 5 0 1 3 3,0% 22 SELAY 67 144 68,2% 171 11 6 6 5 0 1 1 1 15,4% 44 BUCHANNAN 73 124 62,9% 17 109 47 27 5 5 0 1 3 3,0% 22 ST.CLAIR 7 7 8 53,3% 15 9 4 1 1 0 0 1,05% 24 WEBSTER 34 22 5,58% 13 6 10 5 1 1 1 1,54% 44 BUCHANNAN 73 124 62,9% 17 109 47 27 5 5 9 7 1,1% 34 ST.LAIR 5 5 5 5 5 5 5 5 5 5 5 5 5 5 5 5 5 5 5		BATES	12	11	47.8%	23	11	4	6	2	0	8.7%	37
CEDAR 17 29 63.0% 46 23 14 7 0 2 4.3% 3.4 CHRISTIAN 32 42 56.6% 74 40 21 8 1 4 6.6% 34 CHRISTIAN 32 42 56.6% 74 40 21 8 1 4 6.6% 34 CHRISTIAN 32 42 56.6% 74 40 21 8 1 4 6.6% 34 CHRISTIAN 32 42 16 5 2 1 8 1 4 6.6% 34 CHRISTIAN 32 18 15 45.5% 33 16 9 3 1 4 15.2% 55 CHRISTIAN 32 18 15 45.5% 33 16 9 3 1 1 4 15.2% 55 CHRISTIAN 32 4 16 5 2 1 0 4.2% 52 CHRISTIAN 32 6 2 1 0 4.2% 52 CHRISTIAN 32 6 2 1 0 0 4.2% 52 CHRISTIAN 32 6 2 1 1 0 4.2% 52 CHRISTIAN 32 6 2 1 1 0 4.2% 52 CHRISTIAN 32 CHRISTIAN 33 CHRISTIAN 32 CHRISTIAN 32 CHRISTIAN 32 CHRISTIAN 32 CHRISTIAN 33 CHRISTIAN 32 CHRISTIAN 33 CHRISTIAN 34 CHR		BENTON	23	22	48.9%	45	20	17	5	1	2	6.7%	37
CHRISTIAN 32 42 56.8% 74 40 21 8 1 4 6.8% 36 DADE 4 10 71.4% 14 11 3 0 0 0 0 0 0.0% 13 DALLAS 18 15 45.5% 33 16 9 3 1 4 15.2% 55 DOUGLAS 14 10 41.7% 24 16 5 2 1 0 4.2% 25 GREENE 207 305 59.6% 512 257 173 68 7 7 2.7% 33 HENRY 21 31 59.6% 52 26 12 8 2 4 11.5% 44 HICKORY 5 5 5 50.0% 10 4 3 2 0 1 10.0% 44 HICKORY 5 5 5 50.0% 10 4 3 2 0 1 10.0% 44 JASPER 97 112 53.6% 209 113 66 19 6 5 5.3% 33 LACLEDE 29 39 57.4% 68 47 12 3 3 3 8.8% 22 LAWRENCE 26 51 66.2% 77 47 17 6 0 7 9.1% 33 MILLER 15 23 60.5% 38 19 9 5 0 5 13.2% 55 MORGAN 14 20 58.6% 34 15 16 2 1 0 0 2.9% 33 NEWTON 38 50 58.6% 34 15 16 2 1 0 0 2.9% 33 NEWTON 38 50 58.6% 34 15 16 6 1 0 0 0.0% 29 POLK 25 36 59.0% 61 37 18 2 1 3 6.6% 32 POLK 25 36 59.0% 61 37 18 2 1 3 6.6% 32 ETANEY 17 8 53.3% 15 9 4 1 1 0 0 0.0% 22 POLK 25 36 59.0% 61 37 18 2 1 3 6.6% 32 ETANEY 17 8 53.3% 15 9 4 1 1 0 0 0.0% 22 ETANEY 18 50.3% 15 9 4 1 1 1 0 0.00 0.0% 22 ETANEY 18 50.3% 15 9 4 1 1 1 0 0.00 0.0% 22 ETANEY 18 50.3% 15 9 4 1 1 1 0 0.00 0.0% 22 ETANEY 18 50.3% 15 9 4 1 1 1 0 0.00 0.0% 22 ETANEY 56 36 59.0% 61 37 18 2 1 3 3.8% 22 ETANEY 57 14 94.90% 150 9 4 1 1 0 0.00 0.0% 22 ETANEY 58 50.00 1 1 1 15.4% 47 ETANEY 59 4 1 1 1 0 6.7% 22 ETANEY 50 1 49.49.0% 100 65 27 5 0 3 3.00 1 1 1 15.4% 48 EVERNON 23 24 51.1% 47 27 12 6 0 2 2 4.3% 22 EVERNON 23 24 51.1% 47 27 12 6 0 2 2 4.3% 22 EVERNON 24 51.1% 49.9% 100 65 27 5 0 3 3.00 1 5 1 1 1 3.8% 22 EVERNON 25 EVERNON 26 50.00 1 1 1 15.4% 48 EVERNON 27 1 14 68.2% 21 1 10 63 25 4 9 6.2% 33 EVERNON 28 50.00 1 1 1 1 15.4% 48 EVERNON 29 11 1 10 63 25 4 9 6.2% 33 EVERNON 30 10 5 10 1 1 10 66 1 1 0 0 0.0% 22 EVERNON 40 1 1 1 10 65 25 4 9 6.2% 33 EVERNON 40 1 1 10 65 2 7 5 0 1 1 1 1 15.4% 48 EVERNON 50 1 1 1 1 1 1 1 1 1 1 1 1 1 1 1 1 1 1 1		CAMDEN	_	30	51.7%	58		18	6	1	4	8.6%	41
DADE 4 10 71.4% 14 11 3 0 0 0 0.0% 15 DALLAS 18 15 45.5% 33 16 9 3 1 4 4 15.2% 55 DOUGLAS 14 10 41.7% 24 16 5 2 1 0 4.2% 22 GREENE 207 305 59.6% 512 257 173 68 7 7 2.7% 33 HENRY 21 31 59.5% 52 26 12 8 2 4 11.5% 44 HICKORY 5 5 50.0% 10 4 3 2 0 1 110.0% 44 HICKORY 5 5 5 50.0% 10 4 3 2 0 1 110.0% 44 JASPER 97 112 53.6% 29 113 66 19 6 5 5.3% 33 LACLEDE 29 39 57.4% 68 47 12 3 3 3 8.8% 29 LAWRENCE 26 51 66.2% 77 47 17 6 0 7 9.1% 33 MILLER 15 23 66.5% 38 19 9 5 0 5 13.2% 55 MORGAN 14 20 58.5% 34 15 16 2 1 0 2.9% 33 NEWTON 38 50 56.6% 88 45 27 12 2 2 4.5% 33 NEWTON 38 50 56.6% 88 45 27 12 2 2 2 4.5% 33 ST CLAIR 7 8 53.3% 15 9 4 1 1 0 0.00% 22 FOLK 25 36 59.0% 61 37 18 2 1 3 6.6% 37 ST CLAIR 7 8 53.3% 15 9 4 1 1 0 0.00% 22 SW TOTAL 805 1.05 56.6% 58.8 14 10 0 5 1 1 3.8% 22 TANEY 51 49 49.0% 100 65 27 5 0 3 3.0% 22 SW TOTAL 805 1.05 56.8% 13 6 1 0 5 1 1 1 3.8% 22 TANEY 51 49 49.0% 100 65 27 5 0 3 3.0% 22 SW TOTAL 805 1.05 56.8% 14 10 0 5 2 4.3% 22 SW TOTAL 805 1.05 56.8% 14 10 0 5 2 4.3% 22 SW TOTAL 805 1.05 56.8% 11 0 0 5 2 4.3% 22 SW TOTAL 805 1.05 56.8% 14 40 10 5 65 27 5 0 3 3.0% 22 SW TOTAL 805 1.05 56.8% 14 40 10 6 5 27 5 0 3 3.0% 22 SW TOTAL 805 1.05 56.8% 14 40 10 6 5 27 5 0 3 3.0% 22 SW TOTAL 805 1.05 56.8% 14 40 10 6 5 27 5 0 3 3.0% 22 SW TOTAL 805 1.05 56.8% 14 40 10 6 5 27 5 0 3 3.0% 22 SW TOTAL 805 1.05 56.8% 1,663 1.022 541 202 32 66 5.3% 33 ST CLAIR 7 14 68.2% 211 110 63 25 4 9 6.2% 33 ST CLAIB 5 1 3 37.5% 8 4 1 1 2 1 0 12.5% 33 ST LREGION FRANKIN 56 58 50.9% 210 110 56 30 4 10 6.2% 33 ST LREGION FRANKIN 56 58 50.9% 210 110 56 30 4 10 6.2% 33 ST LREGION FRANKIN 56 58 50.9% 210 110 56 30 4 10 6.2% 33 ST LREGION FRANKIN 56 58 50.9% 210 110 56 30 4 10 6.2% 33 ST LOUIS COUNTY 677 676 50.0% 1,333 862 331 111 1 4 3 5 3.6% 33 UNKNOWN 6 0 0 0 0 0 0 0 0 0 0 0 0 0 0 0 0 0 0		CEDAR		29	63.0%			14	7	0	2	4.3%	34
DALLAS 18 15 45.5% 33 16 9 31 1 4 15.2% 57 DOUGLAS 14 10 41.7% 24 16 5 2 10 04.2% 24 26 GREENE 207 305 59.6% 512 257 173 68 7 7 2.7% 31 HENRY 21 31 59.6% 52 26 12 8 2 41 11.5% 41 11.6% 41 11.6% 41 11.6% 41 11.6% 41 11.6% 41 11.6% 41 11.6% 41 11.6% 41 11.6% 41 11.6% 41 11.6% 41 11.6% 41 11.6% 41 11.6% 41 11.6% 41 11.6% 41 11.6% 41 11.6% 41 11.6% 41 11.6% 41 11.6% 41 11.6% 41 11.6% 41 11.6% 41 11.6% 41 11.6% 41 11.6% 41 11.6% 41 11.6% 41 11.6% 41 11.6% 41 11.6% 41 11.6% 41 11.6% 41 11.6% 41 11.6% 41 11.6% 41 11.6% 41 11.6% 41 11.6% 41 11.6% 41 11.6% 41 11.6% 41 11.6% 41 11.6% 41 11.6% 41 11.6% 41 11.6% 41 11.6% 41 11.6% 41 11.6% 41 11.6% 41 11.6% 41 11.6% 41 11.6% 41 41 41 41 41 41 41 41 41 4		CHRISTIAN	32	42	56.8%	74	40	21	8	1	4	6.8%	36
DOUGLAS		DADE		10	71.4%			3	0	0	0	0.0%	13
GREENE 207 305 59.6% 512 257 173 68 7 7 2.7% 33 HENRY 21 31 59.6% 52 26 12 8 2 4 11.5% 44 HICKORY 5 5 5 50.0% 10 4 3 2 0 1 10.0% 44 JASPER 97 112 53.6% 209 113 66 19 6 5 5.3% 33 LACLEDE 29 39 57.4% 68 47 12 3 3 3 3 8.8% 22 LAWRENCE 26 51 66.2% 77 47 17 6 0 7 9.1% 33 MCDONALD 8 25 75.8% 33 15 12 6 0 0 0 0.0% 33 MILLER 15 23 60.5% 38 19 9 5 0 5 13.2% 55 MORGAN 14 20 58.8% 34 15 16 2 1 0 0 2.9% 35 NEWTON 38 50 56.8% 88 45 27 12 2 2 4.5% 33 OZARK 8 15 66.2% 23 16 6 1 0 0 0 0.0% 22 FOLK 25 36 59.0% 61 37 18 2 1 0 6.6% 37 ST CLAIR 7 8 53.3% 15 9 4 1 1 0 6.7% 21 STONE 26 27 50.9% 53 36 10 5 1 1 1 3.8% 22 TANEY 51 49 49.0% 100 65 27 5 0 0 3 3 3.0% 22 VERNON 23 24 51.1% 47 27 12 6 0 0 2 0.0% 22 SW TOTAL 805 1,058 56.8% 1,063 1,022 541 20 2 3 6 6 5.3% 32 NEWSTON 23 24 51.1% 47 27 12 6 0 2 4.3% 22 SW TOTAL 805 1,058 56.8% 1,063 1,022 541 20 2 3 6 6 5.3% 32 SW TOTAL 805 1,058 56.8% 1,063 1,022 541 20 2 3 2 6 6 5.3% 32 SW TOTAL 805 1,058 56.8% 1,063 1,022 541 20 2 3 6 6 5.3% 32 SW TOTAL 805 1,058 56.8% 1,063 1,022 541 20 2 3 6 6 5.3% 32 SW TOTAL 805 1,058 56.8% 1,063 1,022 541 20 2 3 6 6 5.3% 33 JASPER 34 22 39.3% 56 38 14 4 0 0 0 0.0% 22 SW TOTAL 805 1,058 56.8% 1,063 1,022 541 20 2 3 6 6 5.3% 33 JASPER 34 22 39.3% 56 38 14 4 0 0 0 0.0% 22 SW TOTAL 805 1,058 56.8% 1,063 1,022 541 20 2 3 6 6 5.3% 33 JASPER 34 22 39.3% 56 38 14 4 0 0 0 0.0% 22 SW TOTAL 805 1,058 56.8% 1,063 1,022 541 20 2 3 6 6 5.3% 33 JASPER 34 22 39.3% 56 38 14 4 0 0 0 0.0% 22 SW TOTAL 805 1,058 56.8% 1,063 1,022 541 20 2 3 6 6 5.3% 33 JASPER 34 22 39.3% 56 38 14 4 0 0 0 0.0% 22 SW TOTAL 805 1,058 56.8% 1,063 1,022 541 20 3 3 5 6 5 5 5 5 5 5 5 5 5 5 5 5 5 5 5 5		DALLAS	18	15	45.5%	33	16	9	3	1	4	15.2%	51
HENRY		DOUGLAS	14	10	41.7%	24		_					24
HICKORY			_										31
JASPER							26						40
LACLEDE 29 39 57.4% 68 47 12 3 3 3 3 8.8% 25 LAWRENCE 26 51 66.2% 77 47 17 6 0 7 9.1% 33 MCDONALD 8 25 75.8% 33 15 12 6 0 0 0 0.0% 33 MILLER 15 23 60.5% 38 19 9 5 0 5 13.2% 55 MORGAN 14 20 58.8% 34 15 16 2 1 0 2.9% 37 NEWTON 38 50 56.8% 88 45 27 12 2 2 4.5% 33 NEWTON 38 50 56.8% 88 45 27 12 2 2 4.5% 33 ST CLAIR 7 8 53.3% 15 9 4 1 1 0 0 0 0.0% 22 ST CANARY 51 49 49.0% 100 65 27 5 0 3 3.0% 25 VERNON 23 24 51.1% 47 27 12 6 0 2 4.3% 25 SW TOTAL 805 1,058 56.8% 1,063 1,025 54 4 0 0 0 0.0% 22 SW TOTAL 805 1,058 56.8% 1,063 1,025 54 4 0 0 0 0.0% 22 SW TOTAL 805 1,058 56.8% 1,063 1,063 1,063 1,063 1,063 1,063 1,063 1,063 1,063 1,063 1,063 1,063 1,063 1,063 1,063 1,063 1,063 1,063 1,063 1,063 1,063 1,063 1,063 1,063 1,063 1,063 1,063 1,063 1,063 1,063 1,063 1,063 1,063 1,063 1,063 1,063 1,063 1,063 1,063 1,063 1,063 1,063 1,063 1,063 1,063 1,063 1,063 1,063 1,063 1,063 1,063 1,063 1,063 1,063 1,063 1,063 1,063 1,063 1,063 1,063 1,063 1,063 1,063 1,063 1,063 1,063 1,063 1,063 1,063 1,063 1,063 1,063 1,063 1,063 1,063 1,063 1,063 1,063 1,063 1,063 1,063 1,063 1,063 1,063 1,063 1,063 1,063 1,063 1,063 1,063 1,063 1,063 1,063 1,063 1,063 1,063 1,063 1,063 1,063 1,063 1,063 1,063 1,063 1,063 1,063 1,063 1,063 1,063 1,063 1,063 1,063 1,063 1,063 1,063 1,063 1,063 1,063 1,063 1,063 1,063 1,063 1,063 1,063 1,063 1,063 1,063 1,063 1,063 1,063 1,063 1,063 1,063 1,063 1,063 1,063 1,063 1,063 1,063 1,063 1,063 1,063 1,063 1,063 1,063 1,063 1,063 1,063 1,063 1,063 1,063 1,063 1,063 1,063 1,063 1,063 1,063 1,063 1,063 1,063 1,063 1,063 1,063 1,063 1,063 1,063 1,063 1,063 1,063 1,063 1,063 1,063 1,063 1,063 1,063 1,063 1,063 1,063 1,063 1,063 1,063 1,063 1,063 1,063 1,063 1,063 1,063 1,063 1,063 1,063 1,063 1,063 1,063 1,063 1,063 1,063 1,063 1,063 1,063 1,063 1,063 1,063 1,063 1,063 1,063 1,063 1,063 1,063 1,063 1,063 1,063 1,063 1,063 1,063 1,063 1,063 1,063 1,063 1,063 1,063 1,063 1,063 1,063 1,063 1,063 1,063 1,063 1,063 1,063 1,063 1,063 1,063 1,063 1,063 1,063 1,063 1,063 1,063 1,063 1,063 1,063 1,063 1,063 1,063 1,063 1,063 1,0			_				·						40
LAWRENCE 26 51 66.2% 77 47 17 6 0 7 9.1% 33													32
MCDONALD													29
MILLER 15 23 60.5% 38 19 9 5 0 5 13.2% 55 MORGAN 14 20 58.8% 34 15 16 2 1 0 2.9% 33 NEWTON 38 50 56.8% 88 45 27 12 2 2 4.5% 33 OZARK 8 15 65.2% 23 16 6 1 0 0 0 0.0% 2 POLK 25 36 59.0% 61 37 18 2 1 3 6.6% 33 ST CLAIR 7 8 53.3% 15 9 4 1 1 0 6.7% 22 STONE 26 27 50.9% 53 36 10 5 1 1 3.8% 22 TANEY 51 49 49.0% 100 65 27 5 0 3 3 0.0% 22 VERNON 23 24 51.1% 47 27 12 6 0 2 4.3% 22 WEBSTER 34 22 39.3% 56 38 14 4 0 0 0 0.0% 22 SW TOTAL 805 1,058 56.8% 1,863 1,022 541 202 32 66 5.3% 33 KC REGION ANDREW 2 1 11 44 68.2% 11 110 63 25 4 9 6.2% 33 DE KALB 5 3 37.5% 8 4 1 2 1 1 1.56 1 1 1.54% 34 DE KALB 6 5 3 3.75.5% 8 4 1 2 2 1 1 1 10 6.2% 33 DE KALB 6 6 1,076 61.8% 1,742 993 490 167 27 65 5.3% 33 ST LOUIS COUNTY 677 676 50.9% 11,052 767 22 66 9 21 2.7% 33 ST LOUIS COUNTY 677 676 50.0% 1,363 862 331 111 14 35 3.6% 33 ST LOUIS COUNTY 677 676 50.0% 1,363 862 331 111 14 35 3.6% 33 ST LOUIS COUNTY 677 676 50.0% 1,363 862 331 111 14 35 3.6% 33 UNKNOWN 0 0 0 0 0 0 0 0 0 0 0 0 0 0 0 0 0 0 0											-		
MORGAN													
NEWTON 38 50 56.8% 88 45 27 12 2 2 4.5% 32													
OZARK 8 15 65.2% 23 16 6 1 0 0.0% 22 POLK 25 36 59.0% 61 37 18 2 1 3 6.6% 3° ST CLAIR 7 8 53.3% 15 9 4 1 1 0 6.7% 2° STONE 26 27 50.9% 53 36 10 5 1 1 3.8% 2° TANEY 51 49 49.0% 100 65 27 5 0 3 3.0% 2° VERNON 23 24 51.1% 47 27 12 6 0 2 4.3% 2° WEBSTER 34 22 39.3% 56 38 14 4 0 0 0.0% 2° SW TOTAL 805 1,058 56.8% 1,863 1,022 541 202 32													
POLK 25 36 59.0% 61 37 18 2 1 3 6.6% 33 ST CLAIR 7 8 53.3% 15 9 4 1 1 0 6.7% 26 STONE 26 27 50.9% 53 36 10 5 1 1 3.8% 24 TANEY 51 49 49.0% 100 65 27 5 0 3 3.0% 29 VERNON 23 24 51.1% 47 27 12 6 0 2 4.3% 29 WEBSTER 34 22 39.3% 56 38 14 4 0 0 0.0% 29 SW TOTAL 805 1,058 56.8% 1,863 1,022 541 202 32 66 5.3% 33 KC REGION ANDREW 2 11 84.6% 13 6 5 0 1 1 15.4% 40 BUCHANAN 73 124 62.9% 197 109 47 27 5 9 7.1% 38 CLAY 67 144 68.2% 211 110 63 25 4 9 6.2% 33 DE KALB 5 3 37.5% 8 4 1 2 1 0 12.5% 33 JACKSON 491 751 60.5% 1,242 712 361 108 16 45 4.9% 30 PLATTE 28 43 60.6% 71 52 13 5 0 1 1.4% 22 KC TOTAL 666 1,076 61.8% 1,742 993 490 167 27 65 5.3% 33 STL REGION FRANKLIN 56 58 50.9% 114 61 35 14 1 3 3.5% 33 STL REGION FRANKLIN 56 58 50.9% 114 61 35 14 1 3 3.5% 33 ST CHARLES 84 125 59.5% 210 110 56 30 4 10 6.7% 34 ST LOUIS COUNTY 677 676 50.0% 1,353 862 331 111 14 35 3.6% 36 ST LOUIS CITY 659 433 39.7% 1,092 767 229 66 9 21 2.7% 30 UNKNOWN 0 0 0 0 0 0 0 0 0 0 0 0 0 0 0 0 0 0											1		
ST CLAIR 7 8 53.3% 15 9 4 1 1 0 6.7% 28 STONE 26 27 50.9% 53 36 10 5 1 1 3.8% 24 TANEY 51 49 49.0% 100 65 27 5 0 3 3.0% 25 VERNON 23 24 51.1% 47 27 12 6 0 2 4.3% 29 WEBSTER 34 22 39.3% 56 38 14 4 0 0 0.0% 2 SW TOTAL 805 1,058 56.8% 1,863 1,022 541 202 32 66 5.3% 33 KC REGION ANDREW 2 11 84.6% 13 6 5 0 1 1 15.4% 40 BUCHANAN 73 124 62.9% 197 109 47													
STONE 26 27 50.9% 53 36 10 5 1 1 3.8% 24 TANEY 51 49 49.0% 100 65 27 5 0 3 3.0% 29 VERNON 23 24 51.1% 47 27 12 6 0 2 4.3% 29 WEBSTER 34 22 39.3% 56 38 14 4 0 0 0.0% 22 SW TOTAL 805 1,058 56.8% 1,863 1,022 541 202 32 66 5.3% 33 KC REGION ANDREW 2 11 84.6% 13 6 5 0 1 1 15.4% 40 BUCHANAN 73 124 62.9% 197 109 47 27 5 9 7.1% 34 CLAY 67 144 68.2% 211 110 63 25 4 9 6.2% 33 DE KALB 5 3 37.5% 8 4 1 2 1 0 12.5% 33 JACKSON 491 751 60.5% 1,242 712 361 108 16 45 4.9% 30 PLATTE 28 43 60.6% 71 52 13 5 0 1 1.4% 22 KC TOTAL 666 1,076 61.8% 1,742 993 490 167 27 65 5.3% 33 STL REGION FRANKLIN 56 58 50.9% 114 61 35 14 1 3 3.5% 33 ST CHARLES 84 125 59.5% 210 110 56 30 4 10 6.7% 34 ST LOUIS COUNTY 677 676 50.0% 1,353 862 331 111 14 35 3.6% 30 ST LOUIS CITY 659 433 39.7% 1,092 767 229 66 9 21 2.7% 22 STL TOTAL 1,561 1,417 47.6% 2,978 1,904 713 245 34 82 3.9% 30 UNKNOWN 0 0 0 0 0 0 0 0 0 0 0 0 0 0 0 0 0 0											1		
TANEY 51 49 49.0% 100 65 27 5 0 3 3.0% 29 VERNON 23 24 51.1% 47 27 12 6 0 2 4.3% 29 WEBSTER 34 22 39.3% 56 38 14 4 0 0 0 0.0% 27 SW TOTAL 805 1,058 56.8% 1,863 1,022 541 202 32 66 5.3% 33 KC REGION ANDREW 2 11 84.6% 13 6 5 0 1 1 1,54% 40 BUCHANAN 73 124 62.9% 197 109 47 27 5 9 7.1% 33 CLAY 67 144 68.2% 211 110 63 25 4 9 6.2% 33 DE KALB 5 3 37.5% 8 4 1 2 1 1 2 1 0 12.5% 33 JACKSON 491 751 60.5% 1,242 712 361 108 16 45 4.9% 30 PLATTE 28 43 60.6% 71 52 13 5 0 1 1.4% 23 KC TOTAL 666 1,076 61.8% 1,742 993 490 167 27 65 5.3% 33 STL REGION FRANKLIN 56 58 50.9% 114 61 35 14 1 3 3.5% 33 STL REGION FRANKLIN 56 58 50.9% 114 61 35 14 1 3 3.5% 33 STL REGION FRANKLIN 56 58 50.9% 114 61 35 14 1 3 3.5% 33 ST CHARLES 84 125 59.8% 209 104 62 24 6 13 9.1% 40 ST LOUIS COUNTY 677 676 50.0% 1,353 862 331 111 14 35 3.6% 30 STL TOTAL 1,561 1,417 47.6% 2,978 1,904 713 245 34 82 3.9% 30 UNKNOWN 0 0 0 0 0 0 0 0 0 0 0 0 0 0 0 0.0%													
VERNON 23 24 51.1% 47 27 12 6 0 2 4.3% 29 WEBSTER 34 22 39.3% 56 38 14 4 0 0 0.0% 2 SW TOTAL 805 1,058 56.8% 1,863 1,022 541 202 32 66 5.3% 32 KC REGION ANDREW 2 11 84.6% 13 6 5 0 1 1 15.4% 40 BUCHANAN 73 124 62.9% 197 109 47 27 5 9 7.1% 36 CLAY 67 144 68.2% 211 110 63 25 4 9 6.2% 33 DE KALB 5 3 37.5% 8 4 1 2 1 0 12.5% 33 JACKSON 491 751 60.5% 1,242 712 361<								_				ł	
WEBSTER 34 22 39.3% 56 38 14 4 0 0 0.0% 2° SW TOTAL 805 1,058 56.8% 1,863 1,022 541 202 32 66 5.3% 32 KC REGION ANDREW 2 11 84.6% 13 6 5 0 1 1 15.4% 40 BUCHANAN 73 124 62.9% 197 109 47 27 5 9 7.1% 38 CLAY 67 144 68.2% 211 110 63 25 4 9 6.2% 33 DE KALB 5 3 37.5% 8 4 1 2 1 0 12.5% 38 JACKSON 491 751 60.5% 1,242 712 361 108 16 45 4.9% 30 PLATTE 28 43 60.6% 71 52 <t< td=""><td></td><td></td><td></td><td></td><td></td><td></td><td></td><td></td><td></td><td></td><td></td><td></td><td></td></t<>													
SW TOTAL 805 1,058 56.8% 1,863 1,022 541 202 32 66 5.3% 32 KC REGION ANDREW 2 11 84.6% 13 6 5 0 1 1 15.4% 40 BUCHANAN 73 124 62.9% 197 109 47 27 5 9 7.1% 38 CLAY 67 144 68.2% 211 110 63 25 4 9 6.2% 33 DE KALB 5 3 37.5% 8 4 1 2 1 0 12.5% 38 JACKSON 491 751 60.5% 1,242 712 361 108 16 45 4.9% 30 PLATTE 28 43 60.6% 71 52 13 5 0 1 1.4% 23 STL REGION FRANKLIN 56 58 50.9% 114													
KC REGION ANDREW 2 11 84.6% 13 6 5 0 1 1 15.4% 44 BUCHANAN 73 124 62.9% 197 109 47 27 5 9 7.1% 38 CLAY 67 144 68.2% 211 110 63 25 4 9 6.2% 33 DE KALB 5 3 37.5% 8 4 1 2 1 0 12.5% 35 JACKSON 491 751 60.5% 1,242 712 361 108 16 45 4.9% 30 PLATTE 28 43 60.6% 71 52 13 5 0 1 1.4% 22 KC TOTAL 666 1,076 61.8% 1,742 993 490 167 27 65 5.3% 3 STL REGION FRANKLIN 56 58 50.9% 114													
BUCHANAN 73 124 62.9% 197 109 47 27 5 9 7.1% 35 CLAY 67 144 68.2% 211 110 63 25 4 9 6.2% 33 DE KALB 5 3 37.5% 8 4 1 2 1 0 12.5% 36 JACKSON 491 751 60.5% 1,242 712 361 108 16 45 4.9% 36 PLATTE 28 43 60.6% 71 52 13 5 0 1 1.4% 23 KC TOTAL 666 1,076 61.8% 1,742 993 490 167 27 65 5.3% 3 STL REGION FRANKLIN 56 58 50.9% 114 61 35 14 1 3 3.5% 32 JEFFERSON 85 125 59.5% 210 110	KC REGION												
CLAY 67 144 68.2% 211 110 63 25 4 9 6.2% 33 DE KALB 5 3 37.5% 8 4 1 2 1 0 12.5% 35 JACKSON 491 751 60.5% 1,242 712 361 108 16 45 4.9% 30 PLATTE 28 43 60.6% 71 52 13 5 0 1 1.4% 23 KC TOTAL 666 1,076 61.8% 1,742 993 490 167 27 65 5.3% 3 STL REGION FRANKLIN 56 58 50.9% 114 61 35 14 1 3 3.5% 32 STL REGION 85 125 59.5% 210 110 56 30 4 10 6.7% 34 ST CHARLES 84 125 59.8% 209	NO REGION						_						35
DE KALB 5 3 37.5% 8 4 1 2 1 0 12.5% 38 JACKSON 491 751 60.5% 1,242 712 361 108 16 45 4.9% 30 PLATTE 28 43 60.6% 71 52 13 5 0 1 1.4% 23 KC TOTAL 666 1,076 61.8% 1,742 993 490 167 27 65 5.3% 37 STL REGION FRANKLIN 56 58 50.9% 114 61 35 14 1 3 3.5% 32 JEFFERSON 85 125 59.5% 210 110 56 30 4 10 6.7% 32 ST CHARLES 84 125 59.8% 209 104 62 24 6 13 9.1% 40 ST LOUIS COUNTY 677 676 50.0% 1,353 862 331 111 14 35 3.6% 30 ST LOUIS CITY 659 433 39.7% 1,092 767 229 66 9 21 2.7% 27 STL TOTAL 1,561 1,417 47.6% 2,978 1,904 713 245 34 82 3.9% 30 UNKNOWN 0 0 0 0 0 0 0 0 0													
JACKSON 491 751 60.5% 1,242 712 361 108 16 45 4.9% 30													35
PLATTE 28 43 60.6% 71 52 13 5 0 1 1.4% 23 24 25 27 27 27 27 27 27 27							-						30
KC TOTAL 666 1,076 61.8% 1,742 993 490 167 27 65 5.3% 3° STL REGION FRANKLIN 56 58 50.9% 114 61 35 14 1 3 3.5% 32 JEFFERSON 85 125 59.5% 210 110 56 30 4 10 6.7% 3° ST CHARLES 84 125 59.8% 209 104 62 24 6 13 9.1% 40 ST LOUIS COUNTY 677 676 50.0% 1,353 862 331 111 14 35 3.6% 30 ST LOUIS CITY 659 433 39.7% 1,092 767 229 66 9 21 2.7% 27 STL TOTAL 1,561 1,417 47.6% 2,978 1,904 713 245 34 82 3.9% 30 UNKNOWN 0 0 0<												ł	23
STL REGION FRANKLIN 56 58 50.9% 114 61 35 14 1 3 3.5% 32 JEFFERSON 85 125 59.5% 210 110 56 30 4 10 6.7% 34 ST CHARLES 84 125 59.8% 209 104 62 24 6 13 9.1% 40 ST LOUIS COUNTY 677 676 50.0% 1,353 862 331 111 14 35 3.6% 30 ST LOUIS CITY 659 433 39.7% 1,092 767 229 66 9 21 2.7% 27 STL TOTAL 1,561 1,417 47.6% 2,978 1,904 713 245 34 82 3.9% 30 UNKNOWN 0 0 0 0 0 0 0 0 0 0 0 0 0 0 0 0 0 <			_									-	31
JEFFERSON 85 125 59.5% 210 110 56 30 4 10 6.7% 34 57 57 59.8% 209 104 62 24 6 13 9.1% 40 57 57 676 50.0% 1,353 862 331 111 14 35 3.6% 30 57 LOUIS CITY 659 433 39.7% 1,092 767 229 66 9 21 2.7% 27 57 57 57 57 57 57 57	STI REGION												32
ST CHARLES 84 125 59.8% 209 104 62 24 6 13 9.1% 40 ST LOUIS COUNTY 677 676 50.0% 1,353 862 331 111 14 35 3.6% 30 ST LOUIS CITY 659 433 39.7% 1,092 767 229 66 9 21 2.7% 27 STL TOTAL 1,561 1,417 47.6% 2,978 1,904 713 245 34 82 3.9% 30 UNKNOWN 0 0 0 0 0 0 0 0 0 0 0 0	5.2.K20101V												34
ST LOUIS COUNTY 677 676 50.0% 1,353 862 331 111 14 35 3.6% 30 ST LOUIS CITY 659 433 39.7% 1,092 767 229 66 9 21 2.7% 27 STL TOTAL 1,561 1,417 47.6% 2,978 1,904 713 245 34 82 3.9% 30 UNKNOWN 0 0 0 0 0 0 0 0 0 0 0 0 0 0 0 0 0 0 0 0 0 0 0 0 0 0 0 0 0 0 0 0 0 0 0 0 0 0 0 0 0 0 0 0 0 0 0 0 0 0 0 0 0 0 0 0 0 0 0 0 0													40
ST LOUIS CITY 659 433 39.7% 1,092 767 229 66 9 21 2.7% 27 STL TOTAL 1,561 1,417 47.6% 2,978 1,904 713 245 34 82 3.9% 30 UNKNOWN 0 0 0 0 0 0 0 0 0 0 0 0 0 0 0 0 0 0 0 0 0 0 0 0 0 0 0 0 0 0 0 0 0 0 0 0 0 0 0 0 0 0 0 0 0 0 0 0 0 0 0 0 0 0 0 0 0 0 0 0 0 0 0 0 0 0 0 0 0 0 0 0 0 0 0 0													30
STL TOTAL 1,561 1,417 47.6% 2,978 1,904 713 245 34 82 3.9% 30 UNKNOWN 0 0 0 0 0 0 0 0 0 0 0 0 0 0 0 0 0 0 0													27
UNKNOWN 0 0 0.0% 0 0 0 0 0.0% 0												-	30
	UNKNOWN												0
						×	·	_					32

DSS MONTHLY MANAGEMENT REPORT / PAGE 85

TABLE 16 MHABD NON-BLIND APPLICATIONS FOR PERSONS 65+ YEARS OF AGE SEPTEMBER 2018

						DAY	S FOR APF	PLICATION	RESOLUT	ION		
		#	#	PERCENT	TOTAL	30 DAYS	31-45	46-90	91-105	OVER	% OVER	AVERAGE
	1	APPROVED	REJECTED		RESOLVED	OR LESS	DAYS	DAYS	DAYS	105 DAYS		DAYS
NW REGION		1	1	50.0%	2	1	1	0				25
	CALDWELL	3	5	62.5%	8	5	3	0	0			24
	CARROLL	1	2	66.7%	3	0	3	0	0	0		42
	CASS	29	9	23.7%	38	32	4	2	0	0		22
	CHARITON	1	2	66.7%	3	3	0	0	0	0		21
	CLINTON	4	5	55.6%	9	2	2	5	0	0		45
	COOPER	6		50.0%	12	8	4	0	0	0		25
	DAVIESS	1	1	50.0%	2	0	1	1	0			42
	GENTRY	1	0	0.0%	1	1	0	0	0			27
	GRUNDY	9		10.0%	10	6 5	4 0	0	0			25 5
	HARRISON	5 0		0.0%	5 2	0	1	0	0			
	HOLT JOHNSON	4		100.0% 33.3%	6	5	0	1	0	·	50.0% 16.7%	110 21
	LAFAYETTE	9		33.3% 47.1%	17	12	4	1	0	0	5.9%	22
	LINN	6		40.0%	10	8	2	0	0			23
	LIVINGSTON	9		35.7%	14	12	2	0	0	0		14
	MERCER	2		50.0%	4	3	1	0	0	0		17
	NODAWAY	1	2	66.7%	3	3 1	2	0	0			32
	PETTIS		9	39.1%								22
<u> </u>	PUTNAM	14 2	0	0.0%	23 2	18 2	2 0	3 0	0			22
	RAY	7			12		4	1	0		16.7%	
	SALINE	6	5 2	41.7% 25.0%		6 4	2	1	1	0		37 31
	SULLIVAN	3		0.0%	8	2	0	1	0			25
	WORTH	0	0	0.0%	0	0	0	0	0	0		25
	NW TOTAL	124	73	37.1%	197	136	42	16	1	2		25
NE REGION	ADAIR	3	5	62.5%	8	6	2	0	0	0		22
NE REGION	AUDRAIN	5	6	54.5%	11	5	3	2	1	0	27.3%	39
	BOONE	40	18	31.0%	58	37	18	2	0	1	5.2%	25
	CALLAWAY	17	11	39.3%	28	18	7	3	0	0		24
	CLARK	2	2	50.0%	4	3	0	1	0	0	25.0%	25
	COLE	21	9	30.0%	30	19	6	5	0		16.7%	27
	GASCONADE	2	5	71.4%	7	6	1	0	0			21
	HOWARD	3	_	50.0%	6	5	1	0	0			11
	KNOX	1	4	80.0%	5	3	0	0	0		40.0%	84
	LEWIS	3		50.0%	6	3	1	1	0		33.3%	37
	LINCOLN	6	_		11	9	2	0				19
	MACON	11	5	31.3%	16	13	2	1	0			18
	MARION	15		28.6%	21	12	6	3	0			31
	MONITEAU	3		25.0%	4	1	1	1	0		50.0%	59
	MONROE	1		0.0%	1	1	0	0	0	0		7
	MONTGOMERY	7		41.7%	12	8	1	3		0		33
	OSAGE	1		0.0%	1	1	0	0	0			21
	PIKE	3	9	75.0%	12	10	1	1	0	0		16
	RALLS	3		0.0%	3	3	0	0	0	0		12
	RANDOLPH	9		43.8%	16	10	5	1	0			20
	SCHUYLER	0		0.0%	0	0	0	0	0	0		0
	SCOTLAND	0		100.0%	1	0	0	0			100.0%	180
	SHELBY	2			2	1	0	1	0	0		40
	WARREN	8		46.7%	15	11	4	0	0	0		21
	NE TOTAL	166	112	40.3%	278	185	61	25	1	6	11.5%	27
SE REGION	BOLLINGER	2	2	50.0%	4	1	3	0		0	0.0%	33
	BUTLER	16	11	40.7%	27	15	11	1	0	0	3.7%	24
	CAPE GIRARDEAU	25	11	30.6%	36	18	12	4	1	1	16.7%	33
	CARTER	3	4	57.1%	7	4	3	0	0	0	0.0%	21
	CRAWFORD	6	8	57.1%	14	8	6	0	0	0	0.0%	30
	DENT	6	5	45.5%	11	5	3	3	0	0	27.3%	36
	DUNKLIN	4	6	60.0%	10	6	3	0	0	1	10.0%	37
	HOWELL	25	12	32.4%	37	20	13	3	0	1	10.8%	34
	IRON	5		16.7%	6	6	0	0	0	0	0.0%	14
	MADISON	11	5	31.3%	16	13	2	1	0	0	6.3%	20
	MARIES	2	2	50.0%	4	3	0	1	0	0	25.0%	25

TABLE 16 MHABD NON-BLIND APPLICATIONS FOR PERSONS 65+ YEARS OF AGE SEPTEMBER 2018

											•	
		#	#	PERCENT	TOTAL	30 DAYS	S FOR APF 31-45	46-90	RESOLUT 91-105	OVER	% OVER	AVERAGE
			# REJECTED	_	_	OR LESS	DAYS	DAYS	DAYS	105 DAYS		DAYS
SE REGION	MISSISSIPPI	8		46.7%	15	8		3	0			27
	NEW MADRID	8		42.9%	14	11	3	0	0			16
	OREGON	3	0	0.0%	3	1	2	0	0			30
	PEMISCOT	7	5	41.7%	12	8		0	0			23
	PERRY	8	8	50.0%	16	12	4	0	0		0.070	21
	PHELPS	10	6	37.5%	16	10	5	1	0			29
	PULASKI	9	3	25.0%	12	9		0	0	_	0.0,0	20
	REYNOLDS	2	2	50.0%	4	3	0	1	0	_	0.070	27
	RIPLEY	2	3	60.0%	5	5	0	0	0			2
			_		_				0			24
	ST FRANCOIS	22	12	35.3%	34 7	26	6	2	0		0.070	22
	STE GENEVIEVE	3	4	57.1%	•	6	1	0		_	0.070	
	SCOTT	23	10	30.3%	33	27	4	2	0		, .	21
	SHANNON	8		11.1%	9	8	1	0	0		0.070	13
	STODDARD	9	4	30.8%	13	11	1	1	0		, ,	21
	TEXAS	7	4	36.4%	11	8	1	0	1	1	.0.270	42
	WASHINGTON	2	4	66.7%	6	6		0	0		0.070	16
	WAYNE	5	1	16.7%	6	5	1	0	0	_		18
	WRIGHT	8	10	55.6%	18	10		0	0		0.070	26
	SE TOTAL	249	157	38.7%	406	273	104	23	2		,	26
SW REGION	BARRY	11	14	56.0%	25	17	7	1	0	0		24
	BARTON	7	4	36.4%	11	5	5	1	0	0	9.1%	
	BATES	10	3	23.1%	13	10	2	1	0	0	7.7%	25
	BENTON	4	4	50.0%	8	6	2	0	0	0	0.0%	23
	CAMDEN	4	6	60.0%	10	9	1	0	0	0	0.0%	15
	CEDAR	5	5	50.0%	10	6	3	1	0	0	10.0%	27
	CHRISTIAN	9	11	55.0%	20	11	7	1	0	1	10.0%	32
	DADE	1	3	75.0%	4	2	2	0	0	0	0.0%	25
	DALLAS	5	9	64.3%	14	12	2	0	0	0	0.0%	18
	DOUGLAS	5	5	50.0%	10	6	3	1	0	0	10.0%	30
	GREENE	81	63	43.8%	144	87	42	12	2	1	10.4%	27
	HENRY	9	3	25.0%	12	10	2	0	0	0	0.0%	24
	HICKORY	4	3	42.9%	7	6	1	0	0	0	0.0%	17
	JASPER	34	23	40.4%	57	37	15	5	0	0		26
	LACLEDE	12	10	45.5%	22	16	6	0	0	0		17
	LAWRENCE	13	-		31	17	8					
	MCDONALD	5		58.3%	12	7	3	2	0			27
	MILLER	11	3		14	6		1	0			37
	MORGAN	7	6		13	9		0	0			
	NEWTON	28			41	24		3	1			
	OZARK	3			5	4	12	0				
	POLK	6			15			0				
	_					13						
	ST CLAIR	2			5	4	1	0				
	STONE	6			15	9		0	0		0.070	
	TANEY	12	12	50.0%	24	18		4	0			
	VERNON	8			16	11	4	1	0			
	WEBSTER	14		39.1%	23	17	5	0	1			
	SW TOTAL	316		45.6%	581	379		37	4			
KC REGION	ANDREW	2	2	50.0%	4	2	0	0				
	BUCHANAN	32	21	39.6%	53	31	18	2	0			
	CLAY	36	29	44.6%	65	34	22	4	3	2	13.8%	
	DE KALB	2	1	33.3%	3	2		0	0			
	JACKSON	190	164	46.3%	354	225	103	22	0	4	7.3%	
	PLATTE	9	11	55.0%	20	9	9	2	0	0	10.0%	28
	KC TOTAL	271	228	45.7%	499	303	153	30	3	10	8.6%	28
STL REGION	FRANKLIN	20	21	51.2%	41	25	11	4	0	1	12.2%	30
	JEFFERSON	34	34	50.0%	68	43	20	4	0	1	7.4%	27
	ST CHARLES	42	29	40.8%	71	43		5	1	1	9.9%	27
	0.0				364	214	109	32	5	4		29
	ST LOUIS COUNTY	205	159	43.7%	3041		100		0		11.070	
		205 122	159 56			132	42	3	1	0		20
	ST LOUIS COUNTY			31.5% 41.4%	178 722			3		0	2.2%	20 26
UNKNOWN	ST LOUIS COUNTY ST LOUIS CITY	122	56 299	31.5% 41.4%	178	132	42 203		1	0 7	2.2% 8.6%	26

DSS MONTHLY MANAGEMENT REPORT / PAGE 87

TABLE 17 MHABD BLIND APPLICATIONS SEPTEMBER 2018

					•							
		#	#	PERCENT	TOTAL	30 DAYS	S FOR API 31-45	PLICATION 46-90	91-105	OVER	% OVER	AVERAGE
		APPROVED		REJECTED	_		DAYS	DAYS	DAYS	-	90 DAYS	DAYS
NW REGION	ATCHISON	0	0	0.0%	0	0	0	0	0	0	0.0%	0
	CALDWELL	0	0	0.0%	0	0	0	0	0	0	0.0%	0
	CARROLL	0	0	0.0%	0	0	0	0	0	0	0.0%	0
	CASS	1	3	75.0%	4	0	0	2	0	2	50.0%	144
	CHARITON	0	0	0.0%	0	0	0	0	0	0	0.0%	0
	CLINTON	0	0	0.0%	0	0	0	0	0	0	0.0%	0
	COOPER	0	0	0.0%	0	0	0	0	0	0	0.0%	0
	DAVIESS	0	0			0	0	0	0	0	,	0
	GENTRY	0	0		_	0	0	0	0	0		0
	GRUNDY	0	0			0	0	0	0			0
	HARRISON	0	0		0	0	0	0	0	0		0
	HOLT	0	0		0	0	0	0	0	0		0
	JOHNSON	1	1		2	0	1	1	0	0	0.070	44
	LAFAYETTE	0	1		1	0	0	0	0	1	100.0%	145
	LINN	0	0		0	0	0	0	0	0	0.070	0
	LIVINGSTON	0	0		_	0	0	0	0	0		
	MERCER	0	0			0	0	0	0	0		
	NODAWAY	0	1			0	1	0	0	0	, .	
	PETTIS	0	0		_	0	0	0	0		0.070	
	PUTNAM		0					0	0			
<u> </u>	RAY SALINE	0	0			0	0	0	0			
	SULLIVAN	0	0			0	0	0	0			
	WORTH	0	0				0	0	0			0
	NW TOTAL	2	6		8	0	2	3	0		,	106
NE REGION	ADAIR	0	1		1	0	1	0	0	0		37
NE REGION	AUDRAIN	0	0		0	0	0	0	0	0		0
	BOONE	0	6		6		1	3	0	1		65
	CALLAWAY	1	0		1	0	0	0	0	1	100.0%	
	CLARK	0	1			0	0	1	0	0		49
	COLE	0	1			1	0	0	0	0		23
	GASCONADE	0	0		0	0	0	0	0	0	0.070	0
	HOWARD	0	0		_	0	0	0	0			0
	KNOX	0	0			0	0	0	0	_		0
	LEWIS	0					0	0	0			
	LINCOLN	0				0	0	0	0	0		
	MACON	0	0	0.0%	0	0	0	0	0	0	0.0%	0
	MARION	0		0.0%	0	0	0	0	0	0		
	MONITEAU	0	0	0.0%	0	0	0	0	0	0	0.0%	0
	MONROE	0	0	0.0%	0	0	0	0	0	0	0.0%	0
	MONTGOMERY	0	0	0.0%	0	0	0	0	0	0	0.0%	0
	OSAGE	0	0	0.0%	0	0	0	0	0	0	0.0%	0
	PIKE	0	3	100.0%	3	0	2	1	0	0	0.0%	43
	RALLS	0	0	0.0%	0	0	0	0	0	0	0.0%	0
	RANDOLPH	0				0	0	0	0	0		
	SCHUYLER	0	1			0	0	1	0			
	SCOTLAND	0					0	0	0			
	SHELBY	0					0	0	0			
	WARREN	0					0	0	0			
	NE TOTAL	1	13				4	6	0			
SE REGION	BOLLINGER	0	0			_	0	0	0			
	BUTLER	0				0	0	0	0			
	CAPE GIRARDEAU	0	5			0	4	1	0			
	CARTER	0					0	0	0			
	CRAWFORD	0				0	0	0	0			
	DENT	0				0	1	0	0			
	DUNKLIN	0					1	3	0			
	HOWELL	0					0	0	0			
	IRON	0					0	0	0			
	MADISON	0					0	0	0			
	MARIES	0	0	0.0%	0	0	0	0	0	0	0.0%	0

TABLE 17 MHABD BLIND APPLICATIONS SEPTEMBER 2018

						DAY	(C FOD ADI	DLICATION	IDECOLLI	TION		
		#	#	PERCENT	TOTAL	30 DAYS	S FOR APF 31-45	46-90	91-105	OVER	% OVER	AVERAGE
		APPROVED	REJECTED	_	RESOLVED		DAYS	DAYS	DAYS	_	90 DAYS	DAYS
SE REGION	MISSISSIPPI	0	0	0.0%	0	0	0	0	0	0	0.0%	0
	NEW MADRID	0	0	0.0%	0	0	0	0	0	0	0.0%	0
	OREGON	0	0	0.0%	0	0	0	0	0	0	0.0%	0
	PEMISCOT	0	0	0.0%	0	0	0	0	0	0	0.0%	0
	PERRY	0	1	100.0%	1	0	0	1	0	0	0.0%	48
	PHELPS	0	0	0.0%	0	0	0	0	0	0	0.0%	0
	PULASKI	0	0	0.0%	0	0	0	0	0	0	0.0%	0
	REYNOLDS	0	1	100.0%	1	1	0	0	0	0		4
	RIPLEY	1	1	50.0%	2	1	0	0	0	1		224
	ST FRANCOIS	0		100.0%	1	0	1	0	0	0		44
	STE GENEVIEVE	0	0	0.0%	0	0	0	0	0	0		0
	SCOTT	0		100.0%	1	0	0	1	0	0		55
	SHANNON	0	-	0.0%	0	0	0	0	0	0		0
	STODDARD	0	1	100.0%	1	0	0	1	0	0		49
	TEXAS	0	1	100.0%	1	0	0	1	0	0		56
	WASHINGTON				-		_			_		
		0	1	100.0%	1	0	0	0	0	1	,.	198
	WAYNE	0	0	0.0%	0	0	0	0	0	0		0
	WRIGHT	0	0	0.0%	0	0	0	0	0	0	, .	0
014/ 550:00:	SE TOTAL	1	18	94.7%	19	2	7	8	0	2		73
SW REGION	BARRY	0	3	100.0%	3	0	0	1	0	2		147
	BARTON	0	0	0.0%	0	0	0	0	0	0	,	0
	BATES	1	1	50.0%	2	0	0	1	0			147
	BENTON	0	· ·	100.0%	1	0	1	0	0	0		44
	CAMDEN	0	•	100.0%	1	0	1	0	0	0		42
	CEDAR	0		0.0%	0	0	0	0	0	0		0
	CHRISTIAN	0	1	100.0%	1	0	0	1	0	0	0.0%	53
	DADE	0	0	0.0%	0	0	0	0	0	0	0.0%	0
	DALLAS	0	1	100.0%	1	0	0	0	0	1	100.0%	238
	DOUGLAS	0	0	0.0%	0	0	0	0	0	0	0.0%	0
	GREENE	0	9	100.0%	9	2	2	4	0	1	11.1%	52
	HENRY	1	0	0.0%	1	0	1	0	0	0	0.0%	41
	HICKORY	0	0	0.0%	0	0	0	0	0	0	0.0%	0
	JASPER	0	6	100.0%	6	0	4	2	0	0	0.0%	50
	LACLEDE	1	0	0.0%	1	0	1	0	0	0	0.0%	37
	LAWRENCE	0	2	100.0%	2	1	0	1	0	0	0.0%	37
	MCDONALD	0		0.0%	0	0	0	0	0			0
	MILLER	0	1	100.0%	1	0	0	1	0	0		60
	MORGAN	0	0	0.0%	0	0	0	0	0	0		0
	NEWTON	0		100.0%	3	0	0	3	0			56
	OZARK	0	0	0.0%	0	0	0	0	0	_		0
	POLK	0		100.0%	2	0	1	0	0			219
	ST CLAIR	0		100.0%	1	0	1	0	0			38
	STONE	0		0.0%	0	0	0	0	0			0
	TANEY	0		0.0%	0	0	0	0	0			0
	VERNON	0		100.0%	1	1	0	0	0			22
	WEBSTER	0		100.0%	1	0	0	0	0		100.0%	301
KC BECION	SW TOTAL	3		91.9%	37	4	12	14	0		18.9%	83
KC REGION	ANDREW	0		100.0%	1	0	0	1	0			66
	BUCHANAN	0		100.0%	1	0	1	0	0	_		44
	CLAY	0		100.0%	2	0	1	1	0	0		46
	DE KALB	0	_	0.0%	0	0	0	0	0	0		0
	JACKSON	0		100.0%	23	4	6	12	1	0		48
	PLATTE	0		100.0%	2	0	1	1	0	0		43
	KC TOTAL	0	_	100.0%	29	4	9	15	1	0		48
STL REGION		0		0.0%	0	0	0	0	0	_		0
	JEFFERSON	0	_	100.0%	3	0	2	1	0			48
	ST CHARLES	0		100.0%	4	0	2	1	0	1	25.0%	79
	ST LOUIS COUNTY	5	17	77.3%	22	5	5	9	0	3	13.6%	72
	ST LOUIS CITY	0	9	100.0%	9	0	5	3	0	1	11.1%	63
	01 20010 0111											
	STL TOTAL	5	33	86.8%	38	5	14	14	0	5	13.2%	69
UNKNOWN		5 0		86.8% 0.0%	38	5 0	14 0	14 0	0			69 0

TABLE 18 MO HEALTHNET FOR THE AGED, BLIND AND DISABLED SEPTEMBER 2018

		SSI-SP, SP ONLY	BP, SAB	SSI, MHABD NON- SPENDDOWN	MHABD SPENDDOWN	TWHA NON-PREMIUM	TWHA PREMIUM	NC, VENDOR CASES	TOTAL PERSONS RECEIVING
NW REGION	ATCHISON	0	2	114	24	2	2	54	198
	CALDWELL	0	4	166	25	0	1	72	268
	CARROLL	0	3	261	38	0	0	75	377
	CASS	0	38	1,295	194	3	14	527	2,071
	CHARITON	0	5	174	29	0	1	160	369
	CLINTON	0	9	291	42	0	8	134	484
	COOPER	0	8	404	70	1	6	162	651
	DAVIESS	0	6	215	29	0	1	32	283
	GENTRY	0	5	182	45	3	5	62	302
	GRUNDY	0	5	357	52	0	6	163	583
	HARRISON	1	4	286	33	0	8	76	408
	HOLT	0	2	84	15	0	2	42	145
	JOHNSON	0	14	785	120	2	13	226	1,160
	LAFAYETTE	0	14	715	151	1	12	263	1,156
	LINN	0	3	417	49	0	4	148	621
	LIVINGSTON	0	9	443	65	2	9	287	815
	MERCER	0	1	97	11	0	2	43	154
	NODAWAY	1	6	385	74	2	7	114	589
	PETTIS	0	32	1,380	193	2	11	604	2,222
	PUTNAM	0	6	147	15	0	1	47	216
	RAY	0	12	437	80	3	10	161	703
	SALINE	0	9	700	134	0	5	178	1,026
	SULLIVAN	0	3	184	27	1	1	118	334
	WORTH	0	0	45	5	0	1	18	69
	NW TOTAL	2	200	9,564	1,520	22	130	3,766	15,204
NE REGION	ADAIR	1	17	748	116	3	25	168	1,078
	AUDRAIN	2	18	670	100	4	8	192	994
	BOONE	0	63	3,218	445	10	70	506	4,312
	CALLAWAY	1	14	970	112	3	10	233	1,343
	CLARK	0	4	171	23	0	1	42	241
	COLE	0	45	1,445	186	2	41	350	2,069
	GASCONADE	0	10	350	54	2	4	153	573
	HOWARD	0	4	279	37	0	2	85	407
	KNOX	0	1	95	19	0	0	66	181
	LEWIS	0	3	238	30	1	3	104	379
	LINCOLN	6	20	1,033	156	4	17	441	1,677
	MACON	0	11	374	64	2	8	140	599
	MARION	1	14	1,079	143	2	18	586	1,843
	MONITEAU	0	2	269	42	1	0	88	402
	MONROE	1	6	195	35	0	3	98	338
	MONTGOMERY	0	11	352	41	0	1	159	564
	OSAGE	0	13	181	24	1	4	65	288
	PIKE	0	11	522	73	1	4	123	734
	RALLS	1	5	209	41	0	1	77	334
	RANDOLPH	0	15	939	102	1	3	370	1,430
	SCHUYLER	0	1	129	16	0	1	30	177
	SCOTLAND	0	4	77	18	0	0	25	124
	SHELBY	0	3	163	20	1	4	67	258
	WARREN	0	20	676	100	2	9	97	904
<u> </u>	NE TOTAL	13	315	14,382	1,997	40	237	4,265	21,249
SE REGION	BOLLINGER	0	5	471	87	0	4	206	773
	BUTLER	2	36	2,386	319	4	15	673	3,435
	CAPE GIRARDEAU	0	37	1,815	272	5	14	708	2,851
	CARTER	0	2	374	52	0	2	79	509
	CRAWFORD	0	21	951	114	0	4	291	1,381
	DENT	0	15	757	96	2	7	175	1,052
	DUNKLIN	1	34	2,186	237	0	4	720	3,182
	HOWELL	0	26	2,008	208	4	8	522	2,776
	IRON	1	10	574	71	0	3	317	976
	MADISON	0	16	503	89	1	3	292	904
	MARIES	1	7	197	22	0	1	81	309

TABLE 18 MO HEALTHNET FOR THE AGED, BLIND AND DISABLED SEPTEMBER 2018

				SSI, MHABD				NC,	TOTAL
		SSI-SP, SP ONLY	BP, SAB	NON- SPENDDOWN	MHABD SPENDDOWN	TWHA NON-PREMIUM	TWHA PREMIUM	VENDOR CASES	PERSONS RECEIVING
SE REGION	MISSISSIPPI	0	13	774	101	2	4	208	1,102
	NEW MADRID	1	21	916	162	0	2	302	1,404
	OREGON	0	7	663	82	0	0	105	857
	PEMISCOT	0	16	1,361	173	2	3	318	1,873
	PERRY	0	6	415	73	7	14	175	690
	PHELPS	0	19	1,380	167	3	12	352	1,933
	PULASKI	0	17	1,013	103	0	9	173	1,315
	REYNOLDS RIPLEY	0	5 14	335 910	51 129	0	0	80 218	472 1,272
	ST FRANCOIS	1	73	2,737	348	5	19	1,021	4,204
	STE GENEVIEVE	0	5	379	66		6	1,021	633
	SCOTT	0	42	1,938	255	2	15	599	2,851
	SHANNON	0	6	500	48	0	3	88	645
	STODDARD	0	27	1.308	218	2	5	423	1.983
	TEXAS	0	13	905	113	2	3	180	1,216
	WASHINGTON	1	28	1,412	160	0	2	268	1,871
	WAYNE	1	17	833	108	0	3	165	1,127
	WRIGHT	1	10	945	99	1	3	194	1,253
	SE TOTAL	10	548	30,946	4,023	46	169	9,107	44,849
SW REGION	BARRY	0	24	1,157	133	0	2	231	1,547
	BARTON	0	7	367	43	0	2	131	550
	BATES	0	12	463	63	0	0	140	678
	BENTON	0	21	743	97	0	3	208	1,072
	CAMDEN	0	18	896 572	126	7	8	168	1,223
	CEDAR CHRISTIAN	0	5 29	1,266	63 146	0 2	11	164 390	808 1,844
	DADE	0	29	234	27	0	1	66	330
	DALLAS	0	11	662	81	0	4	156	914
	DOUGLAS	1	5	595	60	1	1	108	771
	GREENE	3	185	7,937	906	10	79	1,759	10,879
	HENRY	0	17	883	93	0	6	222	1,221
	HICKORY	0	0	323	44	0	1	65	433
	JASPER	0	66	3,717	524	2	21	667	4,997
	LACLEDE	0	31	1,421	135		6	311	1,907
	LAWRENCE	0	18	1,134			4	245	1,574
	MCDONALD	0	11	630			1	100	
	MILLER	0	17	785	106		10	214	1,134
	MORGAN	0	12	832	85 209		5	177	1,113
	NEWTON OZARK	0	39 9	1,441 386	209	1	11 0	378 102	2,079 525
	POLK	2	14	1,028	126		8	349	1,527
	ST CLAIR	0	12	381	39		1	63	496
	STONE	0	12	696	77	0	1	211	997
	TANEY	0	34	1,481	151	2	10	311	1,989
	VERNON	0	12	805	116		7	223	1,163
	WEBSTER	0	18	903	111	1	5	203	1,241
	SW TOTAL	6	641	31,738	3,837	35	212	7,362	43,831
KC REGION	ANDREW	0	3	245	31	0	0	110	389
	BUCHANAN	0	49	2,758	353		28	603	3,795
	CLAY	0	113	2,934	557	5	51	814	4,474
	DE KALB	0	7	224	28		2	125	387
	JACKSON	3	584	17,456	2,137	24	155	4,191	24,550
	PLATTE	0	20	732	118		24	368	1,263
STI DECION	KC TOTAL	3 0	776	24,349	3,224		260	6,211	34,858
STL REGION	FRANKLIN JEFFERSON	0	93	2,064 3,726	282 614		23 39	573 1,363	2,991 5,837
	ST CHARLES	1	93	3,410	649		87	933	5,03 <i>1</i> 5,192
	ST LOUIS COUNTY	4	588	18,140	2,635		211	5,966	27,570
	ST LOUIS CITY	5	306	16,123	1,654		91	3,150	21,343
	STL TOTAL	10	1,128	43,463	5,834		451	11,985	62,933
UNKNOWN	- · · · · -	0	0	12	0,001		1	0	13
STATEWIDE		44	3,608	154,454	20,435	240	1,460	42,696	222,937

DSS MONTHLY MANAGEMENT REPORT / PAGE 91

TABLE 19 QUALIFIED MEDICARE BENEFICIARY SEPTEMBER 2018

		QMB ONLY	QMB ONLY	QMB & MHABD	QMB & MHABD	TOTAL
	1	PERSONS	% OF TOTAL	PERSONS	% OF TOTAL	QMB PERSONS
NW REGION	ATCHISON	14	13.5%	90	86.5%	104
	CALDWELL	31	22.1%	109	77.9%	140
	CARROLL	30	16.1%	156	83.9%	186
	CASS	161	17.4%	764	82.6%	925
	CHARITON	23	12.7%	158	87.3%	181
	CLINTON	30	14.0%	184	86.0%	214
	COOPER	41	13.2%	269	86.8%	310
	DAVIESS	22	15.3%	122	84.7%	144
	GENTRY	21	13.0%	141	87.0%	162
	GRUNDY	46	16.6%	231	83.4%	277
	HARRISON	36	17.7%	167	82.3%	203
	HOLT	12	16.9%	59	83.1%	71
	JOHNSON	79	15.6%	427	84.4%	506
	LAFAYETTE	70	13.3%	455	86.7%	525
	LINN	46	15.2%	257	84.8%	303
	LIVINGSTON	45	11.9%	333	88.1%	378
	MERCER	4	5.4%	70	94.6%	74
	NODAWAY	84	27.3%	224	72.7%	308
	PETTIS	157	14.4%	930	85.6%	1,087
	PUTNAM	15	12.8%	102	87.2%	117
	RAY	55	18.6%	240	81.4%	295
	SALINE	60	11.7%	454	88.3%	514
	SULLIVAN	23	12.2%	166	87.8%	189
	WORTH	17	40.5%	25	59.5%	42
	NW TOTAL	1,122	15.5%	6,133	84.5%	7,255
NE REGION	ADAIR	65	12.0%	478	88.0%	543
	AUDRAIN	86	17.9%	395	82.1%	481
	BOONE	280	15.2%	1,568	84.8%	1,848
	CALLAWAY	161	22.6%	550	77.4%	711
	CLARK	20	15.7%	107	84.3%	127
	COLE	148	15.8%	789	84.2%	937
	GASCONADE	33	13.0%	220	87.0%	253
	HOWARD	27	13.0%	181	87.0%	208
	KNOX	13	12.7%	89	87.3%	102
	LEWIS	19	10.2%	168	89.8%	187
	LINCOLN	127	16.9%	623	83.1%	750
	MACON	44	16.2%	227	83.8%	271
	MARION	86	10.4%	743	89.6%	829
	MONITEAU	24	13.4%	155	86.6%	179
	MONROE	36	18.9%	154	81.1%	190
	MONTGOMERY	32	12.0%	234	88.0%	266
	OSAGE	18	13.1%	119	86.9%	137
	PIKE	41	11.4%	320	88.6%	361
	RALLS	16	9.5%	153	90.5%	169
	RANDOLPH	95	14.0%	584	86.0%	679
	SCHUYLER	19	17.8%	88	82.2%	107
	SCOTLAND	10	14.1%	61	85.9%	71
	SHELBY	16	13.3%	104	86.7%	120
	WARREN	79	18.8%	341	81.2%	420
	NE TOTAL	1,495	15.0%	8,451	85.0%	9,946
SE REGION	BOLLINGER	31	8.4%	339	91.6%	370
	BUTLER	175	10.6%	1,480	89.4%	1,655
	CAPE GIRARDEAU	153	11.4%	1,190	88.6%	1,343
	CARTER	25	10.0%	226	90.0%	251
	CRAWFORD	90	13.5%	576	86.5%	666
	DENT	57	11.5%	440	88.5%	497
	DUNKLIN	160	10.0%	1,436	90.0%	1,596
	HOWELL	229	16.0%	1,204	84.0%	1,433
	1	07	0.00/	100	00.70/	400
	IRON	27	6.3%	402	93.7%	429
	MADISON	36	6.3% 9.4%	348	93.7%	384

TABLE 19 QUALIFIED MEDICARE BENEFICIARY SEPTEMBER 2018

		QMB ONLY	QMB ONLY	QMB & MHABD	QMB & MHABD	TOTAL
05.0501011	1 # 0 0 1 0 0 1 D D 1	PERSONS	% OF TOTAL	PERSONS	% OF TOTAL	QMB PERSONS
SE REGION	MISSISSIPPI	55	9.7%	511	90.3%	566
	NEW MADRID	58	8.3%	642	91.7%	700
	OREGON	59	12.8%	401	87.2%	460
	PEMISCOT	73	8.1%	824	91.9%	897
	PERRY	28	8.9%	285	91.1%	313
	PHELPS	136	14.4%	808	85.6%	944
	PULASKI	89	14.8%	514 220	85.2%	603
	REYNOLDS RIPLEY	31 64	12.4% 10.7%	534	87.6% 89.3%	251 598
	ST FRANCOIS	224	11.9%	1,654	88.1%	1,878
	STE GENEVIEVE	33	12.0%	243	88.0%	276
	SCOTT	154	11.2%	1,223	88.8%	1,377
	SHANNON	27	7.9%	313	92.1%	340
	STODDARD	113	11.4%	882	88.6%	995
	TEXAS	120	18.2%	541	81.8%	661
	WASHINGTON	107	12.9%	724	87.1%	831
	WAYNE	64	11.3%	504	88.7%	568
	WRIGHT	110	16.3%	564	83.7%	674
	SE TOTAL	2,568	11.8%	19,166	88.2%	21.734
SW REGION	BARRY	2,306	17.2%	19,100	82.8%	797
OW REGION	BARTON	44	15.7%	236	84.3%	280
	BATES	64	19.4%	266	80.6%	330
	BENTON	95	17.6%	446	82.4%	541
	CAMDEN	116	18.4%	516	81.6%	632
	CEDAR	81	20.5%	315	79.5%	396
	CHRISTIAN	151	16.7%	754	83.3%	905
	DADE	27	15.6%	146	84.4%	173
	DALLAS	89	19.0%	379	81.0%	468
	DOUGLAS	83	19.4%	345	80.6%	428
	GREENE	842	16.7%	4,215	83.3%	5,057
	HENRY	82	14.2%	495	85.8%	577
	HICKORY	50	19.8%	202	80.2%	252
	JASPER	350	14.3%	2,095	85.7%	2,445
	LACLEDE	150	15.7%	806	84.3%	956
	LAWRENCE	137	16.7%	685	83.3%	822
	MCDONALD	76	18.3%	339	81.7%	415
	MILLER	96	16.4%	488	83.6%	584
	MORGAN	97	17.2%	468	82.8%	565
	NEWTON	171	17.5%	804	82.5%	975
	OZARK	60	20.4%	234	79.6%	294
	POLK	124	16.3%	637	83.7%	761
	ST CLAIR	35	13.7%	220	86.3%	255
	STONE	106	20.9%	401	79.1%	507
	TANEY	202	19.2%	848	80.8%	1,050
	VERNON	71	12.9%	478	87.1%	549
	WEBSTER	143	23.2%	474	76.8%	617
	SW TOTAL	3,679	17.0%	17,952	83.0%	21,631
KC REGION	ANDREW	27	16.3%	139	83.7%	166
	BUCHANAN	230	13.5%	1,470	86.5%	1,700
	CLAY	329	17.2%	1,579	82.8%	1,908
	DE KALB	36	17.7%	167	82.3%	203
	JACKSON	1,567	14.9%	8,920	85.1%	10,487
	PLATTE	72	15.7%	386	84.3%	458
	KC TOTAL	2,261	15.2%	12,661	84.8%	14,922
STL REGION	FRANKLIN	231	16.7%	1,151	83.3%	1,382
	JEFFERSON	414	16.1%	2,153	83.9%	2,567
	ST CHARLES	347	16.4%	1,765	83.6%	2,112
	ST LOUIS COUNTY	1,424	12.2%	10,237	87.8%	11,661
	ST LOUIS CITY	964	10.2%	8,523	89.8%	9,487
	STL TOTAL	3,380	12.4%	23,829	87.6%	27,209
UNKNOWN		1	33.3%	2	66.7%	3
STATEWIDE		14,506	14.1%	88,194	85.9%	102,700

TABLE 20 SPECIFIED LOW-INCOME MEDICARE BENEFICIARY SEPTEMBER 2018

		SLMB ONLY PERSONS	SLMB ONLY % OF TOTAL	SLMB & MHABD	SLMB & MHABD	TOTAL SLMB PERSONS
NW REGION	ATCHISON	29	% OF TOTAL 60.4%	PERSONS 19	% OF TOTAL 39.6%	SLIVIB PERSONS 48
TW REGION	CALDWELL	51	73.9%	18	26.1%	69
	CARROLL	44	64.7%	24	35.3%	68
	CASS	317	70.6%	132	29.4%	449
	CHARITON	29	47.5%	32	52.5%	61
	CLINTON	64	72.7%	24	27.3%	88
	COOPER	81	63.3%	47	36.7%	128
	DAVIESS	50	75.8%	16	24.2%	66
	GENTRY	37	67.3%	18	32.7%	55
	GRUNDY	55	62.5%	33	37.5%	88
	HARRISON	69	71.9%	27	28.1%	96
	HOLT	22	64.7%	12	35.3%	34
	JOHNSON	139	70.6%	58	29.4%	197
	LAFAYETTE	149	63.4%	86	36.6%	235
	LINN	78	63.4%	45	36.6%	123
	LIVINGSTON	44	44.4%	55	55.6%	99
	MERCER	17	58.6%	12	41.4%	29
	NODAWAY	67	59.8%	45	40.2%	112
	PETTIS	218	64.5%	120	35.5%	338
	PUTNAM	36	75.0%	12	25.0%	48
	RAY	86	62.8%	51	37.2%	137
	SALINE	114	65.1%	61	34.9%	175
	SULLIVAN	34	66.7%	17	33.3%	51
	WORTH	15	78.9%	4	21.1%	19
	NW TOTAL	1,845	65.6%	968	34.4%	2,813
NE REGION	ADAIR	101	61.6%	63	38.4%	164
	AUDRAIN	111	68.9%	50	31.1%	161
	BOONE	457	68.5%	210	31.5%	667
	CALLAWAY	182	74.9%	61	25.1%	243
	CLARK	38	76.0%	12	24.0%	50
	COLE	223	67.6%	107	32.4%	330
	GASCONADE	76	67.3%	37	32.7%	113
	HOWARD	43	63.2%	25	36.8%	68
	KNOX	27	64.3%	15	35.7%	42
	LEWIS	36	54.5%	30	45.5%	66
	LINCOLN	223	70.3%	94	29.7%	317
	MACON	68	63.0%	40	37.0%	108
	MARION	162	59.3%	111	40.7%	273
	MONITEAU	54	62.8%	32	37.2%	86
	MONROE	33	54.1%	28	45.9%	61
	MONTGOMERY	77	74.0%	27	26.0%	104
	OSAGE	46	75.4%	15	24.6%	61
	PIKE	91	67.4%	44	32.6%	135
	RALLS	33	63.5%	19	36.5%	52
	RANDOLPH	142	65.7%	74	34.3%	216
	SCHUYLER	16	72.7%	6	27.3%	22
	SCOTLAND	24	72.7%	9	27.3%	33
	SHELBY	29	64.4%	16	35.6%	45
	WARREN	113	70.6%	47	29.4%	160
	NE TOTAL	2,405	67.2%	1,172	32.8%	3,577
SE REGION	BOLLINGER	64	61.5%	40	38.5%	104
	BUTLER	338	62.1%	206	37.9%	544
	CAPE GIRARDEAU	279	58.1%	201	41.9%	480
	CARTER	50	62.5%	30	37.5%	80
	CRAWFORD	184	70.8%	76	29.2%	260
	DENT	95	63.8%	54	36.2%	149
	DUNKLIN	252	54.7%	209	45.3%	461
	HOWELL	424	73.0%	157	27.0%	581
	IRON	87	64.4%	48	35.6%	135
	MADISON	92	53.5%	80		172
	MARIES	43	69.4%	19	30.6%	62

TABLE 20 SPECIFIED LOW-INCOME MEDICARE BENEFICIARY SEPTEMBER 2018

		SLMB ONLY	SLMB ONLY	SLMB & MHABD	SLMB & MHABD	TOTAL
		PERSONS	% OF TOTAL	PERSONS	% OF TOTAL	SLMB PERSONS
SE REGION	MISSISSIPPI	76	50.0%	76	50.0%	152
	NEW MADRID	100	50.0%	100	50.0%	200
	OREGON	112	72.3%	43	27.7%	155
	PEMISCOT	115	47.7%	126	52.3%	241
	PERRY	54	50.5%	53	49.5%	107
	PHELPS	232	69.3%	103	30.7%	335
	PULASKI	136	71.6%	54	28.4%	190
	REYNOLDS	42	63.6%	24	36.4%	66
	RIPLEY	121	54.8%	100	45.2%	221
	ST FRANCOIS	435	67.1%	213	32.9%	648
	STE GENEVIEVE	61	61.6%	38	38.4%	99
	SCOTT	276	58.6%	195	41.4%	471
	SHANNON	76	68.5%	35	31.5%	111
	STODDARD	217	59.9%	145	40.1%	362
	TEXAS	198	72.5%	75 05	27.5%	273
	WASHINGTON	170	66.7%	85	33.3%	255
	WAYNE	107	59.8%	72	40.2%	179
	WRIGHT	194	79.2%	51	20.8%	245
CW DECION	SE TOTAL	4,630	63.1%	2,708	36.9%	7,338
SW REGION	BARRY	253	78.6%	69	21.4%	322
	BARTON	88	77.9% 69.6%	25	22.1%	113
	BATES	87 172		38	30.4%	125
	BENTON		73.2%	63	26.8%	235 249
	CAMDEN CEDAR	200 121	80.3% 72.0%	49 47	19.7%	
					28.0%	168
	CHRISTIAN DADE	328	77.4%	96	22.6%	424
		63	80.8%	15	19.2%	78
	DALLAS	142	79.8%	36	20.2%	178
	DOUGLAS GREENE	126	77.3% 71.3%	37 513	22.7% 28.7%	163
	HENRY	1,276 172	71.3%	63	26.8%	1,789
	HICKORY	172	73.2% 84.2%	19	26.8% 15.8%	235 120
	JASPER	622	70.5%	260	29.5%	882
	LACLEDE	247	70.5%	83	25.2%	330
	LAWRENCE	265	77.3%	78	22.7%	343
	MCDONALD	118	75.6%	38	24.4%	156
	MILLER	116	78.6%	53	21.4%	248
	MORGAN	159	71.9%	62	28.1%	221
	NEWTON	312	70.9%	128	29.1%	440
	OZARK	73	73.7%	26	26.3%	99
	POLK	207	71.6%	82	28.4%	289
	ST CLAIR	67	85.9%	11	14.1%	78
	STONE	176	80.4%	43	19.6%	219
	TANEY	327	77.3%	96	22.7%	423
	VERNON	143	67.8%	68	32.2%	211
	WEBSTER	228	79.7%	58	20.3%	286
	SW TOTAL	6,268	74.4%	2,156	25.6%	8,424
KC REGION	ANDREW	42	64.6%	23	35.4%	65
	BUCHANAN	424	70.9%	174	29.1%	598
	CLAY	570	70.3%	241	29.7%	811
	DE KALB	53	67.9%	25	32.1%	78
	JACKSON	2,543	68.9%	1,146	31.1%	3,689
	PLATTE	151	63.4%	87	36.6%	238
	KC TOTAL	3,783	69.0%	1,696	31.0%	5,479
STL REGION	FRANKLIN	512	76.3%	159	23.7%	671
	JEFFERSON	704	67.3%	342	32.7%	1,046
	ST CHARLES	608	67.4%	294	32.6%	902
	ST LOUIS COUNTY	2,405	61.0%	1,537	39.0%	3,942
	ST LOUIS CITY	1,485	60.1%	986	39.9%	2,471
	STL TOTAL	5,714	63.3%	3,318	36.7%	9,032
UNKNOWN		2	100.0%	0	0.0%	2
STATEWIDE		24,647	67.2%	12,018	32.8%	36,665
		,	- /-	,- '-		, -

DSS MONTHLY MANAGEMENT REPORT / PAGE 95

Figure 4
Missouri MO HealthNet Recipients
60-Month Trend through September 2018

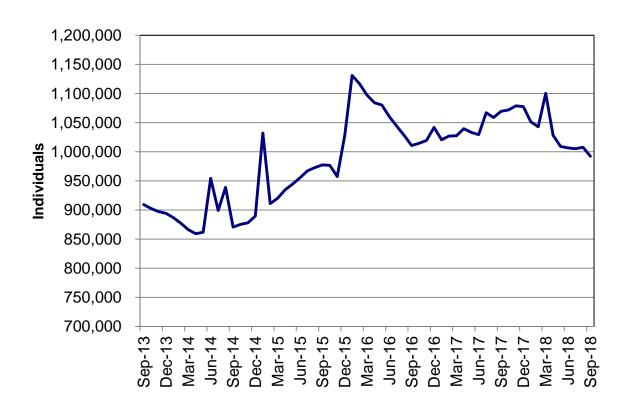
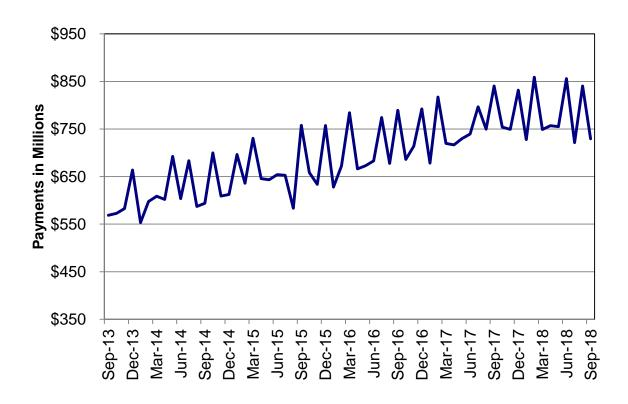


Figure 5
Missouri MO HealthNet Payments
60-Month Trend through September 2018



			NURSING	FACILITIES		HOSE	PITALS		DENTAL SERVICES	
		TAL		FACILITIES		ATIENT		PATIENT		SERVICES
	RECIPIENTS		RECIPIENTS		RECIPIENTS		RECIPIENTS			PAYMENTS
STATE TOTAL	997,768	\$730,068,308	24,097	\$91,097,483	5,579	\$37,560,599		\$47,610,215		\$596,012
ADAIR	4,167	\$3,813,516	93	\$349,315	20	\$90,535		\$163,141	19	\$1,462
ANDREW	1,846	\$1,282,524	88	\$313,842	7	\$38,206		\$137,726		\$409
ATCHISON	715	\$517,574	38	\$132,977	3	\$36,055		\$44,078		\$833
AUDRAIN	4,538	\$3,342,874	90	\$330,329	22	\$175,904	599	\$161,933		\$483
BARRY	7,578	\$4,423,724	108	\$417,726	38	\$369,155		\$438,963		\$2,841
BARTON	2,522	\$1,461,655	91	\$323,355	9	\$74,959		\$150,438		\$380
BATES	2,904	\$2,849,359	81	\$290,789	18	\$179,861	415	\$259,673		\$243
BENTON	3,696	\$2,743,163	108	\$344,565	20	\$121,148		\$220,558		\$2,282
BOLLINGER	2,826	\$2,034,270	56	\$171,552	11	\$51,869		\$148,026		\$2,321
BOONE	20,819	\$17,228,321	291	\$1,179,131	124	\$839,750	-	\$986,588		\$3,397
BUCHANAN	17,105	\$12,226,993	312	\$1,056,243	131	\$875,408		\$1,063,031	48	\$6,096
BUTLER	12,132	\$10,183,721	263	\$923,152	76	\$733,341	1,243	\$668,863		\$7,833
CALDWELL	1,374	\$794,424	50	\$168,865	4	\$17,768	_	\$61,578		\$2,450
CALLAWAY	6,700	\$4,773,015	113	\$401,931	38	\$275,054		\$309,916		\$1,728
CAMDEN	6,640	\$4,061,495	113	\$437,175	22	\$79,747		\$287,391	20	\$4,960
CAPE GIRARDEAU	12,195	\$9,912,047	350	\$1,239,703	61	\$428,228		\$539,086		\$13,751
CARROLL	1,451	\$1,417,931	49	\$167,215	10	\$45,309		\$308,165		\$1,075
CARTER	1,743	\$1,086,239	12	\$37,972	6	\$19,991	171	\$76,328		\$1,731
CASS	12,914	\$8,873,025	383	\$1,578,143	48	\$378,603		\$504,161	65	\$6,926
CEDAR	3,242	\$2,637,734	87	\$266,969	18	\$137,665		\$155,223		\$509
CHARITON	1,248	\$1,165,535	124	\$495,117	6	\$69,317	123	\$47,218		\$0
CHRISTIAN	12,461	\$5,949,734	115	\$376,187	56	\$280,713		\$358,717	36	\$3,870
CLARK	1,242	\$695,152	28	\$118,332	6	\$18,318		\$54,814		\$0
CLAY	25,795	\$18,252,563	464	\$1,742,906	100	\$894,885		\$1,431,490		\$25,065
CLINTON	2,688	\$1,940,681	116	\$447,271	15	\$52,892		\$96,574	9	\$1,087
COLE	10,616	\$7,589,812	220	\$869,754	48	\$322,314	1,078	\$598,319		\$1,788
COOPER	2,742	\$2,425,561	117	\$431,882	16	\$148,364		\$177,355		\$956
CRAWFORD	5,602	\$3,516,085	108	\$390,402	34	\$149,630		\$268,998		\$3,358
DADE	1,461	\$832,752	34	\$121,324	8	\$65,651	136	\$44,474		\$2,077
DALLAS	3,593	\$2,136,590	80	\$271,898	11	\$65,987	357	\$158,227	17	\$1,228
DAVIESS	1,501	\$767,527	17	\$55,628	6	\$16,579		\$147,297		\$675
DEKALB	1,379	\$1,070,671		\$241,560		\$27,605		\$83,653		\$2,366
DENT	3,733	\$3,136,491	83	\$270,911	27	\$238,187	451	\$282,339		\$6,043
DOUGLAS	3,228	\$1,780,220	58	\$214,851	14	\$161,698		\$115,163		\$370
DUNKLIN	10,583	\$8,332,929	368	\$1,349,730	43	\$291,273		\$615,003		\$14,055
FRANKLIN	15,165	\$9,662,837	345	\$1,177,673	67	\$333,676		\$719,227		\$10,175
GASCONADE	2,351	\$1,689,885	123	\$468,177	9	\$34,739		\$84,440		\$838
GENTRY	1,130	\$1,496,030		\$193,045		\$42,230		\$91,027		\$2,160
GREENE	48,425	\$35,029,304	1,018	\$3,756,670	369	\$2,046,247		\$1,949,248		\$17,329
GRUNDY	1,967	\$1,558,588	112	\$421,247	7	\$23,153		\$148,543		\$1,479
HARRISON	1,788	\$1,278,579		\$204,841	4	\$30,006		\$177,723		\$4,662
HENRY	4,595	\$3,448,339		\$358,004	35	\$255,296		\$321,432		\$2,138
HICKORY	1,767	\$987,810		\$142,404	3	\$15,335		\$50,669	1	\$2,133
HOLT	633	\$330,813	32	\$104,230	4	-\$25,053		\$31,650	1	\$574
HOWARD	1,651	\$1,684,016		\$183,998	10	\$43,235		\$63,055		\$875
HOWELL	10,647	\$6,829,924	321	\$1,226,283	51	\$206,075		\$481,717		\$6,887
IRON	2,804	\$3,015,612	153	\$603,331	21	\$239,183		\$272,882		\$6,403
JACKSON	127,757	\$92,471,939	2,637	\$10,610,950	813	\$5,335,535		\$8,256,941	792	\$100,166
JASPER	25,125	\$15,713,781	315	\$1,102,997	122	\$721,868		\$1,341,515		\$11,124
JEFFERSON	29,127	\$19,467,841	803	\$2,900,833	146	\$895,228		\$981,479		\$11,804
JOHNSON	5,984	\$4,947,407	153	\$573,142	43	\$290,112		\$359,482		\$9,572
KNOX	666	\$519,062	16	\$52,242	3	\$16,460		\$55,273		\$168
LACLEDE	8,547	\$5,082,652	142	\$521,492	35	\$178,156		\$339,515		\$1,486
LAFAYETTE	5,326	\$5,888,388	167	\$594,697	18	-\$9,909		\$341,656		\$1,711
LAWRENCE	8,181	\$4,496,214	120	\$415,337	38	\$220,236		\$313,536		\$3,171
LEWIS	1,489	\$1,093,423	84	\$321,697	5	\$12,774		\$125,693		\$55
LINCOLN	8,672	\$5,681,694	214	\$701,955	34	\$172,989		\$288,465		\$2,847
LINN	2,274	\$1,878,920	109	\$362,093	9	\$175,979	291	\$153,186	8	\$676

NOTE: COUNTY REPRESENTS WHERE THE RECIPIENT LIVES, NOT NECESSARILY WHERE THE SERVICE WAS PROVIDED; BUY-IN PREMIUM RECIPIENTS ARE NOT INCLUDED IN THE TOTAL.

				FACILITIES			PITALS			SERVICES
		OTAL		FACILITIES		ATIENT		PATIENT		SERVICES
LIVINICOTONI	RECIPIENTS	PAYMENTS **	RECIPIENTS	PAYMENTS	RECIPIENTS	PAYMENTS	RECIPIENTS			PAYMENTS
LIVINGSTON	2,587	\$2,349,702	153	\$725,832	17	\$106,541	468	\$264,442	21	\$1,579
MCDONALD	5,330	\$2,295,739	58	\$205,169	34	\$148,566	 	\$145,394	13	\$1,055
MACON	2,631	\$2,061,543	98	\$353,189	12	\$111,911	251	\$105,654	4	\$248
MADISON	3,220	\$3,597,145	129	\$549,950	22	\$117,082	405	\$244,702	17	\$1,370
MARIES	1,234	\$932,547	53	\$193,848	5	\$34,703	116	\$23,988	5	\$2,979
MARION	6,148	\$6,481,688	337	\$1,452,668	33	\$131,145	521	\$252,689	9	\$1,835
MERCER	517	\$318,499	31	\$106,557	1	\$642	57	\$18,823	2	\$1,102
MILLER	5,078	\$3,442,337	165	\$650,315	19	\$159,458	526	\$192,215	18	\$4,063
MISSISSIPPI	3,814	\$2,635,475	89	\$292,379	16	\$149,875	360	\$169,747	22	\$2,054
MONITEAU	2,251	\$1,268,704	67	\$274,469	6	\$26,860	165	\$49,565	4	\$1,457
MONROE	1,519	\$1,049,522	35	\$129,137	9	\$59,906	136	\$61,265	0	\$0
MONTGOMERY	2,211	\$1,522,134	117	\$431,401	6	\$90,535	224	\$90,063	0	\$0
MORGAN	4,433	\$2,801,444	91	\$365,290	20	\$112,548	433	\$302,971	18	\$3,355
NEW MADRID	4,813	\$3,911,452	159	\$645,647	22	\$87,416	478	\$194,141	45	\$3,399
NEWTON	11,081	\$5,962,445	232	\$839,958	57	\$241,359	1,019	\$472,868	52	\$5,857
NODAWAY	2,122	\$1,582,378	80	\$287,688	12	\$37,649	281	\$119,795	12	\$1,011
OREGON	2,995	\$2,109,470	51	\$140,347	15	\$89,441	383	\$149,284	13	\$3,653
OSAGE	1,233	\$806,095	48	\$176,372	5	\$29,718	126	\$45,013	1	\$126
OZARK	2,128	\$996,162	63	\$211,786	4	\$10,706	186	\$49,161	10	\$891
PEMISCOT	6,074	\$4,340,081	124	\$454,615	38	\$231,247	688	\$163,491	76	\$11,779
PERRY	2,931	\$2,459,868	103	\$363,850	16	\$86,482	355	\$194,630		\$2,060
PETTIS	9,847	\$7,823,059	397	\$1,569,117	49	\$287,202	908	\$536,077	29	\$4,967
PHELPS	8,013	\$6,652,220	178	\$611,640	50	\$501,295	763	\$421,938		\$12,272
PIKE	3,103	\$2,365,082	66	\$220,153	18	\$217,571	350	\$135,700		\$417
PLATTE	7,856	\$5,609,379	220	\$823,641	40	\$351,642	469	\$267,923	37	\$5,579
POLK	6,408	\$5,623,095	188	\$675,303	37	\$278,842	694	\$199,768		\$2,094
PULASKI	6,791	\$4,153,699	118	\$395,431	22	\$180,508	476	\$226,665		\$2,094
PUTMAN	804	\$557,850	31	\$208,308	0	\$0	97	\$20,003		\$305
RALLS	1,355	\$1,226,466	52	\$206,308	5	\$27,772	98	\$42,171	2	-\$821
RANDOLPH		+ , -,	232	\$864,592	30		702	\$408,177	13	
RAY	5,352	\$4,267,130 \$2.601.022	125		11	\$135,068	334			\$1,413 \$2,675
	3,391	+ , ,-		\$411,777		\$41,233		\$232,616		
REYNOLDS	1,574	\$1,298,735	22 54	\$82,980	9 19	\$28,311	130 572	\$53,281	16 38	\$1,327
RIPLEY	4,356	\$2,937,091		\$186,059	-	\$95,258		\$276,099		\$2,889
ST. CHARLES	27,574	\$22,006,848	-	\$2,007,053	126	\$1,037,920		\$943,763		\$5,921
ST. CLAIR	1,920	\$1,232,120	-	\$87,985	8	\$27,655		\$190,059		\$675
ST. FRANCOIS	14,545	\$11,195,930		\$1,510,246	94	\$553,424		\$688,258		\$6,495
STE.GENEVIEVE	2,615	\$1,812,154		\$248,495	10	\$128,968		\$97,312	15	\$1,187
ST. LOUIS COUNTY	127,800	\$99,136,534		\$15,697,988	721	\$5,400,676	,	\$4,284,803		\$67,526
SALINE	4,406	\$4,767,095	ł —	\$339,654	27	\$214,764		\$202,869		\$1,686
SCHUYLER	788	\$470,996		\$117,546	5	\$32,633		\$25,014	2	\$150
SCOTLAND	791	\$467,268		\$82,791	4	\$27,527	93	\$89,411	0	\$0
SCOTT	10,557	\$8,939,650		\$930,209	56	\$498,400		\$342,882	85	\$6,541
SHANNON	2,324	\$1,303,684		\$136,359	11	\$34,658		\$192,897	21	\$3,233
SHELBY	1,205	\$810,392	50	\$201,406	5	\$18,007	95	\$17,244	1	\$55
STODDARD	7,220	\$5,311,437	171	\$603,777	33	\$232,703	810	\$398,035	35	\$2,849
STONE	4,821	\$2,686,151	115	\$434,065	30	\$153,692	341	\$176,637	9	\$795
SULLIVAN	1,274	\$1,092,466	91	\$363,855	8	\$37,836	136	\$45,544	2	\$2,526
TANEY	10,796	\$5,411,839	151	\$546,765	60	\$299,197	820	\$446,570	26	\$2,000
TEXAS	5,202	\$2,739,696	106	\$363,522	23	\$71,103	526	\$208,504	31	\$3,500
VERNON	4,319	\$4,748,773	126	\$412,342	29	\$294,320	558	\$274,565	14	\$2,726
WARREN	5,329	\$3,381,347	50	\$162,392	27	\$130,558	403	\$186,522	5	\$507
WASHINGTON	6,494	\$4,438,405		\$254,984	45	\$365,179		\$389,080		\$4,425
WAYNE	3,586	\$2,516,327	60	\$208,291	16	\$96,119		\$188,895		\$3,446
WEBSTER	6,974	\$3,459,724		\$340,059	29	\$197,475		\$224,948		\$1,368
WORTH	314	\$253,829		\$36,099	5	\$79,905		\$20,028		\$272
WRIGHT	5,241	\$2,763,545	-	\$365,087	22	\$125,816		\$170,086		\$1,044
ST. LOUIS CITY	76,612	\$59,782,928	t	\$6,002,577	562	\$4,152,696		\$3,434,805		\$66,419
INVALID COUNTY	811	\$1,790,948		\$12,167	302	\$115,351	256	\$128,159		\$2,495

	PHAF	RMACY	PART D	-COPAYS	PHYSICIAN RELATED					
		RMACY		-COPAYS		SICIAN	_	INIC		PLANNING
07475 7074	RECIPIENTS				RECIPIENTS		RECIPIENTS	PAYMENTS	RECIPIENTS	
STATE TOTAL	263,022	\$104,554,675	58,810	\$299,569	4,851	\$334,394	112,753	\$21,213,831	16,413	\$1,481,503
ADAIR	1,238	\$525,995	363	\$1,943	31	\$2,587	600	\$79,444	67	\$5,313
ANDREW	500	\$226,342	152	\$666	7	\$243	251	\$41,968		\$2,599
ATCHISON	195	\$48,020	103	\$411	0	\$0		\$14,752	1	\$1,636
AUDRAIN	1,471	\$642,588	309	\$1,651	86	\$2,324	528	\$126,643	_	\$8,842
BARRY	1,775	\$861,545	402	\$2,011	19	\$668	 	\$128,497		\$11,189
BARTON	612	\$197,211	170	\$873	9	\$447	252	\$48,218		\$4,434
BATES	814	\$710,684	216	\$1,237	4	\$1,491	301	\$60,866		\$9,006
BENTON	970	\$382,976	301	\$1,924	23	\$1,281	493	\$87,616		\$4,427
BOLLINGER	926	\$377,475	308	\$1,798	5	\$278		\$41,892		\$4,998
BOONE	5,151	\$2,127,696	1,429	\$6,006	19	\$1,980		\$821,424		\$22,119
BUCHANAN	4,687	\$1,987,856	1,009	\$5,854	70	\$7,073		\$458,155		\$27,195
BUTLER	4,117	\$1,471,130	984	\$6,431	95	\$7,731	1,531	\$221,780		\$31,555
CALDWELL	213	\$98,640	88	\$396	2	\$380	+	\$15,980		\$1,225
CALLAWAY	1,982	\$767,691	387	\$2,105	7	\$1,049	756	\$224,972		\$10,221
CAMDEN	1,662	\$796,012	337	\$1,812	13	\$832	654	\$105,256		\$8,514
CAPE GIRARDEAU	3,264	\$1,191,431	1,137	\$5,600	85	\$7,095		\$235,719		\$16,816
CARROLL	409	\$281,698	214	\$1,107	11	\$757	155	\$26,364	!	\$1,654
CARTER	547	\$211,440	207	\$992	16	\$690		\$33,670	!	\$1,983
CASS	3,317	\$1,232,870	504	\$2,991	37	\$1,860	,	\$189,939		\$34,228
CEDAR	912	\$463,974	252	\$1,861	4	\$880		\$59,518		\$5,051
CHARITON	332	\$100,927	95	\$450	4	\$203	218	\$40,048		\$2,177
CHRISTIAN	3,183	\$1,195,063	491	\$3,012	21	\$898	943	\$142,476		\$20,919
CLARK	309	\$99,466	111	\$554	0	\$0		\$18,508		\$3,343
CLAY	6,004	\$2,523,058	966	\$5,336	73	\$3,873	· · · · ·	\$472,101	389	\$42,216
CLINTON	680	\$292,284	101	\$459	15	\$1,193		\$43,685		\$3,925
COLE	2,913	\$1,261,721	555	\$2,710	4	\$320	· · · · ·	\$256,206		\$12,524
COOPER	692	\$207,305	233	\$842	2	\$34	284	\$98,346		\$3,999
CRAWFORD	1,676	\$743,184	545	\$2,763	53	\$3,341	624	\$92,498		\$5,941
DADE	397	\$186,252	150	\$817	0	\$0		\$25,106		\$1,822
DALLAS	1,067	\$445,537	338	\$1,642	1	\$16		\$75,571	69	\$6,869
DAVIESS	345	\$119,130	83	\$447	13	\$595	119	\$11,951	44	\$1,630
DEKALB	368	\$136,165		\$719		Ţ		\$21,009		\$1,435
DENT	1,208	\$439,699		\$2,285	44	\$1,213	ł	\$68,286	t	\$5,577
DOUGLAS	909	\$255,523	220	\$1,111	2	\$365		\$52,494	†	\$5,195
DUNKLIN	3,881	\$1,478,641	1,065	\$6,512	141	\$10,287		\$194,329	!	\$29,151
FRANKLIN	4,155	\$1,549,209	857	\$4,693	41	\$2,476		\$284,732		\$22,620
GASCONADE	661	\$306,616	236	\$1,117	5	\$133	245	\$50,545		\$2,018
GENTRY	339	\$81,206	114	\$507	4	\$1,099		\$24,059	 	\$1,544
GREENE	13,024	\$5,877,902	2,684	\$14,492	144	\$8,244	5,832	\$874,093		\$80,321
GRUNDY	548	\$210,770	207	\$1,071	7	\$468		\$37,804		\$5,024
HARRISON	525	\$182,977	111	\$530	7	\$332	182	\$20,446	39	\$1,993
HENRY	1,284	\$429,791	327	\$1,949	11	\$689	504	\$106,163		\$5,088
HICKORY	488	\$225,309	148	\$763	1	\$214	196	\$32,266	38	\$2,739
HOLT	147	\$31,119	49	\$354	0	-\$39	66	\$14,818	14	\$596
HOWARD	477	\$173,503	134	\$690	6	\$191	187	\$63,630	45	\$3,745
HOWELL	2,843	\$958,625	763	\$3,683	60	\$4,645	1,351	\$169,808	224	\$18,311
IRON	957	\$515,534	275	\$1,961	8	\$919	491	\$70,167	54	\$4,019
JACKSON	27,615	\$10,404,404	4,071	\$18,052	810	\$47,624	12,812	\$3,358,939	1,604	\$180,880
JASPER	6,719	\$2,481,482	1,265	\$6,223	94	\$7,259	2,877	\$410,646	419	\$38,728
JEFFERSON	8,433	\$3,137,161	1,406	\$6,875	120	\$7,668	3,239	\$617,429	555	\$45,592
JOHNSON	1,694	\$782,815	269	\$1,534	16	\$1,718	639	\$139,266	134	\$11,441
KNOX	193	\$78,679	59	\$365	4	\$191	75	\$26,689	19	\$755
LACLEDE	2,256	\$1,006,065	526	\$2,923	14	\$1,631	888	\$125,090	137	\$9,648
LAFAYETTE	1,544	\$568,394	363	\$1,900	13	\$1,171	524	\$91,305	96	\$7,360
LAWRENCE	2,175	\$824,204	570	\$3,026	34	\$1,429		\$114,514	138	\$11,718
LEWIS	432	\$130,842	89	\$572	1	\$172		\$49,538		\$1,487
LINCOLN	2,373	\$1,057,640	540	\$2,951	37	\$2,935		\$120,446	1	\$12,439
		\$326,865	174	\$765				\$68,785		\$8,290

NOTE: COUNTY REPRESENTS WHERE THE RECIPIENT LIVES, NOT NECESSARILY WHERE THE SERVICE WAS PROVIDED; BUY-IN PREMIUM RECIPIENTS ARE NOT INCLUDED IN THE TOTAL.

	PHARMACY PART			-COPAYS			PHYSICIAN RELATED			
	PHA	RMACY		-COPAYS		SICIAN	_	INIC		PLANNING
	RECIPIENTS		RECIPIENTS		RECIPIENTS		RECIPIENTS		RECIPIENTS	
LIVINGSTON	733	\$277,825	309	\$1,541	12	\$1,288	405	\$56,642	50	\$3,125
MCDONALD	1,134	\$385,152	157	\$689	19	\$442	401	\$71,575	80	\$5,475
MACON	711	\$518,907	211	\$1,158	23	\$1,036	241	\$96,206	57	\$3,846
MADISON	1,201	\$543,225	407	\$2,131	12	\$1,434	498	\$59,707	66	\$4,642
MARIES	378	\$234,682	176	\$855	5	\$639	163	\$20,334	21	\$1,764
MARION	1,955	\$1,011,437	441	\$2,479	1	\$203	1,026	\$207,533	113	\$8,675
MERCER	150	\$48,342	63	\$283	1	\$37	44	\$3,664	9	\$390
MILLER	1,330	\$715,327	322	\$1,728	13	\$943	570	\$113,467	93	\$7,092
MISSISSIPPI	1,334	\$409,858	379	\$2,276	6	\$115	514	\$91,788	82	\$5,585
MONITEAU	519	\$266,168	132	\$684	0	\$0	188	\$23,883	40	\$4,055
MONROE	408	\$167,155	118	\$815	11	\$737	187	\$53,624	31	\$4,292
MONTGOMERY	635	\$231,187	144	\$928	12	\$854	267	\$60,976	34	\$1,617
MORGAN	1,201	\$444,073	380	\$1,878	8	\$480	545	\$136,643	66	\$6,458
NEW MADRID	1,676	\$721,445	483	\$2,912	7	\$1,502	575	\$82,235	122	\$5,773
NEWTON	2,890	\$1,000,773	536	\$2,605	54	\$3,051	1,216	\$202,505	167	\$16,323
NODAWAY	549	\$179,108		\$1,445	3	\$53	218	\$28,767	41	\$3,107
OREGON	890	\$296,891	309	\$1,729	17	\$1,330	433	\$50,327	66	\$2,714
OSAGE	321	\$132,254	62	\$257	0	\$0	179	\$23,137	29	\$1,622
OZARK	503	\$169,084	132	\$581	3	\$87	228	\$27,329	46	\$3,416
PEMISCOT	1,990	\$553,647	638	\$3,584	69	\$6,569	605	\$78,460	75	\$5,356
PERRY	881	\$275,831	268	\$1,021	14	\$413	357	\$42,585	69	\$6,812
PETTIS	2,494	\$1,134,823		\$3,306	38	\$1,633	1,218	\$214,016		\$10,595
PHELPS	2,537	\$809,853		\$3,439	91	\$4,937	978	\$191,521	134	\$12,280
PIKE	907	\$331,203	324	\$1,466	7	\$314	350	\$69,142	61	\$4,523
PLATTE	1,737	\$618,229	290	\$1,626	30	\$2,123	662	\$138,965	135	\$13,037
POLK	1,918	\$942,756	378	\$2,231	5	\$333	714	\$113,946	98	\$6,363
PULASKI	1,841	\$801,760	428	\$2,595	27	\$4,922	682	\$120,716	118	\$5,136
PUTMAN	216	\$81,752	81	\$513	0	\$0	77	\$8,883	11	\$433
RALLS	379	\$218,888	82	\$523	2	\$85	204	\$29,970		\$1,115
RANDOLPH	1,599	\$636,290		\$1,952	80	\$5,212	734	\$201,635	109	\$10,957
RAY	907	\$441,167	169	\$1,148	12	\$522	324	\$47,864	57	\$6,563
REYNOLDS	582	\$215,734	199	\$1,110	29	\$1,556	197	\$25,156	56	\$4,388
RIPLEY	1,569	\$484,121		\$2,837		\$2,989		\$48,478		\$18,664
ST. CHARLES	7,222	\$2,673,987		\$5,413		\$6,903		\$405,692		\$39,917
ST. CLAIR	550	\$245,866		\$998		\$182	195	\$32,507	44	\$1,899
ST. FRANCOIS	4,914	\$2,061,949		\$7,458		\$6,479	,	\$351,807		\$35,010
STE.GENEVIEVE	795	\$282,109		\$1,273		\$1,106	301	\$34,995		\$3,049
ST. LOUIS COUNTY	30,883	\$11,223,842		\$23,929		\$53,664	14,401	\$2,666,166		\$142,274
SALINE SCHUYLER	1,335	\$507,887	412	\$1,769		\$1,797	475	\$101,948		\$5,815
SCHUTLER	202 212	\$50,793		\$211	2 0	\$40 \$0	78 59	\$20,040		\$1,748 \$1,026
		\$62,282		\$360 \$5,649	_			-\$2,148		\$1,026
SCOTT SHANNON	3,366	\$1,258,926		\$966		\$3,212 \$648	1,384 264	\$208,979		\$17,397
SHELBY	635 319	\$204,063		· · · · · · · · · · · · · · · · · · ·		\$107	124	\$37,412		\$3,496
		\$144,793		\$188				\$24,265		\$3,023
STODE	2,570	\$829,523		\$3,467	31	\$1,306 \$404	819	\$99,462		\$12,542
STONE	1,240	\$485,718		\$1,513		\$181	465	\$78,130		\$6,413
SULLIVAN TANEY	318 2,457	\$167,852 \$849,739		\$540 \$2,608		\$1,309 \$939		\$43,761 \$175,056	19 158	\$1,356 \$11,495
TEXAS			413	\$2,000						
VERNON	1,446 1,222	\$456,567 \$473,787		\$2,159		\$2,660 \$599	528 474	\$64,258 \$77,930		\$7,359 \$6,959
WARREN	1,388	\$508,830		\$1,825	17	\$599 \$1,117	474	\$84,487		\$8,362
WASHINGTON	2,179	\$901,269		\$3,011	25	\$1,117		\$164,311	137	\$8,362 \$10,655
WAYNE	1,248	\$901,269		\$3,011		\$2,458	453	\$164,311		\$10,655
WEBSTER	1,729	\$416,767		\$2,596	39	\$2,252	453 610	\$127,336		\$4,031 \$7,558
WORTH	1,729	\$27,962		\$1,934 \$196		\$2,252	34	\$7,228	8	\$7,556 \$274
WRIGHT	1,419	\$537,170		\$2,023	4	-\$66	505	\$104,653		\$274 \$7,676
ST. LOUIS CITY	18,672	\$8,530,389		\$19,668	587	\$46,926		\$1,951,055		\$100,662
INVALID COUNTY	309	\$313,731		\$36		\$235		\$52,241	54	\$9,226
HAAVEID COOMIT	309	φυ10,101	19	φ30	4	φ233	200	ψυΖ,Ζ41	54	ψ3,∠∠0

	1				N RELATED					
	X-RAY . RECIPIENTS	AND LAB		RACTIONER PAYMENTS	POE RECIPIENTS	DIATRY PAYMENTS		SERVICES PAYMENTS		ALTH CLINICS PAYMENTS
STATE TOTAL	22,313	\$1,997,961	211	\$8,017	7,067	\$247,759		\$48		\$2,332,509
ADAIR	172	\$7,345	0	\$0	43	\$1,042	0		,	\$12,848
ANDREW	30	\$1,514	0	\$0	12	\$326	0			\$2,975
ATCHISON	6	\$269	0	\$0	1	\$63	0			\$941
AUDRAIN	109	\$5,465	0	\$0	14	\$1,012	0	\$0	109	\$10,634
BARRY	142	\$12,926	0	\$0	34	\$806	0	\$0	348	\$28,203
BARTON	39	\$3,697	0	\$0	15	\$477	0	\$0	85	\$7,991
BATES	56	\$7,362	0	\$0	53	\$855	0	\$0	216	\$16,225
BENTON	43	\$2,991	0	\$0	4	\$219	0	\$0	217	\$23,907
BOLLINGER	152	\$9,685	0	\$0	47	\$764	0	\$0	225	\$23,747
BOONE	367	\$29,679	0	\$0	101	\$10,549		**		\$3,544
BUCHANAN	298	\$27,884	0	\$0	137	\$6,230		, , ,		\$931
BUTLER	730	\$40,495	1	\$24	200	\$7,309	0	**	·	\$101,312
CALDWELL	20	\$1,810	0	\$0	32	\$462	0	**		\$1,415
CALLAWAY	155	\$7,294	0	\$0	27	\$1,551	0	**		\$4,189
CAMDEN	131	\$14,116	0	\$0	43	\$1,600	_	Ŧ -		\$16,663
CAPE GIRARDEAU	588	\$49,133	0	\$0	94	\$1,722	0	**		\$46,846
CARROLL	10	\$852	0	\$0	1	\$9		**		\$9,811
CARTER	92	\$4,774	0	\$0	26	\$1,032	0	**		\$7,472
CASS	200	\$19,844	0	\$0	55	\$1,109	0	**		\$22,129
CEDAR	82	\$11,044	0	\$0	13	\$421	0	**		\$27,740
CHARITON	61	\$2,302	1	\$79	12	\$2,770	0	+-		\$2,654
CHRISTIAN	204	\$22,377	0	\$0	48	\$870	0	+-		\$27,383
CLARK	10	\$300	0	\$0	4	\$49	1	\$48		\$2,664
CLAY	348	\$31,509	0	\$0	120	\$2,317	0	**		\$1,896
CLINTON	48	\$3,561	0	\$0	43	\$1,168		**		\$1,002
COLE	284	\$22,464	0	\$0	56	\$6,659	0	~ ·		\$2,155
COOPER	45	\$5,039	0	\$0	34	\$432	0	**		\$9,104
CRAWFORD	91	\$7,147	0	\$0 \$0	27	\$1,387	0	**		\$32,326
DADE DALLAS	26 71	\$2,502 \$8,614	0	\$0 \$0	6 17	\$178 \$434	0	+ -		\$11,536 \$35,788
DAVIESS	9	\$1,457	0	\$0 \$0	8	\$266	_			\$3,896
DEKALB	21	\$1,437	0	\$0 \$0	_	\$200 \$740				\$910
DENT	44	\$3,607	0	\$0	46	\$2,944	0	**		\$17,760
DOUGLAS	62	\$5,523	0	\$0	22	\$848				\$17,700
DUNKLIN	490	\$42,260	8	\$281	76	\$2,618		-		\$93,156
FRANKLIN	251	\$18,615	12	\$793	80	\$2,077	0			\$38,545
GASCONADE	40	\$2,410	0	\$0	22	\$337	0			\$6,793
GENTRY	14	\$922	0	\$0	9	\$91	0			\$2,445
GREENE	1,202	\$124,360	0	\$0	254	\$8,057	0			\$69,042
GRUNDY	13	\$1,366	0	\$0	52	\$862	0			\$18,108
HARRISON	19	\$1,162	0	\$0	25	\$441	0			\$11,121
HENRY	53	\$8,209	0	\$0	32	\$1,240	0			\$37,459
HICKORY	44	\$3,397	0	\$0	6	\$224	0	\$0	84	\$10,121
HOLT	9	\$425	0	\$0	2	\$102	0	\$0	10	\$1,016
HOWARD	29	\$1,690	0	\$0	10	\$333	0	\$0	28	\$1,897
HOWELL	232	\$19,610	0	\$0	76	\$2,849	0	\$0	726	\$71,291
IRON	187	\$15,450	0	\$0	26	\$1,098	0	\$0	230	\$38,283
JACKSON	2,118	\$205,639	2	\$25	582	\$19,443	0	\$0	63	\$6,862
JASPER	250	\$42,469	0	\$0	157	\$5,380	0	\$0	137	\$16,853
JEFFERSON	723	\$66,198	33	\$1,561	228	\$5,876	0	\$0	258	\$21,936
JOHNSON	108	\$8,093	1	\$28	44	\$707	0	\$0	143	\$18,892
KNOX	26	\$932	0	\$0	15	\$240	0	\$0	47	\$4,288
LACLEDE	138	\$12,347	0	\$0	59	\$1,310	0	\$0	285	\$21,235
LAFAYETTE	112	\$5,968	0	\$0	27	\$433	0	\$0	218	\$25,049
LAWRENCE	160	\$14,751	0	\$0	37	\$1,187	0	+ -		\$27,139
LEWIS	21	\$791	0	\$0	53	\$879	0	\$0	110	\$8,412
LINCOLN	171	\$19,336	2	\$49	70	\$1,763	0	\$0	204	\$26,334
LINN	87	\$3,536	0	\$0	9	\$347	0	\$0	136	\$13,363

NOTE: COUNTY REPRESENTS WHERE THE RECIPIENT LIVES, NOT NECESSARILY WHERE THE SERVICE WAS PROVIDED; BUY-IN PREMIUM RECIPIENTS ARE NOT INCLUDED IN THE TOTAL.

MADISON			PHYSICIAN RELATED								
LINNISSTON 29 S1.988 0 S0 113 S304 0 S0 205 S15.00 MACON 79 S3.331 3 S130 119 S300 0 S0 107 S13.75 MACON 79 S3.331 3 S130 119 S300 0 S0 107 S13.75 MACON 150 S10.913 3 S130 119 S300 0 S0 107 S13.75 MARIES 29 S1.338 0 S0 10 S30 10 S30.3 0 S0 107 S2.77 MARIES 29 S1.338 0 S0 107 S2.772 0 S0 376 S20.4 MARIES 1 S0 10 S3.055 0 S0 107 S2.772 0 S0 376 S20.4 MARIES 1 S0 10 S1.05 1 S0 10 S0 1						_					
MCDONALD 50 50 50 50 50 50 50 50 50 5									-		-
MACCON			. ,		· ·			-			
MADESON 150 \$1,000 \$0 \$0 \$0 \$0 \$0 \$241 \$24.65 \$4.65 \$4.65 \$4.65 \$4.65 \$4.65 \$4.65 \$4.65 \$4.65 \$4.65 \$4.65 \$4.65 \$4.65 \$4.65 \$4.65 \$4.65 \$4.65 \$4.65 \$4.65 \$4.65 \$4.65 \$4.65 \$4.65 \$4.65 \$4.65 \$4.65 \$4.65 \$4.65 \$4.65 \$4.65 \$4.65 \$4.65 \$4.65 \$4.65 \$4.65 \$4.65 \$4.65 \$4.65 \$4.65 \$4.65 \$4.65 \$4.65 \$4.65 \$4.65 \$4.65 \$4.65 \$4.65 \$4.65 \$4.65 \$4.65 \$4.65 \$4.65 \$4.65 \$4.65 \$4.65 \$4.65 \$4.65 \$4.65 \$4.65 \$4.65 \$4.65 \$4.65 \$4.65 \$4.65 \$4.65 \$4.65 \$4.65 \$4.65 \$4.65 \$4.65 \$4.65 \$4.65 \$4.65 \$4.65 \$4.65 \$4.65 \$4.65 \$4.65 \$4.65 \$4.65 \$4.65 \$4.65 \$4.65 \$4.65 \$4.65 \$4.65 \$4.65 \$4.65 \$4.65 \$4.65 \$4.65 \$4.65 \$4.65 \$4.65 \$4.65 \$4.65 \$4.65 \$4.65 \$4.65 \$4.65 \$4.65 \$4.65 \$4.65 \$4.65 \$4.65 \$4.65 \$4.65 \$4.65 \$4.65 \$4.65 \$4.65 \$4.65 \$4.65 \$4.65 \$4.65 \$4.65 \$4.65 \$4.65 \$4.65 \$4.65 \$4.65 \$4.65 \$4.65 \$4.65 \$4.65 \$4.65 \$4.65 \$4.65 \$4.65 \$4.65 \$4.65 \$4.65 \$4.65 \$4.65 \$4.65 \$4.65 \$4.65 \$4.65 \$4.65 \$4.65 \$4.65 \$4.65 \$4.65 \$4.65 \$4.65 \$4.65 \$4.65 \$4.65 \$4.65 \$4.65 \$4.65 \$4.65 \$4.65 \$4.65 \$4.65 \$4.65 \$4.65 \$4.65 \$4.65 \$4.65 \$4.65 \$4.65 \$4.65 \$4.65 \$4.65 \$4.65 \$4.65 \$4.65 \$4.65 \$4.65 \$4.65 \$4.65 \$4.65 \$4.65 \$4.65 \$4.65 \$4.65 \$4.65 \$4.65 \$4.65 \$4.65 \$4.65 \$4.65 \$4.65 \$4.65 \$4.65 \$4.65 \$4.65 \$4.65 \$4.65 \$4.65 \$4.65 \$4.65 \$4.65 \$4.65 \$4.65 \$4.65 \$4.65 \$4.65 \$4.65 \$4.65 \$4.65 \$4.65 \$4.65 \$4.65 \$4.65 \$4.65 \$4.65 \$4.65 \$4.65 \$4.65 \$4.65 \$4.65 \$4.65 \$4.65 \$4.65 \$4.65 \$4.65 \$4.65 \$4.65 \$4.65 \$4.65 \$4.65 \$4.65 \$4.65 \$4.65 \$4.65 \$4.65 \$4.65 \$4.65 \$4.65 \$4.65 \$4.65 \$4.65 \$4.65 \$4.65 \$4.65 \$4.65 \$4.65 \$4.65 \$4.65 \$4.65 \$4.65 \$4.65 \$4.65 \$4.65 \$4.65 \$4.65 \$4.65 \$4.65 \$4.65 \$4.65 \$4.65 \$4.65 \$4.65 \$4.65 \$4.65 \$4.65 \$4.65 \$4.65 \$4.65 \$4.65 \$4.65 \$4.65 \$4.65 \$4.65 \$4.65 \$4.65 \$4.65 \$4.65 \$4.65 \$4.65 \$4.65 \$4.65 \$4.65 \$4.65 \$4.65 \$4.65 \$4.65 \$4.65 \$4.65 \$4.65 \$4.65 \$4.65 \$4.65 \$4.65 \$4.65 \$4.65 \$4.65 \$4.65 \$4.65 \$4.65 \$4.65 \$4.65 \$4.65 \$4.65 \$4.65 \$4.65 \$4.65 \$4.65 \$4.65 \$4.65 \$4.65 \$4.65 \$4.65 \$4.65 \$4.65 \$4.65 \$4.65 \$4.65 \$4.65 \$4.65 \$4.65 \$4.65 \$4.65 \$4.65 \$4.65 \$4.65 \$4.65 \$4.65 \$4.65 \$4.65 \$4.65 \$4.65 \$4.65 \$4.65 \$4.65 \$4.65 \$4.65 \$4.65 \$4.65 \$4.65 \$4.65 \$4.65 \$4							-	-			\$10,700
MARIES 29 \$1.386 0 \$0 \$0 10 \$3.685 0 \$0 \$1 \$5.666 MRRICER 3 \$161 0 \$0 \$0 107 \$2.172 0 \$0 \$0 378 \$2.006 MRRICER 3 \$161 0 \$0 \$0 24 \$3.086 0 \$0 \$378 \$2.006 MRICER 124 \$9.186 0 \$0 \$0 24 \$3.086 0 \$0 \$378 \$2.006 MRICER 124 \$9.186 0 \$0 \$0 24 \$3.086 0 \$0 \$378 \$2.006 MRICER 124 \$9.186 0 \$0 \$0 24 \$3.086 0 \$0 \$378 \$2.006 MRICER 124 \$9.186 0 \$0 \$0 23 \$4820 0 \$0 \$173 \$312 \$2.006 MRICER 124 \$9.186 0 \$0 \$0 31 \$5650 0 \$0 \$0 173 \$32.006 MRICER 124 \$9.186 0 \$0 \$0 31 \$5650 0 \$0 \$0 \$173 \$32.006 MRICER 124 \$9.186 0 \$0 \$0 \$16 \$32.006 0 \$0 \$16 \$32.006 MRICER 124 \$9.186 0 \$0 \$0 \$16 \$32.006 0 \$0 \$17 \$32.006 MRICER 124 \$9.186 0 \$0 \$0 \$16 \$32.006 0 \$0 \$17 \$32.006 MRICER 124 \$0 \$0 \$0 \$0 \$16 \$32.006 0 \$0 \$17 \$32.006 MRICER 124 \$0 \$0 \$0 \$0 \$16 \$32.006 0 \$0 \$17 \$32.006 MRICER 124 \$0 \$0 \$0 \$0 \$16 \$32.006 0 \$0 \$17 \$32.006 MRICER 124 \$0 \$0 \$0 \$0 \$16 \$32.006 0 \$0 \$17 \$32.006 MRICER 124 \$0 \$0 \$0 \$0 \$0 \$0 \$17 \$32.006 MRICER 124 \$0 \$0 \$0 \$0 \$0 \$0 \$0 \$17 \$10 \$11.40 \$11.40 \$11.40 \$11.40 \$11.40 \$11.40 \$11.40 \$11.40 \$11.40 \$11.40 \$11.40 \$11.40 \$11.40 \$11.40 \$11.40 \$11.40 \$11.40 \$11.40 \$11.40 \$11.40 \$11.40 \$11.40 \$11.40 \$11.40 \$11.40 \$11.40 \$11.40 \$11.40 \$11.40 \$11.40 \$11.40 \$11.40 \$11.40 \$11.40 \$11.40 \$11.40 \$11.40 \$11.40 \$11.40 \$11.40 \$11.40 \$11.40 \$11.40 \$11.40 \$11.40 \$11.40 \$11.40 \$11.40 \$11.40 \$11.40 \$11.40 \$11.40 \$11.40 \$11.40 \$11.40 \$11.40 \$11.40 \$11.40 \$11.40 \$11.40 \$11.40 \$11.40 \$11.40 \$11.40 \$11.40 \$11.40 \$11.40 \$11.40 \$11.40 \$11.40 \$11.40 \$11.40 \$11.40 \$11.40 \$11.40 \$11.40 \$11.40 \$11.40 \$11.40 \$11.40 \$11.40 \$11.40 \$11.40 \$11.40 \$11.40 \$11.40 \$11.40 \$11.40 \$11.40 \$11.40 \$11.40 \$11.40 \$11.40 \$11.40 \$11.40 \$11.40 \$11.40 \$11.40 \$11.40 \$11.40 \$11.40 \$11.40 \$11.40 \$11.40 \$11.40 \$11.40 \$11.40 \$11.40 \$11.40 \$11.40 \$11.40 \$11.40 \$11.40 \$11.40 \$11.40 \$11.40 \$11.40 \$11.40 \$11.40 \$11.40 \$11.40 \$11.40 \$11.40 \$11.40					*	_		-			\$24,656
MARION 60 \$3.055 0 \$0 \$107 \$2.172 0 \$0 \$0 378 \$256.1 MRCCER 3 \$161 0 \$5 24 \$308 0 \$0 \$0 32 \$3.5 MILER 124 \$3.980 0 \$0 \$0 23 \$480 0 \$0 \$0 37 \$352.6 MILER 124 \$3.980 0 \$0 \$0 23 \$480 0 \$0 \$0 37 \$352.6 MILER 124 \$3.980 0 \$0 \$0 23 \$480 0 \$0 \$0 37 \$352.6 MILER 124 \$3.980 0 \$0 \$0 30 37 \$352.6 MILER 140 \$3.200 0 \$0 \$0 15 \$252 0 \$0 \$0 \$16 \$2.20 MILER 140 \$3.200 0 \$0 \$0 15 \$252 0 \$0 \$0 \$16 \$2.20 MILER 140 \$2 \$4.800 0 \$0 \$0 15 \$252 0 \$0 \$0 \$16 \$2.20 MILER 140 \$2 \$4.800 0 \$0 \$0 \$15 \$252 0 \$0 \$0 \$16 \$2.20 MILER 140 \$2 \$4.800 0 \$0 \$0 \$15 \$222 0 \$0 \$0 \$17 \$3.50 MICHIGOMERY 44 \$2.200 0 \$0 \$0 \$6 \$2.134 0 \$0 \$0 \$17 \$5.65 MICHIGOMERY 44 \$2.200 0 \$0 \$0 \$6 \$2.134 0 \$0 \$0 \$17 \$5.65 MICHIGOMERY 44 \$2.200 0 \$0 \$0 \$6 \$2.134 0 \$0 \$0 \$17 \$5.65 MICHIGOMERY 44 \$3.200 0 \$0 \$0 \$0 \$0 \$0 \$0 \$0 \$0 \$0 \$0 \$17 \$11.4 MILER 140 \$1.00 \$1.00 \$1.00 \$1.00 \$1.00 \$1.00 \$1.00 \$1.00 \$1.00 \$1.00 \$1.00 \$1.00 \$1.00 \$1.00 \$1.00 \$1.00 \$1.00 \$1.00 \$1.00 \$1.00 \$1.00 \$1.00 \$1.00 \$1.00 \$1.00 \$1.00 \$1.00 \$1.00 \$1.00 \$1.00 \$1.00 \$1.00 \$1.00 \$1.00 \$1.00 \$1.00 \$1.00 \$1.00 \$1.00 \$1.00 \$1.00 \$1.00 \$1.00 \$1.00 \$1.00 \$1.00 \$1.00 \$1.00 \$1.00 \$1.00 \$1.00 \$1.00 \$1.00 \$1.00 \$1.00 \$1.00 \$1.00 \$1.00 \$1.00 \$1.00 \$1.00 \$1.00 \$1.00 \$1.00 \$1.00 \$1.00 \$1.00 \$1.00 \$1.00 \$1.00 \$1.00 \$1.00 \$1.00 \$1.00 \$1.00 \$1.00 \$1.00 \$1.00 \$1.00 \$1.00 \$1.00 \$1.00 \$1.00 \$1.00 \$1.00 \$1.00 \$1.00 \$1.00 \$1.00 \$1.00 \$1.00 \$1.00 \$1.00 \$1.00 \$1.00 \$1.00 \$1.00 \$1.00 \$1.00 \$1.00 \$1.00 \$1.00 \$1.00 \$1.00 \$1.00 \$1.00 \$1.00 \$1.00 \$1.00 \$1.00 \$1.00 \$1.00 \$1.00 \$1.00 \$1.00 \$1.00 \$1.00 \$1.00 \$1.00 \$1.00 \$1.00 \$1.00 \$1.00 \$1.00 \$1.00 \$1.00 \$1.00 \$1.00 \$1.00 \$1.00 \$1.00 \$1.00 \$1.00 \$1.00 \$1.00 \$1.00 \$1.00 \$1.00 \$1.00 \$1.00 \$1.00 \$1.00 \$1.00 \$1.00 \$1.00 \$1.00 \$1.00 \$1.00 \$1.00 \$1.00 \$1.00 \$1.00 \$1.00 \$1.00 \$1.00 \$1.00 \$1.00 \$1.00 \$1.00 \$1.00 \$1.00 \$1.00 \$1.00 \$1.00 \$1.00 \$1.00 \$1.00 \$1.00 \$1.00 \$1.00 \$1.00 \$1.00 \$1.00 \$1.00 \$1.00 \$1.00 \$1.00 \$1.00 \$1.00 \$1.00 \$1.00 \$1.00 \$1.00 \$1.00 \$1.00 \$1.00 \$1.00 \$1.00 \$1.00 \$1.00 \$1.00 \$1.00 \$1.00 \$1.00 \$1.00 \$1.00 \$1.00 \$1.00 \$1.00 \$1.00 \$1.00 \$1.00 \$1.00 \$1.00 \$1.00 \$1.00 \$1.00 \$1.	MARIES	29		0				0			\$5,952
MERCER 124 93.88 0 S0 24 S308 0 S0 32 S20.0 MILER 124 93.88 0 S0 23 S402 MISSISSIPPI 116 S9.206 0 S0 31 S659 0 S0 370 S90.331 MISSISSIPPI 116 S9.206 0 S0 S0 31 S659 0 S0 370 S90.331 MISSISSIPPI 116 S9.206 0 S0 S	MARION		. ,	0			-	0			\$26,140
MISSISSIPPI 116 \$9,206 0 \$0 31 \$669 0 \$0 370 \$39,33 MISSISSIPPI 116 \$9,206 0 \$0 \$0 370 \$39,33 MISSISSIPPI 116 \$9,206 0 \$0 \$0 \$16 \$20,000 \$0 \$0 \$16 \$20,000 \$0 \$0 \$16 \$20,000 \$0 \$0 \$16 \$20,000 \$0 \$0 \$16 \$20,000 \$0 \$0 \$0 \$16 \$20,000 \$0 \$0 \$0 \$0 \$0 \$0 \$0 \$0 \$0 \$0 \$0 \$0	MERCER	3		0	\$0	24	\$308	0	\$0	32	\$2,028
MONITEAU 62 \$4,893 0 \$50 15 \$222 0 \$50 18 \$22.00	MILLER	124	\$9,188	0	\$0	23	\$482	0	\$0	173	\$12,844
MONROE 33 \$2,015 0 \$0 10 \$1483 0 \$0 37 \$33.3 \$0.00 \$0 \$7 \$5.57 \$5.57 \$0.00 \$0 \$7.015 0 \$0 \$0 \$5.0 \$0 \$7.75 \$5.57 \$0.00 \$0 \$0.00 \$0.00 \$0.00 \$0.00 \$0.00 \$0.00 \$0.00 \$0.00 \$0.00 \$0.00 \$0.00 \$0.00 \$0.00 \$0.00 \$0.00 \$0.00 \$0.00 \$0.00 \$0.00 \$0.00 \$0.00 \$0.00 \$0.00 \$0.00 \$0.00 \$0.00 \$0.00 \$0.00 \$0.00 \$0.00 \$0.00 \$0.00 \$0.00 \$0.00 \$0.00 \$0.00 \$0.00 \$0.00 \$0.00 \$0.00 \$0.00 \$0.00 \$0.00 \$0.00 \$0.00 \$0.00 \$0.00 \$0.00 \$0.00 \$0.00 \$0.00 \$0.00 \$0.00 \$0.00 \$0.00 \$0.00 \$0.00 \$0.00 \$0.00 \$0.00 \$0.00 \$0.00 \$0.00 \$0.00 \$0.00 \$0.00 \$0.00 \$0.00 \$0.00 \$0.00 \$0.00 \$0.00 \$0.00 \$0.00 \$0.00 \$0.00 \$0.00 \$0.00 \$0.00 \$0.00 \$0.00 \$0.00 \$0.00 \$0.00 \$0.00 \$0.00 \$0.00 \$0.00 \$0.00 \$0.00 \$0.00 \$0.00 \$0.00 \$0.00 \$0.00 \$0.00 \$0.00 \$0.00 \$0.00 \$0.00 \$0.00 \$0.00 \$0.00 \$0.00 \$0.00 \$0.00 \$0.00 \$0.00 \$0.00 \$0.00 \$0.00 \$0.00 \$0.00 \$0.00 \$0.00 \$0.00 \$0.00 \$0.00 \$0.00 \$0.00 \$0.00 \$0.00 \$0.00 \$0.00 \$0.00 \$0.00 \$0.00 \$0.00 \$0.00 \$0.00 \$0.00 \$0.00 \$0.00 \$0.00 \$0.00 \$0.00 \$0.00 \$0.00 \$0.00 \$0.00 \$0.00 \$0.00 \$0.00 \$0.00 \$0.00 \$0.00 \$0.00 \$0.00 \$0.00 \$0.00 \$0.00 \$0.00 \$0.00 \$0.00 \$0.00 \$0.00 \$0.00 \$0.00 \$0.00 \$0.00 \$0.00 \$0.00 \$0.00 \$0.00 \$0.00 \$0.00 \$0.00 \$0.00 \$0.00 \$0.00 \$0.00 \$0.00 \$0.00 \$0.00 \$0.00 \$0.00 \$0.00 \$0.00 \$0.00 \$0.00 \$0.00 \$0.00 \$0.00 \$0.00 \$0.00 \$0.00 \$0.00 \$0.00 \$0.00 \$0.00 \$0.00 \$0.00 \$0.00 \$0.00 \$0.00 \$0.00 \$0.00 \$0.00 \$0.00 \$0.00 \$0.00 \$0.00 \$0.00 \$0.00 \$0.00 \$0.00 \$0.00 \$0.00 \$0.00 \$0.00 \$0.00 \$0.00 \$0.00 \$0.00 \$0.00 \$0.00 \$0.00 \$0.00 \$0.00 \$0.00 \$0.00 \$0.00 \$0.00 \$0.00 \$0.00 \$0.00 \$0.00 \$0.00 \$0.00 \$0.00 \$0.00 \$0.00 \$0.00 \$0	MISSISSIPPI	116	\$9,206	0	\$0	31	\$659	0	\$0	370	\$30,376
MONTGOMERY 44 \$2.220 0 \$0 \$0 56 \$2.134 0 \$0 \$0 77 \$5.55* MONTGOMERY 99 \$7.015 0 \$0 \$2 \$2.205 0 \$0 \$0 107 \$11.44 NEW MADRID 176 \$15.022 4 \$5.80 3.90 \$868 0 \$0 \$0 452 \$43.55* NEW TON 102 \$11.688 0 \$0 \$0 \$8 \$1.335 0 \$0 \$0 207 \$26.65* NEW TON 102 \$11.688 0 \$0 \$0 \$8 \$1.335 0 \$0 \$0 207 \$26.65* NEW TON 102 \$11.688 0 \$0 \$0 \$8 \$1.335 0 \$0 \$0 207 \$26.65* NEW TON 102 \$11.688 0 \$0 \$0 \$0 \$13 \$377 0 \$0 \$0 165 \$20.76* OREGON 42 \$9.939 0 \$0 \$0 \$13 \$377 0 \$0 \$0 165 \$20.76* OREGON 42 \$9.939 0 \$0 \$0 \$8 \$4405 0 \$0 \$0 \$240 \$25.55* OREGON 42 \$9.939 0 \$0 \$0 \$1 \$3 \$377 0 \$0 \$0 \$11 \$31.55* OZARK 35 \$9.2643 0 \$0 \$0 \$1 \$1 \$327 0 \$0 \$0 \$11 \$15.55* OZARK 35 \$9.2643 0 \$0 \$0 \$0 \$1 \$2.255* OZARK 35 \$9.2643 0 \$0 \$0 \$0 \$1 \$2.255* OZARK 35 \$9.2643 0 \$0 \$0 \$0 \$1 \$2.255* OZARK 35 \$9.2643 0 \$0 \$0 \$0 \$1 \$2.255* OZARK 36 \$9.2643 0 \$0 \$0 \$0 \$1 \$2.255* OZARK 36 \$9.2643 0 \$0 \$0 \$0 \$1 \$2.255* OZARK 36 \$9.2643 0 \$0 \$0 \$0 \$1 \$2.257* OZARK 36 \$9.2643 0 \$0 \$0 \$0 \$1 \$2.257* OZARK 36 \$9.2643 0 \$0 \$0 \$0 \$1 \$2.257* OZARK 36 \$9.2643 0 \$0 \$0 \$0 \$1 \$2.257* OZARK 36 \$0 \$0 \$0 \$0 \$0 \$0 \$0 \$0 \$0 \$0 \$0 \$0 \$0	MONITEAU	62	\$4,893	0	\$0	15	\$282	0	\$0	18	\$2,002
MORGAN 99 \$7.015 0 \$0 22 \$2,035 0 \$0 107 \$11,44 \$259 39 \$868 0 \$0 452 \$42,55 \$345,55 \$345,55 \$345,55 \$345,55 \$345,55 \$345,55 \$345,55 \$345,55 \$345,55 \$345,55 \$345,55 \$345,55 \$345,55 \$345,55 \$345,55 \$345,55 \$345,55 \$345,55 \$345,55 \$345,55 \$345,55 \$345,55 \$345,55 \$345,55 \$345,55 \$345,55 \$345,55 \$345,55 \$345,55 \$345,55 \$345,55 \$345,55 \$345,55 \$345,55 \$345,55 \$345,55 \$345,55 \$345,55 \$345,55 \$345,55 \$345,55 \$345,55 \$345,55 \$345,55 \$345,55 \$345,55 \$345,55 \$345,55 \$345,55 \$345,55 \$345,55 \$345,55 \$345,55 \$345,55 \$345,55 \$345,55 \$345,55 \$345,55 \$345,55 \$345,55 \$345,55 \$345,55 \$345,55 \$345,55 \$345,55 \$345,55 \$345,55 \$345,55 \$345,55 \$345,55 \$345,55 \$345,55 \$345,55 \$345,55 \$345,55 \$345,55 \$345,55 \$345,55 \$345,55 \$345,55 \$345,55 \$345,55 \$345,55 \$345,55 \$345,55 \$345,55 \$345,55 \$345,55 \$345,55 \$345,55 \$345,55 \$345,55 \$345,55 \$345,55 \$345,55 \$345,55 \$345,55 \$345,55 \$345,55 \$345,55 \$345,55 \$345,55 \$345,55 \$345,55 \$345,55 \$345,55 \$345,55 \$345,55 \$345,55 \$345,55 \$345,55 \$345,55 \$345,55 \$345,55 \$345,55 \$345,55 \$345,55 \$345,55 \$345,55 \$345,55 \$345,55 \$345,55 \$345,55 \$345,55 \$345,55 \$345,55 \$345,55 \$345,55 \$345,55 \$345,55 \$345,55 \$345,55 \$345,55 \$345,55 \$345,55 \$345,55 \$345,55 \$345,55 \$345,55 \$345,55 \$345,55 \$345,55 \$345,55 \$345,55 \$345,55 \$345,55 \$345,55 \$345,55 \$345,55 \$345,55 \$345,55 \$345,55 \$345,55 \$345,55 \$345,55 \$345,55 \$345,55 \$345,55 \$345,55 \$345,55 \$345,55 \$345,55 \$345,55 \$345,55 \$345,55 \$345,55 \$345,55 \$345,55 \$345,55 \$345,55 \$345,55 \$345,55 \$345,55 \$345,55 \$345,55 \$345,55 \$345,55 \$345,55 \$345,55 \$345,55 \$345,55 \$345,55 \$345,55 \$345,55 \$345,55 \$345,55 \$345,55 \$345,55 \$345,55 \$345,55 \$345,55 \$345,55 \$345,55 \$	MONROE	33	\$2,015	0	\$0	10	\$183	0	\$0	37	\$3,345
NEW MADRID 176 176 175 175 176 177 178 178 178 178 178 178 178 178 178	MONTGOMERY	44	\$2,220	0	\$0	56	\$2,134	0	\$0	77	\$5,917
NEWTON 102 \$11,698 0 \$0 \$0 89 \$1,933 0 \$0 207 \$26,67. NDAWAY 13 \$5691 0 \$0 13 \$373 0 \$0 50 297 \$26,67. OREGON 42 \$2,399 0 \$0 \$0 13 \$373 0 \$0 186 \$20,76. OREGON 42 \$2,399 0 \$0 \$0 17 \$2,97 0 \$0 11 \$15,57. OSAGE 39 \$2,228 0 \$0 \$0 17 \$2,97 0 \$0 11 \$15,57. OSAGE 39 \$2,228 0 \$0 \$0 17 \$2,97 0 \$0 11 \$15,57. OSAGE 39 \$2,228 0 \$0 \$0 17 \$2,97 0 \$0 11 \$15,57. OSAGE 39 \$2,228 0 \$0 \$0 17 \$2,97 0 \$0 11 \$15,57. OSAGE 39 \$2,243 0 \$0 \$0 \$11 \$2,87 0 \$0 706 \$86,77. PERRY 56 \$5,090 1 \$0 \$0 11 \$2,87 0 \$0 706 \$86,77. PERRY 66 \$5,096 1 \$2,228 1 \$1,838 0 \$0 \$0 \$0 706 \$86,77. PHELPS 89 \$5,078 0 \$0 \$0 109 \$2,977 0 \$0 \$5 4 \$5,48. PHELPS 89 \$5,078 0 \$0 \$0 91 \$2,861 0 \$0 \$0 234 \$23,38. PLATTE 118 \$9,848 0 \$0 \$0 42 \$5650 0 \$0 \$0 23 \$24,88. PLATTE 118 \$9,848 0 \$0 \$0 42 \$5650 0 \$0 \$0 2 \$18. POLK 166 \$15,700 0 \$0 \$0 38 \$914 0 \$0 \$0 \$2,97. PULASKI 56 \$5,097 0 \$0 \$0 49 \$1,772 0 \$0 \$0 \$286 \$285,59. PULASKI 56 \$5,097 0 \$0 \$0 49 \$1,772 0 \$0 \$0 \$286 \$285,59. PULASKI 56 \$5,097 0 \$0 \$0 49 \$1,772 0 \$0 \$0 \$286 \$285,59. RALLS 19 \$647 0 \$0 \$0 \$2 \$668 0 \$0 \$0 \$11 \$15,44. RAY 46 \$3,5,07 0 \$0 \$0 \$13 \$2,20 \$0 \$0 \$11 \$15,44. RAY 46 \$3,5,07 0 \$0 \$0 \$13 \$2,20 \$0 \$0 \$11 \$15,44. RAY 46 \$3,5,07 0 \$0 \$0 \$13 \$2,20 \$0 \$0 \$11 \$15,44. REYLEY 277 \$11,693 0 \$0 \$0 \$13 \$2,20 \$0 \$0 \$13 \$2,30 \$11 \$15,44. REYLEY 277 \$11,693 0 \$0 \$0 \$13 \$2,90 \$0 \$0 \$13 \$2,90 \$0 \$11 \$15,44. REYLEY 277 \$11,693 0 \$0 \$0 \$13 \$2,90 \$0 \$0 \$13 \$2,90 \$0 \$13 \$2,90 \$0 \$11 \$15,44. REYLEY 277 \$11,693 0 \$0 \$0 \$13 \$2,90 \$0 \$0 \$13 \$2,90 \$0 \$13 \$2,90 \$0 \$13 \$2,90 \$0 \$13 \$2,90 \$0 \$13 \$2,90 \$0 \$13 \$2,90 \$0 \$13 \$2,90 \$0 \$13 \$2,90 \$0 \$13 \$2,90 \$0 \$13 \$2,90 \$0 \$13 \$2,90 \$0 \$13 \$2,90 \$0 \$13 \$2,90 \$0 \$13 \$2,90 \$0 \$13 \$2,90 \$0 \$13 \$2,90 \$0 \$13 \$2,90 \$0 \$13 \$2,90 \$0 \$13 \$2,90 \$0 \$13 \$2,90 \$0 \$13 \$2,90 \$0 \$13 \$2,90 \$0 \$13 \$2,90 \$0 \$13 \$2,90 \$0 \$13 \$2,90 \$0 \$13 \$2,90 \$0 \$13 \$2,90 \$0 \$13 \$2,90 \$0 \$13 \$2,90 \$0 \$13 \$2,90 \$0 \$13 \$2,90 \$0 \$13 \$2,90 \$0 \$13 \$2,90 \$0 \$13 \$2,90 \$0 \$13 \$2,90 \$0 \$13 \$2,90 \$0 \$13 \$2,90 \$0 \$13 \$2,90 \$0 \$13 \$2,90 \$0 \$13 \$2,90 \$0 \$13 \$2,90 \$0 \$13 \$2,90 \$0 \$13 \$2,90 \$0 \$13 \$2,90	MORGAN	99	\$7,015	0	\$0	22	\$2,035	0	\$0	107	\$11,408
NODAWAY	NEW MADRID	176	\$15,022	4	\$59	39	\$668	0	\$0	452	\$43,565
OREGON 42 \$2,938 0 \$0 8 \$406 0 \$0 240 \$22.55.1 OSAGE 39 \$2,228 0 \$0 17 \$297 0 \$0 11 \$1.55.5 OSAGE 39 \$2,228 0 \$0 11 \$255 0 \$0 138 \$12.88 PEMISCOT 192 \$39,398 0 \$0 11 \$287 0 \$0 706 \$86.78 PERRY 66 \$5,066 1 \$22 18 \$380 0 \$0 246 \$26.78 PETTIS 156 \$9,344 0 \$0 109 \$2,277 0 \$0 54 \$6.44 PIKE 28 \$9,578 0 \$0 19 \$2,287 0 \$0 49 \$2,277 0 \$0 42 \$26.44 \$26.44 \$26.44 \$26.44 \$26.44 \$26.44 \$26.44 \$26.44 \$26.44 <td< td=""><td>NEWTON</td><td>102</td><td>\$11,698</td><td>0</td><td>\$0</td><td>89</td><td>\$1,933</td><td>0</td><td>\$0</td><td>207</td><td>\$26,622</td></td<>	NEWTON	102	\$11,698	0	\$0	89	\$1,933	0	\$0	207	\$26,622
OSAGE 39 \$2.22 0 \$0 \$0 17 \$297 0 \$0 \$1 11 \$1.55. OZARK 35 \$2.643 0 \$0 \$0 8 \$255 0 \$0 \$138 \$12.85 PERRY 66 \$5.066 1 \$22 18 \$330 0 \$0 \$0 706 \$86.75 PERRY 66 \$5.066 1 \$22 18 \$330 0 \$0 \$0 246 \$25.35 PERRY 66 \$5.066 1 \$22 18 \$330 0 \$0 \$0 246 \$25.35 PERRY 66 \$5.066 1 \$22 18 \$330 0 \$0 \$0 246 \$25.35 PERRY 66 \$5.066 1 \$22 18 \$330 0 \$0 \$0 246 \$25.35 PERRY 66 \$5.066 1 \$22 18 \$330 0 \$0 \$0 246 \$25.35 PERRY 66 \$5.066 1 \$22 18 \$330 0 \$0 \$0 246 \$25.35 PERRY 66 \$5.066 1 \$22 18 \$330 0 \$0 \$0 246 \$25.35 PILEPS 89 \$5.078 0 \$0 \$0 91 \$2.861 0 \$0 \$0 329 \$24.48 PHELPS 89 \$5.078 0 \$0 \$0 91 \$2.861 0 \$0 \$0 329 \$24.48 PHELPS 118 \$9.848 0 \$0 \$0 42 \$5650 0 \$0 \$0 22 \$312 PLATTE 1118 \$9.848 0 \$0 \$0 42 \$5650 0 \$0 \$0 22 \$312 POLK 166 \$15.720 0 \$0 38 \$914 0 \$0 \$0 62 \$80.75 PULASKI 56 \$5.097 0 \$0 \$0 49 \$1.772 0 \$0 \$266 \$256.75 PUTMAN 12 \$299 0 \$0 \$0 4 9 \$1.772 0 \$0 \$266 \$256.75 PUTMAN 12 \$299 0 \$0 \$0 2 \$523 0 \$0 \$0 45 \$2.565 RANDOLPH 281 \$15,111 1 \$577 51 \$5.046 0 \$0 \$0 \$111 \$15.44 RAY 46 \$3.507 0 \$0 \$0 13 \$229 0 \$0 \$0 \$0 \$1 \$35.700 REYNOLDS 60 \$3.391 0 \$0 \$0 13 \$229 0 \$0 \$0 \$0 \$2 \$3.55 REYNOLDS 60 \$3.391 0 \$0 \$0 13 \$229 0 \$0 \$0 \$0 \$40 \$3.48 ST. CHARLES 440 \$39.65 11 \$390 \$20 \$0 \$0 \$0 \$0 \$0 \$0 \$0 \$0 \$2 \$3.55 ST. CHARLES 440 \$39.65 11 \$390 \$20 \$0 \$0 \$0 \$0 \$0 \$0 \$0 \$0 \$0 \$20 ST. CHARLES 440 \$39.65 11 \$390 \$20 \$0 \$0 \$0 \$0 \$0 \$0 \$0 \$0 \$20 ST. CHARLES 440 \$39.65 11 \$390 \$20 \$0 \$0 \$0 \$0 \$0 \$0 \$0 \$0 \$0 \$0 \$0 \$0 \$0	NODAWAY	13	\$691	0	\$0	13	\$373	0	\$0	185	\$20,760
DZARK 35 \$2,643 0 \$0 8 \$225 0 \$0 138 \$12.85 PEMISCOT 192 \$30,398 0 \$50 11 \$227 0 \$50 706 \$86.75 PERRY 66 \$5,066 1 \$22 18 \$380 0 \$0 20 \$25.35 PETTIS 156 \$9,344 0 \$0 109 \$2,977 0 \$0 \$4 \$64.85 PETTIS 156 \$9,344 0 \$0 109 \$2,977 0 \$0 \$29 \$49.85 PIKE 28 \$2,743 0 \$0 25 \$503 0 \$0 224 \$23.35 PIKE 28 \$2,743 0 \$0 25 \$503 0 \$0 224 \$23.35 POLK 166 \$15,720 0 \$0 38 \$3914 0 \$0 652 \$80.75 PULASKI 66 \$55,097 0 \$0 38 \$3914 0 \$0 652 \$80.75 PULASKI 66 \$5,097 0 \$0 49 \$1,772 0 \$0 286 \$25.55 PULASKI 16 \$5,097 0 \$0 49 \$1,772 0 \$0 286 \$25.55 RALLS 19 \$647 0 \$0 29 \$666 0 \$0 50 \$35.85 RANDOLPH 281 \$151,111 1 \$57 51 \$5,045 0 \$0 111 \$15.44 RAY 46 \$3,507 0 \$0 30 33 \$229 0 \$0 \$0 \$1.75 REYNOLDS 60 \$3,931 0 \$0 60 \$1.35 \$3.73 0 \$0 40 \$3.43 ST. CHARLES 440 \$39,455 11 \$396 219 \$7.318 0 \$0 50 430 \$34.85 ST. CHARLES 426 \$2,2847 0 \$0 29 \$666 0 \$0 \$0 \$45 \$3.55 ST. GLAIR 28 \$2,247 0 \$0 \$0 \$1.35 \$3.799 0 \$0 \$0 \$45 \$3.55 ST. CHARLES 440 \$39,455 11 \$396 219 \$7.318 0 \$0 \$0 \$13 \$2.20 \$0 \$0 \$13 \$3.20 \$0 \$0 \$13 \$3.20 \$0 \$0 \$13 \$3.20 \$0 \$0 \$13 \$3.20 \$0 \$0 \$13 \$3.20 \$0 \$0 \$3.45 \$3.45 \$3.45 \$3.45 \$3.45 \$3.45 \$3.45 \$3.45 \$3.45 \$3.45 \$3.45 \$3.45 \$3.45 \$3.45 \$3.45 \$3.45 \$3.45 \$3.45 \$3.45 \$3.45 \$3.45 \$3.45 \$3.45 \$3.45 \$3.45 \$3.45 \$3.45 \$3.45 \$3.45 \$3.45 \$3.45 \$3.45 \$3.45 \$3.45 \$3.45 \$3.45 \$3.45 \$3.45 \$3.45 \$3.45 \$3.45 \$3.45 \$3.45 \$3.45 \$3.45 \$3.45 \$3.45 \$3.45 \$3.45 \$3.45 \$3.45 \$3.45 \$3.45 \$3.45 \$3.45 \$3.45 \$3.45 \$3.45 \$3.45 \$3.45 \$3.45 \$3.45	OREGON		\$2,939	0			\$405	0			\$25,516
PEMISCOT 192 \$30,388 0 \$0 11 \$227 0 \$0 706 \$86,75	OSAGE	39	\$2,228	0	\$0	17	\$297	0	\$0	11	\$1,531
PERRY 66 \$5,066 1 \$22 18 \$300 0 \$0 246 \$25,30 PETTIS 166 \$9,344 0 \$50 109 \$2,977 0 \$0 \$0 246 \$25,30 PETTIS 166 \$9,344 0 \$0 \$0 109 \$2,977 0 \$0 \$0 64 \$64,84 PETTIS 166 \$9,344 0 \$0 \$0 109 \$2,977 0 \$0 \$0 329 \$24,95 PIKE 228 \$2,743 0 \$0 \$0 25 \$503 0 \$0 224 \$23,30 PIKE 228 \$2,743 0 \$0 \$0 25 \$503 0 \$0 224 \$23,30 PIKE 118 \$9,848 0 \$0 \$0 25 \$503 0 \$0 \$0 224 \$23,30 PIKE 118 \$9,848 0 \$0 \$0 42 \$659 0 \$0 \$0 2 \$31 POLK 1166 \$15,720 0 \$0 30 38 \$914 0 \$0 \$0 652 \$80,75 PULASKI 56 \$5,097 0 \$0 49 \$1,772 0 \$0 \$0 286 \$25,55 PULASKI 56 \$5,097 0 \$0 49 \$1,772 0 \$0 \$0 286 \$25,55 PULASKI 56 \$5,097 0 \$0 49 \$1,772 0 \$0 \$0 286 \$25,55 PULASKI 56 \$5,097 0 \$0 \$0 49 \$1,772 0 \$0 \$0 286 \$25,55 PULASKI 51 POLY 50 \$0 \$0 \$0 \$0 \$0 \$0 \$0 \$0 \$0 \$0 \$0 \$0 \$0	OZARK	35	\$2,643	0	\$0	8	\$255	0	\$0	138	\$12,836
PETTIS 156 \$9.344 0 \$0 \$0 109 \$2.977 0 \$0 \$0 54 \$6.45 \$6.45 \$6.45 \$6.45 \$6.45 \$6.45 \$6.45 \$6.45 \$6.45 \$6.45 \$6.45 \$6.45 \$6.45 \$6.45 \$6.45 \$6.45 \$6.45 \$6.45 \$6.45 \$6.45 \$6.45 \$6.45 \$6.45 \$6.45 \$6.45 \$6.45 \$6.45 \$6.45 \$6.45 \$6.45 \$6.45 \$6.45 \$6.45 \$6.45 \$6.45 \$6.45 \$6.45 \$6.45 \$6.45 \$6.45 \$6.45 \$6.45 \$6.45 \$6.45 \$6.45 \$6.45 \$6.45 \$6.45 \$6.45 \$6.45 \$6.45 \$6.45 \$6.45 \$6.45 \$6.45 \$6.45 \$6.45 \$6.45 \$6.45 \$6.45 \$6.45 \$6.45 \$6.45 \$6.45 \$6.45 \$6.45 \$6.45 \$6.45 \$6.45 \$6.45 \$6.45 \$6.45 \$6.45 \$6.45 \$6.45 \$6.45 \$6.45 \$6.45 \$6.45 \$6.45 \$6.45 \$6.45 \$6.45 \$6.45 \$6.45 \$6.45 \$6.45 \$6.45 \$6.45 \$6.45 \$6.45 \$6.45 \$6.45 \$6.45 \$6.45 \$6.45 \$6.45 \$6.45 \$6.45 \$6.45 \$6.45 \$6.45 \$6.45 \$6.45 \$6.45 \$6.45 \$6.45 \$6.45 \$6.45 \$6.45 \$6.45 \$6.45 \$6.45 \$6.45 \$6.45 \$6.45 \$6.45 \$6.45 \$6.45 \$6.45 \$6.45 \$6.45 \$6.45 \$6.45 \$6.45 \$6.45 \$6.45 \$6.45 \$6.45 \$6.45 \$6.45 \$6.45 \$6.45 \$6.45 \$6.45 \$6.45 \$6.45 \$6.45 \$6.45 \$6.45 \$6.45 \$6.45 \$6.45 \$6.45 \$6.45 \$6.45 \$6.45 \$6.45 \$6.45 \$6.45 \$6.45 \$6.45 \$6.45 \$6.45 \$6.45 \$6.45 \$6.45 \$6.45 \$6.45 \$6.45 \$6.45 \$6.45 \$6.45 \$6.45 \$6.45 \$6.45 \$6.45 \$6.45 \$6.45 \$6.45 \$6.45 \$6.45 \$6.45 \$6.45 \$6.45 \$6.45 \$6.45 \$6.45 \$6.45 \$6.45 \$6.45 \$6.45 \$6.45 \$6.45 \$6.45 \$6.45 \$6.45 \$6.45 \$6.45 \$6.45 \$6.45 \$6.45 \$6.45 \$6.45 \$6.45 \$6.45 \$6.45 \$6.45 \$6.45 \$6.45 \$6.45 \$6.45 \$6.45 \$6.45 \$6.45 \$6.45 \$6.45 \$6.45 \$6.45 \$6.45 \$6.45 \$6.45 \$6.45 \$6.45 \$6.45 \$6.45 \$6.45 \$6.45 \$6.45 \$6.45 \$6.45 \$6.45 \$6.45 \$6.45 \$6.45 \$6.45 \$6.45 \$6.45 \$6.45 \$6.45 \$6.45 \$6.45 \$6.45 \$6.45 \$6.45 \$6.45 \$6.45 \$6.45 \$6.45 \$6.45 \$6.45 \$6.45 \$6.45 \$6.45 \$6.45 \$6.45 \$6.45 \$6.45 \$6.45 \$6.45 \$6.45 \$6.45 \$6.45 \$6.45 \$6.45 \$6.45 \$6.45 \$6.45 \$6.45 \$6.45 \$6.45 \$6.45 \$6.45 \$6.45 \$6.45 \$6.45 \$6.45 \$6.45 \$6.45 \$6.45 \$6.45 \$6.45 \$6.45 \$6.45 \$6.45 \$6.45 \$6.45 \$6.45 \$6.45 \$6.45 \$6.45 \$6.45 \$6.45 \$6.45 \$6.45 \$6.45 \$6.45 \$6.45 \$6.45 \$6.45 \$6.45 \$6.45 \$6.45 \$6.45 \$6.45 \$6.45 \$6.45 \$6.45 \$6.45 \$6.45 \$6.45 \$6.45 \$6.45 \$6.45 \$6.45 \$6.45 \$6.45 \$6.45 \$6.45 \$6.45 \$6.45 \$6.45 \$6.45 \$6.45 \$6.45 \$6.45 \$6.45 \$6.45 \$6.45 \$6.45 \$6.45 \$6.45 \$6.45 \$6.45 \$6.45 \$6.45 \$6.45 \$6.45 \$6.45 \$6.45 \$6.45 \$6.45 \$6.45	PEMISCOT	192	\$30,398	0	\$0	11	\$287	0	\$0	706	\$86,791
PHELPS 89 \$5,078 0 \$0 91 \$2,861 0 \$0 329 \$24,98 PIKE 28 \$2,743 0 \$0 \$0 25 \$5030 0 \$0 329 \$24,98 PIKE 28 \$2,743 0 \$0 \$0 25 \$5030 0 \$0 30 234 \$23,34 POLATTE 1118 \$9,948 0 \$0 \$0 42 \$6569 0 \$0 \$0 2 \$11 POLK 118 \$9,948 0 \$0 \$0 42 \$6569 0 \$0 \$0 2 \$11 POLK 118 \$15,720 0 \$0 38 \$914 0 \$0 \$0 652 \$80.75 POLLASKI 56 \$15,720 0 \$0 38 \$914 0 \$0 \$0 652 \$80.75 POLLASKI 56 \$5,097 0 \$0 49 \$1,777 0 \$0 286 \$25,565 POLTMAN 12 \$2,998 0 \$0 \$0 2 \$233 0 \$0 \$0 45 \$25,565 POLTMAN 12 \$2,998 0 \$0 \$0 2 \$233 0 \$0 \$0 45 \$25,565 POLTMAN 12 \$2,998 0 \$0 \$0 2 \$2,000 \$0 \$0 \$0 \$0 \$0 \$0 \$0 \$0 \$0 \$0 \$0 \$0	PERRY	66	\$5,066	1	\$22	18	\$380	0	\$0	246	\$25,308
PIKE 28 \$2,743 0 \$0 \$0 25 \$503 0 \$0 234 \$23,34 \$23,34 \$171	PETTIS	156	\$9,344	0			\$2,977	0	\$0	54	\$6,457
PLATTE 118 \$9.848 0 \$0 \$0 42 \$659 0 \$0 \$0 2 \$15. POLK 166 \$15,720 0 \$0 \$0 38 \$914 0 \$0 \$0 652 \$80,75 PULASKI 56 \$5,097 0 \$0 \$0 49 \$1,777 0 \$0 \$0 286 \$255. PUTMAN 12 \$298 0 \$0 \$0 2 \$23 0 \$0 \$0 45 \$2.55 PUTMAN 12 \$298 0 \$0 \$0 2 \$23 0 \$0 \$0 45 \$2.55 PUTMAN 12 \$298 0 \$0 \$0 2 \$23 0 \$0 \$0 45 \$2.55 PUTMAN 112 \$298 0 \$0 \$0 2 \$23 0 \$0 \$0 45 \$2.55 PUTMAN 12 \$298 0 \$0 \$0 2 \$23 0 \$0 \$0 45 \$2.55 PUTMAN 12 \$298 0 \$0 \$0 2 \$23 0 \$0 \$0 45 \$2.55 PUTMAN 12 \$298 0 \$0 \$0 2 \$23 0 \$0 \$0 45 \$2.55 PUTMAN 12 \$298 0 \$0 \$0 2 \$23 0 \$0 \$0 45 \$2.55 PUTMAN 12 \$298 0 \$0 \$0 \$0 2 \$23 0 \$0 \$0 45 \$2.55 PUTMAN 14 \$10 \$30 \$29 \$668 0 \$0 \$0 60 \$5.08 PUTMAN 14 \$10 \$3.507 0 \$0 \$0 29 \$668 0 \$0 \$0 60 \$5.08 PUTMAN 14 \$10 \$3.507 0 \$0 \$0 13 \$229 0 \$0 \$0 92 \$9.55 PUTMAN 14 \$1,693 0 \$0 \$0 60 \$2.066 0 \$0 \$0 40 \$3.48 PUTMAN 14 \$1,693 0 \$0 \$0 60 \$2.066 0 \$0 \$0 40 \$3.48 PUTMAN 15 \$1,444 PUTMAN 15 \$1,444 PUTMAN 16 \$1,444 \$1,444 \$1,444 \$1,444 \$1,444 \$1,444 \$1,444 \$1,444 \$1,444 \$1,444 \$1,444 \$1,444 \$1,444 \$1,444 \$1,444 \$1,444 \$1,444 \$1,444 \$1,444 \$1,444 \$1,444 \$1,444 \$1,444 \$1,444 \$1,444 \$1,444 \$1,444 \$1,444 \$1,444 \$1,444 \$1,444 \$1,444 \$1,444 \$1,444 \$1,444 \$1,444 \$1,444 \$1,444 \$1,444 \$1,444 \$1,444 \$1,444 \$1,444 \$1,444 \$1,444 \$1,444 \$1,444 \$1,444 \$1,444 \$1,444 \$1,444 \$1,444 \$1,444 \$1,444 \$1,444 \$1,444 \$1,444 \$1,444 \$1,444 \$1,444 \$1,444 \$1,444 \$1,444 \$1,444 \$1,444 \$1,444 \$1,444 \$1,444 \$1,444 \$1,444 \$1,444 \$1,444 \$1,444 \$1,444 \$1,444 \$1,444 \$1,444 \$1,444 \$1,444 \$1,444 \$1,444 \$1,444 \$1,444 \$1,444 \$1,444 \$1,444 \$1,444 \$1,444 \$1,444 \$1,444 \$1,444 \$1,444 \$1,444 \$1,444 \$1,444 \$1,444 \$1,444 \$1,444 \$1,444 \$1,444 \$1,444 \$1,444 \$1,444 \$1,444 \$1,444 \$1,444 \$1,444 \$1,444 \$1,444 \$1,444 \$1,444 \$1,444 \$1,444 \$1,444 \$1,444 \$1,444 \$1,444 \$1,444 \$1,444 \$1,444 \$1,444 \$1,444 \$1,444 \$1,444 \$1,444 \$1,444 \$1,444 \$1,444 \$1,444 \$1,444 \$1,444 \$1,444 \$1,444 \$1,444 \$1,444 \$1,444 \$1,444 \$1,444 \$1,444 \$1,444 \$1,444 \$1,444 \$1,444 \$1,444 \$1,444 \$1,444 \$1,444 \$1,444 \$1,444 \$1,444 \$1,444 \$1,444 \$1,444 \$1,444 \$1,444 \$1,444 \$1,444 \$1,444 \$1,444 \$1,444 \$1,444 \$1,444 \$1,444 \$1,444 \$1,444 \$1,444 \$1,444 \$1,4	PHELPS	89	\$5,078	0			\$2,861	0	\$0	329	\$24,985
POLK 166 \$15,720 0 \$0 38 \$914 0 \$0 652 \$80,75 PULASKI 56 \$5,097 0 \$0 49 \$1,772 0 \$0 286 \$25,55 PUTMAN 12 \$298 0 \$0 2 \$23 0 \$0 45 \$25,55 RALLS 19 \$647 0 \$0 29 \$668 0 \$0 60 \$5,86 RANDOLPH 281 \$15,111 1 \$57 51 \$5,046 0 \$0 111 \$15,44 RAY 46 \$3,507 0 \$0 13 \$229 0 \$0 92 \$9,5 REVNOLDS 60 \$3,3931 0 \$0 13 \$759 0 \$0 87 \$8,7 ST. CHARLES 440 \$39,455 11 \$399 21 \$7,318 0 \$0 17 \$2,55 ST.	PIKE	28	\$2,743	0		25	\$503	0	\$0	234	\$23,342
PULASKI 56 \$5,097 0 \$0 \$0 49 \$1,772 0 \$0 286 \$25.55 PUTMAN 12 \$298 0 \$0 \$0 2 \$523 0 \$0 \$0 45 \$2.55 PUTMAN 12 \$298 0 \$0 \$0 2 \$523 0 \$0 \$0 45 \$2.55 RAILS 19 \$647 0 \$0 \$0 29 \$668 0 \$0 \$0 60 \$5.88 RAILS 19 \$5647 0 \$0 \$0 29 \$668 0 \$0 \$0 60 \$5.88 RANDOLPH 281 \$15,111 1 \$57 51 \$5,045 0 \$0 \$111 \$15,44 RAY 46 \$3,507 0 \$0 \$13 \$229 0 \$0 \$0 92 \$9.56 REYNOLDS 60 \$3,391 0 \$0 \$0 13 \$799 0 \$0 \$0 87 \$8.77 REYNOLDS 60 \$3,391 0 \$0 \$0 60 \$2,068 0 \$0 \$0 87 \$8.77 RIPLEY 277 \$11,693 0 \$0 \$0 60 \$2,068 0 \$0 \$0 17 \$2.55 ST. CHARLES 440 \$39,455 11 \$398 219 \$7,318 0 \$0 \$17 \$2.55 ST. CHARLES 440 \$39,455 11 \$398 219 \$7,318 0 \$0 \$17 \$2.55 ST. CHARLES 440 \$39,455 11 \$399 219 \$7,318 0 \$0 \$17 \$2.55 ST. CHARLES 52,47 0 \$0 \$0 18 \$320 0 \$0 \$138 \$21,83 ST. FRANCOIS 527 \$72,862 2 \$75 140 \$4,177 0 \$0 654 \$53,15 STE. GENEVIEVE 86 \$4,998 13 \$5.99 26 \$1,455 0 \$0 166 \$14,27 SALINE 135 \$52,275 0 \$0 \$0 24 \$1,279 0 \$0 165 \$14,27 SALINE 135 \$52,275 0 \$0 \$0 24 \$1,279 0 \$0 155 \$14,46 SCHUYLER 17 \$524 0 \$0 \$0 1 \$800 0 \$0 \$0 64 \$3,77 SCOTLAND 6 \$6 \$399 0 \$0 \$2 \$544 0 \$0 \$0 145 \$600 0 \$0 \$0 64 \$3,77 SCOTLAND 6 \$6 \$399 0 \$0 \$0 2 \$544 0 \$0 \$0 145 \$600 0 \$0 \$0 64 \$3,77 SHEIRLY 17 \$819 1 \$57 17 \$192 0 \$0 \$0 40 \$41,15 STODDARD 388 \$29,256 0 \$0 \$0 93 \$3,121 0 \$0 \$0 146 \$16,86 SHAINON 47 \$7,389 0 \$0 \$0 12 \$571 \$192 0 \$0 \$0 40 \$41,15 STODDARD 388 \$29,256 0 \$0 \$0 93 \$3,121 0 \$0 \$0 770 \$64,00 STONE 109 \$7,981 0 \$0 \$0 12 \$52,07 WASHINGTON 166 \$2,20 0 \$0 \$0 17 \$64,00 WASHEN 110 \$8,340 0 \$0 \$0 14 \$30 0 \$0 \$0 12	PLATTE	118	\$9,848	0	\$0	42	\$659	0	\$0	2	\$159
PUTMAN 12 \$298 0 \$0 \$0 2 \$23 0 \$0 \$0 45 \$2.55 RALLS 19 \$647 0 \$0 29 \$668 0 \$0 \$0 60 \$5.68 RALLS 19 \$647 0 \$0 29 \$668 0 \$0 \$0 60 \$5.68 RANDOLPH 281 \$15.111 1 \$57 51 \$5.045 0 \$0 111 \$15.44 RAY 46 \$3.507 0 \$0 13 \$229 0 \$0 90 92 \$39.54 REYNOLDS 60 \$3.931 0 \$0 13 \$759 0 \$0 67 \$8.71 RIPLEY 277 \$11.693 0 \$0 \$0 60 \$2.068 0 \$0 480 \$34.53 ST. CHARLES 440 \$39.455 11 \$396 219 \$7.318 0 \$0 17 \$2.56 ST. CLAIR 28 \$2.847 0 \$0 18 \$390 18 \$320 0 \$0 13 \$3229 ST. CHARLES 440 \$39.455 11 \$396 219 \$7.318 0 \$0 17 \$2.56 ST. CLAIR 28 \$2.847 0 \$0 18 \$320 0 \$0 \$0 138 \$21.67 ST. FRANCOIS 527 \$72.862 2 \$75 140 \$4.177 0 \$0 654 \$53.15 ST. GENEVIEVE 86 \$4.988 13 \$5599 26 \$1.485 0 \$0 \$0 166 \$14.25 ST. LOUIS COUNTY 2.946 \$262.793 86 \$2.968 1,198 \$44.258 0 \$0 \$0 165 \$14.25 ST. CHAIRE 135 \$5.275 0 \$0 24 \$1.279 0 \$0 165 \$14.45 SCHUYLER 17 \$524 0 \$0 \$0 1 \$8.500 0 \$0 64 \$3.77 SCOTLAND 6 \$339.323 0 \$0 123 \$2.407 0 \$0 80 165 \$14.45 SCHUYLER 17 \$524 0 \$0 \$0 1 \$8.500 0 \$0 64 \$3.77 SCOTLAND 6 \$35.99 0 \$0 2 \$54 0 \$0 \$0 165 \$14.45 SCOTLAND 6 \$35.99 0 \$0 \$0 12 \$54 0 \$0 \$0 165 \$14.45 SCOTLAND 6 \$35.99 0 \$0 \$0 2 \$54 0 \$0 \$0 146 \$16.88 SHELBY 17 \$619 1 \$57 17 \$192 0 \$0 40 \$4.35 STODDARD 388 \$29.256 0 \$0 93 \$3.121 0 \$0 \$0 146 \$16.88 SHELBY 17 \$619 1 \$57 17 \$192 0 \$0 40 \$4.35 STONE 109 \$7.981 0 \$0 \$0 17 \$500 \$0 146 \$16.88 SHELBY 132 \$14.652 0 \$0 \$0 93 \$3.121 0 \$0 \$0 770 \$64.05 STONE 109 \$7.981 0 \$0 \$0 17 \$5318 0 \$0 115 \$10.81 TANEY 132 \$14.652 0 \$0 \$0 93 \$3.121 0 \$0 \$0 770 \$64.05 STONE 109 \$7.981 0 \$0 \$0 17 \$64.05 STONE 109 \$7.981 0 \$0 \$0 17 \$64.00 STONE 100 \$8.340 0 \$0 17 \$64.00 STONE 100 \$150 \$150 \$150 \$150 \$150 \$150 \$150	POLK	166	\$15,720	0	\$0	38	\$914	0	\$0	652	\$80,795
RAILS 19 \$647 0 \$0 29 \$668 0 \$0 \$0 60 \$5.86 RANDOLPH 281 \$15,111 1 \$57 51 \$5,045 0 \$0 111 \$15,44 \$15,44 \$15,44 \$15,44 \$15,44 \$15,44 \$15,44 \$15,44 \$15,44 \$15,44 \$15,44 \$15,44 \$15,44 \$15,44 \$15,44 \$15,44 \$15,44 \$15,44 \$15,44 \$15,44 \$15,44 \$15,44 \$15,44 \$15,44 \$15,44 \$15,44 \$15,44 \$15,44 \$15,44 \$15,44 \$15,44 \$15,44 \$15,44 \$15,44 \$15,44 \$15,44 \$15,44 \$15,44 \$15,44 \$15,44 \$15,44 \$15,44 \$15,44 \$15,44 \$15,44 \$15,44 \$15,44 \$15,44 \$15,44 \$15,44 \$15,44 \$15,44 \$15,44 \$15,44 \$15,44 \$15,44 \$15,44 \$15,44 \$15,44 \$15,44 \$15,44 \$15,44 \$15,44 \$15,44 \$15,44 \$15,44 \$15,44 \$15,44 \$15,44 \$15,44 \$15,44 \$15,44 \$15,44 \$15,44 \$15,44 \$15,44 \$15,44 \$15,44 \$15,44 \$15,44 \$15,44 \$15,44 \$15,44 \$15,44 \$15,44 \$15,44 \$15,44 \$15,44 \$15,44 \$15,44 \$15,44 \$15,44 \$15,44 \$15,44 \$15,44 \$15,44 \$15,44 \$15,44 \$15,44 \$15,44 \$15,44 \$15,44 \$15,44 \$15,44 \$15,44 \$15,44 \$15,44 \$15,44 \$15,44 \$15,44 \$15,44 \$15,44 \$15,44 \$15,44 \$15,44 \$15,44 \$15,44 \$15,44 \$15,44 \$15,44 \$15,44 \$15,44 \$15,44 \$15,44 \$15,44 \$15,44 \$15,44 \$15,44 \$15,44 \$15,44 \$15,44 \$15,44 \$15,44 \$15,44 \$15,44 \$15,44 \$15,44 \$15,44 \$15,44 \$15,44 \$15,44 \$15,44 \$15,44 \$15,44 \$15,44 \$15,44 \$15,44 \$15,44 \$15,44 \$15,44 \$15,44 \$15,44 \$15,44 \$15,44 \$15,44 \$15,44 \$15,44 \$15,44 \$15,44 \$15,44 \$15,44 \$15,44 \$15,44 \$15,44 \$15,44 \$15,44 \$15,44 \$15,44 \$15,44 \$15,44 \$15,44 \$15,44 \$15,44 \$15,44 \$15,44 \$15,44 \$15,44 \$15,44 \$15,44 \$15,44 \$15,44 \$15,44 \$15,44 \$15,44 \$15,44 \$15,44 \$15,44 \$15,44 \$15,44 \$15,44 \$15,44 \$15,44 \$15,44 \$15,44 \$15,44 \$15,44 \$15,44 \$15,44 \$15,44 \$15,44 \$15,44 \$15,44 \$15,44 \$15,44 \$15,44 \$15,44 \$15,44 \$15,44 \$15,44 \$15,44 \$15,44 \$15,44 \$15,44 \$15,44 \$15,44 \$15,44 \$15,44 \$15,44 \$15,44 \$15,44 \$15,44 \$15,44 \$15,44 \$15,44 \$15,44 \$15,44 \$15,44 \$15,44 \$15,44 \$15,44 \$15,44 \$15,44 \$15,44 \$15,44 \$15,44 \$15,44 \$15,44 \$15,44 \$15,44 \$15,44 \$15,44 \$15,44 \$15,44 \$15,44 \$15,44 \$15,44 \$15,44 \$15,44 \$15,44 \$15,44 \$15,44 \$15,44 \$15,44 \$15,44 \$15,44 \$15,44 \$15,44 \$15,44 \$15,44 \$15,44 \$15,44 \$15,44 \$15,44 \$15,44 \$15,44 \$15,44 \$15,44 \$15,44 \$15,44 \$15,44 \$15,44 \$15,44 \$15,44 \$15,44 \$15,44 \$15,44 \$15,44 \$15,44 \$15,44 \$15	PULASKI	56	\$5,097	0	\$0	49	\$1,772	0	\$0	286	\$25,554
RANDOLPH 281 \$15,111 1 \$57 51 \$5,045 0 \$0 111 \$15,44 RAY 46 \$3,507 0 \$0 \$0 13 \$229 0 \$0 \$0 92 \$9,54 REYNOLDS 60 \$3,931 0 \$0 \$0 13 \$759 0 \$0 \$0 87 \$8.77 RIPLEY 277 \$11,693 0 \$0 60 \$2,068 0 \$0 \$0 480 \$34,85 ST. CHARLES 440 \$39,455 11 \$396 219 \$7,318 0 \$0 \$0 17 \$2,56 ST. CLAIR 28 \$2,847 0 \$0 18 \$3320 0 \$0 138 \$21,85 ST. FRANCOIS 527 \$72,862 2 \$75 140 \$4,177 0 \$0 664 \$33,455 ST. FRANCOIS 527 \$72,862 2 \$75 140 \$4,177 0 \$0 664 \$33,455 ST. FRANCOIS 527 \$72,862 2 \$75 140 \$4,177 0 \$0 664 \$33,455 ST. CLAIR 28 \$2,847 0 \$0 18 \$3320 0 \$0 138 \$21,85 ST. FRANCOIS 527 \$72,862 2 \$75 140 \$4,177 0 \$0 664 \$33,15 ST. GRANCOIS 527 \$72,862 2 \$75 140 \$4,177 0 \$0 664 \$33,15 ST. GRANCOIS 527 \$72,862 2 \$75 140 \$4,177 0 \$0 664 \$33,15 ST. GRANCOIS 527 \$72,862 2 \$75 140 \$4,177 0 \$0 \$0 665 \$14,27 ST. LOUIS COUNTY 2,946 \$262,793 86 \$2,968 1,198 \$44,258 0 \$0 \$0 27 \$4,76 SALINE 135 \$5,275 0 \$0 \$0 24 \$1,279 0 \$0 \$0 155 \$14,47 SCILLING COUNTY 2,946 \$262,793 86 \$2,968 1,198 \$44,258 0 \$0 \$0 27 \$4,76 SCILLING COUNTY 3,946 \$32,230 0 \$0 1 \$60 0 \$0 64 \$3,37 SCOTLAND 6 \$339 0 \$0 2 2 \$54 0 \$0 \$0 155 \$14,47 SCILLING COUNTY 3,940 \$37,323 0 \$0 1 \$60 0 \$0 \$0 64 \$3,77 SCOTLAND 6 \$339 0 \$0 \$0 2 \$54 0 \$0 \$0 65 \$3,88 SCOTT 390 \$37,323 0 \$0 \$0 123 \$2,407 0 \$0 \$0 165 \$14,68 SHANNON 47 \$7,339 0 \$0 \$0 2 \$54 0 \$0 \$0 40 \$4,15 STODDARD 388 \$2,966 0 \$0 \$0 33 \$3,121 0 \$0 \$0 770 \$64,06 STONE 109 \$7,981 0 \$0 \$0 146 \$16,36 STONE 109 \$7,981 0 \$0 \$0 29 \$2,957 0 \$0 \$0 347 \$33,57 STONE 109 \$7,981 0 \$0 \$0 29 \$2,957 0 \$0 \$0 347 \$33,57 STONE 110 \$8,300 0 \$0 29 \$2,957 0 \$0 \$0 347 \$33,57 STONE 110 \$8,340 0 \$0 \$0 29 \$2,957 0 \$0 \$0 347 \$33,57 STONE 110 \$8,340 0 \$0 \$0 29 \$2,957 0 \$0 \$0 347 \$33,57 STONE 110 \$8,340 0 \$0 \$0 32 \$524 0 \$0 \$0 37 \$5,78 STONE 110 \$8,340 0 \$0 \$0 32 \$524 0 \$0 \$0 37 \$5,78 STONE 110 \$8,340 0 \$0 \$0 32 \$524 0 \$0 \$0 37 \$5,78 STONE 110 \$8,340 0 \$0 \$0 32 \$524 0 \$0 \$0 37 \$5,78 STONE 110 \$8,340 0 \$0 \$0 32 \$524 0 \$0 \$0 37 \$5,78 STONE 110 \$8,340 0 \$0 \$0 32 \$542,67 \$0		12	\$298	0	·		\$23	0	\$0	45	\$2,557
RAY			, .					~			\$5,869
REYNOLDS 60 \$3,931 0 \$0 \$0 13 \$759 0 \$0 87 \$8,71 RIPLEY 277 \$11,693 0 \$0 \$0 60 \$2,068 0 \$0 \$0 480 \$34,85 ST. CHARLES 440 \$39,455 111 \$396 219 \$7,318 0 \$0 \$0 17 \$2,56 ST. CHARLES 440 \$39,455 111 \$396 219 \$7,318 0 \$0 \$0 17 \$2,56 ST. CLAIR 28 \$2,647 0 \$0 18 \$320 0 \$0 138 \$2,687 ST. CLAIR 28 \$2,647 0 \$0 18 \$320 0 \$0 138 \$2,167 ST. FRANCOIS 527 \$72,862 2 \$75 140 \$4,177 0 \$0 \$0 654 \$53,15 STE.GENEVIEVE 86 \$4,988 13 \$5599 26 \$1,485 0 \$0 165 \$14,27 ST. LOUIS COUNTY 2,946 \$262,793 86 \$2,968 1,198 \$44,258 0 \$0 \$0 155 \$14,27 ST. LOUIS COUNTY 1 \$524 0 \$0 \$0 1 \$600 0 \$0 64 \$3,77 SCOTLAND 6 \$359 0 \$0 \$0 2 \$54 \$0 \$0 \$0 \$0 \$64 \$3,77 SCOTLAND 6 \$359 0 \$0 \$0 2 \$54 \$0 \$0 \$0 \$0 \$64 \$3,78 SCOTT 390 \$37,323 0 \$0 \$0 123 \$2,407 0 \$0 \$0 80 \$165 \$34,85 SHANNON 47 \$7,389 0 \$0 \$0 \$123 \$2,407 0 \$0 \$0 \$0 \$16 \$16,86 \$16,86 \$16,86 \$16,86 \$16,86 \$16,86 \$16,86 \$16,86 \$16,86 \$16,86 \$16,86 \$16,86 \$16,86 \$16,86 \$16,86 \$16,86 \$16,86 \$16,86 \$16,86 \$16,86 \$16,86 \$16,86 \$16,86 \$16,86 \$16,86 \$16,86 \$16,86 \$16,86 \$16,86 \$16,86 \$16,86 \$16,86 \$16,86 \$16,86 \$16,86 \$16,86 \$16,86 \$16,86 \$16,86 \$16,86 \$16,86 \$16,86 \$16,86 \$16,86 \$16,86 \$16,86 \$16,86 \$16,86 \$16,86 \$16,86 \$16,86 \$16,86 \$16,86 \$16,86 \$16,86 \$16,86 \$16,86 \$16,86 \$16,86 \$16,86 \$16,86 \$16,86 \$16,86 \$16,86 \$16,86 \$16,86 \$16,86 \$16,86 \$16,86 \$16,86 \$16,86 \$16,86 \$16,86 \$16,86 \$16,86 \$16,86 \$16,86 \$16,86 \$16,86 \$16,86 \$16,86 \$16,86 \$16,86 \$16,86 \$16,86 \$16,86 \$16,86 \$16,86 \$16,86 \$16,86 \$16,86 \$16,86 \$16,86 \$16,86 \$16,86 \$16,86 \$16,86 \$16,86 \$16,86 \$16,86 \$16,86 \$16,86 \$16,86 \$16,86 \$16,86 \$16,86 \$16,86 \$16,86 \$16,86 \$16,86 \$16,86 \$16,86 \$16,86 \$16,86 \$16,86 \$16,86 \$16,86 \$16,86 \$16,86 \$16,86 \$16,86 \$16,86 \$16,86 \$16,86 \$16,86 \$16,86 \$16,86 \$16,86 \$16,86 \$16,86 \$16,86 \$16,86 \$16,86 \$16,86 \$16,86 \$16,86 \$16,86 \$16,86 \$16,86 \$16,86 \$16,86 \$16,86 \$16,86 \$16,86 \$16,86 \$16,86 \$16,86 \$16,86 \$16,86 \$16,86 \$16,86 \$16,86 \$16,86 \$16,86 \$16,86 \$16,86 \$16,86 \$16,86 \$16,86 \$16,86 \$16,86 \$16,86 \$16,86 \$16,86 \$16,86 \$16,86 \$16,86 \$16,86 \$16,86 \$16,86 \$16,86 \$16,86 \$16,86 \$16,86 \$16,86 \$16,86 \$16,86 \$16,86 \$16,86 \$16			. ,	1			. ,				\$15,447
RIPLEY 277 \$11,693 0 \$0 60 \$2,068 0 \$0 480 \$34,85 ST. CHARLES 440 \$39,455 11 \$396 219 \$7,318 0 \$0 17 \$2,56 ST. CLAIR 28 \$2,847 0 \$0 \$0 18 \$320 0 \$0 \$0 138 \$21,87 ST. FRANCOIS 527 \$72,862 2 \$75 140 \$4,177 0 \$0 664 \$53,18 ST. FRANCOIS 527 \$72,862 2 \$75 140 \$4,177 0 \$0 664 \$53,18 ST. FRANCOIS 527 \$72,862 2 \$75 140 \$4,177 0 \$0 664 \$53,18 ST. GENEVIEVE 86 \$4,988 13 \$599 26 \$1,485 0 \$0 165 \$14,27 ST. LOUIS COUNTY 2,946 \$262,793 86 \$2,968 1,188 \$44,258 0 \$0 27 \$4,76 SALINE 135 \$5,275 0 \$0 24 \$1,279 0 \$0 155 154,48 SCHUYLER 175 \$524 0 \$0 1 1 8600 0 \$0 64 \$3,77 SCOTLAND 66 \$359 0 \$0 2 \$554 0 \$0 65 65 \$3,86 SCOTT 390 \$37,323 0 \$0 123 \$2,407 0 \$0 80 1 \$65 SHANNON 47 \$7,389 0 \$0 \$0 123 \$2,407 0 \$0 80 1 \$64,33 SHANNON 47 \$7,389 1 \$57 17 \$192 0 \$0 40 \$41,18 STODDARD 388 \$29,256 0 \$0 93 \$33,121 0 \$0 90 40 \$41,18 STODDARD 388 \$29,256 0 \$0 93 \$33,121 0 \$0 90 40 \$41,18 STONE 109 \$7,981 0 \$0 16 \$501 0 \$0 229 \$20,34 SULLIVAN 66 \$2,230 0 \$0 20 \$712 0 \$0 389 \$31,55 TANEY 132 \$14,652 0 \$0 \$0 20 \$712 0 \$0 389 \$31,55 TEXAS 67 \$6,868 0 \$0 29 \$2,957 0 \$0 30 347 \$36,35 VERNON 84 \$10,507 0 \$0 50 17 \$64,30 \$0 50 325 \$42,67 WARREN 110 \$8,340 0 \$0 29 \$2,957 0 \$0 30 325 \$42,67 WASHINGTON 168 \$23,069 1 \$18 29 \$1,149 0 \$0 45 45 \$41,00 \$ WASHINGTON 168 \$23,069 1 \$18 29 \$1,149 0 \$0 45 45 \$41,00 \$ WASHINGTON 168 \$23,069 1 \$18 29 \$1,149 0 \$0 45 45 \$41,00 \$ WASHINGTON 168 \$23,069 1 \$18 29 \$1,149 0 \$0 45 45 \$41,00 \$ WASHINGTON 168 \$23,069 1 \$18 29 \$1,149 0 \$0 45 45 \$41,00 \$ WASHINGTON 168 \$23,069 1 \$18 29 \$1,149 0 \$0 45 45 \$41,00 \$ WASHINGTON 168 \$23,069 1 \$18 29 \$1,149 0 \$0 45 45 \$41,00 \$ WASHINGTON 168 \$23,069 1 \$18 27 \$1,149 0 \$0 45 45 \$41,00 \$ WASHINGTON 168 \$23,069 1 \$18 29 \$1,149 0 \$0 45 45 \$41,00 \$ WASHINGTON 168 \$23,069 1 \$18 27 \$1,149 0 \$0 45 49 \$41,00 \$ WASHINGTON 168 \$23,069 1 \$18 29 \$1,149 0 \$0 45 49 \$41,00 \$ WASHINGTON 168 \$23,069 1 \$18 29 \$1,149 0 \$0 45 49 \$41,00 \$ WASHINGTON 168 \$23,069 1 \$18 27 \$1,149 0 \$0 44 4 54 54 54 54 54 54 54 54 54 54 54 5			. ,								\$9,546
ST. CHARLES 440 \$39,455 11 \$396 219 \$7,318 0 \$0 17 \$2,56 ST. CLAIR 28 \$2,847 0 \$0 18 \$320 0 \$0 138 \$21,87 ST. FRANCOIS 527 \$72,862 2 \$75 140 \$4,177 0 \$0 654 \$53,12 STE.GENEVIEVE 86 \$4,988 13 \$599 26 \$1,485 0 \$0 165 \$14,27 ST. LOUIS COUNTY 2,946 \$262,793 86 \$2,968 1,198 \$44,258 0 \$0 27 \$4,76 SALINE 135 \$5,275 0 \$0 24 \$1,279 0 \$0 155 \$14,48 SCHUYLER 17 \$524 0 \$0 1 \$600 0 \$0 64 \$3,77 SCOTLAND 6 \$359 0 \$0 2 \$54 0 \$0 65			. ,					_	•		\$8,717
ST. CLAIR 28 \$2,847 0 \$0 18 \$320 0 \$0 138 \$21,87 ST. FRANCOIS 527 \$72,862 2 \$75 140 \$4,177 0 \$0 654 \$53,15 STE.GENEVIEVE 86 \$4,988 13 \$599 26 \$1,485 0 \$0 165 \$14,27 ST. LOUIS COUNTY 2,946 \$262,793 86 \$2,968 1,198 \$44,258 0 \$0 27 \$4,76 SALINE 135 \$5,275 0 \$0 24 \$1,279 0 \$0 155 \$14,46 SCHUYLER 17 \$524 0 \$0 1 \$600 0 \$0 64 \$3,77 SCOTLAND 6 \$3359 0 \$0 2 \$54 0 \$0 65 \$3,88 SCOTT 390 \$37,323 0 \$0 8 \$791 0 \$0 146 \$16			. ,	-	<u> </u>		. ,				
ST. FRANCOIS 527 \$72,862 2 \$75 140 \$4,177 0 \$0 654 \$53,15 STE GENEVIEVE 86 \$4,988 13 \$599 26 \$1,485 0 \$0 165 \$14,27 ST. LOUIS COUNTY 2,946 \$262,793 86 \$2,968 1,198 \$44,258 0 \$0 27 \$4,77 SALINE 135 \$5,275 0 \$0 24 \$1,279 0 \$0 155 \$14,46 SCHUYLER 17 \$524 0 \$0 1 \$600 0 \$0 64 \$3,77 SCOTLAND 6 \$359 0 \$0 2 \$54 0 \$0 65 \$3,88 SCOTTT 390 \$37,323 0 \$0 123 \$2,407 0 \$0 801 \$64,33 SHANNON 47 \$7,389 0 \$0 8 \$791 0 \$0 440 \$4								_			\$2,569
STE.GENEVIEVE 86 \$4,988 13 \$599 26 \$1,485 0 \$0 165 \$14,27 ST. LOUIS COUNTY 2,946 \$262,793 86 \$2,968 1,198 \$44,258 0 \$0 27 \$4,76 SALINE 135 \$5,275 0 \$0 24 \$1,279 0 \$0 155 \$14,46 SCHUYLER 17 \$524 0 \$0 1 \$600 0 \$0 64 \$3,77 SCOTLAND 6 \$359 0 \$0 2 \$54 0 \$0 65 \$3,88 SCOTT 390 \$37,323 0 \$0 123 \$2,407 0 \$0 801 \$64,33 SHANNON 47 \$7,389 0 \$0 8 \$791 0 \$0 146 \$16,88 SHELBY 17 \$819 1 \$57 17 \$192 0 \$0 40 \$4,15 </td <td></td> <td></td> <td></td> <td></td> <td></td> <td></td> <td>-</td> <td></td> <td></td> <td></td> <td>\$21,878</td>							-				\$21,878
ST. LOUIS COUNTY 2,946 \$262,793 86 \$2,968 1,198 \$44,258 0 \$0 27 \$4,76 SALINE 135 \$5,275 0 \$0 24 \$1,279 0 \$0 155 \$14,48 SCHUYLER 17 \$524 0 \$0 1 \$600 0 \$0 64 \$3,77 SCOTLAND 6 \$359 0 \$0 2 \$54 0 \$0 65 \$3,88 SCOTT 390 \$37,323 0 \$0 123 \$2,407 0 \$0 801 \$64,33 \$64,33 \$64,33 \$64,33 \$64,33 \$64,33 \$64,33 \$64,33 \$64,33 \$64,33 \$64,33 \$64,33 \$64,33 \$64,33 \$64,33 \$64,33 \$64,33 \$64,33 \$64,33 \$64,33 \$64,33 \$64,33 \$64,33 \$64,33 \$64,33 \$64,33 \$64,33 \$64,33 \$64,33 \$64,33 \$64,33 \$64,33 \$64,43											\$53,198
SALINE 135 \$5,275 0 \$0 24 \$1,279 0 \$0 155 \$14,46 SCHUYLER 17 \$524 0 \$0 1 \$600 0 \$0 64 \$3,77 SCOTLAND 6 \$359 0 \$0 2 \$54 0 \$0 65 \$3,88 SCOTT 390 \$37,323 0 \$0 123 \$2,407 0 \$0 801 \$64,33 SHANNON 47 \$7,389 0 \$0 8 \$791 0 \$0 146 \$16,83 SHELBY 17 \$819 1 \$57 17 \$192 0 \$0 40 \$4,15 STODBARD 388 \$29,256 0 \$0 93 \$3,121 0 \$0 770 \$64,05 STONE 109 \$7,981 0 \$0 16 \$501 0 \$0 229 \$2,03 SULLIV											
SCHUYLER 17 \$524 0 \$0 1 \$600 0 \$0 64 \$3,77 SCOTLAND 6 \$359 0 \$0 2 \$54 0 \$0 65 \$3,88 SCOTT 390 \$37,323 0 \$0 123 \$2,407 0 \$0 801 \$64,33 SHANNON 47 \$7,389 0 \$0 8 \$791 0 \$0 146 \$16,86 SHELBY 17 \$819 1 \$57 17 \$192 0 \$0 40 \$4,15 STODDARD 388 \$29,256 0 \$0 \$0 \$9 \$3 \$3,121 0 \$0 770 \$64,08 STONE 109 \$7,981 0 \$0 16 \$5501 0 \$0 279 \$20,34 SULLIVAN 66 \$2,230 0 \$0 17 \$318 0 \$0 115 \$10,34 </td <td></td> <td>,</td> <td></td> <td></td> <td></td> <td></td> <td></td> <td></td> <td></td> <td></td> <td></td>		,									
SCOTLAND 6 \$359 0 \$0 2 \$54 0 \$0 65 \$3,88 SCOTT 390 \$37,323 0 \$0 123 \$2,407 0 \$0 801 \$64,33 SHANNON 47 \$7,389 0 \$0 8 \$791 0 \$0 146 \$16,86 SHELBY 17 \$819 1 \$57 17 \$192 0 \$0 40 \$4,15 STODDARD 388 \$29,256 0 \$0 93 \$3,121 0 \$0 770 \$64,08 STONE 109 \$7,981 0 \$0 16 \$501 0 \$0 229 \$20,33 SULIVAN 66 \$2,230 0 \$0 17 \$318 0 \$0 115 \$10,61 TANEY 132 \$14,652 0 \$0 20 \$712 0 \$0 389 \$31,55 TEX											
SCOTT 390 \$37,323 0 \$0 123 \$2,407 0 \$0 801 \$64,33 SHANNON 47 \$7,389 0 \$0 8 \$791 0 \$0 146 \$16,86 SHELBY 17 \$819 1 \$57 17 \$192 0 \$0 40 \$4,15 STODDARD 388 \$29,256 0 \$0 93 \$3,121 0 \$0 770 \$64,08 STONE 109 \$7,981 0 \$0 16 \$501 0 \$0 229 \$20,34 SULLIVAN 66 \$2,230 0 \$0 17 \$318 0 \$0 115 \$10,81 TANEY 132 \$14,652 0 \$0 20 \$712 0 \$0 389 \$31,55 TEXAS 67 \$6,868 0 \$0 29 \$2,957 0 \$0 347 \$36,32					·						
SHANNON 47 \$7,389 0 \$0 8 \$791 0 \$0 146 \$16,86 SHELBY 17 \$819 1 \$57 17 \$192 0 \$0 40 \$4,15 STODDARD 388 \$29,256 0 \$0 93 \$3,121 0 \$0 770 \$64,05 STONE 109 \$7,981 0 \$0 16 \$501 0 \$0 229 \$20,34 SULLIVAN 66 \$2,230 0 \$0 17 \$318 0 \$0 115 \$10,81 TANEY 132 \$14,652 0 \$0 20 \$712 0 \$0 389 \$31,55 TEXAS 67 \$6,868 0 \$0 29 \$2,957 0 \$0 347 \$36,32 VERNON 84 \$10,507 0 \$0 17 \$643 0 \$0 325 \$42,67 <th< td=""><td></td><td></td><td></td><td></td><td></td><td></td><td></td><td></td><td></td><td></td><td></td></th<>											
SHELBY 17 \$819 1 \$57 17 \$192 0 \$0 40 \$4,19 STODDARD 388 \$29,256 0 \$0 93 \$3,121 0 \$0 770 \$64,09 STONE 109 \$7,981 0 \$0 16 \$501 0 \$0 229 \$20,34 SULLIVAN 66 \$2,230 0 \$0 17 \$318 0 \$0 115 \$10,81 TANEY 132 \$14,652 0 \$0 20 \$712 0 \$0 389 \$31,59 TEXAS 67 \$6,868 0 \$0 29 \$2,957 0 \$0 347 \$36,32 VERNON 84 \$10,507 0 \$0 17 \$643 0 \$0 325 \$42,67 WASHINGTON 168 \$23,069 1 \$18 29 \$1,149 0 \$0 459 \$41,00							-	_			
STODDARD 388 \$29,256 0 \$0 93 \$3,121 0 \$0 770 \$64,05 STONE 109 \$7,981 0 \$0 16 \$501 0 \$0 229 \$20,34 SULLIVAN 66 \$2,230 0 \$0 17 \$318 0 \$0 115 \$10,81 TANEY 132 \$14,652 0 \$0 20 \$712 0 \$0 389 \$31,55 TEXAS 67 \$6,868 0 \$0 29 \$2,957 0 \$0 347 \$36,32 VERNON 84 \$10,507 0 \$0 17 \$643 0 \$0 325 \$42,67 WASHINGTON 168 \$23,069 1 \$18 29 \$1,149 0 \$0 459 \$41,00 WAYNE 226 \$17,748 1 \$7 41 \$849 0 \$0 389 \$30,74 <tr< td=""><td></td><td></td><td></td><td></td><td></td><td></td><td></td><td>_</td><td></td><td></td><td></td></tr<>								_			
STONE 109 \$7,981 0 \$0 16 \$501 0 \$0 229 \$20,32 SULLIVAN 66 \$2,230 0 \$0 17 \$318 0 \$0 115 \$10,81 TANEY 132 \$14,652 0 \$0 20 \$712 0 \$0 389 \$31,55 TEXAS 67 \$6,868 0 \$0 29 \$2,957 0 \$0 347 \$36,32 VERNON 84 \$10,507 0 \$0 17 \$643 0 \$0 325 \$42,67 WARREN 110 \$8,340 0 \$0 32 \$524 0 \$0 37 \$5,79 WASHINGTON 168 \$23,069 1 \$18 29 \$1,149 0 \$0 459 \$41,00 WAYNE 226 \$17,748 1 \$7 41 \$849 0 \$0 389 \$30,74											
SULLIVAN 66 \$2,230 0 \$0 17 \$318 0 \$0 115 \$10,81 TANEY 132 \$14,652 0 \$0 20 \$712 0 \$0 389 \$31,59 TEXAS 67 \$6,868 0 \$0 29 \$2,957 0 \$0 347 \$36,32 VERNON 84 \$10,507 0 \$0 17 \$643 0 \$0 325 \$42,67 WARREN 110 \$8,340 0 \$0 32 \$524 0 \$0 37 \$5,79 WASHINGTON 168 \$23,069 1 \$18 29 \$1,149 0 \$0 459 \$41,00 WAYNE 226 \$17,748 1 \$7 41 \$849 0 \$0 389 \$30,74 WEBSTER 94 \$8,948 0 \$0 37 \$1,090 0 \$0 153 \$19,23							. ,	_			
TANEY 132 \$14,652 0 \$0 20 \$712 0 \$0 389 \$31,55 TEXAS 67 \$6,868 0 \$0 29 \$2,957 0 \$0 347 \$36,32 VERNON 84 \$10,507 0 \$0 17 \$643 0 \$0 325 \$42,67 WARREN 110 \$8,340 0 \$0 32 \$524 0 \$0 37 \$5,79 WASHINGTON 168 \$23,069 1 \$18 29 \$1,149 0 \$0 459 \$41,00 WAYNE 226 \$17,748 1 \$7 41 \$849 0 \$0 389 \$30,74 WEBSTER 94 \$8,948 0 \$0 37 \$1,090 0 \$0 153 \$19,23 WORTH 2 \$25 0 \$0 4 \$30 0 \$0 22 \$1,99 W							-				
TEXAS 67 \$6,868 0 \$0 29 \$2,957 0 \$0 347 \$36,32 VERNON 84 \$10,507 0 \$0 17 \$643 0 \$0 325 \$42,67 WARREN 110 \$8,340 0 \$0 32 \$524 0 \$0 37 \$5,79 WASHINGTON 168 \$23,069 1 \$18 29 \$1,149 0 \$0 459 \$41,00 WAYNE 226 \$17,748 1 \$7 41 \$849 0 \$0 389 \$30,74 WEBSTER 94 \$8,948 0 \$0 37 \$1,090 0 \$0 153 \$19,23 WORTH 2 \$25 0 \$0 4 \$30 0 \$0 22 \$1,99 WRIGHT 129 \$15,675 0 \$0 13 \$771 0 \$0 419 \$45,18					·		-				\$31,594
VERNON 84 \$10,507 0 \$0 17 \$643 0 \$0 325 \$42,67 WARREN 110 \$8,340 0 \$0 32 \$524 0 \$0 37 \$5,79 WASHINGTON 168 \$23,069 1 \$18 29 \$1,149 0 \$0 459 \$41,00 WAYNE 226 \$17,748 1 \$7 41 \$849 0 \$0 389 \$30,74 WEBSTER 94 \$8,948 0 \$0 37 \$1,090 0 \$0 153 \$19,23 WORTH 2 \$25 0 \$0 4 \$30 0 \$0 22 \$1,95 WRIGHT 129 \$15,675 0 \$0 13 \$771 0 \$0 419 \$45,18 ST. LOUIS CITY 1,960 \$203,682 27 \$791 469 \$21,498 0 \$0 24 \$2,62 <td></td> <td></td> <td></td> <td>_</td> <td>•</td> <td></td> <td></td> <td></td> <td></td> <td></td> <td>\$36,323</td>				_	•						\$36,323
WARREN 110 \$8,340 0 \$0 32 \$524 0 \$0 37 \$5,75 WASHINGTON 168 \$23,069 1 \$18 29 \$1,149 0 \$0 459 \$41,00 WAYNE 226 \$17,748 1 \$7 41 \$849 0 \$0 389 \$30,74 WEBSTER 94 \$8,948 0 \$0 37 \$1,090 0 \$0 153 \$19,23 WORTH 2 \$25 0 \$0 4 \$30 0 \$0 22 \$1,99 WRIGHT 129 \$15,675 0 \$0 13 \$771 0 \$0 419 \$45,18 ST. LOUIS CITY 1,960 \$203,682 27 \$791 469 \$21,498 0 \$0 24 \$2,62								_			\$42,679
WASHINGTON 168 \$23,069 1 \$18 29 \$1,149 0 \$0 459 \$41,00 WAYNE 226 \$17,748 1 \$7 41 \$849 0 \$0 389 \$30,74 WEBSTER 94 \$8,948 0 \$0 37 \$1,090 0 \$0 153 \$19,23 WORTH 2 \$25 0 \$0 4 \$30 0 \$0 22 \$1,99 WRIGHT 129 \$15,675 0 \$0 13 \$771 0 \$0 419 \$45,18 ST. LOUIS CITY 1,960 \$203,682 27 \$791 469 \$21,498 0 \$0 24 \$2,62											\$5,797
WAYNE 226 \$17,748 1 \$7 41 \$849 0 \$0 389 \$30,74 WEBSTER 94 \$8,948 0 \$0 37 \$1,090 0 \$0 153 \$19,23 WORTH 2 \$25 0 \$0 4 \$30 0 \$0 22 \$1,99 WRIGHT 129 \$15,675 0 \$0 13 \$771 0 \$0 419 \$45,18 ST. LOUIS CITY 1,960 \$203,682 27 \$791 469 \$21,498 0 \$0 24 \$2,62			. ,								\$41,007
WEBSTER 94 \$8,948 0 \$0 37 \$1,090 0 \$0 153 \$19,23 WORTH 2 \$25 0 \$0 4 \$30 0 \$0 22 \$1,99 WRIGHT 129 \$15,675 0 \$0 13 \$771 0 \$0 419 \$45,18 ST. LOUIS CITY 1,960 \$203,682 27 \$791 469 \$21,498 0 \$0 24 \$2,62							. ,				\$30,741
WORTH 2 \$25 0 \$0 4 \$30 0 \$0 22 \$1,95 WRIGHT 129 \$15,675 0 \$0 13 \$771 0 \$0 419 \$45,18 ST. LOUIS CITY 1,960 \$203,682 27 \$791 469 \$21,498 0 \$0 24 \$2,62			. ,								\$19,235
WRIGHT 129 \$15,675 0 \$0 13 \$771 0 \$0 419 \$45,18 ST. LOUIS CITY 1,960 \$203,682 27 \$791 469 \$21,498 0 \$0 24 \$2,62											\$1,996
ST. LOUIS CITY 1,960 \$203,682 27 \$791 469 \$21,498 0 \$0 24 \$2,62											\$45,185
							-				\$2,622
INVALID COUNTY 45 \$3,416 0 \$0 0 \$0 0 \$0 36 \$5,06	INVALID COUNTY	45	\$3,416		\$0		\$0				\$5,060

SENTON 0 50 73 \$14,055 27 \$1,855 1 \$214 0 9 \$300LINGER 1 \$8 \$60. 2 \$1,866 0 0 \$9 \$75				PHYSICIA	N RELATED				IN-HOME	SERVICES	
STATE TOTAL 244 \$10.399 \$10.500 \$4.399.889 \$1.579 \$379.926 \$31 \$279.19 \$1.200 \$1.341.720 ADAR 0 30 167 \$30.470.72 \$25 \$10.024 \$0 \$0 \$0 \$0 \$3.4000000000000000000000000000000000000		CASE MA			HEALTH CARE	PSYCHOL		_		_	
ADARRY 0 SD 156 S36,472 3 S 5100 2 S 550 0 0 S 9 ATCHSON 1 SB 55 S17,072 2 S 51,024 0 SD 0 0 S 9 ATCHSON 0 SD 11 SS,251 4 S124 0 SD 0 SD 0 S 9 ATCHSON 1 SD 11 S2,251 4 S124 0 SD 0 SD 0 S 9 AARRY 1 14 S112 9 SS,539 3 S3,090 4 S3,549 0 S 9 AARRY 1 14 S112 9 SS,539 3 S3,090 4 S3,549 0 S 9 AARRY 1 14 S112 9 SS,539 S 9 AARRY 1 15 SS,251 1 SS,539 1 SS,539 0 S S 9 AARRY 1 16 SS 0 S 70 SS,144 S 9 AARTON 0 SD 17 SS,444 SD 0 SS,227 0 SD 0 S 9 AARTON 0 SD 70 SS,144 SS,539 1 SS,449 0 S S 9 AARTON 0 SD 77 SS,446 S 22 SS,459 1 SS,44 0 S S 9 ADOLHNER 1 SS 124 SS,539 1 S SS,000 2 S 31,609 0 S 9 ADOLHNER 1 SS 124 SS,539 1 S SS,000 2 S 31,609 0 S 9 ADOLHNER 1 SS 124 SS,539 1 S SS,000 2 S 31,609 0 S 9 ADULHNER 1 SS 124 SS,539 1 SS,000 2 S 31,609 0 S 9 ADULHNER 1 SS 144 SS,000 1 SS,000 2 S 31,609 0 S 9 ADULHNER 0 SD 14 SS,750 SS,144 SS,000 1 D SS,000 2 S 31,600 0 S 9 ADULHNER 0 SD 14 SS,750 SS,000 1 SS,000 2 S 31,600 0 S 9 ADULHNER 0 SD 14 SS,750 SS,000 1 SS,000 1 SS,000 0 S 9 ADULHNER 0 SD 14 SS,750 SS,000 1 SS,000 1 SS,000 0 SS,000				•							
ANDREW 1									. ,	,	
NICHISON 0 S0 11 S2,251 4 S124 0 S0 0 S9		0					•				
NUDRAIN		1					. ,	-			
AARTYN 14 \$112 98 \$25,388 33 \$3,093 4 \$3,548 0 \$9 \$3,548 0 \$0 \$9 \$3,547 0 \$0 \$0 \$9 \$3,548 \$0 \$0 \$9 \$3,548 \$0 \$0 \$9 \$3,548 \$0 \$0 \$9 \$3,548 \$0 \$0 \$9 \$3,548 \$0 \$0 \$9 \$3,548 \$0 \$0 \$9 \$3,548 \$0 \$0 \$9 \$3,548 \$0 \$0 \$9 \$3,548 \$0 \$0 \$9 \$3,548 \$0 \$0 \$9 \$3,548 \$0 \$0 \$9 \$3,548 \$0 \$0 \$9 \$3,548 \$0 \$0 \$9 \$3,548 \$0 \$0 \$9 \$3,548 \$0 \$0 \$9 \$3,548 \$0 \$0 \$9 \$3,548 \$0 \$0 \$9 \$3,548 \$0 \$0 \$9 \$3,548 \$0 \$0 \$9 \$3,548 \$0 \$0 \$9 \$3,548 \$0 \$0 \$9 \$3,548 \$0 \$0 \$0 \$9 \$3,548 \$0 \$0 \$0 \$9 \$3,548 \$0 \$0 \$0 \$9 \$3,548 \$0 \$0 \$0 \$0 \$9 \$3,548 \$0 \$0 \$0 \$0 \$0 \$0 \$0 \$0 \$0 \$0 \$0 \$0 \$0		<u> </u>				·	-				
ARTON 0 50 21 \$8.044 30 \$2.27 0 \$0 0 9 SENTON 0 0 50 28 \$9.016 2e \$3.000 0 \$0 0 \$0 0 9 SENTON 0 0 50 73 \$14.056 27 \$1.866 1 \$21.4 0 9 SENTON 0 0 50 73 \$14.056 27 \$1.866 1 \$21.4 0 9 SENTON 0 0 50 73 \$1.44.056 27 \$1.866 1 \$21.4 0 9 SOONE 9 9 \$75 429 \$120.975 105 \$8.022 3 \$1.111 20 \$2.525 100 \$1.000 0 9 SUCLINGER 1 0 \$8 124 \$2.530 10 \$1.000 0 9 SUCLINGER 0 0 \$5.75 429 \$120.975 105 \$8.022 3 \$1.111 20 \$2.525 10 \$1.000 0 9 SULTER 0 0 \$50 1446 \$41.706 29 \$1.813 6 \$5.000 10 \$3.000 0 9 SULTER 0 0 \$50 1446 \$41.706 29 \$1.813 6 \$5.000 10 \$3.000 0 9 SULTER 0 0 \$50 1446 \$41.706 29 \$1.813 6 \$5.000 10 \$3.000 0 9 SULTER 0 0 \$50 1446 \$41.706 29 \$1.813 6 \$5.000 10 \$3.000 0 9 SULTER 0 0 \$50 1446 \$41.706 29 \$1.813 6 \$5.000 10 \$3.000 0 9 SULTER 0 0 \$50 1446 \$41.706 29 \$1.813 6 \$5.000 10 \$3.000 0 9 SULTER 0 0 \$50 146 \$41.706 29 \$1.813 6 \$5.000 10 \$3.000 0 9 SULTER 0 0 \$50 146 \$41.706 29 \$1.813 6 \$5.000 10 \$3.000 0 9 SULTER 0 0 \$50 146 \$41.706 29 \$1.813 6 \$5.000 10 \$3.000 0 9 SULTER 0 0 \$50 146 \$41.706 29 \$1.813 6 \$5.000 10 \$3.000 0 9 SULTER 0 0 \$50 18 \$3.000 0 \$3.000 0 \$3.000 0 \$3.000 0 \$3.000 0 \$3.000 0 \$3.000 0 \$3.000 0 \$3.000 0 \$3.000 0 \$3.000 0 \$3.000 0 \$3.000 0 \$3.000 0 \$3.000 0 \$3.000 0 \$3.000 0 \$3.000 0 \$3.000 0 \$3.000 0 \$3.000 0 \$3.000 0 \$3.000 0 \$3.000 0 \$3.000 0 \$3.000 0 \$3.000 0 \$3.000 0 \$3.000 0 \$3.000 0 \$3.000 0 \$3.000 0 \$3.000 0 \$3.000 0 \$3.000 0 \$3.000 0 \$3.000 0 \$3.000 0 \$3.000 0 \$3.000 0 \$3.000 0 \$3.000 0 \$3.000 0 \$3.000 0 \$3.000 0 \$3.000 0 \$3.000 0 \$3.000 0 \$3.000 0 \$3.000 0 \$3.000 0 \$3.000 0 \$3.000 0 \$3.000 0 \$3.000 0 \$3.000 0 \$3.000 0 \$3.000 0 \$3.000 0 \$3.000 0 \$3.000 0 \$3.000 0 \$3.000 0 \$3.000 0 \$3.000 0 \$3.000 0 \$3.000 0 \$3.000 0 \$3.000 0 \$3.000 0 \$3.000 0 \$3.000 0 \$3.000 0 \$3.000 0 \$3.000 0 \$3.000 0 \$3.000 0 \$3.000 0 \$3.000 0 \$3.000 0 \$3.000 0 \$3.000 0 \$3.000 0 \$3.000 0 \$3.000 0 \$3.000 0 \$3.000 0 \$3.000 0 \$3.000 0 \$3.000 0 \$3.000 0 \$3.000 0 \$3.000 0 \$3.000 0 \$3.000 0 \$3.000 0 \$3.000 0 \$3.000 0 \$3.000 0 \$3.000 0 \$3.000 0 \$3.000 0 \$3.000 0 \$3.000 0 \$3.000 0 \$3.000 0 \$3.000 0 \$3.000 0 \$3.000 0 \$3	_						* -				
ATTES 0 80 28 89.915 28 83.000 0 S0 0 9 S0 0 S0 0 SENTON 0 0 S0 0 S0 0 SENTON 0 0 S0 73 S14.9565 27 S1.8565 1 S1.600 0 9 S0 DOLLINGER 1 88 124 526.038 15 S600 2 S1.600 0 9 S7 S4 54.95 \$1.000 1 S0 56.022 3 S1.111 26 S29.84 S1.000 1 S0 56.020 1 S0 56.000 1 S0 56.			· · · · · ·						. ,		
SENTON 0 50 73 \$14,055 27 \$1,855 1 \$214 0 9 \$300LINGER 1 \$8 \$60. 2 \$1,866 0 0 \$9 \$75	_				. ,			-			\$0
SOLLINGER 1 88 124 \$25,038 15 \$5600 2 \$11,660 0 \$70 SOCIONE 9 \$75 425 \$12,075 100 \$6,022 3 \$11,11 26 \$29,084 SUCHANAN 25 \$376 681 \$183,531 141 \$6,668 10 \$11,800 0 \$9.55 SULTER 0 30 31 \$37,004 2 \$22,1 0 \$50,000 10 \$9.55 SALLAWAY 0 30 31 \$37,004 2 \$22,1 0 \$50,000 10 \$9.55 SALLAWAY 0 30 32 \$30,414 26 \$1,700 22 \$1,772 0 3 SALLAWAY 0 30 38 \$25,500 30 \$3,167 1 \$400 0 \$3.54 SALLAWAY 0 30 36 \$25,500 30 \$3,167 1 \$400 0 \$3.54 SALLAWAY 0 30 16 \$37,004 2 \$22,1 0 \$9.50 0 \$9.50 SALLAWAY 0 30 16 \$37,004 2 \$3,172 0 0 \$9.50 SALLAWAY 0 30 16 \$37,000 3 \$3,167 1 \$400 0 \$9.50 SALE GIRADEAU 15 \$120 133 \$83,150 86 \$4,170 9 \$20,100 15 \$16,21 SALE GIRADEAU 15 \$17,000 3 \$3,373 1 \$1,220 0 \$9.50 SALE GIRADEAU 0 \$0 77 \$17,409 3 \$234 1 \$300 0 \$9.50 SALE GIRADEAU 15 \$17,000 3 \$234 1 \$300 0 \$9.50 SALE GIRADEAU 15 \$17,000 3 \$234 1 \$300 0 \$9.50 SALE GIRADEAU 15 \$17,409 3 \$234 1 \$300 0 \$9.50 SALE GIRADEAU 15 \$17,409 3 \$234 1 \$300 0 \$9.50 SALE GIRADEAU 15 \$17,409 3 \$234 1 \$300 0 \$9.50 SALE GIRADEAU 15 \$17,409 3 \$234 1 \$300 0 \$9.50 SALE GIRADEAU 15 \$17,409 3 \$234 1 \$300 0 \$9.50 SALE GIRADEAU 15 \$17,409 3 \$234 1 \$300 0 \$9.50 SALE GIRADEAU 15 \$17,409 3 \$234 1 \$300 0 \$9.50 SALE GIRADEAU 15 \$17,409 3 \$234 1 \$300 0 \$9.50 SALE GIRADEAU 15 \$17,409 3 \$234 1 \$300 0 \$9.50 SALE GIRADEAU 15 \$17,409 3 \$234 1 \$300 0 \$9.50 SALE GIRADEAU 15 \$17,409 3 \$234 1 \$300 0 \$9.50 SALE GIRADEAU 15 \$17,409 3 \$3,376 1 \$3,300 1 \$9.50 SALE GIRADEAU 15 \$17,409 3 \$3,376	BENTON	<u> </u>						1	-		\$0
SCONE 9 S75 425 \$120,975 105 \$6,022 3 \$1,111 2e \$2,984 SUCHANAN 25 \$376 821 \$153,331 141 \$6,986 10 \$11,000 0 \$9 SUTLER 0 \$0 146 \$63,531 141 \$6,986 10 \$11,000 0 \$9 SUTLER 0 \$0 146 \$63,531 141 \$6,986 10 \$11,000 0 \$9 SUTLER 0 \$0 146 \$63,7604 2 \$221 0 \$0 0 \$9 SUTLER 0 \$0 90 \$37,604 2 \$221 0 \$0 0 \$9 SUTLER 0 \$0 90 \$37,604 2 \$221 0 \$0 0 \$9 SUTLER 0 \$0 90 \$325,604 2 \$31,750 2 \$1,792 0 9 SUTLER 0 \$0 90 \$25,5069 30 \$3,157 1 \$400 0 9 SUTLER 0 \$0 98 \$25,5069 30 \$3,157 1 \$400 0 9 SUTLER 0 \$0 15 \$107,700 3 \$193 1 \$1,220 0 9 SUTLER 0 \$0 17 \$17,409 3 \$3234 1 \$303 0 \$2 SANEER 0 \$0 45 \$11,757 87 \$4,845 3 \$860 5 \$8,500 SANER 0 \$0 45 \$11,757 87 \$4,845 3 \$860 5 \$8,500 SUTLER 0 \$0 24 \$12,111 4 \$19 1 \$302 0 9 PHARITION 0 \$0 24 \$12,111 4 \$19 1 \$302 0 9 PHARITION 0 \$0 24 \$12,111 4 \$19 1 \$302 0 9 PLANTON 0 \$0 \$1 \$24,888 0 \$0 1 \$532 0 9 SULLAY 11 \$110 \$26 \$85,798 112 \$4,985 10 \$4,989 4 \$8,517 SULLAY 11 \$110 \$26 \$85,179 112 \$4,985 10 \$4,989 4 \$8,517 SULLAY 11 \$110 \$26 \$8,3381 70 \$3,425 2 \$9,997 19 \$20,180 SULLAS 1 \$8,601 1 \$3,572 5 \$7,045 0 \$9 SULLAS 1 \$8,601 1 \$1,000 1 \$1,000 1 SULLAS 1 \$8,601 1 \$1,000 1 \$1,000 1 SULLAS 1 \$8,601 1 \$1,000 1 \$1,000 1 \$1,000 1 SULLAS 1 \$8,601 1 \$1,000 1 \$1,000 1 \$1,000 1 SULLAS 1 \$8,601 1 \$1,000 1 \$1,000 1 \$1,000 1 \$1,000 1 SULLAS 1 \$8,601 1 \$1,000 1 \$1,000 1 \$1,000 1 \$1,000 1 \$1,000 1 SULLAS 1 \$8,601 1 \$1,000 1 \$1,000 1 \$1,000 1 \$1,000	BOLLINGER	1						2			\$0
### STATE	BOONE	9		425		105		3	. ,		\$29,842
DALDWELL 0 S0 91 \$37,604 2 \$221 0 \$0 0 \$5 \$5 \$4 \$2 \$4 \$2 \$4 \$2 \$4 \$2 \$4 \$2 \$4 \$2 \$4 \$2 \$4 \$2 \$4 \$2 \$4 \$2 \$4 \$2 \$4 \$2 \$4 \$2 \$4 \$2 \$4 \$2 \$4 \$2 \$4 \$2 \$4 \$2 \$4 \$2 \$4 \$2 \$4 \$2 \$4 \$2 \$4 \$2 \$4 \$2 \$4 \$2 \$4 \$2 \$4 \$2 \$4 \$2 \$4 \$2 \$4 \$2 \$4 \$2 \$4 \$2 \$4 \$2 \$4 \$2 \$4 \$2 \$4 \$2 \$4 \$2 \$4 \$2 \$4 \$2 \$4 \$2 \$4 \$2 \$4 \$2 \$4 \$2 \$4 \$2 \$4 \$2 \$4 \$2 \$4 \$2 \$4 \$2 \$4 \$2 \$4 \$2 \$4 \$2 \$4 \$2 \$4 \$2 \$4 \$2 \$4 \$2 \$4 \$2 \$4 \$2 \$4 \$2 \$4 \$2 \$4 \$2 \$4 \$2 \$4 \$2 \$4 \$2 \$2	BUCHANAN	25	\$376	681	\$163,531	141	\$6,968	10	\$11,600	0	\$0
SALLAWAY 0 S0 92 S30.414 26 \$1,750 2 \$1,792 0 S SAMEN 0 \$9 \$25,098 30 \$3,167 1 \$400 0 \$9 SAMEN 0 \$9 \$20,100 15 \$18,21 \$15,220 0 \$9 \$20,000 15 \$18,21 \$15,220 0 \$9 \$20,000 15 \$18,21 \$15,220 0 \$9 \$20,000 15 \$18,21 \$15,220 0 \$9 \$20,000 15 \$18,21 \$15,220 0 \$9 \$20,000 15 \$18,21 \$15,220 0 \$9 \$20,000 15 \$18,21 \$20,000 0 \$9 \$20,000 15 \$18,21 \$20,000 0 \$9 \$20,000 0 \$9 \$20,000 0 \$9 \$20,000 0 \$9 \$20,000 0 \$9 \$20,000 0 \$9 \$20,000 0 \$9 \$20,000 0 \$9 \$20,000 0 \$9 \$20,000 0 \$9 \$20,000 0 \$9 \$20,000 0 \$9 \$20,000 0 \$9 \$20,000 0 \$9 \$20,000 0 \$9 \$20,000 0 \$9 \$20,000 0 \$9 \$20,000 0 \$9 \$20,000 0 \$9 \$20,000 0 \$9 \$20,000 0 \$9 \$20,000 0 \$9 \$20,000 0 \$9 \$20,000 0 \$9 \$20,000 0 \$9 \$20,000 0 \$9 \$20,000 0 \$9 \$20,000 0 \$9 \$20,000 0 \$9 \$20,000 0 \$9 \$20,000 0 \$9 \$20,000 0 \$9 \$20,000 0 \$9 \$20,000 0 \$9 \$20,000 0 \$9 \$20,000 0 \$9 \$20,000 0 \$9 \$20,000 0 \$9 \$20,000 0 \$9 \$20,000 0 \$9 \$20,000 0 \$9 \$20,000 0 \$9 \$20,000 0 \$9 \$20,000 0 \$9 \$20,000 0 \$9 \$20,000 0 \$9 \$20,000 0 \$9 \$20,000 0 \$9 \$20,000 0 \$9 \$20,000 0 \$9 \$20,000 0 \$9 \$20,000 0 \$9 \$20,000 0 \$9 \$20,000 0 \$9 \$20,000 0 \$9 \$20,000 0 \$9 \$20,000 0 \$9 \$20,000 0 \$9 \$20,000 0 \$9 \$20,000 0 \$9 \$20,000 0 \$9 \$20,000 0 \$9 \$20,000 0 \$9 \$20,000 0 \$9 \$20,000 0 \$9 \$20,000 0 \$9 \$20,000 0 \$9 \$20,000 0 \$9 \$20,000 0 \$9 \$20,000 0 \$9 \$20,000 0 \$9 \$20,000 0 \$9 \$20,000 0 \$9 \$20,000 0 \$9 \$20,000 0 \$9 \$20,000 0 \$9 \$20,000 0 \$9 \$20,000 0 \$9 \$20,000 0 \$9 \$20,000 0 \$9 \$20,000 0 \$9 \$20,000 0 \$9 \$20,000 0	BUTLER	0	\$0	146	\$41,706	29	\$1,813	6	\$6,090	10	\$9,549
DAMBEN 0 S0 98 \$25.088 30 \$3.157 1 \$400 0 \$5.081 \$3.082 \$3.083 \$3.157 1 \$400 0 \$5.084 \$3.085 \$3.150 \$6.085 \$4.318 9 \$20.100 \$1.5 \$18.21 \$3.033 \$1.50 \$1.5 \$1.0700 \$3.5183 1 \$1.220 0 \$9.085 \$3.085 \$1.085 \$1.085 \$1.085 \$1.085 \$1.085 \$1.085 \$1.085 \$1.085 \$1.085 \$1.085 \$1.085 \$1.085 \$1.085 \$1.085 \$1.085 \$1.085 \$1.085 \$1.085 \$1.085 \$1.085 \$1.085 \$1.085 \$1.085 \$1.085 \$1.085 \$1.085 \$1.085 \$1.085 \$1.085 \$1.085 \$1.085 \$1.085 \$1.085 \$1.085 \$1.085 \$1.085 \$1.085 \$1.085 \$1.085 \$1.085 \$1.085 \$1.085 \$1.085 \$1.085 \$1.085 \$1.085 \$1.085 \$1.085 \$1.085 \$1.085 \$1.085 \$1.085 \$1.085 \$1.085 \$1.085 \$1.085 \$1.085 \$1.085 \$1.085 \$1.085 \$1.085 \$1.085 \$1.085 \$1.085 \$1.085 \$1.085 \$1.085 \$1.085 \$1.085 \$1.085 \$1.085 \$1.085 \$1.085 \$1.085 \$1.085 \$1.085 \$1.085 \$1.085 \$1.085 \$1.085 \$1.085 \$1.085 \$1.085 \$1.085 \$1.085 \$1.085 \$1.085 \$1.085 \$1.085 \$1.085 \$1.085 \$1.085 \$1.085 \$1.085 \$1.085 \$1.085 \$1.085 \$1.085 \$1.085 \$1.085 \$1.085 \$1.085 \$1.085 \$1.085 \$1.085 \$1.085 \$1.085 \$1.085 \$1.085 \$1.085 \$1.085 \$1.085 \$1.085 \$1.085 \$1.085 \$1.085 \$1.085 \$1.085 \$1.085 \$1.085 \$1.085 \$1.085 \$1.085 \$1.085 \$1.085 \$1.085 \$1.085 \$1.085 \$1.085 \$1.085 \$1.085 \$1.085 \$1.085 \$1.085 \$1.085 \$1.085 \$1.085 \$1.085 \$1.085 \$1.085 \$1.085 \$1.085 \$1.085 \$1.085 \$1.085 \$1.085 \$1.085 \$1.085 \$1.085 \$1.085 \$1.085 \$1.085 \$1.085 \$1.085 \$1.085 \$1.085 \$1.085 \$1.085 \$1.085 \$1.085 \$1.085 \$1.085 \$1.085 \$1.085 \$1.085 \$1.085 \$1.085 \$1.085 \$1.085 \$1.085 \$1.085 \$1.085 \$1.085 \$1.085 \$1.085 \$1.085 \$1.085 \$1.085 \$1.085 \$1.085 \$1.085 \$1.085 \$1.085 \$1.085 \$1.085 \$1.085 \$1.085 \$1.085 \$1.085 \$1.085 \$1.085 \$1.085 \$1.085 \$1.085 \$1.085 \$1.085 \$1.085 \$1.0	CALDWELL	0	\$0	91	\$37,604	2	\$221	0	\$0	0	\$0
CAPE GIRARDEAU	CALLAWAY	0	\$0	92	\$30,414	26	\$1,750	2	\$1,792	2 0	\$0
ARROOLL 0 90 116 \$10,700 3 \$193 1 \$1,220 0 \$9. ARTER 0 90 77 \$17,409 3 \$224 1 \$300 0 \$9. ARSS 0 9 \$0 45 \$11,757 87 \$4,846 3 \$862 6 \$8,500 EDAR 0 90 21 \$4,359 40 \$3,674 1 \$502 0 \$9. PARAITON 0 9 90 22 \$1,34,369 40 \$3,674 1 \$502 0 \$9. PARAITON 0 9 90 24 \$12,111 4 \$19 1 \$392 0 \$9. PARAITON 0 9 90 24 \$12,111 4 \$19 1 \$392 0 \$9. PARAITON 0 9 90 12 \$43,369 40 \$9. PARAITON 0 9 90 12 \$43,369 40 \$9. PARAITON 0 9 90 12 \$43,369 40 \$9. PARAITON 0 9 90 12 \$43,369 145 \$13,789 \$9 \$1,426 7 \$5,21 \$1. PARAITON 0 9 90 11 \$2,248 90 90 90 90 90 90 90 90 90 90 90 90 90	CAMDEN	0	\$0	98	\$25,069	30	\$3,157	1	\$400	0	\$0
DARTER 0 9 90 77 \$17.409 3 \$2.34 1 \$300 0 \$9. ARSS 0 0 \$0 45 \$11.757 87 \$4.845 3 \$882 5 \$8.50 JEDAR 0 \$0 \$0 21 \$4.351,757 87 \$4.845 3 \$882 5 \$8.50 JEDAR 0 \$0 \$0 21 \$4.359 40 \$3.574 1 \$532 0 \$8. JEDAR 0 \$0 \$0 24 \$12.111 4 \$19 1 \$392 0 \$5. JEDAR 0 \$0 \$0 24 \$12.111 4 \$19 1 \$392 0 \$5. JEDAR 0 \$0 \$0 11 \$24.88 0 \$0 \$1.485 \$1.426 7 \$5.21 LARK 0 \$0 11 \$24.88 0 \$0 \$1 \$5.260 1 \$5.240 1 \$5.21 LARK 0 \$0 11 \$24.88 0 \$0 \$0 1 \$5.320 0 \$5. LARY 11 \$110 236 \$51.766 112 \$4.985 10 \$4.989 4 \$8.195 LINTON 0 \$50 18 \$4.077 6 \$3.240 1 \$1.313 0 \$5. DILINTON 0 \$50 18 \$4.077 6 \$3.240 1 \$1.313 0 \$5. DOLE 0 \$50 213 \$83.531 70 \$54.26 2 \$667 19 \$20.18 DOLE 0 \$50 32 \$83.531 70 \$54.26 2 \$667 19 \$20.18 DOLE 0 \$50 32 \$83.531 70 \$54.26 2 \$667 19 \$20.18 DOLE 0 \$50 30 21 \$83.531 70 \$54.26 2 \$667 19 \$20.18 DOLE 0 \$50 7 \$5.276 3 \$88 2 \$3.279 0 \$5. DALAS 1 \$58 61 \$21.867 16 \$1.572 5 \$7.046 0 \$5. DALAS 1 \$88 61 \$21.867 16 \$1.572 5 \$7.046 0 \$5. DALAS 1 \$88 61 \$21.867 17 \$8339 1 \$1.577 2 \$2.277 DAVIESS 0 \$50 18 \$7.797 0 \$50 3 \$627 0 \$5. DEKALD 0 \$0 32 \$11.620 31 \$1.514 0 \$0 \$0 \$5. DEKALD 0 \$0 \$0 27 \$11.620 10 \$1.036 8 \$3.360 3 \$3.98 DUNKLIN 0 \$50 82 \$27.210 10 \$5.279 8 \$711 8 \$7.00 DUNKLIN 0 \$50 82 \$27.210 10 \$4.095 8 \$7.11 8 \$7.00 DEKALD 0 \$0 \$0 12 \$3.324 1 \$7.74 1 \$7.00 \$0 \$5. DUNKLIN 0 \$50 82 \$27.210 10 \$4.00 \$1.036 8 \$3.563 3 \$3.98 DUNKLIN 0 \$50 82 \$27.210 10 \$5.279 8 \$711 8 \$6.00 PARAMODON 0 \$0 12 \$3.324 1 \$7.99 \$5.715 14 \$7.00 \$0 \$5. DENT 0 \$50 85 \$1.238 \$5.271 10 \$5.279 8 \$711 8 \$5.00 DENT 0 \$50 85 \$1.328 \$5.271 10 \$5.279 8 \$711 8 \$5.00 DENT 0 \$50 85 \$1.328 \$5.271 10 \$5.279 8 \$711 8 \$5.00 DENT 0 \$50 85 \$1.328 \$5.271 10 \$5.279 8 \$711 8 \$5.00 DENT 0 \$50 85 \$1.328 \$5.138 \$6.00 \$5.00 \$5.00 \$5.00 DENT 0 \$50 85 \$1.328 \$6.00 \$5.00 \$5.00 \$5.00 \$5.00 \$5.00 DENT 0 \$50 85 \$1.328 \$6.00 \$5.00 \$5.00 \$5.00 \$5.00 \$5.00 \$5.00 \$5.00 \$5.00 \$5.00 \$5.00 \$5.00 \$5.00 \$5.00 \$5.00 \$5.00 \$5.00 \$5.00 \$5.00 \$5.00 \$5.00 \$5.00 \$5.00 \$5.00 \$5.00 \$5.00 \$5.00 \$5.00 \$5.00 \$5.00 \$5.00 \$5.00 \$5.00 \$5.00 \$5.00 \$5.00 \$5.00 \$5.00 \$5.00 \$5.00 \$5.00 \$5.	CAPE GIRARDEAU	15	\$126	193	\$53,150	86	\$4,318	9	\$20,100	15	\$18,219
DASS 0 \$0 \$45 \$11.767 87 \$4.846 3 \$8962 5 \$8.50 \$5.50 \$5.50 \$5.50 \$5.50 \$5.50 \$5.50 \$5.50 \$5.50 \$5.50 \$5.50 \$5.50 \$5.50 \$5.50 \$5.50 \$5.50 \$5.50 \$5.50 \$5.50 \$5.50 \$5.50 \$5.50 \$5.50 \$5.50 \$5.50 \$5.50 \$5.50 \$5.50 \$5.50 \$5.50 \$5.50 \$5.50 \$5.50 \$5.50 \$5.50 \$5.50 \$5.50 \$5.50 \$5.50 \$5.50 \$5.50 \$5.50 \$5.50 \$5.50 \$5.50 \$5.50 \$5.50 \$5.50 \$5.50 \$5.50 \$5.50 \$5.50 \$5.50 \$5.50 \$5.50 \$5.50 \$5.50 \$5.50 \$5.50 \$5.50 \$5.50 \$5.50 \$5.50 \$5.50 \$5.50 \$5.50 \$5.50 \$5.50 \$5.50 \$5.50 \$5.50 \$5.50 \$5.50 \$5.50 \$5.50 \$5.50 \$5.50 \$5.50 \$5.50 \$5.50 \$5.50 \$5.50 \$5.50 \$5.50 \$5.50 \$5.50 \$5.50 \$5.50 \$5.50 \$5.50 \$5.50 \$5.50 \$5.50 \$5.50 \$5.50 \$5.50 \$5.50 \$5.50 \$5.50 \$5.50 \$5.50 \$5.50 \$5.50 \$5.50 \$5.50 \$5.50 \$5.50 \$5.50 \$5.50 \$5.50 \$5.50 \$5.50 \$5.50 \$5.50 \$5.50 \$5.50 \$5.50 \$5.50 \$5.50 \$5.50 \$5.50 \$5.50 \$5.50 \$5.50 \$5.50 \$5.50 \$5.50 \$5.50 \$5.50 \$5.50 \$5.50 \$5.50 \$5.50 \$5.50 \$5.50 \$5.50 \$5.50 \$5.50 \$5.50 \$5.50 \$5.50 \$5.50 \$5.50 \$5.50 \$5.50 \$5.50 \$5.50 \$5.50 \$5.50 \$5.50 \$5.50 \$5.50 \$5.50 \$5.50 \$5.50 \$5.50 \$5.50 \$5.50 \$5.50 \$5.50 \$5.50 \$5.50 \$5.50 \$5.50 \$5.50 \$5.50 \$5.50 \$5.50 \$5.50 \$5.50 \$5.50 \$5.50 \$5.50 \$5.50 \$5.50 \$5.50 \$5.50 \$5.50 \$5.50 \$5.50 \$5.50 \$5.50 \$5.50 \$5.50 \$5.50 \$5.50 \$5.50 \$5.50 \$5.50 \$5.50 \$5.50 \$5.50 \$5.50 \$5.50 \$5.50 \$5.50 \$5.50 \$5.50 \$5.50 \$5.50 \$5.50 \$5.50 \$5.50 \$5.50 \$5.50 \$5.50 \$5.50 \$5.50 \$5.50 \$5.50 \$5.50 \$5.50 \$5.50 \$5.50 \$5.50 \$5.50 \$5.50 \$5.50 \$5.50 \$5.50 \$5.50 \$5.50 \$5.50 \$5.50 \$5.50 \$5.50 \$5.50 \$5.50 \$5.50 \$5.50 \$5.50 \$5.50 \$5.50 \$5.50 \$5.50 \$5.50 \$5.50 \$5.50 \$5.50 \$5.50 \$5.50 \$5.50 \$5.50 \$5.50 \$5.50 \$5.50 \$5.50 \$5.50 \$5.50 \$5.50 \$5.50 \$5.50 \$5.50 \$5.50 \$5.50 \$5.50 \$5.50 \$5.50 \$5.50 \$5.50 \$5.50 \$5.50 \$5.50 \$5.50 \$5.50 \$5.50 \$5.50 \$5.50 \$5.50 \$5.50 \$5.50 \$5.50 \$5.50 \$5.50 \$5.50 \$5.50 \$5.50 \$5.50 \$5.50 \$5.50 \$5.50 \$5.50 \$5.50 \$5.50 \$5.50 \$5.50 \$5.50 \$5.50 \$5.50 \$5.50 \$5.50 \$5.50 \$5.50 \$5.50 \$5.50 \$5.50 \$5.50 \$5.50 \$5.50 \$5.50 \$5.50 \$5.50 \$5.50 \$5.50 \$5.50 \$5.50 \$5.50 \$5.50 \$5.50 \$5.50 \$5.50 \$5.50 \$5.50 \$5.50 \$5.50 \$5.50 \$5.50 \$5.50 \$5.50 \$5.50 \$5.50 \$5.50 \$5.50 \$5.50 \$5.50 \$5.50 \$5.50 \$5.50 \$5.50 \$5.50 \$5.50 \$5.50 \$5.50 \$5.50	CARROLL	0	\$0	15	\$10,700	3	\$193	1	\$1,220	0	\$0
DEDAR 0 \$0 21 \$4.359 40 \$3.574 1 \$5.32 0 \$5.21	CARTER	0	\$0	77	\$17,409	3	\$234	1	\$303	0	\$0
CHARITON 0 \$0 24 \$12,111 4 \$19 1 \$302 0 \$5	CASS	0		45	\$11,757	_		3	\$862	5	\$8,506
CHRISTIAN	CEDAR					40		1	*	_	\$0
CLARK 0 \$0 11 \$2,488 0 \$0 1 \$532 0 \$5 CLAY 11 \$110 236 \$51,796 112 \$4,995 10 \$4,998 4 \$6,15 CUNTON 0 \$0 18 \$4,077 6 \$240 1 \$1,313 0 \$6,15 COLE 0 \$0 213 \$83,531 70 \$5,425 2 \$687 19 \$20,18 COLE 0 \$0 32 \$9,348 12 \$664 3 \$1,258 0 \$3 COLPE 0 \$0 7 \$5,276 3 \$88 2 \$3,279 0 \$3 DADE 0 \$0 7 \$5,276 3 \$88 2 \$3,279 0 \$3 DALLAS 1 \$8 61 \$21,845 17 \$839 1 \$157 \$2 \$2,97 DAVISES		<u> </u>						1			\$0
CLAY		—	•					_	* , -	-	
December Clinton Cli			· ·			·					\$0
COLE 0 \$0 213 \$83,531 70 \$5,425 2 \$687 19 \$20,189 COOPER 0 \$0 \$32 \$9,348 12 \$664 3 \$1,228 0 \$\$ DADE 0 \$0 \$7 \$5,276 3 \$88 2 \$3,279 0 \$\$ DALLAS 1 \$8 61 \$21,845 17 \$839 1 \$157 2 \$2,97 DAVIESS 0 \$0 18 \$7,797 0 \$0 3 \$627 0 \$\$ DEKALB 0 \$0 32 \$11,620 31 \$1,514 0 \$0 0 \$\$ DEKALB 0 \$0 32 \$11,620 31 \$1,514 0 \$0 0 \$\$ DENT 0 \$0 32 \$11,620 31 \$1,514 0 \$0 0 \$\$ DUGLAS 3 </td <td></td> <td>.</td> <td>· · · · · ·</td> <td></td> <td></td> <td></td> <td></td> <td></td> <td>. ,</td> <td></td> <td></td>		.	· · · · · ·						. ,		
SCOOPER O SO 32 S9,348 12 S664 3 S1,258 O S5		1			. ,	_	, ,				-
CRAWFORD 2 \$17 44 \$14,507 16 \$1,572 5 \$7,045 0 \$3 DADE 0 \$0 \$0 7 \$5,276 3 \$88 2 \$3,279 0 \$5 DADE 0 \$0 \$0 7 \$5,276 3 \$88 2 \$3,279 0 \$5 DALLAS 1 \$8 61 \$21,845 17 \$839 1 \$157 2 \$2,97 DAVIESS 0 \$0 \$0 \$18 \$7,797 0 \$0 \$0 3 \$8627 0 \$0 \$5 DEKALB 0 \$0 \$0 32 \$11,620 31 \$1,514 0 \$0 \$0 0 \$5 DEKALB 0 \$0 \$0 27 \$11,162 10 \$1,036 8 \$3,663 3 \$3,98 DOUGLAS 3 \$24 157 \$45,469 20 \$1,447 1 \$78 0 \$3,90 DOUGLAS 3 \$24 157 \$45,469 20 \$1,447 1 \$78 0 \$3,90 DUNKLIN 0 \$0 \$0 \$2 \$27,210 10 \$279 8 \$711 8 \$8,07 FRANKLIN 13 \$110 118 \$33,172 72 \$5,715 14 \$7,106 0 \$6 DASCONADE 0 \$0 \$0 12 \$3,324 1 \$79 1 \$777 1 \$1,914 SENTRY 0 \$0 13 \$3,011 8 \$230 0 \$0 \$0 \$0 SREENE 3 \$25 1,238 \$332,816 563 \$51,703 25 \$11,352 46 \$55,04 SREENE 3 \$22,911 2 \$80 1 \$1 \$23 1 \$19 HARRISON 0 \$0 \$0 \$12 \$2,971 2 \$80 1 \$1 \$1,253 1 \$19 HARRISON 0 \$0 \$0 \$12 \$2,971 2 \$80 1 \$1 \$1,253 1 \$19 HARRISON 0 \$0 \$0 \$12 \$2,971 2 \$80 1 \$1 \$1,253 1 \$19 HARRISON 0 \$0 \$0 \$12 \$2,971 2 \$80 1 \$1 \$1,253 1 \$19 HARRISON 0 \$0 \$0 \$12 \$2,971 2 \$80 1 \$1 \$1,253 1 \$1,591 HARRISON 0 \$0 \$0 \$12 \$2,971 2 \$80 1 \$1 \$2,233 1 \$1,591 HARRISON 0 \$0 \$0 \$7 \$910 1 \$477 0 \$0 \$0 \$0 \$3 HENRY 0 \$0 \$0 \$14 \$51,612 29 \$2,230 0 \$0 \$0 0 \$3 HENRY 0 \$0 \$0 \$6 \$13,688 6 \$198 2 \$4400 1 \$1,613 HOWARD 0 \$0 \$0 \$14 \$5,134 17 \$1,134 0 \$0 \$0 \$0 \$3 HASPER 0 \$0 \$0 \$14 \$5,134 17 \$1,134 0 \$0 \$0 \$0 \$3 HASPER 0 \$0 \$0 \$2,180 \$569,032 542 \$42,611 51 \$2,823 0 \$3,897 HARRISON 0 \$0 \$0 \$14 \$5,134 17 \$1,134 0 \$0 \$0 \$0 \$3 HASPER 0 \$0 \$0 \$2,180 \$569,032 542 \$42,611 51 \$2,833 1 \$3,897 HASPER 0 \$0 \$0 \$2,180 \$569,032 542 \$42,611 51 \$2,833 1 \$3,897 HASPER 0 \$0 \$0 \$2,180 \$569,032 542 \$42,611 51 \$2,833 1 \$3,897 HASPER 0 \$0 \$0 \$2,180 \$569,032 542 \$42,611 51 \$2,833 1 \$3,897 HASPER 0 \$0 \$0 \$2,180 \$569,032 542 \$42,611 51 \$1,838 0 \$0 \$3,897 HASPER 0 \$0 \$0 \$2,780 \$58,899 197 \$1,899 29 \$10,833 18 \$20,000 HASPER 0 \$0 \$0 \$2,780 \$58,899 197 \$1,899 29 \$10,833 18 \$20,000 HASPER 0 \$0 \$0 \$2,780 \$2,780 \$1,899 \$1,999 \$10,833 18 \$20,000 HONDON 0 \$0 \$2,780 \$2,780 \$1,899 \$1,999 \$10,833 18 \$20,000 HANDON 0 \$0 \$0 \$2,780 \$1,899 \$1,999 \$10,833 18 \$20,000 HANDON 0 \$0 \$0 \$2,780 \$1,899		1					. ,				
DADE 0 S0 7 S5,276 3 \$88 2 \$3,279 0 \$3		2			¥ -)		*		+ ,		
DALLAS 1 \$8 61 \$21,845 17 \$839 1 \$157 2 \$2,97 DAVIESS 0 \$0 \$0 18 \$7,797 0 \$0 \$0 3 \$5627 0 \$5 DEKALB 0 \$0 \$0 32 \$11,620 31 \$1,514 0 \$0 \$0 0 \$5 DEKALB 0 \$0 \$0 32 \$11,620 31 \$1,514 0 \$0 \$0 0 \$5 DENT 0 \$0 \$0 27 \$11,162 10 \$1,036 8 \$3,563 3 \$3,98 DOUGLAS 3 \$24 157 \$45,489 20 \$1,447 1 \$76 0 \$5 DOUNKLIN 0 \$0 \$0 2 \$27 \$11,162 10 \$2,79 8 \$711 8 \$8,07 FRANKLIN 13 \$110 118 \$33,172 72 \$5,715 14 \$7,106 0 \$6 GASCONADE 0 \$0 \$0 12 \$3,324 1 \$19 1 \$77 1 \$1,81 SENTRY 0 \$0 13 \$3,011 8 \$230 0 \$0 \$0 \$0 GREENE 3 \$25 1,238 \$352,816 \$63 \$51,703 25 \$11,352 46 \$55,04 GRUNDY 0 \$0 12 \$2,2971 2 \$80 1 \$1,253 1 \$1,253 1 \$19 HARRISON 0 \$0 \$0 7 \$910 1 \$47 0 \$0 \$0 \$3 HICKORY 0 \$0 \$0 \$4 \$21,612 29 \$2,230 0 \$0 \$0 \$0 SHICKORY 0 \$0 \$0 \$4 \$51,368 \$6 \$198 2 \$400 1 \$1,612 HOLT 1 \$31 10 \$2,361 4 \$136 0 \$0 \$0 \$3 HOWARD 0 \$0 \$2,180 \$569,032 542 \$42,611 51 \$28,524 173 \$20,065 RON 0 \$0 \$2,180 \$569,032 542 \$42,611 51 \$28,524 173 \$20,065 JASPER 0 \$0 \$0 \$2,180 \$569,032 542 \$42,611 51 \$28,524 173 \$20,065 JASPER 0 \$0 \$0 \$25 \$1,384 26 \$3947 1 \$2,393 0 \$3 JASPER 0 \$0 \$0 \$2,180 \$569,032 542 \$42,611 51 \$28,524 173 \$20,065 JASPER 0 \$0 \$0 \$25 \$1,834 26 \$947 1 \$2,393 0 \$3 JASPER 0 \$0 \$0 \$2,180 \$569,032 542 \$42,611 51 \$28,524 173 \$20,065 JASPER 0 \$0 \$0 \$25 \$1,834 26 \$947 1 \$2,393 0 \$3 JASPER 0 \$0 \$0 \$25 \$1,834 26 \$947 1 \$2,393 0 \$3 JASPER 0 \$0 \$0 \$25 \$1,834 26 \$347 1 \$3,386 0 \$3,314 JASPER 0 \$0 \$0 \$25 \$1,834 26 \$347 1 \$3,387 0 \$3 JASPER 0 \$0 \$0 \$25 \$1,834 26 \$347 1 \$3,387 0 \$3 JASPER 0 \$0 \$0 \$25 \$1,834 26 \$347 1 \$3,387 0 \$3 JASPER 0 \$0 \$0 \$25 \$1,834 26 \$347 1 \$3,386 0 \$3 JASPER 0 \$0 \$0 \$25 \$1,834 26 \$347 1 \$3,386 0 \$3 JASPER 0 \$0 \$0 \$25 \$1,834 26 \$347 1 \$3,386 0 \$3 JASPER 0 \$0 \$0 \$25 \$1,834 26 \$347 1 \$3,386 0 \$3 JASPER 0 \$0 \$0 \$25 \$1,834 26 \$347 1 \$3,386 0 \$3 JASPER 0 \$0 \$0 \$25 \$1,834 26 \$347 1 \$3,386 0 \$3 JASPER 0 \$0 \$0 \$25 \$1,834 26 \$347 1 \$3,386 0 \$3 JASPER 0 \$0 \$0 \$25 \$1,834 20 \$3 \$3,886 1 \$3,392 0 \$3 JASPER 0 \$0 \$0 \$25 \$1,834 20 \$3 \$3,886 1 \$3,392 0 \$3 JASPER 0 \$0 \$0 \$25 \$1,834 20 \$3 \$3,886 1 \$3,392 0 \$3 JASPER 0 \$0 \$0 \$0 \$15		0			. ,				. ,		\$0
DAVIESS 0 SO SO 18 S7,797 O SO 3 S627 O SO DEKALB 0 SO 32 S11,620 31 S1,514 O SO 0 S DEKALB 0 SO 32 S11,620 31 S1,514 O SO 0 S DEMT 0 SO 27 S11,162 10 S1,036 8 S3,563 3 S3,99 DOUGLAS 3 S24 157 S45,489 20 S1,447 1 S78 O S DUNKLIN 0 SO 82 S27,210 10 S279 8 S711 8 S8,07 PRANKLIN 13 S110 118 S33,172 72 S5,715 14 S7,106 O S SASCONADE 0 SO 12 S3,324 1 S19 1 S19 1 S77 1 S1,811 SENTRY 0 SO 13 S3,011 8 S230 O SO 0 S SREENE 3 S25 1,238 S352,816 563 S51,703 25 S11,352 46 S55,04 SRENDY 0 SO 12 S2,971 2 S80 1 S1,253 1 S19 PARRISON 0 SO 7 S910 1 S47 O SO 0 S PEIRNRY 0 SO 85 S13,688 6 S198 2 S400 1 S1,653 1 S19 PEIRNRY 0 SO 85 S13,688 6 S198 2 S400 1 S1,653 PEIRNRY 0 SO 85 S13,688 6 S198 2 S400 1 S1,653 PEIRNRY 0 SO 85 S13,688 6 S198 2 S400 1 S1,653 PEIRNRY 0 SO 85 S13,688 6 S198 2 S400 1 S1,653 PEIRNRY 0 SO 85 S13,688 6 S198 2 S400 1 S1,653 PEIRNRY 0 SO 85 S13,688 6 S198 2 S400 1 S1,653 PEIRNRY 0 SO 85 S13,688 6 S198 2 S400 1 S1,653 PEIRNRY 0 SO 85 S13,688 6 S198 2 S400 1 S1,653 PEIRNRY 0 SO 85 S13,688 6 S198 2 S400 1 S1,653 PEIRNRY 0 SO 85 S13,688 6 S198 2 S400 1 S1,653 PEIRNRY 0 SO 85 S13,688 6 S198 2 S400 1 S1,653 PEIRNRY 0 SO 85 S13,688 6 S198 2 S400 1 S1,653 PEIRNRY 0 SO 85 S13,688 6 S198 2 S400 1 S1,653 PEIRNRY 0 SO 85 S13,688 6 S198 2 S400 1 S1,653 PEIRNRY 0 SO 85 S13,688 6 S198 2 S400 1 S1,653 PEIRNRY 0 SO 85 S13,688 6 S198 2 S400 1 S1,653 PEIRNRY 0 SO 85 S13,688 6 S198 2 S400 1 S1,653 PEIRNRY 0 SO 85 S40,654 S1,654 S1,654 S1,654 S1,654 S1,654 S1,654 PEIRNRY 0 SO 85 S40,654 S1,654		1			+-, -	_		1			
DEKALB 0 \$0 \$0 32 \$11,620 31 \$1,514 0 \$0 \$0 0 \$\$ DENT 0 \$0 \$0 27 \$11,162 10 \$1,036 8 \$3,563 3 \$3,980 \$ DOUGLAS 3 \$24 157 \$45,489 20 \$1,447 1 \$78 0 \$3 DUNKLIN 0 \$0 82 \$27,210 10 \$279 8 \$711 8 \$8,07 \$ DUNKLIN 13 \$110 118 \$33,172 72 \$5,715 14 \$7,106 0 \$\$ SASCONADE 0 \$0 12 \$3,324 1 \$19 1 \$77 1 \$1,81 \$ SANCONADE 0 \$0 12 \$3,324 1 \$19 1 \$77 1 \$1,81 \$ SENTRY 0 \$0 \$0 13 \$3,011 8 \$230 0 \$0 \$0 0 \$\$ SERENE 3 \$25 1,238 \$352,816 563 \$51,703 25 \$11,352 46 \$55,04 \$ SRUNDY 0 \$0 12 \$2,971 2 \$80 1 \$1,253 1 \$19 \$ HARRISON 0 \$0 7 \$910 1 \$47 0 \$0 0 \$3 1 \$19 \$ HERNY 0 \$0 \$0 74 \$21,612 29 \$2,230 0 \$0 0 \$0 0 \$\$ HICKORY 0 \$0 \$0 14 \$5,134 17 \$1,134 0 \$0 \$0 0 \$\$ HOWARD 0 \$0 \$0 14 \$5,134 17 \$1,134 0 \$0 \$0 0 \$\$ HOWARD 0 \$0 \$0 \$4 \$5,134 17 \$1,134 0 \$0 \$0 0 \$\$ SON 0 \$0 \$6 \$13,688 6 \$198 2 \$400 1 \$1,61 \$1,61 \$1,61 \$1,61 \$1,61 \$1,61 \$1,61 \$1,61 \$1,61 \$1,61 \$1,61 \$1,61 \$1,61 \$1,61 \$1,61 \$1,61 \$1,61 \$1,61 \$1,61 \$1,61 \$1,61 \$1,61 \$1,61 \$1,61 \$1,61 \$1,61 \$1,61 \$1,61 \$1,61 \$1,61 \$1,61 \$1,61 \$1,61 \$1,61 \$1,61 \$1,61 \$1,61 \$1,61 \$1,61 \$1,61 \$1,61 \$1,61 \$1,61 \$1,61 \$1,61 \$1,61 \$1,61 \$1,61 \$1,61 \$1,61 \$1,61 \$1,61 \$1,61 \$1,61 \$1,61 \$1,61 \$1,61 \$1,61 \$1,61 \$1,61 \$1,61 \$1,61 \$1,61 \$1,61 \$1,61 \$1,61 \$1,61 \$1,61 \$1,61 \$1,61 \$1,61 \$1,61 \$1,61 \$1,61 \$1,61 \$1,61 \$1,61 \$1,61 \$1,61 \$1,61 \$1,61 \$1,61 \$1,61 \$1,61 \$1,61 \$1,61 \$1,61 \$1,61 \$1,61 \$1,61 \$1,61 \$1,61 \$1,61 \$1,61 \$1,61 \$1,61 \$1,61 \$1,61 \$1,61 \$1,61 \$1,61 \$1,61 \$1,61 \$1,61 \$1,61 \$1,61 \$1,61 \$1,61 \$1,61 \$1,61 \$1,61 \$1,61 \$1,61 \$1,61 \$1,61 \$1,61 \$1,61 \$1,61 \$1,61 \$1,61 \$1,61 \$1,61 \$1,61 \$1,61 \$1,61 \$1,61 \$1,61 \$1,61 \$1,61 \$1,61 \$1,61 \$1,61 \$1,61 \$1,61 \$1,61 \$1,61 \$1,61 \$1,61 \$1,61 \$1,61 \$1,61 \$1,61 \$1,61 \$1,61 \$1,61 \$1,61 \$1,61 \$1,61 \$1,61 \$1,61 \$1,61 \$1,61 \$1,61 \$1,61 \$1,61 \$1,61 \$1,61 \$1,61 \$1,61 \$1,61 \$1,61 \$1,61 \$1,61 \$1,61 \$1,61 \$1,61 \$1,61 \$1,61 \$1,61 \$1,61 \$1,61 \$1,61 \$1,61 \$1,61 \$1,61 \$1,61 \$1,61 \$1,61 \$1,61 \$1,61 \$1,61 \$1,61 \$1,61 \$1,61 \$1,61 \$1,61 \$1,61 \$1,61 \$1,61 \$1,61 \$1,61 \$1,61 \$1,61 \$1,61 \$1,61 \$1,61 \$1,61 \$1,61 \$1,61 \$1,61 \$1,61 \$1,61 \$1,61 \$1,61 \$1,61 \$1,61 \$1,61 \$1,61 \$1,61 \$1	DAVIESS	0					,	3	·		\$0
DENT 0 \$0 \$0 27 \$11,162 10 \$1,036 8 \$3,563 3 \$3,980 \\ DOUGLAS 3 \$24 157 \$45,489 20 \$1,447 1 \$78 0 \$\\ DOUGLAS 3 \$24 157 \$45,489 20 \$1,447 1 \$78 0 \$\\ DOUGLAS 3 \$24 157 \$45,489 20 \$1,447 1 \$78 0 \$\\ DOUGLAS 3 \$24 157 \$45,489 20 \$1,447 1 \$78 0 \$\\ DOUGLAS 3 \$24 157 \$45,489 20 \$1,447 1 \$78 0 \$\\ DOUGLAS 3 \$24 157 \$45,489 20 \$1,447 1 \$78 0 \$\\ DOUGLAS 3 \$27 1 \$10 \$279 8 \$\\ S711 8 \$8,071 8 \$\\ S8,071 8 \$\\ S8,071 8 \$\\ S8,071 8 \$\\ S6,071 9 \$\\ S	DEKALB	0				·	T -				\$0
DOUGLAS 3 \$24 157 \$45,489 20 \$1,447 1 \$78 0 \$30 \$30 \$30 \$30 \$30 \$30 \$30 \$30 \$30 \$30 \$30 \$30 \$30 \$30 \$30 \$30 \$30 \$30 \$30 \$30 \$30 \$30 \$30 \$30 \$30 \$30 \$30 \$30 \$30 \$30 \$30 \$30 \$30 \$30 \$30 \$30 \$30 \$30 \$30 \$30 \$30 \$30 \$30 \$30 \$30 \$30 \$30 \$30 \$30 \$30 \$30 \$30 \$30 \$30 \$30 \$30 \$30 \$30 \$30 \$30 \$30 \$30 \$30 \$30 \$30 \$30 \$30 \$30 \$30 \$30 \$30 \$30 \$30 \$30 \$30 \$30 \$30 \$30 \$30 \$30 \$30 \$30 \$30 \$30 \$30 \$30 \$30 \$30 \$30 \$30 \$30 \$30 \$30 \$30 \$30 \$30 \$30 \$30 \$30 \$30 \$30 \$30 \$30 \$30 \$30 \$30 \$30 \$30 \$30 \$30 \$30 \$30 \$30 \$30 \$30 \$30 \$30 \$30 \$30 \$30 \$30 \$30 \$30 \$30 \$30 \$30 \$30 \$30 \$30 \$30 \$30 \$30 \$30 \$30 \$30 \$30 \$30 \$30 \$30 \$30 \$30 \$30 \$30 \$30 \$30 \$30 \$30 \$30 \$30 \$30 \$30 \$30 \$30 \$30 \$30 \$30 \$30 \$30 \$30 \$30 \$30 \$30 \$30 \$30 \$30 \$30 \$30 \$30 \$30 \$30 \$30 \$30 \$30 \$30 \$30 \$30 \$30 \$30 \$30 \$30 \$30 \$30 \$30 \$30 \$30 \$30 \$30 \$30 \$30 \$30 \$30 \$30 \$30 \$30 \$30 \$30 \$30 \$30 \$30 \$30 \$30 \$30 \$30 \$30 \$30 \$30 \$30 \$30 \$30 \$30 \$30 \$30 \$30 \$30 \$30 \$30 \$30 \$30 \$30 \$30 \$30 \$30 \$30 \$30 \$30 \$30 \$30 \$30 \$30 \$30 \$30 \$30 \$30 \$30 \$30 \$30 \$30 \$30 \$30 \$30 \$30 \$30 \$30 \$30 \$30 \$30 \$30 \$30 \$30 \$30 \$30 \$30 \$30 \$30 \$30 \$30 \$30 \$30 \$30 \$30 \$30 \$30 \$30 \$30 \$30 \$30 \$30 \$30 \$30 \$30 \$30 \$30 \$30 \$30 \$30 \$30 \$30 \$30 \$30 \$30 \$30 \$30 \$30 \$30 \$30 \$30 \$30 \$30 \$30 \$30 \$30 \$30 \$30 \$30 \$30 \$30 \$30 \$30 \$30 \$30 \$30 \$30 \$30 \$30 \$30 \$30 \$30 \$30 \$30 \$30 \$30 \$30 \$30 \$30 \$30 \$30 \$30 \$30 \$30 \$30 \$30 \$30 \$30 \$30 \$30 \$30 \$30 \$30 \$30 \$30	DENT	0	\$0	27					\$3.563	3	\$3.980
DUNKLIN 0 \$0 82 \$27,210 10 \$279 8 \$711 8 \$8,07 FRANKIN 13 \$110 118 \$33,172 72 \$5,715 14 \$7,106 0 \$8 GASCONADE 0 \$0 12 \$3,324 1 \$19 1 \$77 1 \$1,813 GENTRY 0 \$0 13 \$3,011 8 \$230 0 \$0 0 \$8 GENTRY 0 \$0 13 \$3,011 8 \$230 0 \$0 0 \$5 GENERIC 3 \$25 1,238 \$352,816 563 \$51,703 25 \$11,352 46 \$55,04 GRUNDY 0 \$0 12 \$2,971 2 \$80 1 \$1,253 1 \$19 HARRISON 0 \$0 7 \$910 1 \$47 0 \$0 0 \$ HECHRY <td>DOUGLAS</td> <td>3</td> <td></td> <td></td> <td></td> <td>20</td> <td>. ,</td> <td>1</td> <td></td> <td></td> <td>\$0</td>	DOUGLAS	3				20	. ,	1			\$0
GASCONADE 0 \$0 \$12 \$3,324 1 \$19 1 \$77 1 \$1,811 GENTRY 0 \$0 \$0 13 \$3,011 8 \$230 0 \$0 \$0 0 \$0 GREENE 3 \$25 1,238 \$352,816 563 \$51,703 25 \$11,352 46 \$55,043 GRUNDY 0 \$0 \$0 12 \$2,971 2 \$80 1 \$1,253 1 \$1,253 1 \$19,944 HARRISON 0 \$0 \$0 77 \$910 1 \$47 0 \$0 0 \$0 0 \$\$ HENRY 0 \$0 \$0 74 \$21,612 29 \$2,230 0 \$0 \$0 0 \$\$ HENRY 0 \$0 \$0 85 \$13,688 6 \$198 2 \$400 1 \$1,811 HOLT 1 \$31 10 \$2,361 4 \$136 0 \$0 0 \$\$ HOWARD 0 \$0 \$0 14 \$5,134 17 \$1,134 0 \$0 \$0 0 \$\$ HOWARD 12 \$140 123 \$25,495 16 \$1,145 8 \$5,828 0 \$\$ RON 0 \$0 \$0 \$7 \$18,727 52 \$1,531 2 \$233 0 \$\$ HARRISON 0 \$0 \$0 \$2,180 \$569,032 542 \$42,611 51 \$28,524 173 \$20,665 \$10,653 \$10,605 \$10,000 \$10,000 \$10,000 \$10,000 \$10,000 \$10,000 \$10,000 \$10,000 \$10,000 \$10,000 \$10,000 \$10,000 \$10,000 \$10,000 \$10,000 \$10,000 \$10,000 \$10,000 \$10,000 \$10,000 \$10,000 \$10,000 \$10,000 \$10,000 \$10,000 \$10,000 \$10,000 \$10,000 \$10,000 \$10,000 \$10,000 \$10,000 \$10,000 \$10,000 \$10,000 \$10,000 \$10,000 \$10,000 \$10,000 \$10,000 \$10,000 \$10,000 \$10,000 \$10,000 \$10,000 \$10,000 \$10,000 \$10,000 \$10,000 \$10,000 \$10,000 \$10,000 \$10,000 \$10,000 \$10,000 \$10,000 \$10,000 \$10,000 \$10,000 \$10,000 \$10,000 \$10,000 \$10,000 \$10,000 \$10,000 \$10,000 \$10,000 \$10,000 \$10,000 \$10,000 \$10,000 \$10,000 \$10,000 \$10,000 \$10,000 \$10,000 \$10,000 \$10,000 \$10,000 \$10,000 \$10,000 \$10,000 \$10,000 \$10,000 \$10,000 \$10,000 \$10,000 \$10,000 \$10,000 \$10,000 \$10,000 \$10,000 \$10,000 \$10,000 \$10,000 \$10,000 \$10,000 \$10,000 \$10,000 \$10,000 \$10,000 \$10,000 \$10,000 \$10,000 \$10,000 \$10,000 \$10,000 \$10,000 \$10,000 \$10,000 \$10,000 \$10,000 \$10,000 \$10,000 \$10,000 \$10,000 \$10,000 \$10,000 \$10,000 \$10,000 \$10,000 \$10,000 \$10,000 \$10,000 \$10,000 \$10,000 \$10,000 \$10,000 \$10,000 \$10,000 \$10,000 \$10,000 \$10,000 \$10,000 \$10,000 \$10,000 \$10,000 \$10,000 \$10,000 \$10,000 \$10,000 \$10,000 \$10,000 \$10,000 \$10,000 \$10,000 \$10,000 \$10,000 \$10,000 \$10,000 \$10,000 \$10,000 \$10,000 \$10,000 \$10,000 \$10,000 \$10,000 \$10,000 \$10,000 \$10,000 \$10,000 \$10,000 \$10,000 \$10,000 \$10,000 \$10,000 \$10,000 \$10,000 \$10,000 \$10,000 \$10,000 \$10,000 \$10,000 \$10,000 \$10,000 \$10,000 \$10,00	DUNKLIN	0	\$0	82		10		8	\$711	8	\$8,073
SENTRY 0 \$0 \$0 \$13 \$3,011 8 \$230 0 \$0 \$0 0 \$\$ GREENE 3 \$25 1,238 \$352,816 563 \$51,703 25 \$11,352 46 \$55,043 \$35,047 2 \$80 1 \$1,253 1 \$1,253 1 \$1,259 \$1,448,150 \$1,448,150 \$1,448,150 \$1,448,150 \$1,448,150 \$1,448,150 \$1,448,150 \$1,448,150 \$1,448,150 \$1,448,150 \$1,448,150 \$1,448,150 \$1,448,150 \$1,448,150 \$1,448,150 \$1,448,150 \$1,448,150 \$1,448,150 \$1,448,150 \$1,448,150 \$1,448,150 \$1,448,150 \$1,448,150 \$1,448,150 \$1,448,150 \$1,448,150 \$1,448,150 \$1,448,150 \$1,448,150 \$1,448,150 \$1,448,150 \$1,448,150 \$1,448,150 \$1,448,150 \$1,448,150 \$1,448,150 \$1,448,150 \$1,448,150 \$1,448,150 \$1,448,150 \$1,448,150 \$1,448,150 \$1,448,150 \$1,448,150 \$1,448,150 \$1,448,150 \$1,448,150 \$1,448,150 \$1,448,150 \$1,448,150 \$1,448,150 \$1,448,150 \$1,448,150 \$1,448,150 \$1,448,150 \$1,448,150 \$1,448,150 \$1,448,150 \$1,448,150 \$1,448,150 \$1,448,150 \$1,448,150 \$1,448,150 \$1,448,150 \$1,448,150 \$1,448,150 \$1,448,150 \$1,448,150 \$1,448,150 \$1,448,150 \$1,448,150 \$1,448,150 \$1,448,150 \$1,448,150 \$1,448,150 \$1,448,150 \$1,448,150 \$1,448,150 \$1,448,150 \$1,448,150 \$1,448,150 \$1,448,150 \$1,448,150 \$1,448,150 \$1,448,150 \$1,448,150 \$1,448,150 \$1,448,150 \$1,448,150 \$1,448,150 \$1,448,150 \$1,448,150 \$1,448,150 \$1,448,150 \$1,448,150 \$1,448,150 \$1,448,150 \$1,448,150 \$1,448,150 \$1,448,150 \$1,448,150 \$1,448,150 \$1,448,150 \$1,448,150 \$1,448,150 \$1,448,150 \$1,448,150 \$1,448,150 \$1,448,150 \$1,448,150 \$1,448,150 \$1,448,150 \$1,448,150 \$1,448,150 \$1,448,150 \$1,448,150 \$1,448,150 \$1,448,150 \$1,448,150 \$1,448,150 \$1,448,150 \$1,448,150 \$1,448,150 \$1,448,150 \$1,448,150 \$1,448,150 \$1,448,150 \$1,448,150 \$1,448,150 \$1,448,150 \$1,448,150 \$1,448,150 \$1,448,150 \$1,448,150 \$1,448,150 \$1,448,150 \$1,448,150 \$1,448,150 \$1,448,150 \$1,448,150 \$1,448,150 \$1,448,150 \$1,448,150 \$1,448,150 \$1,448,150 \$1,448,150 \$1,448,150 \$1,448,150 \$1,448,150 \$1,448,150 \$1,448,150 \$1,448,150 \$1,448,150 \$1,448,150 \$1,448,150 \$1,448,150 \$1,448,150 \$1,448,150 \$1,448,150 \$1,448,150 \$1,448,150 \$1,448,150 \$1,448,150 \$1,448,150 \$1,448,150 \$1,448,150 \$1,448,150 \$1,448,150 \$1,448,150 \$1,448,150 \$1,448,150 \$1,448,150 \$1,4	FRANKLIN	13	\$110	118	\$33,172	72	\$5,715	14	\$7,106	0	\$0
STREENE 3 \$25 1,238 \$352,816 563 \$51,703 25 \$11,352 46 \$55,044	GASCONADE	0	\$0	12	\$3,324	1	\$19	1	\$77	1	\$1,816
GRUNDY 0 \$0 12 \$2,971 2 \$80 1 \$1,253 1 \$199 HARRISON 0 \$0 7 \$910 1 \$47 0 \$0 \$0 0 \$3 HENRY 0 \$0 \$0 74 \$21,612 29 \$2,230 0 \$0 \$0 0 \$3 HICKORY 0 \$0 \$5 \$13,688 6 \$198 2 \$400 1 \$1,612 HOLT 1 \$31 10 \$2,361 4 \$136 0 \$0 0 \$3 HOWARD 0 \$0 \$0 14 \$5,134 17 \$1,134 0 \$0 \$0 0 \$3 HOWARD 12 \$140 123 \$25,495 16 \$1,152 8 \$5,828 0 \$3 HOWELL 12 \$140 123 \$25,495 16 \$1,152 8 \$5,828 0 \$3 HACKSON 0 \$0 67 \$18,727 52 \$1,531 2 \$233 0 \$3 HACKSON 0 \$0 \$0,2180 \$569,032 542 \$42,611 51 \$28,524 173 \$200,65 HASPER 0 \$0 \$0 \$27 \$65,488 212 \$14,075 10 \$3,897 0 \$3 HEFFERSON 0 \$0 \$0 \$41 \$18,158 26 \$947 1 \$293 0 \$3 HONSON 0 \$0 \$0 \$41 \$18,158 26 \$947 1 \$293 0 \$3 HACKSON 0 \$0 \$0 \$257 \$118,946 31 \$4,606 2 \$1,063 4 \$3,313 HACKSON 0 \$0 \$0 \$257 \$118,946 31 \$4,606 2 \$1,063 4 \$3,313 HACKSON 0 \$0 \$0 \$257 \$118,946 31 \$4,606 2 \$1,063 4 \$3,313 HACKSON 0 \$0 \$0 \$257 \$118,946 31 \$4,606 2 \$1,063 4 \$3,313 HACKSON 0 \$0 \$0 \$257 \$118,946 31 \$4,606 2 \$1,063 4 \$3,313 HACKSON 0 \$0 \$0 \$257 \$118,946 31 \$4,606 2 \$1,063 4 \$3,313 HACKSON 0 \$0 \$0 \$257 \$118,946 31 \$4,606 2 \$1,063 4 \$3,313 HACKSON 0 \$0 \$0 \$257 \$118,946 31 \$4,606 2 \$1,063 4 \$3,313 HACKSON 0 \$0 \$0 \$257 \$118,946 31 \$4,606 2 \$1,063 4 \$3,313 HACKSON 0 \$0 \$0 \$257 \$118,946 31 \$4,606 2 \$1,063 4 \$3,313 HACKSON 0 \$0 \$0 \$257 \$118,946 31 \$4,606 2 \$1,063 4 \$3,313 HACKSON 0 \$0 \$0 \$257 \$118,946 31 \$4,606 2 \$1,063 4 \$3,313 HACKSON 0 \$0 \$0 \$257 \$118,946 31 \$4,606 2 \$1,063 4 \$3,313 HACKSON 0 \$0 \$0 \$257 \$118,946 31 \$4,606 2 \$1,063 4 \$3,313 HACKSON 0 \$0 \$0 \$257 \$118,946 31 \$4,606 2 \$1,063 4 \$3,313 HACKSON 0 \$0 \$0 \$257 \$118,946 31 \$4,606 2 \$1,063 4 \$3,313 HACKSON 0 \$0 \$0 \$257 \$118,946 31 \$4,606 2 \$1,063 4 \$3,313 HACKSON 0 \$0 \$0 \$0 \$0 \$0 \$0 \$0 \$0 \$0 \$0 \$0 \$0 \$	GENTRY	0	\$0	13	\$3,011	8	\$230	0	\$0	0	\$0
HARRISON 0 \$0 \$7 \$910 1 \$47 0 \$0 0 \$0 0 \$\$ HENRY 0 \$0 \$0 74 \$21,612 29 \$2,230 0 \$0 \$0 0 \$\$ HICKORY 0 \$0 85 \$13,688 6 \$198 2 \$400 1 \$1,612 HOLT 1 \$31 10 \$2,361 4 \$136 0 \$0 \$0 0 \$\$ HOWARD 0 \$0 14 \$5,134 17 \$1,134 0 \$0 \$0 0 \$\$ HOWELL 12 \$140 123 \$25,495 16 \$1,152 8 \$5,828 0 \$\$ HOWELL 12 \$140 123 \$25,495 16 \$1,152 8 \$5,828 0 \$\$ HOWELL 12 \$140 123 \$25,495 16 \$1,152 8 \$5,828 0 \$\$ HOWELL 12 \$140 \$123 \$25,495 16 \$1,152 8 \$5,828 0 \$\$ HOWELL 12 \$140 \$123 \$25,495 16 \$1,152 8 \$5,828 0 \$\$ HOWELL 12 \$140 \$123 \$25,495 16 \$1,152 8 \$5,828 0 \$\$ HOWELL 12 \$140 \$123 \$25,495 16 \$1,152 8 \$5,828 0 \$\$ HOWELL 12 \$140 \$123 \$25,495 16 \$1,152 8 \$5,828 0 \$\$ HOWELL 12 \$140 \$123 \$25,495 16 \$1,152 8 \$5,828 0 \$\$ HOWELL 12 \$140 \$123 \$25,495 16 \$1,152 8 \$5,828 0 \$\$ HOWELL 12 \$140 \$123 \$25,495 16 \$1,152 8 \$5,828 0 \$\$ HOWELL 12 \$140 \$123 \$25,495 16 \$1,152 8 \$5,828 0 \$\$ HOWELL 12 \$140 \$123 \$25,495 16 \$1,152 8 \$5,828 0 \$\$ HOWELL 12 \$140 \$123 \$25,495 16 \$1,152 8 \$5,828 0 \$\$ HOWELL 12 \$140 \$123 \$25,495 16 \$1,152 8 \$1,531 2 \$233 0 \$\$ HOWELL 12 \$140 \$123 \$25,495 16 \$1,152 8 \$1,531 2 \$233 0 \$\$ HOWELL 13 \$1,845 8 \$1,845 8 \$1,845 8 \$1,845 8 \$1,845 8 \$1,845 8 \$1,845 8 \$1,845 8 \$1,845 8 \$1,845 8 \$1,845 8 \$1,845 8 \$1,845 8 \$1,845 8 \$1,845 8 \$1,845 8 \$1,845 8 \$1,845 8 \$1,845 8 \$1,845 8 \$1,845 8 \$1,845 8 \$1,845 8 \$1,845 8 \$1,845 8 \$1,845 8 \$1,845 8 \$1,845 8 \$1,845 8 \$1,845 8 \$1,845 8 \$1,845 8 \$1,845 8 \$1,845 8 \$1,845 8 \$1,845 8 \$1,845 8 \$1,845 8 \$1,845 8 \$1,845 8 \$1,845 8 \$1,845 8 \$1,845 8 \$1,845 8 \$1,845 8 \$1,845 8 \$1,845 8 \$1,845 8 \$1,845 8 \$1,845 8 \$1,845 8 \$1,845 8 \$1,845 8 \$1,845 8 \$1,845 8 \$1,845 8 \$1,845 8 \$1,845 8 \$1,845 8 \$1,845 8 \$1,845 8 \$1,845 8 \$1,845 8 \$1,845 8 \$1,845 8 \$1,845 8 \$1,845 8 \$1,845 8 \$1,845 8 \$1,845 8 \$1,845 8 \$1,845 8 \$1,845 8 \$1,845 8 \$1,845 8 \$1,845 8 \$1,845 8 \$1,845 8 \$1,845 8 \$1,845 8 \$1,845 8 \$1,845 8 \$1,845 8 \$1,845 8 \$1,845 8 \$1,845 8 \$1,845 8 \$1,845 8 \$1,845 8 \$1,845 8 \$1,845 8 \$1,845 8 \$1,845 8 \$1,845 8 \$1,845 8 \$1,845 8 \$1,845 8 \$1,845 8 \$1,845 8 \$1,845 8 \$1,845 8 \$1,845 8 \$1,845 8 \$1,845 8 \$1,845 8 \$1,845 8 \$1,845 8 \$1,845	GREENE	3	\$25	1,238	\$352,816	563	\$51,703	25	\$11,352	46	\$55,045
HENRY 0 \$0 \$0 74 \$21,612 29 \$2,230 0 \$0 \$0 0 \$0 \$0 \$0 \$0 \$0 \$0 \$0 \$0 \$0 \$	GRUNDY	0		12	\$2,971	2		1	\$1,253	1	\$195
HICKORY 0 \$0 \$85 \$13,688 6 \$198 2 \$400 1 \$1,612 HOLT 1 \$31 10 \$2,361 4 \$136 0 \$0 \$0 0 \$14 HOWARD 0 \$0 \$14 \$5,134 17 \$1,134 0 \$0 \$0 0 \$34 HOWELL 12 \$140 123 \$25,495 16 \$1,152 8 \$5,828 0 \$34 HOWELL 12 \$140 123 \$25,495 16 \$1,152 8 \$5,828 0 \$34 HOWELL 12 \$140 123 \$25,495 16 \$1,152 8 \$5,828 0 \$34 HOWELL 12 \$140 \$123 \$25,495 16 \$1,152 8 \$5,828 0 \$34 HOKENON 0 \$0 \$0 67 \$18,727 52 \$1,531 2 \$233 0 \$34 HOKENON 0 \$0 \$0 \$2,180 \$569,032 542 \$42,611 51 \$28,524 173 \$200,65 HASPER 0 \$0 \$0 257 \$65,488 212 \$14,075 10 \$3,897 0 \$34 HEFFERSON 0 \$0 \$257 \$65,488 212 \$14,075 10 \$3,897 0 \$34 HOHNSON 0 \$0 \$0 41 \$18,158 26 \$947 1 \$293 0 \$34 HOHNSON 0 \$0 \$0 \$25 \$4,312 0 \$0 \$0 1 \$386 0 \$34 HACLEDE 0 \$0 \$0 \$257 \$118,946 31 \$4,606 2 \$1,063 4 \$3,313 HAFAYETTE 0 \$0 \$0 62 \$18,293 39 \$1,969 5 \$1,443 1 \$386 HAWRENCE 8 \$67 65 \$14,215 45 \$3,869 1 \$392 0 \$34 HONOLN 0 \$0 \$0 \$15 \$4,344 2 \$82 0 \$0 \$0 0 \$35 HINCOLN 0 \$0 \$0 \$0 \$2,580 10 \$1,079 2 \$487 0 \$35	HARRISON	0			\$910	1					\$0
HOLT 1 \$31 10 \$2,361 4 \$136 0 \$0 \$0 0 \$\$ HOWARD 0 \$0 \$14 \$5,134 17 \$1,134 0 \$0 \$0 0 \$\$ HOWELL 12 \$140 123 \$25,495 16 \$1,152 8 \$5,828 0 \$\$ HOWELL 12 \$140 123 \$25,495 16 \$1,152 8 \$5,828 0 \$\$ HOWELL 12 \$140 \$123 \$25,495 16 \$1,152 8 \$5,828 0 \$\$ HOWELL 12 \$140 \$123 \$25,495 16 \$1,152 8 \$5,828 0 \$\$ HOWELL 12 \$140 \$123 \$25,495 16 \$1,152 8 \$5,828 0 \$\$ HOWELL 12 \$140 \$123 \$25,495 16 \$1,152 8 \$5,828 0 \$\$ HOWELL 12 \$140 \$123 \$25,495 16 \$1,152 8 \$5,828 0 \$\$ HOWELL 12 \$140 \$1,152 8 \$1,531 2 \$1,531 2 \$1,531 2 \$1,531 \$1,000 \$1 HOWELL 12 \$1,152 8 \$1,531 2 \$1,531 2 \$1,531 \$1,000 \$1 HOWELL 12 \$1,152 8 \$1,531 2 \$1,531 2 \$1,531 2 \$1,531 \$1,000 \$1 HOWELL 12 \$1,152 8 \$1,531 2 \$1,531 2 \$1,531 2 \$1,531 \$1,000 \$1 HOWELL 12 \$1,152 8 \$1,531 2 \$1,531 2 \$1,531 2 \$1,531 \$1,000 \$1 HOWELL 12 \$1,152 8 \$1,531 2 \$1,531 2 \$1,531 2 \$1,531 \$1,000 \$1 HOWELL 12 \$1,152 8 \$1,531 2 \$1,531 2 \$1,531 \$1,000 \$1 HOWELL 12 \$1,152 8 \$1,531 2 \$1,531 2 \$1,531 \$1,000 \$1 HOWELL 12 \$1,152 8 \$1,531 2 \$1,531 2 \$1,531 \$1,531 \$1 HOWELL 12 \$1,152 8 \$1,531 2 \$1,531 2 \$1,531 \$1 HOWELL 12 \$1,152 8 \$1,531 1 \$1,531 \$1 HOWELL 12 \$1,152 8 \$1,531 1 \$1,531 \$1 HOWELL 12 \$1,152 8 \$1,531 1 \$1 HOWELL 12 \$1,152 8 \$1,153 1 \$1	HENRY	0									\$0
HOWARD 0 \$0 14 \$5,134 17 \$1,134 0 \$0 0 \$8 HOWELL 12 \$140 123 \$25,495 16 \$1,152 8 \$5,828 0 \$8 RON 0 \$0 67 \$18,727 52 \$1,531 2 \$233 0 \$8 JACKSON 0 \$0 \$2,180 \$569,032 542 \$42,611 51 \$28,524 173 \$200,65 JASPER 0 \$0 257 \$65,488 212 \$14,075 10 \$3,897 0 \$3 JEFFERSON 0 \$0 \$257 \$65,488 212 \$11,689 29 \$10,833 18 \$20,005 JOHNSON 0 \$0 \$41 \$18,158 26 \$947 1 \$293 0 \$1 KNOX 0 \$0 25 \$4,312 0 \$0 1 \$386 0 \$3		0				6					
HOWELL 12 \$140 123 \$25,495 16 \$1,152 8 \$5,828 0 \$\$ RON 0 \$0 \$67 \$18,727 52 \$1,531 2 \$233 0 \$\$ JACKSON 0 \$0 \$0 2,180 \$569,032 542 \$42,611 51 \$28,524 173 \$200,65 \$1,455 \$1 \$1,4075 \$10 \$3,897 \$1,689 \$1,683 \$18 \$20,005 \$1,683 \$18 \$1,689 \$1,683 \$18 \$20,005 \$1,683 \$18 \$1,689 \$1,683 \$18 \$1,689 \$1,683 \$18 \$1,689 \$1,683 \$18 \$1,689 \$1,683 \$18 \$1,689 \$1,683 \$18 \$1,689 \$1,683 \$18 \$1,689 \$1,683 \$18 \$1,689 \$1,683 \$18 \$1,689 \$1,683 \$18 \$1,689 \$1,683 \$18 \$1,689 \$1,683 \$18 \$1,689 \$1,683 \$18 \$1,689 \$1,683 \$18 \$1,689 \$1,683 \$18 \$1,689 \$1,683 \$18 \$1,689 \$1,683 \$18 \$1,689 \$1,689 \$1,689 \$1,689 \$1,689 \$1,689 \$1,689 \$1,689 \$1,689 \$1,689 \$1,689 \$1,689 \$1,689 \$1,689 \$1,689 \$1,689 \$1,689 \$1,689 \$1,689 \$1,689 \$1,689 \$1,689 \$1,689 \$1,689 \$1,689 \$1,689 \$1,689 \$1,689 \$1,689 \$1,689 \$1,689 \$1,689 \$1,689 \$1,689 \$1,689 \$1,689 \$1,689 \$1,689 \$1,689 \$1,689 \$1,689 \$1,689 \$1,689 \$1,689 \$1,689 \$1,689 \$1,689 \$1,689 \$1,689 \$1,689 \$1,689 \$1,689 \$1,689 \$1,689 \$1,689 \$1,689 \$1,689 \$1,689 \$1,689 \$1,689 \$1,689 \$1,689 \$1,689 \$1,689 \$1,689 \$1,689 \$1,689 \$1,689 \$1,689 \$1,689 \$1,689 \$1,689 \$1,689 \$1,689 \$1,689 \$1,689 \$1,689 \$1,689 \$1,689 \$1,689 \$1,689 \$1,689 \$1,689 \$1,689 \$1,689 \$1,689 \$1,689 \$1,689 \$1,689 \$1,689 \$1,689 \$1,689 \$1,689 \$1,689 \$1,689 \$1,689 \$1,689 \$1,689 \$1,689 \$1,689 \$1,689 \$1,689 \$1,689 \$1,689 \$1,689 \$1,689 \$1,689 \$1,689 \$1,689 \$1,689 \$1,689 \$1,689 \$1,689 \$1,689 \$1,689 \$1,689 \$1,689 \$1,689 \$1,689 \$1,689 \$1,689 \$1,689 \$1,689 \$1,689 \$1,689 \$1,689 \$1,689 \$1,689 \$1,689 \$1,689 \$1,689 \$1,689 \$1,689 \$1,689 \$1,689 \$1,689 \$1,689 \$1,689 \$1,689 \$1,689 \$1,689 \$1,689 \$1,689 \$1,689 \$1,689 \$1,689 \$1,689 \$1,689 \$1,689 \$1,689 \$1,689 \$1,689 \$1,689 \$1,689 \$1,689 \$1,689 \$1,689 \$1,689 \$1,689 \$1,689 \$1,689 \$1,689 \$1,689 \$1,689 \$1,689 \$1,689 \$1,689 \$1,689 \$1,689 \$1,689 \$1,689 \$1,689 \$1,689 \$1,689 \$1,689 \$1,689 \$1,689 \$1,689 \$1,689 \$1,689 \$1,689 \$1,689 \$1,689 \$1,689 \$1,689 \$1,689 \$1,689 \$1,689 \$1,689 \$1,689 \$1,689 \$1,689 \$1,689 \$1,689 \$1,689 \$1,689 \$1,689 \$1,689 \$1,689 \$1,689 \$1,689 \$1,689 \$1,689 \$1,689 \$1,689 \$1,689 \$1,689 \$1,689 \$1,689 \$1,689 \$1,689 \$1,689 \$1,689 \$1	HOLT	1					-				\$0
RON 0 \$0 67 \$18,727 52 \$1,531 2 \$233 0 \$10 JACKSON 0 \$0 2,180 \$569,032 542 \$42,611 51 \$28,524 173 \$200,657 JASPER 0 \$0 257 \$65,488 212 \$14,075 10 \$3,897 0 \$10 JEFFERSON 0 \$0 320 \$98,189 197 \$11,689 29 \$10,833 18 \$20,000 JOHNSON 0 \$0 41 \$18,158 26 \$947 1 \$293 0 \$30 KNOX 0 \$0 25 \$4,312 0 \$0 1 \$386 0 \$30 LACLEDE 0 \$0 257 \$118,946 31 \$4,606 2 \$1,063 4 \$3,310 LAFAYETTE 0 \$0 62 \$18,293 39 \$1,969 5 \$1,443 1 \$38 <td>_</td> <td>-</td> <td></td> <td></td> <td></td> <td></td> <td></td> <td></td> <td></td> <td></td> <td></td>	_	-									
JACKSON 0 \$0 2,180 \$569,032 542 \$42,611 51 \$28,524 173 \$200,65 JASPER 0 \$0 257 \$65,488 212 \$14,075 10 \$3,897 0 \$1 JEFFERSON 0 \$0 320 \$98,189 197 \$11,689 29 \$10,833 18 \$20,000 JOHNSON 0 \$0 41 \$18,158 26 \$947 1 \$293 0 \$8 KNOX 0 \$0 25 \$4,312 0 \$0 1 \$386 0 \$8 LACLEDE 0 \$0 257 \$118,946 31 \$4,606 2 \$1,063 4 \$3,310 LAFAYETTE 0 \$0 62 \$18,293 39 \$1,969 5 \$1,443 1 \$38 LAWRENCE 8 \$67 65 \$14,215 45 \$3,869 1 \$392 0 \$6 <td></td>											
JASPER 0 \$0 257 \$65,488 212 \$14,075 10 \$3,897 0 \$10 JEFFERSON 0 \$0 320 \$98,189 197 \$11,689 29 \$10,833 18 \$20,000 JOHNSON 0 \$0 41 \$18,158 26 \$947 1 \$293 0 \$1 KNOX 0 \$0 25 \$4,312 0 \$0 1 \$386 0 \$1 ACLEDE 0 \$0 257 \$118,946 31 \$4,606 2 \$1,063 4 \$3,319 AFAYETTE 0 \$0 62 \$18,293 39 \$1,969 5 \$1,443 1 \$38 AWRENCE 8 \$67 65 \$14,215 45 \$3,869 1 \$392 0 \$1 EWIS 0 \$0 \$0 \$6 \$14,215 45 \$3,869 1 \$392 0 \$1		1									· ·
SEFFERSON O SO 320 \$98,189 197 \$11,689 29 \$10,833 18 \$20,000 JOHNSON O \$0 41 \$18,158 26 \$947 1 \$293 O \$10,833 KNOX O \$0 25 \$4,312 O \$0 1 \$386 O ACLEDE O \$0 257 \$118,946 31 \$4,606 2 \$1,063 4 \$3,310 AFAYETTE O \$0 62 \$18,293 39 \$1,969 5 \$1,443 1 \$380 AWRENCE 8 \$67 65 \$14,215 45 \$3,869 1 \$392 O \$10 EWIS O \$0 80 \$20,580 10 \$1,079 2 \$487 O \$10 SEFFERSON O \$10 \$1,079 2 \$487 O \$10 SEFFERSON SEFFERSO		1									
JOHNSON 0 \$0 41 \$18,158 26 \$947 1 \$293 0 \$8 KNOX 0 \$0 25 \$4,312 0 \$0 1 \$386 0 \$8 LACLEDE 0 \$0 257 \$118,946 31 \$4,606 2 \$1,063 4 \$3,319 LAFAYETTE 0 \$0 62 \$18,293 39 \$1,969 5 \$1,443 1 \$386 LAWRENCE 8 \$67 65 \$14,215 45 \$3,869 1 \$392 0 \$6 LEWIS 0 \$0 \$0 \$4,344 2 \$82 0 \$0 \$6 LINCOLN 0 \$0 80 \$20,580 10 \$1,079 2 \$487 0 \$6											T -
KNOX 0 \$0 25 \$4,312 0 \$0 1 \$386 0 \$1 LACLEDE 0 \$0 257 \$118,946 31 \$4,606 2 \$1,063 4 \$3,316 LAFAYETTE 0 \$0 62 \$18,293 39 \$1,969 5 \$1,443 1 \$386 LAWRENCE 8 \$67 65 \$14,215 45 \$3,869 1 \$392 0 \$8 LEWIS 0 \$0 \$0 \$15 \$4,344 2 \$82 0 \$0 0 \$8 LINCOLN 0 \$0 80 \$20,580 10 \$1,079 2 \$487 0 \$8											
ACLEDE 0 \$0 \$257 \$118,946 31 \$4,606 2 \$1,063 4 \$3,315 AFAYETTE 0 \$0 \$0 62 \$18,293 39 \$1,969 5 \$1,443 1 \$386 AWRENCE 8 \$67 65 \$14,215 45 \$3,869 1 \$392 0 \$5 LEWIS 0 \$0 \$0 15 \$4,344 2 \$82 0 \$0 0 \$0 0 \$5 LINCOLN 0 \$0 80 \$20,580 10 \$1,079 2 \$487 0 \$5											\$0
AFAYETTE 0 \$0 62 \$18,293 39 \$1,969 5 \$1,443 1 \$384. AWRENCE 8 \$67 65 \$14,215 45 \$3,869 1 \$392 0 \$1 LEWIS 0 \$0 15 \$4,344 2 \$82 0 \$0 0 0 \$0 \$1 LINCOLN 0 \$0 80 \$20,580 10 \$1,079 2 \$487 0 \$1						·					
AWRENCE 8 \$67 65 \$14,215 45 \$3,869 1 \$392 0 \$1 LEWIS 0 \$0 15 \$4,344 2 \$82 0 \$0 0 \$1 LINCOLN 0 \$0 80 \$20,580 10 \$1,079 2 \$487 0 \$1											
_EWIS 0 \$0 15 \$4,344 2 \$82 0 \$0 0 \$0 5 0 \$1 0 0 \$1 0 0 0 \$1 0 0 0 0 0 0 0 0 0		-									
LINCOLN 0 \$0 80 \$20,580 10 \$1,079 2 \$487 0 \$1		+									\$0
	_								+ -		\$0
וואר בי ווואר בי	LINN	0	\$0		\$11,617	4	\$1,079				\$286

NOTE: COUNTY REPRESENTS WHERE THE RECIPIENT LIVES, NOT NECESSARILY WHERE THE SERVICE WAS PROVIDED; BUY-IN PREMIUM RECIPIENTS ARE NOT INCLUDED IN THE TOTAL.

			PHYSICIA	N RELATED				IN-HOME	SERVICES	
	CASE MA RECIPIENTS	NAGEMENT PAYMENTS	FED QUAL F RECIPIENTS	HEALTH CARE PAYMENTS	PSYCHOL RECIPIENTS	OGIST SVCS PAYMENTS	_	PAYMENTS	ADULT D RECIPIENTS	AY HEALTH PAYMENTS
LIVINGSTON	0	\$0	56	\$17,465	13	\$350	2	\$982	15	\$12,258
MCDONALD	13	\$132	35	\$12,483	17	\$1,857	3	\$548	0	\$0
MACON	0	\$0	50	\$9,551	2	\$161	0	\$0	0	\$0
MADISON	0	\$0	43	\$9,800	46	\$6,149	1	\$77	0	\$0
MARIES	0	\$0	6	\$2,423	15	\$275	0	\$0	3	\$4,133
MARION	0	\$0	98	\$27,174	10	-\$229	1	\$540	0	\$0
MERCER	0	\$0	3	\$630	0	\$0	0	\$0	0	\$0
MILLER	0	\$0	48	\$14,548	22	\$1,242	1	\$313	0	\$0
MISSISSIPPI	1	\$40	32	\$8,930	2	\$1	1	\$309	1	\$1,369
MONITEAU	0	\$0	42	\$15,218	11	\$1,403	1	\$157	1	\$1,496
MONROE	0	\$0	13	\$2,558	1	\$222	0	\$0		\$0
MONTGOMERY	0	\$0	36	\$11,406	13	\$606	0	\$0		\$0
MORGAN	0	\$0	78	\$19,097	30	\$991	3	\$1,539	0	\$0
NEW MADRID	0	\$0	54	\$11,941	4	\$130	3	\$761	2	\$1,237
NEWTON	0	\$0	96	\$22,662	62	\$4,995	5	\$1,204	0	\$0
NODAWAY	0	\$0	23	\$6,134	11	\$955	0	\$0		\$0
OREGON	8	\$112	34	\$5,287	4	\$502	2	\$706	0	\$0
OSAGE	0	\$0	18	\$6,365	12	\$185	0	\$0		\$0
OZARK	0	\$0	43	\$7,509	8	\$408	1	\$470	0	\$0
PEMISCOT	2	\$17	14	\$3,274	4	\$130		\$4,055	0	\$0
PERRY	2	\$17	29	\$6,399	26	\$1,033	2	\$709	0	\$0
PETTIS	0	\$0	190	\$43,418	71	\$3,868		\$1,872	0	\$0
PHELPS	0	\$0	132	\$33,777	56	\$5,319		\$6,281	12	\$14,853
PIKE	0	\$0	36	\$11,744	4	\$1,004	3	\$1,408	0	\$0
PLATTE	0	\$0	61	\$14,616	51	\$1,564	2	\$2,112	0	\$0
POLK	0	\$0	112	\$31,955	79	\$9,354	2	\$783	8	\$11,693
PULASKI	0	\$0	83	\$24,334	16	\$1,805	5	\$780	7	\$7,351
PUTMAN RALLS	0	\$0	8 17	\$1,727 \$0,007	1 	\$105	1	\$734	0	\$0 \$0
RANDOLPH	0	\$0 \$0	71	\$6,267 \$24,582	38	\$313 \$2,154	<u>0</u>	\$0 \$1,577	0	\$0 \$0
RAY	0	\$0	27	\$8,553	9	\$587	1	\$1,377	0	\$0 \$0
REYNOLDS	0	\$0	78	\$19,748	11	\$226	1	\$478	0	\$0
RIPLEY	0	\$0		\$28,264		\$214	7	\$1,256	_	\$252
ST. CHARLES	2	\$304	189	\$48,792		\$6,463		\$6,843		\$20,355
ST. CLAIR	0	\$0		\$9,986		\$668		\$0,043		\$0
ST. FRANCOIS	0	\$0		\$40,515		\$13,957		\$13,553		\$27,393
STE.GENEVIEVE	0	\$0		\$3,340		\$407		\$442	1	\$1,363
ST. LOUIS COUNTY	39	\$2,383	1,520	\$366,928		\$32,348		\$25,886		\$483,737
SALINE	0	\$0	54	\$16,735		\$4,259		\$1,352	0	\$0
SCHUYLER	0	\$0	7	\$1,435		\$375		\$0	0	\$0
SCOTLAND	0	\$0	7	\$554	1	\$39	0	\$0	0	\$0
SCOTT	3	\$25	193	\$54,382	55	\$2,426		\$4,466		\$16,146
SHANNON	0	\$0	38	\$8,805	7	\$2,931	1	\$1,041	0	\$0
SHELBY	0	\$0	13	\$7,563	1	\$300	0	\$0	0	\$0
STODDARD	0	\$0	70	\$24,110	27	\$1,399	5	\$1,026	1	\$1,280
STONE	0	\$0	44	\$10,389	24	\$1,370	2	\$837	1	\$1,395
SULLIVAN	0	\$0	36	\$9,897	4	\$47	1	\$231	0	\$0
TANEY	0	\$0	105	\$24,852	71	\$4,975	3	\$1,817	18	\$17,559
TEXAS	0	\$0	76	\$18,448	17	\$3,524	1	\$157	0	\$0
VERNON	0	\$0		\$17,587	103	\$7,169	0	\$0	3	\$3,185
WARREN	0	\$0	72	\$16,588	5	\$116	3	\$871	0	\$0
WASHINGTON	0	\$0	95	\$18,858	22	\$430	9	\$3,485	1	\$824
WAYNE	0	\$0	59	\$17,197	7	\$220	3	\$1,993	1	\$1,239
WEBSTER	0	\$0	122	\$23,887	32	\$2,999	6	\$1,822	6	\$5,920
WORTH	0	\$0	0	\$0	0	\$0	0	\$0	0	\$0
WRIGHT	4	\$76	111	\$25,961	54	\$4,546	1	\$862	0	\$0
ST. LOUIS CITY	41	\$5,686	2,647	\$660,676	241	\$15,080	65	\$27,949	330	\$310,418
INVALID COUNTY	2	\$304	60	\$15,097	8	\$675	1	\$1,283	0	\$0

					IN-HOME	SERVICES				
		BLED WAIVER		NAL CARE	AIDS	WAIVER		DIS WAIVER		ING WAIVER
OTATE TOTAL	RECIPIENTS		RECIPIENTS		RECIPIENTS		RECIPIENTS	-	RECIPIENTS	
STATE TOTAL	9,647	\$4,678,323	50,255	\$55,970,655	45	\$190,096		\$1,354,722		\$453,116
ADAIR	56	\$25,020	158	\$107,563	0	\$0		\$0		\$0
ANDREW	14	\$2,340	43	\$42,521	0	\$0		\$0		\$0 \$0
ATCHISON AUDRAIN	15	\$4,920	35	\$30,411	0	\$0 \$0		\$0		\$0
BARRY	40 17	\$12,313	124 169	\$93,018	0	\$0 \$0		\$0	0	\$0
BARTON	6	\$9,753 \$508	66	\$139,218 \$55,240	0	\$0 \$0		\$13,761 \$0		\$273
BATES	33	\$6,884	129	\$104,539	0	\$0 \$0		\$15,650		\$2,085
BENTON	57	\$13,205	230	\$219,746	0	\$0 \$0		\$15,650		\$2,000
BOLLINGER	46	\$16,300	247	\$187,366	0	\$0 \$0		\$5,420		\$2,373
BOONE	87	\$38,917	437	\$377,541	0	\$0 \$0		\$58,277	11	\$15,849
BUCHANAN	132	\$39,267	573	\$534,230	0	\$0		\$14,098		\$5,622
BUTLER	284	\$105,636	1,046	\$932,177	0	\$0 \$0		\$0		\$734
CALDWELL	12	\$3,951	24	\$22,936	0	\$0 \$0		\$0		\$2,407
CALLAWAY	22	\$7,549	119	\$78,125	0	\$0		\$12,922		\$687
CAMDEN	32	\$12,387	112	\$68,766	0	\$0		\$5,159		\$0
CAPE GIRARDEAU	186	\$88,352	608	\$539,134	0	\$0		\$26,690		\$463
CARROLL	20	\$2,940	52	\$37,641	0	\$0		\$4,040		\$2,701
CARTER	81	\$24,245	237	\$225,614	0	\$0		\$0		\$0
CASS	74	\$25,252	268	\$281,855	1	\$7,964	2	\$28,477	5	\$5,390
CEDAR	42	\$10,289	162	\$102,357	0	\$0		\$0		\$0
CHARITON	25	\$4,883	54	\$48,882	0	\$0		\$0		\$0
CHRISTIAN	26	\$14,183	282	\$186,661	0	\$0		\$10,101	3	\$1,697
CLARK	22	\$3,993	41	\$28,724	0	\$0		\$0		\$0
CLAY	82	\$27,988	674	\$708,391	0	\$0		\$19,790		\$6,894
CLINTON	12	\$2,966	62	\$52,609	0	\$0		\$0	1	\$988
COLE	45	\$16,021	202	\$149,014	0	\$0		\$10,886		\$2,962
COOPER	23	\$9,462	58	\$45,586	0	\$0	0	\$0	0	\$0
CRAWFORD	71	\$24,840	350	\$285,652	0	\$0	1	\$6,169	2	\$16,392
DADE	0	\$0	29	\$18,002	0	\$0	2	\$11,756	0	\$0
DALLAS	20	\$11,598	154	\$113,658	0	\$0	1	\$11,555	0	\$0
DAVIESS	13	\$2,181	28	\$15,841	0	\$0	0	\$0	0	\$0
DEKALB	23	\$4,153	83	\$50,099	0	\$0	1	\$3,730	0	\$0
DENT	83	\$31,257	340	\$307,263	0	\$0	1	\$13,909	0	\$0
DOUGLAS	12	\$3,303	97	\$68,601	0	\$0	0	\$0	4	\$3,641
DUNKLIN	371	\$120,260	1,216	\$1,273,592	0	\$0	0	\$0	5	\$3,739
FRANKLIN	53	\$32,105	428	\$400,536	0	\$0	1	\$13,831	7	\$7,193
GASCONADE	23	\$6,931	81	\$56,359	0	\$0	0	\$0	0	\$0
GENTRY	15	\$3,509	21	\$15,024	0	\$0	0	\$0	0	\$0
GREENE	84	\$31,210		\$916,659	0	\$0		\$45,348	9	\$11,428
GRUNDY	36	\$7,476	37	\$29,234	0	\$0		\$0		\$0
HARRISON	17	\$2,758	48	\$33,084	0	\$0		·		\$0
HENRY	72	\$15,825	264	\$172,938	0	\$0		\$4,066		\$5,209
HICKORY	33	\$6,732	78	\$66,036	0	\$0		\$0		\$1,134
HOLT	10	\$1,875	21	\$21,510	0	\$0		\$0		\$1,125
HOWARD	4	\$1,040	42	\$37,501	0	\$0		·		\$0
HOWELL	43	\$21,912	439	\$309,746		\$0		\$30,355		\$2,621
IRON	71	\$17,200	290	\$254,170		\$0		\$0		\$0
JACKSON	833	\$376,760		\$7,030,519		\$4,147	19	\$194,281	49	\$67,530
JASPER	55	\$26,796	706	\$547,863	0	\$0		\$0		\$415
JEFFERSON	117	\$74,348	1,011	\$956,294	0	\$0		\$88,195		\$13,505
JOHNSON	38	\$12,544	174	\$157,716		\$0		\$23,435		\$10,187
KNOX	9	\$3,255	59	\$26,209	0	\$0		\$0		\$0
LACLEDE	75	\$24,456	260	\$148,763		\$0		\$0		\$2,380
LAFAYETTE	32	\$7,745	150	\$145,085		\$0		\$26,970		\$1,115
LAWRENCE	18	\$9,853	179	\$137,129		\$0		\$0		\$2,199
LEWIS	22	\$4,175		\$16,022	0	\$0		* -		\$0
LINCOLN	57	\$25,115	292	\$243,252	0	\$0		\$55,686		\$1,397
LINN	48	\$9,466	75	\$44,633	0	\$0	0	\$0	0	\$0

NOTE: COUNTY REPRESENTS WHERE THE RECIPIENT LIVES, NOT NECESSARILY WHERE THE SERVICE WAS PROVIDED; BUY-IN PREMIUM RECIPIENTS ARE NOT INCLUDED IN THE TOTAL.

					IN-HOME	SERVICES				
	AGED & DISA RECIPIENTS	ABLED WAIVER PAYMENTS	PERSON RECIPIENTS	NAL CARE PAYMENTS		WAIVER PAYMENTS		DIS WAIVER PAYMENTS		ING WAIVER PAYMENTS
LIVINGSTON	34	\$11,194	104	\$52,061	0	\$0		\$0		\$3,015
MCDONALD	7	\$1,334	106	\$84,886	0	\$0	0	\$0		\$0
MACON	36	\$10,276	85	\$58,255	0	\$0	1	\$3,444	0	\$0
MADISON	89	\$25,780	258	\$206,386	0	\$0	2	\$19,408	1	\$214
MARIES	14	\$3,158	41	\$28,465	0	\$0	0	\$0	1	\$370
MARION	100	\$26,547	310	\$213,448	0	\$0	2	\$17,182	2	\$970
MERCER	4	\$1,019	12	\$7,470	0	\$0	0	\$0	0	\$0
MILLER	39	\$10,046	117	\$69,761	0	\$0	0	\$0		\$3,798
MISSISSIPPI	188	\$75,879	442	\$465,734	0	\$0	0	\$0	0	\$0
MONITEAU	10	\$2,048	27	\$18,387	0	\$0	0	\$0		\$1,709
MONROE	19	\$5,284	74	\$48,646	0	\$0		\$13,345	0	\$0
MONTGOMERY	16	\$3,297	36	\$32,700	0	\$0		\$0		\$1,156
MORGAN	41	\$12,937	119	\$66,864		\$0		\$8,116	0	\$0
NEW MADRID	179	\$89,815	570	\$610,080		\$0		\$12,168	_	\$174
NEWTON	28	\$12,594	258	\$210,831	0	\$0		\$2,550		\$6,074
NODAWAY	17	\$4,606	65	\$44,595		\$0		\$0		\$5,346
OREGON	12	\$5,463	169	\$128,887	0	\$0		\$0		\$3,534
OSAGE	8	\$2,502	35	\$24,427	0	\$0 \$0		\$0		ψ3,33 4 \$0
OZARK	7	\$1,879	61	\$40,313		φ 0		\$0		\$0
PEMISCOT	312	\$107,622	858	\$981,694		\$0 \$0	0	\$0		\$0 \$0
PERRY	60	\$24,728	135	\$105,118	_	\$0 \$0	1	\$26,279	1	\$1,216
PETTIS	101	\$32,175	465	\$418,752	0	\$0 \$0	3	\$28,064	4	\$8,817
PHELPS	97	\$31,829	343	\$239,337	0	\$0 \$0	1	\$9,745		\$872
PIKE	38	\$12,822	127	\$115,034		\$0 \$0	1	\$7,760		\$384
PLATTE	12	\$4,325	172	\$165,808		\$0 \$0		\$9,496		\$468
POLK	13	\$2,599	241	\$165,606		\$0 \$0		\$9,496 \$0		\$400
PULASKI	54	\$2,599 \$24,115	170	\$141,212	0	\$0 \$0	0	\$9,685	1	 \$471
PUTMAN	25	\$4,500	32	\$22,364		\$0 \$0	0	\$9,065		\$0
RALLS	15	\$4,300	48	\$42,178		\$0 \$0	0	\$0 \$0		 \$188
RANDOLPH	94		260			\$0 \$0	0	\$0 \$0		\$100
RAY	18	\$26,398 \$3,701	92	\$203,323 \$80.560		\$87	0	\$0 \$0		\$224
REYNOLDS	67	\$32,009	216	\$199,883		\$07 \$0	·	\$0 \$0		\$224 \$0
RIPLEY	207	\$82,268		\$555,617	_	\$0 \$0		\$0 \$0		\$0 \$0
ST. CHARLES	95	\$76,469			0	\$0 \$0	·	\$61,908		* -
	33			\$672,891		\$0 \$0				\$33,423
ST. CLAIR		\$8,069		\$76,153		\$0		\$0		\$1,145
ST. FRANCOIS	268	\$116,675		\$868,202		\$0 \$0		\$0		\$7,864
STE.GENEVIEVE	33	\$10,991	108	\$92,435				\$0		\$1,430
ST. LOUIS COUNTY	1,250	\$1,063,465		\$12,627,298		\$7,349		\$252,121	92	\$97,359
SALINE SCHUYLER	48	\$12,282		\$143,843		\$0		\$0		\$1,499
	11	\$3,517	23	\$12,435 \$44,533		\$0		\$0		\$0
SCOTLAND	9	\$1,855		\$11,522 \$040,773		\$0		\$0 \$24.645		\$0
SCOTT	344	\$167,494		\$918,773		\$0 \$0		\$31,615		\$4,128
SHANNON	5	\$761	138	\$126,288 \$10,133		\$0		\$0		\$0 \$0
SHELBY	16	\$5,664	35	\$19,133		\$0		\$14,841	0	
STODDARD	206	\$86,647	614	\$556,505		\$0		\$0		\$3,519
STONE	9	\$8,821	112	\$78,687		\$0		\$14,690		\$302
SULLIVAN	13	\$4,987	40	\$24,734		\$0		\$0		\$0
TANEY	31	\$17,977	225	\$165,784		\$0		\$2,288		\$2,426
TEXAS	14	\$4,194	222	\$183,159		\$0		\$0		\$2,007
VERNON	41	\$9,521	227	\$175,185		\$0		\$0		\$847
WARREN	34	\$7,789		\$109,189		\$0		\$21,462	0	\$0
WASHINGTON	148	\$44,415		\$520,173		\$0		\$0		\$800
WAYNE	120	\$58,113		\$447,898		\$0		\$12,477	0	\$0
WEBSTER	22	\$11,460		\$128,086		\$0		\$0		\$353
WORTH	3	\$605		\$3,060		\$0		\$0		\$0
WRIGHT	18	\$1,510		\$113,083		\$0		\$0		\$707
ST. LOUIS CITY	1,066	\$805,747	9,013	\$12,760,841	35	\$170,549		\$21,521	55	\$53,770
INVALID COUNTY	0	\$0	11	\$12,418	0	\$0	0	\$0	0	\$0

				REI	HAB AND SPE	CIALTY SERVI	CES			
	AUDIOLO	OGY SVCS	OPTOME	TRIC SVCS		IEDICAL EQUIP		NCE SVCS	REHAE	3 CENTER
	RECIPIENTS		RECIPIENTS		RECIPIENTS	-	RECIPIENTS		RECIPIENTS	
STATE TOTAL	200	\$22,220	7,499	\$405,038	22,139	\$4,229,683		\$4,536,267	160	\$33,771
ADAIR	5	\$541	62	\$3,656	168	\$27,734		\$22,392		\$0
ANDREW	1	\$5	21	\$767	48	\$6,476		\$4,135	1	\$375
ATCHISON	0	\$0	3	\$349	22	\$846	_	\$1,851	0	\$0
AUDRAIN	1	\$10	41	\$2,015	158	\$50,792	35	\$12,678	1	\$244
BARRY	0	\$0	54	\$2,765	171	\$38,510		\$44,524	1	\$19
BARTON	0	\$0 \$0	22	\$1,098 \$1,740	48 97	\$18,462	16	\$8,152	0	\$0 \$0
BATES BENTON	0	\$0 \$0	36 39	\$1,740 \$1,655	132	\$12,620		\$25,451		\$0
BOLLINGER	0	\$0 \$0	66	\$2,790	132	\$13,688 \$20,163		\$42,966 \$8,382		\$0
BOONE	2	\$19	165	\$7,358	391	\$20,103		\$26,388	_	\$0
BUCHANAN	0	-\$35	111	\$6,628	463	\$59,811	133	\$45,723		\$26
BUTLER	5	\$171	115	\$5,979	408	\$69,520		\$123,892		\$0
CALDWELL	0	\$0	110	\$428	35	\$3,584		\$10,041	0	\$0
CALLAWAY	1	\$480	46	\$2,908	148	\$11,423		\$19,379		\$0
CAMDEN	3	\$422	40	\$2,962	169	\$28,522	42	\$18,561	0	\$0
CAPE GIRARDEAU	4	\$59	116	\$5,862	344	\$61,055		\$39,744		\$79
CARROLL	0	\$0	21	\$1,072	43	\$5,412		\$12,631	0	\$0
CARTER	2	\$26	15	\$1,175	72	\$7,756		\$9,859	0	\$0
CASS	1	\$10	57	\$3,322	183	\$30,057	89	\$39,697	2	\$1,260
CEDAR	3	\$62	29	\$1,673	88	\$31,157	25	\$20,777	0	\$0
CHARITON	0	\$0	9	\$512	43	\$3,351	9	\$5,255	0	\$0
CHRISTIAN	3	\$48	75	\$5,179	182	\$34,523	48	\$25,671	7	\$1,772
CLARK	1	\$27	13	\$710	32	\$1,540	5	\$4,020	0	\$0
CLAY	0	-\$59	156	\$7,231	385	\$106,211	208	\$74,104	4	\$1,047
CLINTON	0	\$0	20	\$716	52	\$11,326	30	\$12,994	0	\$0
COLE	3	\$31	61	\$2,705	207	\$20,648	82	\$32,257	0	\$0
COOPER	0	\$0	46	\$2,435	72	\$9,135	23	\$12,107	0	\$0
CRAWFORD	0	-\$10	62	\$3,086	171	\$21,353	73	\$47,391	0	\$0
DADE	1	\$480	20	\$1,236	35	\$5,847	14	\$6,792	0	\$0
DALLAS	0	\$0	42	\$2,180	98	\$11,081	40	\$24,976	0	\$0
DAVIESS	0	\$0	12	\$737	41	\$6,681	14	\$7,154	0	\$0
DEKALB	0	\$0		\$1,138		\$4,523		\$7,664		\$0
DENT	1	\$33	35	\$1,634	184	\$33,810		\$50,850	_	\$0
DOUGLAS	2	\$43	37	\$2,485	111	\$14,093		\$14,351	0	\$0
DUNKLIN	5	\$498	184	\$7,651	459	\$43,987	169	\$89,302		\$0
FRANKLIN	0	\$0	81	\$4,118	290	\$49,111	168	\$69,017		\$594
GASCONADE	1	\$42	16	\$1,194	70	\$16,510		\$16,848		\$228
GENTRY	0	\$0		\$341	43	\$6,264		\$8,895		\$0.503
GREENE	20	\$486	332	\$20,291	935	\$242,481		\$199,977		\$2,587
GRUNDY HARRISON	0	\$0 \$495	19 14	\$962 \$659	66 66	\$5,616 \$4,505		\$22,382 \$1,672		\$0 \$0
HENRY	2	\$495 \$17	23	\$1,200	142	\$4,505 \$18,923		\$33,809		\$0
HICKORY	1	\$50	17	\$2,430	55	\$4,716		\$5,436		\$0
HOLT	'	\$30 \$13	6	\$2,430	19	\$2,340		\$3,430		\$0
HOWARD	0	\$0	12	\$701	47	\$2,540 \$4,501	11	\$11,778	ł	\$0
HOWELL	2	φ0 \$19	73	\$4,435	359	\$50,725		\$85,419		\$0
IRON	3	\$67	23	\$1,185	152	\$45,060		\$56,857		\$47
JACKSON	12	\$10,653	509	\$28,944	1,772	\$400,390		\$488,046		\$14,091
JASPER	4	\$82	242	\$15,769	604	\$109,997	184	\$69,487		\$425
JEFFERSON	3	\$530	192	\$10,749	461	\$123,966		\$94,252		\$0
JOHNSON	2	\$30	53	\$3,700	112	\$33,625		\$43,371	1	\$16
KNOX	1	\$10	8	\$435	30	\$1,811		\$2,663	0	\$0
LACLEDE	1	\$10	85	\$4,858	172	\$36,526		\$70,876		\$0
LAFAYETTE	0	-\$10	40	\$1,708	138	\$16,375	53	\$25,631	0	\$0
LAWRENCE	3	\$61	92	\$5,306	180	\$42,197		\$35,915		\$375
LEWIS	3	\$40	19	\$618	57	\$4,666		\$3,573		\$C
LINCOLN	0	\$0	68	\$3,303	182	\$33,153	75	\$31,900	0	\$0
LINN	0	\$0		\$792	68	\$6,221		\$10,501	0	\$0

NOTE: COUNTY REPRESENTS WHERE THE RECIPIENT LIVES, NOT NECESSARILY WHERE THE SERVICE WAS PROVIDED; BUY-IN PREMIUM RECIPIENTS ARE NOT INCLUDED IN THE TOTAL.

	1			REI	HAB AND SPE	CIALTY SERVI	CES			
	AUDIOL	OGY SVCS	OPTOME	TRIC SVCS		EDICAL EQUIP	AMBULA	NCE SVCS	REHAE	3 CENTER
	RECIPIENTS		RECIPIENTS		RECIPIENTS		RECIPIENTS		RECIPIENTS	
LIVINGSTON	0	\$0	38	\$2,276		\$10,189	20	\$9,572	0	\$0
MCDONALD	1	\$5	21	\$2,020	91	\$18,813	23	\$15,440	0	\$0
MACON	0	\$0	30	\$1,225		\$29,775	8	\$6,714	0	\$0
MADISON	2	\$520	37	\$945		\$13,915	56	\$26,206	0	\$0
MARIES	0	\$0	12	\$675		\$3,071	13	\$11,412	0	\$0
MARION	3	\$26	89	\$4,628	274	\$29,571	82	\$30,395	1	\$112
MERCER	0	\$0	3	\$106		\$889	7	\$2,903	0	\$0
MILLER	0	\$0	44	\$2,147	158	\$31,855	25	\$12,392	0	\$0
MISSISSIPPI	1	\$150	51	\$2,085	170	\$23,370	36	\$14,155	0	\$0
MONITEAU	0	\$0	24	\$1,116		\$4,312	15	\$4,409	0	\$0
MONROE	0	\$0	14	\$363	60	\$5,497	12	\$6,472	0	\$0 \$0
MONTGOMERY	0	\$0	14	\$612	61	\$6,184	27	\$12,882	0	\$0 \$0
MORGAN	0	\$0	63	\$3,047	140	\$28,912	55	\$37,201	0	\$0
NEW MADRID	1	\$16	57	\$3,288	207	\$43,601	77	\$36,388	4	\$356
NEWTON	5	\$104	71	\$4,660	230	\$28,425	115	\$45,482	0	\$0
NODAWAY	0	\$0	19	\$1,090	51	\$5,391	25	\$10,968	0	\$0
OREGON	4	\$43	27	\$1,923	117	\$12,023	49	\$28,319	2	\$105
OSAGE OZARK	0	\$0 \$0	10	\$537	32 50	\$3,076	15 16	\$9,005	0	\$59 \$0
PEMISCOT		\$0 \$0	25	\$1,387		\$7,178		\$13,165 \$43,206		\$0 \$0
PERRY	0	\$0 \$0	83	\$5,185 \$4,000		\$34,576	83	+ -,	0	\$0 \$0
	0	\$0 \$480	24 109	\$1,609	96	\$11,490	48	\$26,031	0	
PETTIS	1	*		\$7,373	254	\$30,242	118	\$57,173	1	\$385
PHELPS	2	\$44	60	\$2,901	278	\$42,079	60	\$22,266	0	\$0
PIKE	1	\$6	71	\$3,152	125	\$15,200	21	\$15,545	0	\$0
PLATTE	2	\$11	48	\$2,252	95	\$11,666	54	\$11,030	2	\$393
POLK	1	\$10	58	\$2,900	198	\$35,027	68	\$55,363 \$50,500	2	\$281
PULASKI	1	\$10	52	\$3,648	142	\$32,117	58	\$52,508	0	\$0
PUTMAN RALLS	0 2	\$0 \$14	10	\$701	36	\$8,614	2	\$490	0	\$0 \$0
	0	\$11	13	\$759	46	\$3,500	12 67	\$3,403	0	\$0 \$0
RANDOLPH RAY	1	\$0 \$85	23 22	\$1,194 \$673	238 68	\$29,735 \$5,881	34	\$37,512 \$16.619	0	\$0 \$0
REYNOLDS	1	\$510	8	\$480	82	\$14,084	21	\$10,019	1	\$27
RIPLEY	0			\$2,556		\$26,579		\$54,668	0	\$0
ST. CHARLES	2	\$21	120	\$5,740		\$99,558		\$73,330		\$72
ST. CHARLES	0	\$0		\$614		\$7,060		\$13,561	0	\$0 \$0
ST. FRANCOIS	10			\$7,529		\$139,999		\$113,783	_	\$415
STE.GENEVIEVE	10	\$1,960	21	\$1,566		\$3,810		\$12,607	0	\$415
ST. LOUIS COUNTY	22	\$295	791	\$40,100		\$533,987	1,362	\$413,787	13	\$3,562
SALINE	5	\$39		\$2,504	· · · · · ·	\$23,466	40	\$14,896	0	\$0,502
SCHUYLER	0	\$0		\$439		\$2,542	40	\$3,551	0	\$0
SCOTLAND	1	\$25		\$527	21	\$3,206	'	\$71	0	\$0
SCOTEAND	0	\$0		\$6,859		\$34,928		\$52,222	7	\$674
SHANNON	1	\$19		\$896		\$16,115		\$22,271	0	\$074
SHELBY	1	\$7	17	\$742		\$5,960		\$1,728	1	\$440
STODDARD	6	\$1,135	80	\$3,834		\$57,089		\$44,650	0	\$0
STODBARD	2	\$517	37	\$2,201	130	\$37,009	43	\$22,874	0	\$0
SULLIVAN	0	\$0		\$1,089		\$2,992	16	\$6,016		\$0
TANEY	1	\$48		\$7,009		\$49,050		\$37,144	0	\$0 \$0
TEXAS	2	\$23		\$2,842		\$53,695	23	\$22,840		\$0
VERNON	0	\$0		\$3,080		\$12,139		\$20,394	1	\$75
WARREN	1	\$7	31	\$1,662		\$22,314		\$17,990	•	\$0
WASHINGTON	1	\$10		\$1,892		\$56,155		\$33,638	0	\$0
WAYNE	0	\$0		\$2,079		\$14,993		\$29,356	0	\$0
WEBSTER	2	\$490	48	\$2,496		\$27,164	35	\$9,567	0	\$0 \$0
WORTH	0	\$0		Ψ <u>2,</u> 438		\$291	1	\$397	0	\$0
WRIGHT	0	\$0		\$2,706		\$26,067	49	\$48,066	0	\$0
ST. LOUIS CITY	6	\$88		\$26,924		\$219,889		\$407,006	9	\$3,629
INVALID COUNTY	0			\$390		Ψ213,863 \$857	49	\$29,651	0	\$0
	,	ΨΟ	٥	ψυθυ		ψυστ	73	Ψ23,001	U	ΨΟ

				REH	HAB AND SPE	CIALTY SERVI	CES			
	_	SPICE	_	RG TRANS	NON-PA	ART PROV	COMP D	DAY REHAB		SE MGMT
OTATE TOTAL	RECIPIENTS					PAYMENTS		PAYMENTS		PAYMENTS
STATE TOTAL ADAIR	1,731	\$6,457,713	939,332 3,838	\$3,368,678	104 0	\$4,883 \$0	0	\$0 \$0		\$2,142 \$0
ANDREW	6	\$3,085 \$14,897	1,739	\$17,980 \$6,519	0	\$0 \$0	0	\$0		\$0
ATCHISON	2	\$6.726	651	\$3,453	1	 \$15	0	\$0		\$0
AUDRAIN	7	\$23,183	4,211	\$17,027	0	\$0	0	\$0		\$0
BARRY	12	\$47,773	7,225	\$26,928	0	\$0 \$0	0	\$0		\$20
BARTON	2	\$5,495	2,376	\$9,482	0	\$0	0	\$0		\$322
BATES	20	\$73,725	2,672	\$11,365	0	\$0	0	\$0		\$0
BENTON	14	\$59,824	3,410	\$18,303	0	\$0	0	\$0		\$0
BOLLINGER	3	\$14,375	2,651	\$12,920	0	\$0	0	\$0		\$0
BOONE	26	\$93,791	19,350	\$74,098	1	\$5	0	\$0		\$9
BUCHANAN	31	\$134,456	16,105	\$65,451	0	\$0	0	\$0		\$0
BUTLER	13	\$44,615	11,400	\$58,191	5	\$141	0	\$0	0	\$0
CALDWELL	5	\$14,469	1,296	\$4,526	0	\$0	0	\$0	0	\$0
CALLAWAY	12	\$43,520	6,265	\$22,943	0	\$0	0	\$0		\$0
CAMDEN	7	\$23,466	6,184	\$20,970	0	\$0	0	\$0	0	\$0
CAPE GIRARDEAU	23	\$81,905	11,466	\$48,882	0	\$0	0	\$0	0	\$0
CARROLL	6	\$20,944	1,337	\$6,460	0	\$0	0	\$0	0	\$0
CARTER	0	\$0	1,647	\$8,696	1	\$7	0	\$0	0	\$0
CASS	38	\$141,363	12,031	\$23,098	0	\$0	0	\$0	0	\$0
CEDAR	9	\$32,952	3,017	\$13,710	0	\$0	0	\$0	0	\$0
CHARITON	5	\$8,390	1,154	\$6,201	0	\$0	0	\$0	0	\$0
CHRISTIAN	16	\$61,998	11,469	\$32,021	0	\$0	0	\$0	0	\$0
CLARK	1	\$1,166	1,134	\$4,323	0	\$0	0	\$0	0	\$0
CLAY	52	\$167,011	24,175	\$49,612	3	\$175	0	\$0	1	\$43
CLINTON	6	\$27,509	2,519	\$8,477	0	\$0	0	\$0	0	\$0
COLE	14	\$46,749	10,016	\$34,707	1	\$5	0	\$0		\$0
COOPER	4	\$32,480	2,545	\$10,940	0	\$0	0	\$0	0	\$0
CRAWFORD	2	\$4,403	5,258	\$23,350	1	\$28	0	\$0	0	\$0
DADE	1	\$21,327	1,339	\$5,667	0	\$0	0	\$0		\$0
DALLAS	16	\$70,464	3,301	\$15,362	0	\$0		\$0		\$0
DAVIESS	3	\$8,108	1,405	\$4,551	0	\$0		\$0		\$0
DEKALB	3	\$5,185	1,252	\$6,995		\$0	_	+ 5	Ŭ	\$0
DENT	3	\$5,608	3,453	\$18,091	0	\$0		\$0		\$0
DOUGLAS	8	\$32,450	3,012	\$13,321	0	\$0		\$0		\$0
DUNKLIN	21	\$92,224	9,981	\$52,583	1	\$15		\$0		\$0
FRANKLIN	32	\$98,925	14,236	\$41,724	0	\$0		\$0		\$75
GASCONADE	3	\$5,571	2,173	\$9,634	0	\$0		\$0		\$0
GENTRY	2	\$10,982	1,040	\$5,173	0	\$0		\$0		\$0
GREENE GRUNDY	110	\$403,814	45,445 1,791	\$184,539 \$9,606	2	\$21 \$22	0	\$0 \$0		\$385
HARRISON	6	\$15,128 \$15,635	1,791	\$7,055	0	\$22 \$0	_	\$0		\$0 \$0
HENRY	20	\$63,260	4,210	\$20,306	0	\$0 \$0		\$0		\$103
HICKORY	3	\$8,620	1,643	\$7,580	0	\$0 \$0		\$0		\$103
HOLT	5	\$12,984	584	\$2,697	0	\$0 \$0		\$0		\$0
HOWARD	2	\$4,352	1,535	\$6,621	0	\$0 \$0		\$0		\$0
HOWELL	11	\$34,565	9,875	\$46,628	1	\$5		\$0		\$0
IRON	4	\$26,416	2,624	\$16,206	0	\$0 \$0		\$0		\$0
JACKSON	147	\$649,073	121,857	\$272,694	1	\$11	0	\$0		\$168
JASPER	26	\$106,937	23,883	\$85,419	12	\$238	_	\$0		\$66
JEFFERSON	56	\$191,560	27,392	\$81,315	5	\$404		\$0		\$593
JOHNSON	14	\$51,432	5,611	\$13,112	0	\$0		\$0		\$0
KNOX	1	\$1,832	598	\$2,851	0	\$0		\$0		\$0
LACLEDE	11	\$32,810	7,951	\$32,282	0	\$0		\$0		\$0
LAFAYETTE	16	\$57,077	4,981	\$12,683	0	\$0		\$0		\$0
LAWRENCE	22	\$76,575	7,751	\$26,663	0	\$0		\$0		\$3
LEWIS	1	\$4,445	1,380	\$6,381	0	\$0		\$0		\$0
LINCOLN	11	\$34,710	8,013	\$28,177	3	\$85		\$0		\$0
LINN	3	\$13,495	2,148	\$10,666	0	\$0		\$0		\$0

NOTE: COUNTY REPRESENTS WHERE THE RECIPIENT LIVES, NOT NECESSARILY WHERE THE SERVICE WAS PROVIDED; BUY-IN PREMIUM RECIPIENTS ARE NOT INCLUDED IN THE TOTAL.

				REI	HAB AND SPE	CIALTY SERVI	CES			
		SPICE	_	RG TRANS		ART PROV		DAY REHAB		SE MGMT
LIVINGSTON	RECIPIENTS 6	PAYMENTS \$18,653	RECIPIENTS 2,387	\$13,373	RECIPIENTS 0	PAYMENTS \$0	RECIPIENTS 0	PAYMENTS \$0		PAYMENTS \$0
MCDONALD	2	\$537	5,091	\$13,988	0	\$0 \$0	0	\$0		\$25
MACON	9	\$22,232	2,396	\$9,989	0	\$0 \$0	·	\$0		\$0
MADISON	15	\$60,639	2,390	\$15,495	0	\$0 \$0	0	\$0		\$0
MARIES	9	\$44,768	1,151	\$5,124	0	\$0 \$0	0	\$0		\$0
MARION	9	\$7,564	5,739	\$30,487	0	\$0 \$0	0	\$0		\$0
MERCER	0	\$0	488	\$2,586	2	\$22	0	\$0		\$0
MILLER	6	\$17,186	4,698	\$19,916	1	\$11	0	\$0		\$0
MISSISSIPPI	5	\$15,984	3,599	\$18,549	0	\$0	0	\$0		\$0
MONITEAU	6	\$13,588	2,134	\$6,948	0	\$0 \$0	0	\$0		\$0
MONROE	1	\$1,213	1,394	\$6,099	0	\$0 \$0	_	\$0		\$0
MONTGOMERY	3	\$16,980	2,044	\$9,344	0	\$0	0	\$0		\$0
MORGAN	6	\$23,548	4,088	\$18,769	0	\$0 \$0	0	\$0		\$0
NEW MADRID	7	\$23,512	4,486	\$23,442	0	\$0 \$0	0	\$0		\$0
NEWTON	27	\$87,794	10,450	\$36,156	1	 \$185	0	\$0		\$0
NODAWAY	11	\$35,413	1,886	\$9,698	4	\$45	0	\$0		\$0
OREGON	11	\$5,413	2,786	\$14,858	5	\$43	0	\$0		\$0
OSAGE	6	\$18,323	1,151	\$5,025	0	\$0	0	\$0		\$0
OZARK	10	\$39,436	1,151	\$8,787	0	\$0 \$0	0	\$0		\$0
PEMISCOT	4	\$16,031	5,821	\$31,060	0	\$0 \$0	0	\$0 \$0		\$0
PERRY	12	\$39.970	2,758	\$12,241	0	\$0 \$0	0	\$0		\$0
PETTIS	16	\$52,600			0	\$0 \$0	0	\$0		\$20
PHELPS			9,299	\$36,713	1	φ0 \$16	0			\$20
PHELPS	8	\$19,033	7,472	\$33,315	0	· · · · · · · · · · · · · · · · · · ·	_	\$0		\$0
	1	\$1,297	2,881	\$12,721	0	\$0 \$0	0	\$0		
PLATTE POLK	14	\$63,346	7,356	\$14,426		\$0 \$0	0	\$0		\$0 \$0
PULASKI	17	\$43,487	5,965	\$26,122	0	\$0 \$0	0	\$0		\$0
PULASKI PUTMAN	8	\$24,243 \$3,638	6,345 742	\$22,739 \$3,770	3	\$40	0	\$0 \$0		\$0
RALLS	2	\$3,658	1,239	\$5,770 \$5,452	0	\$40 \$0	0	\$0 \$0		\$0
RANDOLPH	11	\$65,361	4,982	\$23,835	·	\$0 \$0	0	\$0		\$0
RAY	19	\$90,907	3,183	\$7,992	0	\$0 \$0	0	\$0		\$0
REYNOLDS	19	\$277	1,473	\$8,011	0	\$0 \$0	·	\$0		\$0
RIPLEY	5	\$23,989		\$21,783	_	\$491				\$0
ST. CHARLES	52	\$250,302	25,745	\$72,500	2	\$410	-	\$0	·	\$0
ST. CLAIR	6	\$230,302	1,781	\$8,707	0	\$0		\$0		\$0
ST. FRANCOIS	30	\$100,368	13,669	\$69,421	1	\$114		\$0		\$0
STE.GENEVIEVE	8	\$26,442	2,448	\$10,643		\$0		\$0		\$17
ST. LOUIS COUNTY	276	\$980,790	121,444	\$378,326		\$631	0	\$0		\$48
SALINE	3	\$23,548		\$17,108		\$7		\$0		\$0
SCHUYLER	0	\$0		\$3,002		\$0		\$0	_	\$0
SCOTLAND	0	\$0		\$2,144		\$0 \$0		\$0		\$0
SCOTT	8	\$37,660	9,927	\$47,323		\$0 \$0		\$0		\$0
SHANNON	4	\$14,549		\$10,802	0	\$0 \$0		\$0		\$0
SHELBY	1	\$4,226	1,108	\$4,367	0	\$0 \$0		\$0		\$0
STODDARD	8	\$37,926	6,658	\$32,651	0	\$0 \$0		\$0		\$0
STONE	10	\$37,626	4,513	\$16,797	0	\$0 \$0		\$0		\$25
SULLIVAN	0	\$0		\$5,967	1	\$48		\$0		\$0
TANEY	30	\$109,971	10,062	\$34,200	0	\$0		\$0		\$0
TEXAS	7	\$24,954	4,883	\$20,407	0	\$0 \$0		\$0		\$0
VERNON	9	\$33,945	4,062	\$19,785		\$66		\$0		\$204
WARREN	9	\$18,929	4,989	\$14,970		\$0 \$0		\$0		\$0
WASHINGTON	6	\$8,474	6,122	\$31,569		\$73	0	\$0		\$0
WAYNE	2	\$4,048	3,388	\$18,811	3	\$164		\$0		\$0
WEBSTER	10	\$48,180		\$20,834		\$104		\$0		\$0
WORTH	0	\$0		\$1,235	_	\$0 \$0		\$0		\$0
WRIGHT	18	\$67,801	4,909	\$21,238		\$0 \$0		\$0 \$0		\$0
ST. LOUIS CITY	79	\$320,658		\$289,475		\$1,338		\$0		\$17
INVALID COUNTY	0	\$320,038		\$370		\$1,336 \$0				\$17

BOLLINGER O S0 490 490 490 491 53629 490 53629 490 53629 490 53629 528360 52837 590 590 590 590 590 590 590 59			BUY-IN P	REMIUMS				MENTAL HE	ALTH SERVICES	 S	
SIATE TOTAL 1.297 5.844 7.37 5.841,877 7.7 5.8472,888 9.539 8.867,835,867 9.17 8.9472,887 8.95,898 1.37 8.941 7.37 8.9472,837 8.941,877 8.9472,837 8.9482,900 9.10 8.94 8.940,900 9.10 8.94 8.940,900 9.10 8.94 8.940,900 9.10 8.94 8.940,900 9.10 8.94 8.940,900 9.10 8.94 8.940,900 9.10 8.94 8.940,900 9.10 8.94 8.940,900 9.10 8.94 8.940,900 9.10 8.94 8.940,900 9.10 8.940,900 9.10 8.940,900 9.10 8.940,900 9.10 8.940,900 9.10 9.10 8.940,900 9.10 9.10 8.940,900 9.10 9.10 8.940,900 9.10 9.10 8.940,900 9.10 9.10 8.940,900 9.10 9.10 8.940,900 9.10 9.10 9.10 9.10 9.10 9.10 9.10 9.10 9.10 9.10 9.10 9.10 9.10 9.10 9.10 9.10 9.10 9.10 9.10 9.10 9.10 9.10 9.10 9.10 9.10 9.10 9.10 9.10 9.10 9.10 9.10 9.10 9.10 9.10 9.10 9.10 9.10 9.10 9.10 9.10 9.10 9.10 9.10 9.10 9.10 9.10 9.10 9.10 9.10 9.10 9.10 9.10 9.10 9.10 9.10 9.10 9.10 9.10 9.10 9.10 9.10 9.10 9.10 9.10 9.10 9.10 9.10 9.10 9.10 9.10 9.10 9.10 9.10 9.10 9.10 9.10 9.10 9.10 9.10 9.10 9.10 9.10 9.10 9.10 9.10 9.10 9.10 9.10 9.10 9.10 9.10 9.10 9.10 9.10 9.10 9.10 9.10 9.10 9.10 9.10 9.10 9.10 9.10 9.10 9.10 9.10 9.10 9.10 9.10 9.10 9.10 9.10 9.10 9.10 9.10 9.10 9.10 9.10 9.10 9.10 9.10 9.10 9.10 9.10 9.10 9.10 9.10 9.10 9.10 9.10 9.10 9.10 9.10 9.10 9.10 9.10 9.10 9.10 9.10 9.10 9.10 9.10 9.10 9.10 9.10 9.10 9.10 9.10 9.10 9.10 9.10 9.10 9.10 9.10 9.10 9.10 9.10 9.10 9.10 9.10 9.10 9.10 9.10 9.10 9.10 9.10 9.10 9.10 9.10 9.10 9.10 9.10 9.10 9.10 9.10 9.10 9.10 9.10 9.10 9.10 9.10 9.10 9.10 9.10 9.10 9.10 9.10 9.10 9.10 9.10 9.10 9.10 9.10 9.10 9.10 9.10 9.10 9.10 9.10 9.10 9.10 9.10 9.10 9.10 9.10 9.10 9.10 9.10 9.10 9.10 9.10 9.10 9.10 9.10 9.10 9.10 9.10 9.10 9.10 9.10 9.10 9.10 9.10 9.10 9.10 9.10 9.10 9.10 9.10 9.10 9.10 9.10 9.10 9.10 9.10 9.10 9.10 9.10 9.10											
ADARR	CTATE TOTAL										
ANDREW 0 \$0 227 \$33.360 0 \$0 \$0 \$3 \$3.000 0 \$5 ALDRAM 10 \$0 50 554 \$59.770 0 \$0 \$0 \$44.250 \$25 ALDRAM 10 \$0 663 \$50.227 0 \$0 \$0 \$6 \$317.20 207 \$275.75 BARTON 10 \$1.000 \$10.000 \$50 \$15.4 \$20.770 0 \$0 \$0 \$6 \$317.20 207 \$275.75 BARTON 10 \$5.0 663 \$50.220 0 \$0 \$0 \$6 \$317.20 207 \$275.75 BARTON 10 \$5.0 390 \$556.77 0 \$0 \$0 \$1.3 \$50.213 0 \$5 BARTES 3 \$1.206 \$406 \$51.77 0 \$0 \$0 \$1.3 \$50.213 0 \$5 BENTON 4 \$1.498 775 \$10.600 0 \$0 \$1.3 \$50.213 0 \$5 BENTON 4 \$1.498 775 \$10.600 0 \$0 \$0 \$2 \$300.512 0 \$5 BOLLINGER 5 \$0 \$40 \$56.42 0 \$0 \$0 \$1.2 \$20.500,152 0 \$5 BOLLINGER 5 \$0 \$40 \$56.72 0 \$0 \$0 \$1.2 \$20.500,152 0 \$5 BOLLINGER 5 \$1.206 \$40 \$56.72 0 \$0 \$0 \$1.2 \$20.500,152 0 \$5 BOLLINGER 5 \$1.206 \$40 \$56.72 0 \$0 \$0 \$1.2 \$20.500,152 0 \$5 BOLLINGER 5 \$1.206 \$2.218 \$319.577 0 \$0 \$0 \$1.2 \$1.500,152 0 \$5 BOLLINGER 5 \$1.206 \$2.218 \$319.577 0 \$0 \$0 \$1.7 \$1.500,300 7 \$7 \$2.318 \$319.577 0 \$0 \$0 \$1.0 \$1.500,300 7 \$7 \$3.570.000 \$1.0 \$1.500,300 \$0 \$7 \$1.570 CALLIWAY 4 \$1.540 \$2.522 \$200 \$20.82610 0 \$0 \$0 \$1.0 \$1.500,300 7 \$7 \$3.570.000 \$3 \$3.500,300 \$3 \$3.500,300 \$7 \$3.570.000 \$3 \$3.500,300 \$3 \$3.500,300 \$7 \$3.570.000 \$3 \$3.500,300 \$7 \$4.500.000 \$3 \$3.500,300 \$3 \$3.500,300 \$7 \$4.500.000 \$3 \$3.500,300 \$3 \$3.500,300 \$7 \$4.500.000 \$3 \$3.500,300 \$3 \$3.500,300 \$7 \$4.500.000 \$3 \$3.500,300 \$3 \$3.500,300 \$7 \$4.500.000 \$3 \$3.500,300 \$3 \$3.500,300 \$7 \$4.500.000 \$3 \$3.500,300 \$3 \$4.500.000 \$3.500,300 \$3 \$4.500.000 \$3.500,300 \$3 \$4.500.000 \$3.500,300 \$3 \$4.500.000 \$3.500,300 \$3 \$4.500.000 \$3.500,300 \$3 \$4.500.000 \$3.500,300 \$3 \$5.500.000 \$3.500,300 \$3 \$5.500.000 \$3.500,300 \$3 \$5.500.000 \$3.500,300 \$3 \$5.500.000 \$3.500,300 \$3 \$5.500.000 \$3.500,300 \$3 \$5.500.000 \$3.500,300 \$3 \$5.500.000 \$3.500,300 \$3 \$5.500.000 \$3.500,300 \$3 \$5.500.000 \$3.500,300 \$3 \$5.500.000 \$3.500,300 \$3 \$5.500.000 \$3.500,300 \$3 \$5.500.000 \$3.500,300 \$3 \$5.500.000 \$3.500,300 \$3 \$5.500.000 \$3.500,300 \$3 \$5.500.000 \$3.500,300 \$3 \$5.500.000 \$3.500,300 \$3 \$5.500.000 \$3.500,300 \$3 \$5.500.000 \$3.500,300 \$3 \$5.500.000 \$3.500,300		1,297		· · · · · ·							
ATCHISON 0 50 154 \$20,770 0 50 5 \$42,280 0 \$3. ATCHISON 1 50 50 553 \$80,289 0 5 50 55 \$317,266 0 \$2. ATCHISON 1 50 50 505 \$30,289 0 5 50 50 55 \$317,266 0 \$3. BARRY 4 4 \$1,266 1,688 \$150,267 0 5 50 26 \$177,466 2 \$87,746		2	· ·			·	· ·				
ALDRAIN O \$0, 653, \$90.289 O \$0, 50, 555, \$91.720 O \$2.515.756 BARTON O \$0, 390, \$55.770 O \$0, 100, 100, 100, 100, 100, 100, 100,						~			. ,		
BARRY			-		· -, -						
BARTON 0 9 90 990 S56.476 0 80 13 \$52.233 0 \$ \$8.0155 BENTON 4 9 \$1.498		4									
BATES 3 \$1.406		0		,							
BENTON											
BOLLINGER O S0 490 490 490 491 53629 490 53629 490 53629 490 53629 528360 52837 590 590 590 590 590 590 590 59		4									\$0
BICONE 10 \$3.629 2.030 \$361.264 0 \$0 \$72 \$4.012.586 2209 \$33.536 BUTLER 6 \$2.532 2.266 \$208.759 0 \$0 \$0 101 \$1.009.380 7 \$5.26 \$32.582 BUTLER 6 \$2.532 2.266 \$208.759 0 \$0 \$0 101 \$1.009.380 7 \$51.76 \$2.64 \$4.012.580 \$2.532 \$2.266 \$208.759 0 \$0 \$0 101 \$1.009.380 7 \$51.76 \$2.64 \$4.012.580 \$2.532 \$2.266 \$208.759 0 \$0 \$0 101 \$1.009.380 7 \$51.76 \$2.64 \$4.012.580 \$2.532 \$2.266 \$208.759 0 \$0 \$0 101 \$1.009.380 7 \$51.76 \$2.64 \$2.64 \$2.64 \$2.64 \$2.64 \$2.64 \$2.64 \$2.64 \$2.64 \$2.64 \$2.64 \$2.64 \$2.64 \$2.64 \$2.64 \$2.64 \$2.64 \$2.64 \$2.64 \$2.64 \$2.64 \$2.64 \$2.64 \$2.64 \$2.64 \$2.64 \$2.64 \$2.64 \$2.64 \$2.64 \$2.64 \$2.64 \$2.64 \$2.64 \$2.64 \$2.64 \$2.64 \$2.64 \$2.64 \$2.64 \$2.64 \$2.64 \$2.64 \$2.64 \$2.64 \$2.64 \$2.64 \$2.64 \$2.64 \$2.64 \$2.64 \$2.64 \$2.64 \$2.64 \$2.64 \$2.64 \$2.64 \$2.64 \$2.64 \$2.64 \$2.64 \$2.64 \$2.64 \$2.64 \$2.64 \$2.64 \$2.64 \$2.64 \$2.64 \$2.64 \$2.64 \$2.64 \$2.64 \$2.64 \$2.64 \$2.64 \$2.64 \$2.64 \$2.64 \$2.64 \$2.64 \$2.64 \$2.64 \$2.64 \$2.64 \$2.64 \$2.64 \$2.64 \$2.64 \$2.64 \$2.64 \$2.64 \$2.64 \$2.64 \$2.64 \$2.64 \$2.64 \$2.64 \$2.64 \$2.64 \$2.64 \$2.64 \$2.64 \$2.64 \$2.64 \$2.64 \$2.64 \$2.64 \$2.64 \$2.64 \$2.64 \$2.64 \$2.64 \$2.64 \$2.64 \$2.64 \$2.64 \$2.64 \$2.64 \$2.64 \$2.64 \$2.64 \$2.64 \$2.64 \$2.64 \$2.64 \$2.64 \$2.64 \$2.64 \$2.64 \$2.64 \$2.64 \$2.64 \$2.64 \$2.64 \$2.64 \$2.64 \$2.64 \$2.64 \$2.64 \$2.64 \$2.64 \$2.64 \$2.64 \$2.64 \$2.64 \$2.64 \$2.64 \$2.64 \$2.64 \$2.64 \$2.64 \$2.64 \$2.64 \$2.64 \$2.64 \$2.64 \$2.64 \$2.64 \$2.64 \$2.64 \$2.64 \$2.64 \$2.64 \$2.64 \$2.64 \$2.64 \$2.64 \$2.64 \$2.64 \$2.64 \$2.64 \$2.64 \$2.64 \$2.64 \$2.64 \$2.64 \$2.64 \$2.64 \$2.64 \$2.64 \$2.64 \$2.64 \$2.64 \$2.64 \$2.64 \$2.64 \$2.64 \$2.64 \$2.64 \$2.64 \$2.64 \$2.64 \$2.64 \$2.64 \$2.64 \$2.64 \$2.64 \$2.64 \$2.64 \$2.64 \$2.64 \$2.64 \$2.64 \$2.64 \$2.64 \$2.64 \$2.64 \$2.64 \$2.64 \$2.64 \$2.64 \$2.64 \$2.64 \$2.64 \$2.64 \$2.64 \$2.64 \$2.64 \$2.64 \$2.64 \$2.64 \$2.64 \$2.64 \$2.64 \$2.64 \$2.64 \$2.64 \$2.64 \$2.64 \$2.64 \$2.64 \$2.64 \$2.64 \$2.64 \$2.64 \$2.64 \$2.64 \$2.64 \$2.64 \$2.64 \$2.64 \$2.64 \$2.64 \$2.64 \$2.64 \$2.64 \$2.64 \$2.64 \$2.64 \$2.64 \$2.64 \$2.64 \$2.64 \$2.64 \$2.64 \$2.64 \$2.64 \$2.64 \$2.64 \$2.64 \$2.64 \$2.64 \$2.64 \$2.64 \$2.64 \$2.64 \$2.64 \$2.64 \$2.64 \$2.64 \$2.64	BOLLINGER	0	·								
BUCHANANN 3 \$1,266	BOONE	10	\$3,629	2,630	\$361,264	0			\$4,012,586	209	\$353,630
CALDWELL O SO 202 S28.8101 O S0 S12.4218 O S0 S1 S1.5218 O S0 S1 S1.5318 O S0 S1 S1.5318 O S0 S1 S1.5318 O S0 S1 S1.5318 O S1 S1 S1.5318 O S1 S1.5318 O S1	BUCHANAN	3	\$1,266	2,318	\$319,517	0	\$0	214			\$6,324
CALLAWAY 4 \$15.40 229 \$124.218	BUTLER	6	\$2,532	2,250		0	\$0	101	\$1,009,380	7	\$1,790
CAMDEN 3 \$1,076 884 \$117,652 0 \$0 76 \$397,801 0 \$ \$5 CARPE GIRARDEAU 9 \$3,631 1,855 \$252,521 0 \$0 50 156 \$1,359,915 443 \$827,711 CARROLL 0 \$0 252 \$33,366 0 \$0 91 91 \$100,255 0 \$ \$ \$ \$ \$ \$ \$ \$ \$ \$ \$ \$ \$ \$ \$ \$ \$ \$	CALDWELL	0	\$0	202	\$28,810	0	\$0	3	\$7,661	0	\$0
CAPE GIRARDEAU 9 \$3.531 1.855 \$252.521 0 \$0 \$0 156 \$1,359.915 443 \$827,716 CARROLL 0 \$0 \$0 252 \$333,366 0 \$0 \$0 19 \$5100,255 0 \$0 \$6 CARROLL 1 \$1 \$422 330 \$43,952 0 \$0 \$0 7, \$60,716 0 \$8 CARSTER 1 \$1 \$422 330 \$43,952 0 \$0 \$0 7, \$60,716 0 \$8 CARSS 4 \$15,521 1.777 \$190,072 0 \$0 142 \$727,726 0 \$4,444 CEDAR 0 \$0 \$0 543 \$767,782 0 \$0 50 34 \$234,473 0 \$8 CHARITON 0 \$50 252 \$34,706 0 \$0 50 142 \$26,167 0 \$8 CHARITON 10 \$4,114 1.360 \$181,302 0 \$0 50 59 \$218,648 0 \$8 CHARITON 10 \$4,114 1.360 \$181,302 0 \$0 50 59 \$218,648 0 \$8 CLARK 0 \$50 173 \$21,440 0 \$0 50 1 \$26,867 0 \$8 CLARK 0 \$50 173 \$21,440 0 \$0 50 1 \$26,867 0 \$8 CLARK 0 \$50 173 \$21,440 0 \$0 50 1 \$26,867 0 \$8 CLARK 0 \$50 173 \$21,440 0 \$0 50 1 \$26,867 0 \$8 CLINTON 0 \$3 30 313 \$44,890 0 \$0 50 \$35,289.00 0 \$8 CLINTON 0 \$3 30 313 \$44,890 0 \$0 50 \$35,351 \$2,80.06 0 \$8 COLE 5 \$1,414 1,768 \$180,304 0 \$0 \$0 \$2 \$503,761 175 \$330,044 COLPE 5 \$1,414 1,768 \$180,304 0 \$0 \$0 \$9 \$503,761 175 \$330,044 COLPE 0 \$0 \$0 \$0 \$432 \$384,040 0 \$0 \$0 \$9 \$503,761 175 \$330,044 COLPE 0 \$0 \$0 \$0 \$475 \$32,562 0 \$0 \$0 \$9 \$8 \$503,761 175 \$330,044 COLPER 0 \$0 \$0 \$0 \$247 \$32,562 0 \$0 \$0 \$9 \$8 \$18,881 0 \$8 CRAWFORD 1 \$442 \$964 \$333,434 0 \$0 \$0 \$3 \$33,344 2 \$444 DADLE 0 \$0 \$0 \$0 \$447 \$32,562 0 \$0 \$0 \$9 \$438,047 0 \$8 CARLUSS 0 \$50,567 0 \$8 CARLUS	CALLAWAY	4	\$1,540	929	\$124,218	0	\$0	83	\$693,863	155	\$99,709
CARPOLL 0 S0 252 \$33.366 0 \$0 \$0 19 \$100.255 0 \$55.06 \$15.06 \$15.06 \$15.06 \$15.06 \$15.06 \$15.06 \$15.06 \$15.06 \$15.06 \$15.06 \$15.06 \$15.06 \$15.06 \$15.06 \$15.06 \$15.06 \$15.06 \$15.06 \$15.06 \$15.06 \$15.06 \$15.06 \$15.06 \$15.06 \$15.06 \$15.06 \$15.06 \$15.06 \$15.06 \$15.06 \$15.06 \$15.06 \$15.06 \$15.06 \$15.06 \$15.06 \$15.06 \$15.06 \$15.06 \$15.06 \$15.06 \$15.06 \$15.06 \$15.06 \$15.06 \$15.06 \$15.06 \$15.06 \$15.06 \$15.06 \$15.06 \$15.06 \$15.06 \$15.06 \$15.06 \$15.06 \$15.06 \$15.06 \$15.06 \$15.06 \$15.06 \$15.06 \$15.06 \$15.06 \$15.06 \$15.06 \$15.06 \$15.06 \$15.06 \$15.06 \$15.06 \$15.06 \$15.06 \$15.06 \$15.06 \$15.06 \$15.06 \$15.06 \$15.06 \$15.06 \$15.06 \$15.06 \$15.06 \$15.06 \$15.06 \$15.06 \$15.06 \$15.06 \$15.06 \$15.06 \$15.06 \$15.06 \$15.06 \$15.06 \$15.06 \$15.06 \$15.06 \$15.06 \$15.06 \$15.06 \$15.06 \$15.06 \$15.06 \$15.06 \$15.06 \$15.06 \$15.06 \$15.06 \$15.06 \$15.06 \$15.06 \$15.06 \$15.06 \$15.06 \$15.06 \$15.06 \$15.06 \$15.06 \$15.06 \$15.06 \$15.06 \$15.06 \$15.06 \$15.06 \$15.06 \$15.06 \$15.06 \$15.06 \$15.06 \$15.06 \$15.06 \$15.06 \$15.06 \$15.06 \$15.06 \$15.06 \$15.06 \$15.06 \$15.06 \$15.06 \$15.06 \$15.06 \$15.06 \$15.06 \$15.06 \$15.06 \$15.06 \$15.06 \$15.06 \$15.06 \$15.06 \$15.06 \$15.06 \$15.06 \$15.06 \$15.06 \$15.06 \$15.06 \$15.06 \$15.06 \$15.06 \$15.06 \$15.06 \$15.06 \$15.06 \$15.06 \$15.06 \$15.06 \$15.06 \$15.06 \$15.06 \$15.06 \$15.06 \$15.06 \$15.06 \$15.06 \$15.06 \$15.06 \$15.06 \$15.06 \$15.06 \$15.06 \$15.06 \$15.06 \$15.06 \$15.06 \$15.06 \$15.06 \$15.06 \$15.06 \$15.06 \$15.06 \$15.06 \$15.06 \$15.06 \$15.06 \$15.06 \$15.06 \$15.06 \$15.06 \$15.06 \$15.06 \$15.06 \$15.06 \$15.06 \$15.06 \$15.06 \$15.06 \$15.06 \$15.06 \$15.06 \$15.06 \$15.06 \$15.06 \$15.06 \$15.06 \$15.06 \$15.06 \$15.06 \$15.06 \$15.06 \$15.06 \$15.06 \$15.06 \$15.06 \$15.06 \$15.06 \$15.06 \$15.06 \$15.06 \$15.06 \$15.06 \$15.06 \$15.06 \$15.06 \$15.06 \$15.06 \$15.06 \$15.06 \$15.06 \$15.06 \$15.06 \$15.06 \$15.06 \$15.06 \$15.06 \$15.06 \$15.06 \$15.06 \$15.06 \$15.06 \$15.06 \$15.06 \$15.06 \$15.06 \$15.06 \$15.06 \$15.06 \$15.06 \$15.06 \$15.06 \$15.06 \$15.06 \$15.06 \$15.06 \$15.06 \$15.06 \$15.06 \$15.06 \$15.06 \$15.06 \$15.06 \$15.06 \$15.06 \$15.06 \$15.06 \$15.06 \$15.06 \$15.06 \$15.06 \$15.06 \$15.06 \$15.06 \$15.06 \$15.	CAMDEN	3	\$1,076	884	\$117,652	0	\$0	76	\$397,801	0	\$0
CARTER 1 5422 330 \$43.962 0 \$0 \$7 \$50.718 0 \$5.026 CASS 4 \$1.527 1,377 \$190.072 0 \$0 \$0 \$7 \$50.718 0 \$5.026 CASS 4 \$1.527 1,377 \$190.072 0 \$0 \$0 \$30 34 \$224.473 0 \$5.026 CASS 0 \$5.026 \$70.708 0 \$70.708 0 \$70.708 0 \$6.026 CASS 0 \$70.708 0 \$70.708 0 \$6.026 CASS 0 \$70.708 0 \$70.708 0 \$70.708 0 \$70.708 0 \$70.708 0 \$70.708 0 \$70.708 0 \$70.708 0 \$70.708 0 \$70.708 0 \$70.708 0 \$70.708 0 \$70.708 0 \$70.708 0 \$70.708 0 \$70.708 0 \$70.708 0 \$70.708 0 \$70.708 0 \$70.708 0 \$70.708 0 \$70.708 0 \$70.708 0 \$70.708 0 \$70.708 0 \$70.708 0 \$70.708 0 \$70.708 0 \$70.708 0 \$70.708 0 \$70.708 0 \$70.708 0 \$70.708 0 \$70.708 0 \$70.708 0 \$70.708 0 \$70.708 0 \$70.708 0 \$70.708 0 \$70.708 0 \$70.708 0 \$70.708 0 \$70.708 0 \$70.708 0 \$70.708 0 \$70.708 0 \$70.708 0 \$70.708 0 \$70.708 0 \$70.708 0 \$70.708 0 \$70.708 0 \$70.708 0 \$70.708 0 \$70.708 0 \$70.708 0 \$70.708 0 \$70.708 0 \$70.708 0 \$70.708 0 \$70.708 0 \$70.708 0 \$70.708 0 \$70.708 0 \$70.708 0 \$70.708 0 \$70.708 0 \$70.708 0 \$70.708 0 \$70.708 0 \$70.708 0 \$70.708 0 \$70.708 0 \$70.708 0 \$70.708 0 \$70.708 0 \$70.708 0 \$70.708 0 \$70.708 0 \$70.708 0 \$70.708 0 \$70.708 0 \$70.708 0 \$70.708 0 \$70.708 0 \$70.708 0 \$70.708 0 \$70.708 0 \$70.708 0 \$70.708 0 \$70.708 0 \$70.708 0 \$70.708 0 \$70.708 0 \$70.708 0 \$70.708 0 \$70.708 0 \$70.708 0 \$70.708 0 \$70.708 0 \$70.708 0 \$70.708 0 \$70.708 0 \$70.708 0 \$70.708 0 \$70.708 0 \$70.708 0 \$70.708 0 \$70.708 0 \$70.708 0 \$70.708 0 \$70.708 0 \$70.708 0 \$70.708 0 \$70.708 0 \$70.708 0 \$70.708 0 \$70.708 0 \$70.708 0 \$70.708 0 \$70.708 0 \$70.708 0 \$70.708 0 \$70.708 0 \$70.708 0 \$70.708 0 \$70.708 0 \$70.708 0 \$70.708 0 \$70.708 0 \$70.708 0 \$70.708 0 \$70.708 0 \$70.708 0 \$70.708 0 \$70.708 0 \$70.708 0 \$70.708 0 \$70.708 0 \$70.708 0 \$70.708 0 \$70.708 0 \$70.708 0 \$70.708 0 \$70.708 0 \$70.708 0 \$70.708 0 \$70.708 0 \$70.708 0 \$70.708 0 \$70.708 0 \$70.	CAPE GIRARDEAU	9	\$3,631	1,855	\$252,521	0	\$0	156	\$1,359,915	443	\$827,718
CASS 4 51,821 1,377 \$190,072 0 \$0 \$0 120 \$727,126 0 \$4,040 \$727,126 \$1,000 \$1,000 \$1,000 \$1,000 \$1,000 \$1,000 \$1,000 \$1,000 \$1,000 \$1,000 \$1,000 \$1,000 \$1,000 \$1,000 \$1,000 \$1,000 \$1,000 \$1,000 \$1,000 \$1,000 \$1,000 \$1,000 \$1,000 \$1,000 \$1,000 \$1,000 \$1,000 \$1,000 \$1,000 \$1,000 \$1,000 \$1,000 \$1,000 \$1,000 \$1,000 \$1,000 \$1,000 \$1,000 \$1,000 \$1,000 \$1,000 \$1,000 \$1,000 \$1,000 \$1,000 \$1,000 \$1,000 \$1,000 \$1,000 \$1,000 \$1,000 \$1,000 \$1,000 \$1,000 \$1,000 \$1,000 \$1,000 \$1,000 \$1,000 \$1,000 \$1,000 \$1,000 \$1,000 \$1,000 \$1,000 \$1,000 \$1,000 \$1,000 \$1,000 \$1,000 \$1,000 \$1,000 \$1,000 \$1,000 \$1,000 \$1,000 \$1,000 \$1,000 \$1,000 \$1,000 \$1,000 \$1,000 \$1,000 \$1,000 \$1,000 \$1,000 \$1,000 \$1,000 \$1,000 \$1,000 \$1,000 \$1,000 \$1,000 \$1,000 \$1,000 \$1,000 \$1,000 \$1,000 \$1,000 \$1,000 \$1,000 \$1,000 \$1,000 \$1,000 \$1,000 \$1,000 \$1,000 \$1,000 \$1,000 \$1,000 \$1,000 \$1,000 \$1,000 \$1,000 \$1,000 \$1,000 \$1,000 \$1,000 \$1,000 \$1,000 \$1,000 \$1,000 \$1,000 \$1,000 \$1,000 \$1,000 \$1,000 \$1,000 \$1,000 \$1,000 \$1,000 \$1,000 \$1,000 \$1,000 \$1,000 \$1,000 \$1,000 \$1,000 \$1,000 \$1,000 \$1,000 \$1,000 \$1,000 \$1,000 \$1,000 \$1,000 \$1,000 \$1,000 \$1,000 \$1,000 \$1,000 \$1,000 \$1,000 \$1,000 \$1,000 \$1,000 \$1,000 \$1,000 \$1,000 \$1,000 \$1,000 \$1,000 \$1,000 \$1,000 \$1,000 \$1,000 \$1,000 \$1,000 \$1,000 \$1,000 \$1,000 \$1,000 \$1,000 \$1,000 \$1,000 \$1,000 \$1,000 \$1,000 \$1,000 \$1,000 \$1,000 \$1,000 \$1,000 \$1,000 \$1,000 \$1,000 \$1,000 \$1,000 \$1,000 \$1,000 \$1,000 \$1,000 \$1,000 \$1,000 \$1,000 \$1,000 \$1,000 \$1,000 \$1,000 \$1,000 \$1,000 \$1,000 \$1,000 \$1,000 \$1,000 \$1,000 \$1,000 \$1,000 \$1,000 \$1,000 \$1,000 \$1,000 \$1,000 \$1,000 \$1,000 \$1,000 \$1,000 \$1,000 \$1,000 \$1,000 \$1,000 \$1,000 \$1,000 \$1,000 \$1,000 \$1,000 \$1,000 \$1,000 \$1,000 \$1,000 \$1,000 \$1,000 \$1,000 \$1,000 \$1,000 \$1,000 \$1,000 \$1,000 \$1,000 \$1,000 \$1,000 \$1,000 \$1,000 \$1,000 \$1,000 \$1,000 \$1,000 \$1,000 \$1,000 \$1,000 \$1,000 \$1,000 \$1,000 \$1,000 \$1,000 \$1,000 \$1,000 \$1,000 \$1,000 \$1,000 \$1,000 \$1,000 \$1,000 \$1,000 \$1,000 \$1,000 \$1,000 \$1,000 \$1,000 \$1,000 \$1,000 \$1,000 \$1,000 \$1,000 \$1,000 \$1,000 \$1,000 \$1,000 \$1,000 \$1,000 \$1,000 \$1,000 \$1,0	CARROLL	0	\$0	252	\$33,366	0	\$0	19	\$100,255	0	\$0
CEDAR 0 \$0 \$50 \$542 \$76.762 0 \$0 \$0 34 \$234.473 0 \$\$! CHARITION 0 \$0 \$0 \$252 \$34.706 0 \$0 \$0 \$12 \$26.167 0 \$\$! CHARITIAN 110 \$4.114 1.360 \$1813.002 0 \$0 \$0 \$9 \$218.848 0 \$\$! CHARISTIAN 1 0 \$4.114 1.360 \$1813.002 0 \$0 \$0 \$9 \$218.848 0 \$\$! CLARK 0 \$0 \$173 \$21.440 0 \$0 \$0 \$1 \$8.006 0 \$\$! CLARK 0 \$0 \$173 \$21.440 0 \$0 \$0 \$1 \$8.006 0 \$\$! CLAY 550 \$21.854 \$2.764 \$378.374 0 \$0 \$0 \$31 \$2.281.217 9 \$35.79 CLINTON 0 \$50 \$31.3 \$44.890 0 \$0 \$0 \$31 \$2.281.217 9 \$35.79 CLINTON 0 \$50 \$31.3 \$44.890 0 \$0 \$0 \$37 \$238.899 0 \$\$! CODICE 5 \$1.414 \$1.276 \$186.394 0 \$0 \$0 \$2 \$35.761 \$175 \$320.044 COOPER 0 \$5 \$1.414 \$1.360 \$2.2964 \$133.434 0 \$0 \$0 \$2 \$35.761 \$175 \$320.044 COOPER 0 \$0 \$0.247 \$32.562 0 \$0 \$0 \$8 \$465.577 0 \$440 COOPER 0 \$0 \$0 \$24 \$33.434 0 \$0 \$0 \$3 \$3.244 2 \$444 DADE 0 \$0 \$0 \$24 \$33.434 0 \$0 \$0 \$3 \$3.244 2 \$444 DADE 0 \$0 \$0 \$24 \$33.434 0 \$0 \$0 \$3 \$35.244 2 \$444 DALLS 4 \$1.772 \$658 \$91.884 0 \$0 \$0 \$13 \$67.987 0 \$\$! DALLAS 4 \$1.772 \$658 \$91.884 0 \$0 \$0 \$13 \$67.987 0 \$\$! DENT 1 \$422 \$244 \$39.932 6 \$29.945 \$25.1475 1 \$23.00 DENT 1 \$422 \$244 \$39.932 6 \$29.945 \$25 \$113.879 0 \$\$! DENT 1 \$422 \$244 \$39.932 6 \$29.945 \$25 \$113.879 0 \$\$! DENT 1 \$422 \$662 \$91.741 0 \$0 \$0 \$5 \$5 \$113.879 0 \$\$! DENT 1 \$425 \$662 \$91.741 0 \$0 \$0 \$5 \$5 \$113.879 0 \$\$! DUIGLAS 0 \$0 \$0 \$99.846 0 \$0 \$0 \$15 \$15.9360 \$15 \$9.540 DUINLIN 14 \$7.448 \$2.085 \$227.782 0 \$0 \$0 \$28 \$57.127 2 \$338 FRANKLIN 6 \$2.532 \$2.095 \$288.912 0 \$0 \$0 \$12 \$73.064 0 \$\$! DENTY 1 \$422 \$357 \$49.178 0 \$0 \$0 \$28 \$57.127 2 \$338 FRANKLIN 6 \$2.532 \$2.095 \$288.9178 0 \$0 \$0 \$12 \$73.064 0 \$\$! DUINLIN 14 \$7.448 \$2.285 \$295.7595 0 \$0 \$0 \$28 \$57.127 2 \$338 FRANKLIN 1 \$422 \$357 \$36.179 0 \$0 \$0 \$5 \$8.500 15 \$9.540 DUINLIN 14 \$7.448 \$2.285 \$25.77782 0 \$0 \$0 \$28 \$57.127 2 \$2 \$338 FRANKLIN 6 \$2.532 \$2.095 \$288.9179 0 \$0 \$0 \$28 \$57.127 2 \$2 \$338 FRANKLIN 1 6 \$422 \$367 \$36.179 0 \$0 \$0 \$0 \$12 \$73.064 0 \$0 \$34 \$31.899 0 \$34 \$31.899 0 \$34 \$34 \$34 \$34 \$34 \$34 \$34 \$34 \$34 \$34	CARTER	1	\$422	330	\$43,952	0			\$50,718	0	\$0
CHARITON O SO 252 S34,706 O S0 122 S26,187 O S86 CHRISTIAN 103 \$4,114 13,800 \$113,002 S0 \$00 \$00 \$00 \$00 \$15 S21,840 O S0 11 S0,006 O \$00 \$1 S0,006 O \$1 S0,006 S0 \$22 S593,761 S23,8659 O \$30 S0 COOPER O \$0 \$00 \$42 S54,002 O \$00 \$00 \$00 \$00 \$30 S0 \$23 S593,761 S23,8659 O \$30 S0 S0 S0 \$31 S23,8659 O \$30 S0 S0 S0 S0 S0 S0 S0 S0 S0	CASS	4	\$1,521	1,377	\$190,072	0			\$727,126	0	\$4,049
CHRISTIAN 10 \$4.114 1,380 \$181,302 0 \$0 \$5 \$9 \$218,848 0 \$\$ \$5 \$\$ \$\$ \$218,848 0 \$\$ \$5 \$\$ \$\$ \$13,848 0 \$\$ \$5 \$\$ \$13,848 0 \$\$ \$5 \$\$ \$13,848 0 \$\$ \$6 \$1,440 \$\$ \$0 \$\$ \$0 \$\$ \$1 \$8,006 \$\$ \$0 \$\$ \$21,459 \$\$ \$27,64 \$\$ \$378,374 \$\$ \$0 \$\$ \$0 \$\$ \$0 \$\$ \$1 \$8,208 \$\$ \$0 \$\$ \$21,459 \$\$ \$27,64 \$\$ \$378,374 \$\$ \$0 \$\$ \$0 \$\$ \$0 \$\$ \$1 \$\$ \$2,281,217 \$\$ \$9 \$35,779 \$\$ \$21,010 0 \$\$ \$0 \$\$ \$0 \$\$ \$0 \$\$ \$0 \$\$ \$0 \$\$ \$0 \$\$ \$0 \$\$ \$0 \$\$ \$0 \$\$ \$0 \$\$ \$0 \$\$ \$0 \$\$ \$0 \$\$ \$0 \$\$ \$0 \$\$ \$0 \$\$ \$0 \$\$ \$0 \$\$ \$0 \$\$ \$0 \$\$ \$0 \$\$ \$0 \$\$ \$0 \$\$ \$0 \$\$ \$0 \$\$ \$0 \$\$ \$0 \$\$ \$0 \$\$ \$0 \$\$ \$0 \$\$ \$0 \$\$ \$0 \$\$ \$0 \$\$ \$0 \$\$ \$0 \$\$ \$0 \$\$ \$0 \$\$ \$0 \$\$ \$0 \$\$ \$0 \$\$ \$0 \$\$ \$0 \$\$ \$0 \$\$ \$0 \$\$ \$0 \$\$ \$0 \$\$ \$0 \$\$ \$0 \$\$ \$0 \$\$ \$0 \$\$ \$0 \$\$ \$0 \$\$ \$0 \$\$ \$0 \$\$ \$0 \$\$ \$0 \$\$ \$0 \$\$ \$0 \$\$ \$0 \$\$ \$0 \$\$ \$0 \$\$ \$0 \$\$ \$0 \$\$ \$0 \$\$ \$0 \$\$ \$0 \$\$ \$0 \$\$ \$0 \$\$ \$0 \$\$ \$0 \$\$ \$0 \$\$ \$0 \$\$ \$0 \$\$ \$0 \$\$ \$0 \$\$ \$0 \$\$ \$0 \$\$ \$0 \$\$ \$0 \$\$ \$0 \$\$ \$0 \$\$ \$0 \$\$ \$0 \$\$ \$0 \$\$ \$0 \$\$ \$0 \$\$ \$0 \$\$ \$0 \$\$ \$0 \$\$ \$0 \$\$ \$0 \$\$ \$0 \$\$ \$0 \$\$ \$0 \$\$ \$0 \$\$ \$0 \$\$ \$0 \$\$ \$0 \$\$ \$0 \$\$ \$0 \$\$ \$0 \$\$ \$0 \$\$ \$0 \$\$ \$0 \$\$ \$0 \$\$ \$0 \$\$ \$0 \$\$ \$0 \$\$ \$0 \$\$ \$0 \$\$ \$0 \$\$ \$0 \$\$ \$0 \$\$ \$0 \$\$ \$0 \$\$ \$0 \$\$ \$0 \$\$ \$0 \$\$ \$0 \$\$ \$0 \$\$ \$0 \$\$ \$0 \$\$ \$0 \$\$ \$0 \$\$ \$0 \$\$ \$0 \$\$ \$0 \$\$ \$0 \$\$ \$0 \$\$ \$0 \$\$ \$0 \$\$ \$0 \$\$ \$0 \$\$ \$0 \$\$ \$0 \$\$ \$0 \$\$ \$0 \$\$ \$0 \$\$ \$0 \$\$ \$0 \$\$ \$0 \$\$ \$0 \$\$ \$0 \$\$ \$0 \$\$ \$0 \$\$ \$0 \$\$ \$0 \$\$ \$0 \$\$ \$0 \$\$ \$0 \$\$ \$0 \$\$ \$0 \$\$ \$0 \$\$ \$0 \$\$ \$0 \$\$ \$0 \$\$ \$0 \$\$ \$0 \$\$ \$0 \$\$ \$0 \$\$ \$0 \$\$ \$0 \$\$ \$0 \$\$ \$0 \$\$ \$0 \$\$ \$0 \$\$ \$0 \$\$ \$0 \$\$ \$0 \$\$ \$0 \$\$ \$0 \$\$ \$0 \$\$ \$0 \$\$ \$0 \$\$ \$0 \$\$ \$0 \$\$ \$0 \$\$ \$0 \$\$ \$0 \$\$ \$0 \$\$ \$0 \$\$ \$0 \$\$ \$0 \$\$ \$0 \$\$ \$0 \$\$ \$0 \$\$ \$0 \$\$ \$0 \$\$ \$0 \$\$ \$0 \$\$ \$0 \$\$ \$0 \$\$ \$0 \$\$ \$0 \$\$ \$0 \$\$ \$0 \$\$ \$0 \$\$ \$0 \$\$ \$0 \$\$ \$0 \$\$ \$0 \$\$ \$0 \$\$ \$0 \$\$ \$0 \$\$ \$0 \$\$ \$0 \$\$ \$0 \$\$ \$0 \$\$ \$0 \$\$ \$0 \$\$ \$0 \$\$ \$0 \$\$ \$0 \$\$ \$0 \$\$ \$0 \$\$ \$0 \$\$ \$0 \$\$ \$0 \$\$ \$0 \$\$ \$0 \$\$ \$0 \$\$ \$0 \$\$ \$0 \$\$ \$0 \$\$ \$0 \$\$ \$0 \$\$ \$0 \$\$ \$0 \$\$ \$0 \$\$ \$0 \$\$ \$0 \$\$ \$0 \$\$ \$0 \$\$ \$0 \$\$ \$0 \$\$ \$0 \$\$ \$0 \$\$ \$0 \$\$ \$0 \$\$ \$0 \$\$ \$0 \$\$ \$0 \$\$ \$0 \$\$ \$0 \$\$ \$0 \$\$ \$0 \$\$ \$0 \$\$ \$0 \$\$ \$0 \$\$ \$0 \$\$ \$0 \$\$ \$0 \$\$ \$0 \$\$ \$0 \$\$ \$0 \$\$ \$0 \$\$ \$0 \$\$ \$0 \$\$ \$0 \$\$ \$0 \$\$ \$0 \$\$ \$0 \$\$ \$0 \$\$ \$0 \$\$ \$0 \$\$ \$0 \$\$ \$0 \$\$ \$0 \$\$ \$0 \$\$ \$0 \$\$ \$0 \$\$ \$0 \$\$ \$0 \$\$ \$0 \$\$ \$0 \$\$ \$0 \$\$ \$0 \$\$ \$0 \$\$ \$0 \$\$\$ \$0 \$\$ \$0 \$\$ \$0 \$	CEDAR	0	\$0		\$76,782	0			\$234,473	0	\$0
CLARK 0 S0 \$1.73 \$21,440 0 \$0 \$1 \$8,006 0 \$8 CLAY 50 \$21,459 2,764 \$378,374 0 \$50 351 \$2,241,217 9 \$35,79 CLINTON 0 \$0 \$31,33 \$44,890 0 \$0 \$0 37 \$236,859 0 \$35,79 COLE 5 \$1,414 1,276 \$186,394 0 \$0 \$0 92 \$593,761 175 \$320,84 COOPER 0 \$0 \$0.432 \$54,002 0 \$0 98 \$465,577 0 \$35,79 CRAWFORD 1 \$422 964 \$133,434 0 \$50 98 \$465,577 0 \$32,744 DADE 0 \$50 \$70 \$247 \$32,562 0 \$0 4 \$18,881 0 \$34,74 DADE 0 \$50 \$70 \$247 \$32,562 0 \$0 4 \$18,881 0 \$34,77 DALLAS 4 \$1,772 656 \$91,884 0 \$0 \$0 \$1 \$87,987 0 \$34,747 DALLAS 4 \$1,772 656 \$91,884 0 \$0 \$0 \$1 \$87,987 0 \$34,747 DALLAS 5 \$4 \$13,444 1 \$1,276 \$38,932 0 \$30 \$1 \$5,797,897 0 \$34,747 DALLAS 5 \$4 \$1,772 656 \$91,884 0 \$0 \$1 \$3,87,997 0 \$4,747 DALLAS 5 \$4 \$1,772 656 \$91,884 0 \$0 \$1 \$3,87,997 0 \$4,747 DALLAS 6 \$4 \$1,772 656 \$91,884 0 \$0 \$1 \$3,87,997 0 \$4,747 DALLAS 7 \$4,747 \$4,747 \$4,747 \$4,747 \$4,747 \$4,747 \$4,747 \$4,747 \$4,747 \$4,747 \$4,747 \$4,747 \$4,747 \$4,747 \$4,747 \$4,747 \$4,747 \$4,747 \$4,747 \$4,747 \$4,747 \$4,747 \$4,747 \$4,747 \$4,747 \$4,747 \$4,747 \$4,747 \$4,747 \$4,747 \$4,747 \$4,747 \$4,747 \$4,747 \$4,747 \$4,747 \$4,747 \$4,747 \$4,747 \$4,747 \$4,747 \$4,747 \$4,747 \$4,747 \$4,747 \$4,747 \$4,747 \$4,747 \$4,747 \$4,747 \$4,747 \$4,747 \$4,747 \$4,747 \$4,747 \$4,747 \$4,747 \$4,747 \$4,747 \$4,747 \$4,747 \$4,747 \$4,747 \$4,747 \$4,747 \$4,747 \$4,747 \$4,747 \$4,747 \$4,747 \$4,747 \$4,747 \$4,747 \$4,747 \$4,747 \$4,747 \$4,747 \$4,747 \$4,747 \$4,747 \$4,747 \$4,747 \$4,747 \$4,747 \$4,747 \$4,747 \$4,747 \$4,747 \$4,747 \$4,747 \$4,747 \$4,747 \$4,747 \$4,747 \$4,747 \$4,747 \$4,747 \$4,747 \$4,747 \$4,747 \$4,747 \$4,747 \$4,747 \$4,747 \$4,747 \$4,747 \$4,747 \$4,747 \$4,747 \$4,747 \$4,747 \$4,747 \$4,747 \$4,747 \$4,747 \$4,747 \$4,747 \$4,747 \$4,747 \$4,747 \$4,747 \$4,747 \$4,747 \$4,747 \$4,747 \$4,747 \$4,747 \$4,747 \$4,747 \$4,747 \$4,747 \$4,747 \$4,747 \$4,747 \$4,747 \$4,747 \$4,747 \$4,747 \$4,747 \$4,747 \$4,747 \$4,747 \$4,747 \$4,747 \$4,747 \$4,747 \$4,747 \$4,747 \$4,747 \$4,747 \$4,747 \$4,747 \$4,747 \$4,747 \$4,747 \$4,747 \$4,747 \$4,747 \$4,747 \$4,747 \$4,747 \$4,747 \$4,747 \$4,747 \$4,747 \$4,747 \$4,747 \$4,747 \$4,747 \$4,747 \$4,747 \$4,747 \$4,747 \$4,747 \$4,747 \$4,747 \$4,747 \$4,74	CHARITON		· ·			Ĭ				_	\$0
CLAY 50 \$21,459 2,764 \$378,374 0 \$0 \$0 351 \$2,281,217 9 \$35,79 CLINTON 0 \$0 313 \$44,890 0 \$0 37 \$236,859 0 \$\$. COLE 5 \$1,414 1,276 \$186,394 0 \$0 \$0 2 \$599,761 175 \$320,64 COOPER 0 \$0 432 \$54,002 0 \$0 50 98 \$465,577 0 \$\$. COOPER 0 \$50 432 \$54,002 0 \$50 98 \$465,577 0 \$\$. CRAWFORD 1 \$422 964 \$133,434 0 \$0 \$0 3 \$3 \$3,244 2 \$444 DADE 0 \$50 \$247 \$32,562 0 \$50 4 \$18,881 0 \$\$. DAILAS 4 \$1,772 656 \$91,884 0 \$50 13 \$67,987 0 \$\$. DAILAS 4 \$1,772 656 \$91,884 0 \$50 13 \$67,987 0 \$\$. DAILAS 4 \$1,772 656 \$91,884 0 \$50 13 \$67,987 0 \$\$. DAILAS 1 \$422 224 \$33,932 6 \$29,345 25 \$113,879 0 \$\$. DENT 1 \$422 662 \$91,741 0 \$50 55 \$419,302 0 \$\$. DENT 1 \$422 662 \$91,741 0 \$50 55 \$419,302 0 \$\$. DUNKLIN 14 \$7,448 2,085 \$277,782 0 \$50 189 \$799,882 11 \$38,033 68,000 0 \$0 39 1 \$54,000 0 \$\$. DUNKLIN 14 \$7,448 2,085 \$277,782 0 \$50 189 \$799,882 11 \$38,033 68,000 0 \$0 39 1 \$54,000 0 \$\$. DUNKLIN 1 \$422 219 \$30,954 0 \$50 199 \$799,882 11 \$38,033 68,000 0 \$\$. GRENTY 1 \$422 199 \$30,954 0 \$50 199 \$799,882 11 \$38,033 68,000 0 \$\$. GRENTY 1 \$422 219 \$30,954 0 \$\$. GRENTY 1 \$422 219 \$30,954 0 \$\$. GRENEN 12 \$4,684 6,925 \$955,795 0 \$\$. GRENDY 1 \$422 34,684 6,925 \$955,795 0 \$\$. GRENDY 1 \$422 34,484 272 \$36,179 0 \$\$. GRENDY 1 \$422 34,484 35,575,444 0 \$\$. GRENDY 2 \$\$. GRENDY 1 \$422 \$1,498 \$79,744 0 \$\$. GRENDY 2 \$\$. GRENDY 3 \$\$. GRENDY 1 \$\$. GRENDY 1 \$\$. GRENDY 2 \$\$. GRENDY 3 \$\$. GRENDY 3 \$\$. GRENDY 4 \$\$. GRENDY 4 \$\$. GRENDY 5 \$\$. GRENDY 5 \$\$. GRENDY 5 \$\$. GRENDY 5 \$\$. GRENDY 6 \$\$. GRENDY 6 \$\$. GRENDY 7		10									\$0
CLINTON 0 \$0 \$31 \$44,890 0 \$0 \$0 37 \$236,859 0 \$36 COLE 5 \$1,414 1,276 \$186,394 0 \$0 \$0 92 \$8593,761 175 \$320,644 COOPER 0 \$0 \$0 42 \$854,002 0 \$0 \$0 92 \$8593,761 175 \$320,644 COOPER 0 \$0 \$0 42 \$854,002 0 \$0 \$0 98 \$466,577 0 \$0 \$36 \$466,577 0 \$0 \$36 \$466,577 0 \$0 \$36 \$466,577 0 \$0 \$36 \$466,577 0 \$0 \$36 \$466,577 0 \$0 \$36 \$466,577 0 \$0 \$36 \$466,577 0 \$0 \$36 \$466,577 0 \$0 \$36 \$466,577 0 \$0 \$36 \$466,577 0 \$0 \$36 \$466,577 0 \$0 \$36 \$466,577 0 \$0 \$36 \$466,577 0 \$0 \$36 \$466,577 0 \$0 \$36 \$466,577 0 \$0 \$36 \$466,577 0 \$0 \$36 \$466,577 0 \$0 \$36 \$466,577 0 \$0 \$36 \$466,577 \$0 \$36 \$46 \$466,577 \$0 \$36 \$466,577 \$0 \$36 \$466,577 \$0 \$36 \$466,577 \$0 \$36 \$466,577 \$0 \$36 \$466,577 \$0 \$36 \$466,577 \$0 \$36 \$466,577 \$0 \$36 \$466,577 \$0 \$36 \$466,577 \$0 \$36 \$466,577 \$0 \$36 \$466,577 \$0 \$36 \$466,577 \$0 \$36 \$466,577 \$0 \$36 \$466,577 \$0 \$36 \$466,577 \$0 \$36 \$466,577 \$0 \$36 \$466,577 \$0 \$36 \$466,577 \$0 \$36 \$466,577 \$0 \$36 \$466,577 \$0 \$36 \$466,577 \$0 \$36 \$466,577 \$0 \$36 \$466,577 \$0 \$36 \$466,577 \$0 \$36 \$466,577 \$0 \$36 \$466,577 \$0 \$36 \$466,577 \$0 \$36 \$466,577 \$0 \$36 \$466,577 \$0 \$36 \$466,577 \$0 \$36 \$466,577 \$0 \$36 \$466,577 \$0 \$36 \$466,577 \$0 \$36 \$466,577 \$0 \$36 \$466,577 \$0 \$36 \$466,577 \$0 \$36 \$466,577 \$0 \$36 \$466,577 \$0 \$36 \$466,577 \$0 \$36 \$466,577 \$0 \$36 \$466,577 \$0 \$36 \$466,577 \$0 \$36 \$466,577 \$0 \$36 \$466,577 \$0 \$36 \$466,577 \$0 \$36 \$466,577 \$0 \$36 \$466,577 \$0 \$36 \$466,577 \$0 \$36 \$466,577 \$0 \$36 \$466,577 \$0 \$36 \$466,577 \$0 \$36 \$466,577 \$0 \$36 \$466,577 \$0 \$36 \$466,577 \$0 \$36 \$466,577 \$0 \$36 \$466,577 \$0 \$36 \$466,577 \$0 \$36 \$466,577 \$0 \$36 \$466,577 \$0 \$36 \$466,577 \$0 \$36 \$466,577 \$0 \$36 \$466,577 \$0 \$36 \$466,577 \$0 \$36 \$466,577 \$0 \$36 \$466,577 \$0 \$36 \$466,577 \$0 \$36 \$466,577 \$0 \$36 \$466,577 \$0 \$36 \$466,577 \$0 \$36 \$466,577 \$0 \$36 \$466,577 \$0 \$36 \$466,577 \$0 \$36 \$466,577 \$0 \$36 \$466,577 \$0 \$36 \$466,577 \$0 \$36 \$466,577 \$0 \$36 \$466,577 \$0 \$36 \$466,577 \$0 \$36 \$466,577 \$0 \$36 \$466,577 \$0 \$36 \$466,577 \$0 \$36 \$466,577 \$0 \$36 \$466,577 \$0 \$36 \$466,577 \$0 \$36 \$466,577 \$0 \$36 \$466,577 \$0 \$36 \$466,577 \$0 \$36 \$466,577 \$0 \$36 \$466,577 \$0 \$36 \$466,577 \$0 \$36 \$466,577 \$0 \$36	CLARK		· ·						. ,		
COLE 5 \$ \$1,414 1,276 \$186,394 0 \$0 \$0 92 \$593,761 175 \$320,64 COOPER 0 \$0 \$0 432 \$540,02 0 \$0 \$0 98 \$466,577 0 \$\$ \$40 COOPER 0 \$0 \$0 432 \$540,02 0 \$0 \$0 98 \$466,577 0 \$\$ \$40 COOPER 0 \$0 \$0 \$242 \$540,02 0 \$0 \$0 30 \$33,244 2 \$440 DADE 0 \$0 \$0 247 \$32,562 0 \$0 \$0 4 \$18,881 0 \$\$ \$40 DADE 0 \$0 \$0 247 \$32,562 0 \$0 \$0 4 \$18,881 0 \$\$ \$40 DADE 0 \$0 \$0 205 \$26,264 0 \$0 \$0 13 \$67,997 0 \$\$ \$40 DALIAS 4 \$1,772 \$656 \$91,884 0 \$0 \$0 5 \$21,475 1 \$233 DEKALB 1 \$422 284 \$39,932 6 \$29,345 25 \$113,879 0 \$\$ \$50 DEKALB 1 \$422 284 \$39,932 6 \$29,345 25 \$113,879 0 \$\$ \$50 DEKALB 1 \$422 662 \$91,741 0 \$0 \$0 \$55 \$419,302 0 \$\$ \$50 DOUGLAS 0 \$0 \$0 \$595 \$84,648 0 \$0 \$0 \$15 \$152,360 15 \$9.54 DUNKIN 14 \$7,448 2,085 \$277,782 0 \$0 \$0 28 \$57,127 2 \$333 FGANCIND 14 \$7448 2,085 \$277,782 0 \$0 \$0 28 \$57,127 2 \$333 FGANCIND 14 \$422 219 \$30,954 0 \$0 \$0 169 \$799,882 111 \$38,035 GGENTRY 1 \$422 219 \$30,954 0 \$0 \$0 17 \$65,818 0 \$\$ \$66,818 0 \$\$ \$66,818 0 \$\$ \$66,818 0 \$\$ \$66,818 0 \$\$ \$66,818 0 \$\$ \$67,918 0 \$\$ \$79,882 111 \$38,035 GGENTRY 1 \$422 219 \$30,954 0 \$0 \$0 \$95 \$715,876 0 \$\$ \$95,474 0 \$\$ \$10,974 0 \$\$ \$10,974 0 \$\$ \$10,974 0 \$\$ \$10,974 0 \$\$ \$10,974 0 \$\$ \$10,974 0 \$\$ \$10,974 0 \$\$ \$10,974 0 \$\$ \$10,974 0 \$\$ \$10,974 0 \$\$ \$10,974 0 \$\$ \$10,974 0 \$\$ \$10,974 0 \$\$ \$10,974 0 \$\$ \$10,974 0 \$\$ \$10,974 0 \$\$ \$10,974 0 \$\$ \$10,974 0 \$\$ \$10,974 0 \$\$ \$10,974 0 \$\$ \$10,974 0 \$\$ \$10,974 0 \$\$ \$10,974 0 \$\$ \$10,974 0 \$\$ \$10,974 0 \$\$ \$10,974 0 \$\$ \$10,974 0 \$\$ \$10,974 0 \$\$ \$10,974 0 \$\$ \$10,974 0 \$\$ \$10,974 0 \$\$ \$10,974 0 \$\$ \$10,974 0 \$\$ \$10,974 0 \$\$ \$10,974 0 \$\$ \$10,974 0 \$\$ \$10,974 0 \$\$ \$10,974 0 \$\$ \$10,974 0 \$\$ \$10,974 0 \$\$ \$10,974 0 \$\$ \$10,974 0 \$\$ \$10,974 0 \$\$ \$10,974 0 \$\$ \$10,974 0 \$\$ \$10,974 0 \$\$ \$10,974 0 \$\$ \$10,974 0 \$\$ \$10,974 0 \$\$ \$10,974 0 \$\$ \$10,974 0 \$\$ \$10,974 0 \$\$ \$10,974 0 \$\$ \$10,974 0 \$\$ \$10,974 0 \$\$ \$10,974 0 \$\$ \$10,974 0 \$\$ \$10,974 0 \$\$ \$10,974 0 \$\$ \$10,974 0 \$\$ \$10,974 0 \$\$ \$10,974 0 \$\$ \$10,974 0 \$\$ \$10,974 0 \$\$ \$10,974 0 \$\$ \$10,974 0 \$\$ \$10,974 0 \$\$ \$10,974 0 \$\$ \$10,974 0 \$\$ \$10,974 0 \$\$ \$10,974 0 \$\$ \$10,974 0 \$\$ \$10,974 0 \$\$ \$10,974 0 \$\$ \$10,974 0 \$\$ \$10,974									. , ,		
COOPER 0 S0 432 \$54,002 0 \$0 98 \$465,577 0 \$36 CRAWFORD 1 \$422 964 \$133,434 0 \$0 \$0 3 3 \$3,244 2 \$444 2 \$444 2 \$454 0 \$0 \$0 \$0 \$0 \$4 \$18,881 0 \$36 DALES 0 0 \$0 \$247 \$32,562 0 \$0 \$0 4 \$18,881 0 \$36 DALES 0 \$0 \$247 \$32,562 0 \$0 \$0 4 \$18,881 0 \$36 DALES 0 \$0 \$0 \$0 \$0 \$0 \$0 \$0 \$13 \$67,987 0 \$36 DALES 0 \$0 \$0 \$0 \$0 \$0 \$0 \$0 \$0 \$13 \$67,987 0 \$36 DALES 0 \$0 \$0 \$0 \$0 \$0 \$0 \$0 \$26,264 0 \$0 \$0 \$5 \$21,475 1 \$233 DALES 0 \$0 \$0 \$0 \$0 \$0 \$26 \$36,264 0 \$0 \$0 \$5 \$21,475 1 \$233 DENT 1 \$422 \$662 \$91,741 0 \$0 \$0 \$5 \$413,879 0 \$36 DENT 1 \$422 \$662 \$91,741 0 \$0 \$0 \$5 \$419,302 0 \$36 DENT 1 \$422 \$662 \$91,741 0 \$0 \$0 \$5 \$419,302 0 \$36 DOUGLAS 0 \$0 \$0 \$59 \$84,648 0 \$0 \$0 \$15 \$152,300 \$15 \$9.544 DOUGLAS 0 \$0 \$0 \$59 \$84,648 0 \$0 \$0 \$15 \$152,300 \$15 \$9.544 DOUGLAS 0 \$0 \$0 \$59 \$828,812 0 \$0 \$0 \$15 \$152,300 \$15 \$9.544 DOUGLAS 0 \$0 \$0 \$59 \$828,812 0 \$0 \$0 \$169 \$799,882 \$11 \$38,034 GASCONADE 0 \$0 \$0 \$391 \$54,806 0 \$0 \$17 \$65,818 0 \$36,035 GRENTRY 1 \$422 \$19 \$30,954 0 \$0 \$0 \$95 \$715,876 0 \$36 GRENTRY 1 \$422 \$37 \$49,178 0 \$0 \$0 \$95 \$715,876 0 \$36 GRENTRY 1 \$422 \$37 \$49,178 0 \$0 \$0 \$12 \$73,054 0 \$36 GRENTRY 0 \$0 \$0 \$366 \$53,734 0 \$0 \$0 \$12 \$73,054 0 \$36 HENRY 0 \$0 \$0 \$366 \$53,734 0 \$0 \$0 \$14 \$3,386 0 \$36 HENRY 0 \$0 \$0 \$366 \$53,734 0 \$0 \$0 \$14 \$3,386 0 \$36 HOWARD 2 \$844 \$272 \$366,119 0 \$0 \$0 \$14 \$3,386 0 \$36 HOWARD 2 \$844 \$272 \$366,119 0 \$0 \$0 \$14 \$3,386 0 \$36 HOWARD 1 \$1 \$3,960 \$3,110,778 0 \$0 \$0 \$0 \$17,540 \$20 \$5 \$143,000 \$30 \$30 \$36 \$36,000 \$30 \$37,550,000 \$30 \$30 \$36 \$36,000 \$30 \$30 \$37,550,000 \$30 \$30 \$37,550,000 \$30 \$30 \$30 \$30 \$30 \$30 \$30 \$30 \$30											
CRAWFORD 1 \$422 964 \$133,434 0 \$0 \$0 3 \$3,244 2 \$444 DADE 0 \$0 247 \$22,562 0 \$0 \$0 4 \$18,881 0 \$5 DALLAS 4 \$1,772 656 \$91,884 0 \$0 \$0 13 \$57,987 0 \$5 DAVIESS 0 \$50 205 \$26,264 0 \$0 \$0 \$13 \$57,987 0 \$5 DAVIESS 1 \$1 \$422 284 \$39,932 6 \$29,345 25 \$113,879 0 \$5 DEKALB 1 \$422 284 \$39,932 6 \$29,345 25 \$113,879 0 \$5 DENT 1 \$422 662 \$91,741 0 \$0 \$5 5 \$419,302 0 \$5 DOUGLAS 0 \$0 \$0 595 \$84,648 0 \$0 \$0 15 \$152,600 15 \$9,544 DUNKLIN 14 \$7,448 2,085 \$277,782 0 \$0 \$0 28 \$57,127 2 \$333 FRANKLIN 6 \$2,532 2,095 \$283,812 0 \$0 \$0 189 \$799,882 11 \$38,033 GASCONADE 0 \$0 \$0 391 \$54,806 0 \$0 17 \$65,818 0 \$5 GENTRY 1 \$422 219 \$30,954 0 \$0 \$0 95 \$715,876 0 \$3 GENTRY 1 \$422 219 \$30,954 0 \$0 \$0 \$56 \$5,207,001 5 \$2,773 GREENE 12 \$4,684 6,925 \$955,795 0 \$0 \$0 \$26 \$5,715,876 0 \$34 HARRISON 0 \$0 \$0 298 \$41,540 0 \$0 \$0 \$1 \$2 \$73,054 0 \$34 HCKORY 0 \$0 \$0 36 \$53,734 0 \$0 \$0 \$1 \$2 \$33,688 0 \$34 HOWARD 2 \$844 272 \$36,119 0 \$0 \$0 \$9 \$66 \$28,843 0 \$34 HOWARD 2 \$844 272 \$36,119 0 \$0 \$0 \$9 \$61,083 3 \$3,244 LEFFERSON 19 \$30,354 0 \$0 \$0 \$9 \$61,083 3 \$2,274 HOWELL 10 \$3,650 2,034 \$277,070 0 \$0 \$0 \$9 \$61,083 3 \$3,240 LEFFERSON 19 \$30,354 0 \$0 \$0 \$9 \$61,083 3 \$3,240 LEFFERSON 19 \$30,354 0 \$0 \$0 \$1 \$3,368 0 \$5,400 LEFFERSON 19 \$30,354 0 \$0 \$0 \$1 \$3,368 0 \$5,400 LEFFERSON 19 \$50,334 \$14,413 \$1,982,561 0 \$0 \$0 \$9 \$61,083 3 \$2,274 HOWELL 10 \$3,650 2,034 \$274,070 0 \$0 \$0 \$9 \$61,083 3 \$2,274 HOWELL 10 \$3,650 2,034 \$274,070 0 \$0 \$0 \$9 \$61,083 3 \$2,274 HOWELL 10 \$3,650 2,034 \$274,070 0 \$0 \$0 \$9 \$61,083 3 \$2,274 HOWELL 10 \$3,650 2,034 \$274,070 0 \$0 \$0 \$9 \$61,083 3 \$2,274 HOWELL 10 \$3,650 2,034 \$274,070 0 \$0 \$0 \$9 \$61,083 3 \$2,274 HOWELL 10 \$3,650 2,034 \$274,070 0 \$0 \$0 \$9 \$61,083 3 \$2,274 HOWELL 10 \$3,650 2,034 \$274,070 0 \$0 \$0 \$9 \$61,083 3 \$2,274 HOWELL 10 \$3,650 2,034 \$274,070 0 \$0 \$0 \$9 \$61,083 3 \$2,274 HOWELL 10 \$3,650 2,034 \$274,070 0 \$0 \$0 \$9 \$61,083 3 \$2,274 HOWELL 10 \$3,650 2,034 \$274,070 0 \$0 \$0 \$9 \$61,083 3 \$2,274 HOWELL 10 \$3,650 2,034 \$274,070 0 \$0 \$0 \$9 \$61,083 30 \$2,250,093 0 \$3,444 LEFFERSON 19 \$5,660 3,312 \$455,732 0 \$0 \$0 \$2,856,423 3 \$3,474 LEF			. ,							•	
DADLE 0 \$0 \$0 247 \$32,562 0 \$0 \$0 4 \$18,881 0 \$1 DALLAS 4 \$1,772 656 \$91,884 0 \$0 \$0 13 \$67,987 0 \$50 DALLAS 0 \$0 \$0.00 \$205 \$26,264 0 \$0 \$0 5 \$21,475 1 \$233 DEKALB 1 \$422 284 \$39,932 6 \$29,345 25 \$113,879 0 \$50 DENT 1 \$422 662 \$91,741 0 \$0 \$0 55 \$419,302 0 \$50 DENT 1 \$422 662 \$91,741 0 \$0 \$0 55 \$419,302 0 \$50 DENT 1 \$422 662 \$91,741 0 \$0 \$0 55 \$419,302 0 \$50 DUIGLAS 0 \$0 \$0 595 \$84,648 0 \$0 \$0 15 \$152,360 15 \$9.544 DUNKLIN 14 \$7,448 2,065 \$277,782 0 \$0 \$0 28 \$57,127 2 \$333 FRANKLIN 6 \$2,532 2,095 \$283,812 0 \$0 169 \$799,882 11 \$38,033 GASCONADE 0 \$0 \$391 \$54,806 0 \$0 \$17 \$65,818 0 \$50 GENTRY 1 \$422 219 \$30,954 0 \$0 95 \$715,676 0 \$50 GREENE 12 \$4,684 6,925 \$955,795 0 \$0 \$0 56 \$5,207,001 5 \$2,777 GRUNDY 1 \$422 357 \$49,178 0 \$0 \$0 34 \$184,679 0 \$50 HENRY 0 \$0 820 \$110,778 0 \$0 \$0 34 \$184,679 0 \$50 HENRY 0 \$0 820 \$110,778 0 \$0 \$0 34 \$184,679 0 \$50 HENRY 0 \$0 820 \$110,778 0 \$0 \$0 \$28,843 0 \$50 HOUTO 0 \$0 100 \$13,400 0 \$0 \$1 \$3,360 0 \$50 HOWARD 2 \$844 272 \$36,119 0 \$0 \$0 \$9 \$661,083 3 \$2,277 HOWARD 2 \$1,498 \$79,575,144 0 \$0 \$0 \$9 \$155,402 \$76 \$443,900 HONDRON 0 \$2 \$344 272 \$36,119 0 \$0 \$0 \$9 \$661,083 3 \$2,277 HOWARD 1 \$1,413 \$1,492,561 0 \$0 \$0 \$973 \$6,685,386 797 \$982,699 JACKSON 82 \$33,189 14,413 \$1,982,561 0 \$0 \$0 \$28 \$41,640 30 \$0 \$14 \$33,309 0 \$51 JACKSON 0 \$0 \$0 \$14 \$3,360 0 \$0 \$14 \$33,309 0 \$51 JACKSON 0 \$0 \$0 \$14 \$13,400 0 \$0 \$0 \$28 \$116,400 \$100 \$477,168 0 \$2,277 JACKSON 0 \$2 \$344 272 \$36,119 0 \$0 \$0 \$9 \$661,083 3 \$2,277 JACKSON 0 \$2 \$344 272 \$36,119 0 \$0 \$0 \$9 \$661,083 3 \$2,277 JACKSON 0 \$2 \$344 272 \$36,119 0 \$0 \$0 \$9 \$661,083 3 \$2,277 JACKSON 0 \$2 \$344 272 \$36,119 0 \$0 \$0 \$100 \$777,168 0 \$144,300 JACKSON 0 \$0 \$14 \$1,413 \$1,982,561 0 \$0 \$0 \$28 \$456,404 70 \$180,997 2 \$154,390 JACKSON 0 \$2 \$34,48 579 \$75,144 0 \$0 \$0 \$29 \$155,402 76 \$40,292 JACKSON 0 \$2 \$33,189 14,413 \$1,982,561 0 \$0 \$0 \$28 \$140,339 0 \$144 \$11,61,339 0 \$144 \$17,688 0 \$0 \$0 \$2 \$156,642 \$0 \$0 \$150 \$144 \$11,61,630 0 \$154 \$12,984 JACKSON 0 \$0 \$14 \$17,688 0 \$0 \$0 \$2 \$140,339 0 \$154 \$12,984 JACKSON 0 \$0 \$14 \$17,688 0 \$0 \$0 \$2 \$140,339 0 \$154 \$12,984		0									
DALLAS 4 \$1,772 656 \$91,884 0 \$0 \$0 13 \$67,987 0 \$60 DAVIESS 0 \$0 \$0 205 \$26,264 0 \$0 \$0 5 \$21,475 1 \$233 DEKALB 1 \$422 284 \$39,932 6 \$29,345 25 \$113,879 0 \$50 DENT 1 \$422 662 \$91,741 0 \$0 \$0 55 \$419,302 0 \$50 DUNCLIN 1 \$442 \$662 \$91,741 0 \$0 \$0 55 \$419,302 0 \$50 DUNKLIN 1 \$44 \$7,448 2,085 \$277,782 0 \$0 \$0 15 \$152,360 15 \$95,640 DUNKLIN 1 \$4 \$7,448 2,085 \$277,782 0 \$0 \$0 28 \$57,127 2 \$333 FRANKLIN 6 \$52,532 \$2,095 \$283,812 0 \$0 \$0 169 \$799,882 11 \$38,033 GASCONADE 0 \$0 \$0 391 \$54,806 0 \$0 \$17 \$65,818 0 \$50 GENTRY 1 \$422 219 \$30,954 0 \$0 95 \$715,876 0 \$50 GENTRY 1 \$422 219 \$30,954 0 \$0 95 \$715,876 0 \$50 GENTRY 1 \$422 357 \$49,178 0 \$0 \$0 169 \$799,882 11 \$38,033 GREENE 12 \$4,684 6,925 \$9955,795 0 \$0 \$0 568 \$52,0701 5 \$2,77 GRUNDY 1 \$422 357 \$49,178 0 \$0 \$0 12 \$73,054 0 \$30 HARRISON 0 \$0 298 \$41,540 0 \$0 \$0 34 \$184,679 0 \$50 HICKORY 0 \$0 80 366 \$53,734 0 \$0 \$0 \$6 \$28,843 0 \$50 HOLT 0 \$0 100 \$13,400 0 \$0 \$0 \$1 \$33,860 \$36,85,360 \$36,85,360 \$36,85,360 \$36,85,360 \$36,85,360 \$36,85,360 \$36,85,360 \$36,85,360 \$36,85,360 \$36,85,360 \$36,85,360 \$36,85,360 \$36,85,360 \$36,85,360 \$36,85,360 \$36,85,360 \$36,85,360 \$36,85,360 \$36,85,360 \$36,85,360 \$36,85,360 \$36,85,360 \$36,85,360 \$36,85,360 \$36,85,360 \$36,85,360 \$36,85,360 \$36,85,360 \$36,85,360 \$36,85,360 \$36,85,360 \$36,85,360 \$36,85,360 \$36,85,360 \$36,85,360 \$36,85,360 \$36,85,360 \$36,85,360 \$36,85,360 \$36,85,360 \$36,85,360 \$36,85,360 \$36,85,360 \$36,85,360 \$36,85,360 \$36,85,360 \$36,85,360 \$36,85,360 \$36,85,360 \$36,85,360 \$36,85,360 \$36,85,360 \$36,85,360 \$36,85,360 \$36,85,360 \$36,85,360 \$36,85,360 \$36,85,360 \$36,85,360 \$36,85,360 \$36,85,360 \$36,85,360 \$36,85,360 \$36,85,360 \$36,85,360 \$36,85,360 \$36,85,360 \$36,85,360 \$36,85,360 \$36,85,360 \$36,85,360 \$36,85,360 \$36,85,360 \$36,85,360 \$36,85,360 \$36,85,360 \$36,85,360 \$36,85,360 \$36,85,360 \$36,85,360 \$36,85,360 \$36,85,360 \$36,85,360 \$36,85,360 \$36,85,360 \$36,85,360 \$36,85,360 \$36,85,360 \$36,85,360 \$36,85,360 \$36,85,360 \$36,85,360 \$36,85,360 \$36,85,360 \$36,85,360 \$36,85,360 \$36,85,360 \$36,85,360 \$36,85,360 \$36,85,360 \$36,85,360 \$36,85,3		1	-								
DAVIESS 0 \$0 \$0 \$0 \$265 \$26,264 0 \$0 \$0 \$5 \$21,475 1 \$-\$235 DEKALB 1 \$422 284 \$39,932 6 \$29,345 25 \$113,879 0 \$\$10 DENT 1 \$422 662 \$91,741 0 \$0 \$0 55 \$419,302 0 \$\$10 DOUGLAS 0 \$0 \$0 \$55 \$84,648 0 \$0 \$0 15 \$152,360 15 \$9,540 DUNKLIN 14 \$7,448 2,085 \$277,782 0 \$0 \$0 28 \$57,127 2 \$335 FRANKLIN 6 \$2,532 2,095 \$283,812 0 \$0 \$0 169 \$799,882 11 \$38,033 GASCONADE 0 \$0 \$30 391 \$54,806 0 \$0 \$0 17 \$66,818 0 \$\$\$67,127 1 \$3422 219 \$30,954 0 \$0 \$0 \$55 \$56,818 0 \$\$\$\$67,127 1 \$422 219 \$30,954 0 \$0 \$0 \$55 \$56,818 0 \$\$\$\$67,127 1 \$422 219 \$30,954 0 \$0 \$0 \$56 \$\$\$\$5,207,001 5 \$\$\$\$\$\$67,127 \$0 \$\$\$\$\$67,127 \$0 \$\$\$\$\$67,127 \$0 \$\$\$\$\$67,127 \$0 \$\$\$\$\$67,127 \$0 \$\$\$\$\$41,540 \$0 \$0 \$0 \$17 \$\$\$\$\$65,818 0 \$0 \$\$\$\$\$\$68,127,127 \$0 \$\$\$\$\$67,127 \$0 \$\$\$\$\$\$67,127 \$0 \$\$\$\$\$\$67,127 \$0 \$\$\$\$\$\$67,127 \$0 \$\$\$\$\$\$\$67,127 \$0 \$\$\$\$\$\$\$67,127 \$0 \$\$\$\$\$\$\$\$\$67,127 \$0 \$\$\$\$\$\$\$\$\$\$\$\$\$67,127 \$0 \$\$\$\$\$\$\$\$\$\$\$\$\$\$\$\$\$\$\$\$\$\$\$\$\$\$\$\$\$\$\$\$\$\$		0	-								
DEKALB 1 \$422 284 \$39,932 6 \$29,345 25 \$113,879 0 \$30 DENT 1 \$422 662 \$91,741 0 \$0 50 55 \$419,302 0 \$\$1 DOUGLAS 0 \$0 \$0 595 \$84,648 0 \$0 \$0 15 \$152,360 15 \$9.549 DOUNKLIN 14 \$7,448 2,085 \$277,782 0 \$0 28 \$57,127 2 \$33 FRANKLIN 6 \$2,532 2,095 \$283,812 0 \$0 169 \$799,882 11 \$38,032 GASCONADE 0 \$0 391 \$54,806 0 \$0 17 \$55,818 0 \$\$36,665,366 \$6,685,366 \$6,925 \$955,795 0 \$0 50 28 \$73,054 0 \$\$\$\$\$\$\$4,644 6,925 \$955,795 0 \$0 50 56 \$5,207,001 5 \$2,777 GRUNDY 1 \$422 357 \$49,178 0 \$0 12 \$73,054 0 \$\$\$\$\$\$\$\$\$\$\$\$\$\$\$\$\$\$\$\$\$\$\$\$\$\$\$\$\$\$\$\$\$\$		0	. ,		+ - ,						
DENT 1 \$422 662 \$91,741 0 \$0 \$0 55 \$419,302 0 \$30 DOUGLAS 0 \$0 \$0 595 \$84,648 0 \$0 \$0 15 \$152,360 15 \$9,540 DOUGLAS 14 \$7,448 2,085 \$277,782 0 \$0 \$0 28 \$57,127 2 \$333 FRANKLIN 6 \$2,532 2,095 \$283,812 0 \$0 \$0 169 \$799,882 11 \$38,033 GASCONADE 0 \$0 391 \$54,806 0 \$0 \$17 \$65,818 0 \$36,033 GRENRY 1 \$422 219 \$30,954 0 \$0 99 \$715,876 0 \$3 \$68,000 \$3 \$17 \$65,818 0 \$36,033 GRENRY 1 \$422 219 \$30,954 0 \$0 99 \$715,876 0 \$3 \$68,000 \$3 \$12 \$4,684 6,925 \$955,795 0 \$0 \$0 568 \$5,207,001 \$0 \$2,773 GRUNDY 1 \$422 357 \$49,178 0 \$0 12 \$73,054 0 \$3 \$44,000 \$44,000 \$44,000 \$44,000 \$44,000 \$44,000 \$44,000 \$44,000 \$44,000 \$44,000 \$44,000 \$44,000 \$44,000 \$44,000 \$44,000 \$44,000 \$44,000 \$44,000 \$44,000 \$44,000 \$44,000 \$44,000 \$44,000 \$44,000 \$44,000 \$44,000 \$44,000 \$44,000 \$44,000 \$44,000 \$44,000 \$44,000 \$44,000 \$44,000 \$44,000 \$44,000 \$44,000 \$44,000 \$44,000 \$44,000 \$44,000 \$44,000 \$44,000 \$44,000 \$44,000 \$44,000 \$44,000 \$44,000 \$44,000 \$44,000 \$44,000 \$44,000 \$44,000 \$44,000 \$44,000 \$44,000 \$44,000 \$44,000 \$44,000 \$44,000 \$44,000 \$44,000 \$44,000 \$44,000 \$44,000 \$44,000 \$44,000 \$44,000 \$44,000 \$44,000 \$44,000 \$44,000 \$44,000 \$44,000 \$44,000 \$44,000 \$44,000 \$44,000 \$44,000 \$44,000 \$44,000 \$44,000 \$44,000 \$44,000 \$44,000 \$44,000 \$44,000 \$44,000 \$44,000 \$44,000 \$44,000 \$44,000 \$44,000 \$44,000 \$44,000 \$44,000 \$44,000 \$44,000 \$44,000 \$44,000 \$44,000 \$44,000 \$44,000 \$44,000 \$44,000 \$44,000 \$44,000 \$44,000 \$44,000 \$44,000 \$44,000 \$44,000 \$44,000 \$44,000 \$44,000 \$44,000 \$44,000 \$44,000 \$44,000 \$44,000 \$44,000 \$44,000 \$44,000 \$44,000 \$44,000 \$44,000 \$44,000 \$44,000 \$44,000 \$44,000 \$44,000 \$44,000 \$44,000 \$44,000 \$44,000 \$44,000 \$44,000 \$44,000 \$44,000 \$44,000 \$44,000 \$44,000 \$44,000 \$44,000 \$44,000 \$44,000 \$44,000 \$44,000 \$44,000 \$44,000 \$44,000 \$44,000 \$44,000 \$44,000 \$44,000 \$44,000 \$44,000 \$44,000 \$44,000 \$44,000 \$44,000 \$44,000 \$44,000 \$44,000 \$44,000 \$44,000 \$44,000 \$44,000 \$44,000 \$44,000 \$44,000 \$44,000 \$44,000 \$44,000 \$44,000 \$44,000 \$44,000 \$44,000 \$44,000 \$44,000 \$44,000 \$44,000 \$44,000 \$44,000 \$44,000 \$44,000 \$44,000 \$44,000 \$44,000 \$4		1							. ,		\$0
DOUGLAS 0 \$0 595 \$84,648 0 \$0 15 \$152,360 15 \$9,54 DUNKLIN 14 \$7,448 2,085 \$277,782 0 \$0 28 \$57,127 2 \$333 FRANKLIN 6 \$2,532 2,095 \$283,812 0 \$0 169 \$799,882 11 \$36,035 GASCONADE 0 \$0 391 \$54,806 0 \$0 17 \$66,818 0 \$56 GENTRY 1 \$422 219 \$30,954 0 \$0 95 \$715,876 0 \$6 GENTRY 1 \$422 219 \$30,954 0 \$0 95 \$715,876 0 \$6 GREENE 12 \$4,684 6,925 \$955,795 0 \$0 566 \$5,207,001 5 \$2,777 GREENE 12 \$4,684 6,925 \$955,795 0 \$0 \$0 \$12 \$1,745 <td></td> <td>1</td> <td>¥ :</td> <td></td> <td></td> <td></td> <td></td> <td></td> <td></td> <td></td> <td>**</td>		1	¥ :								**
DUNKLIN 14 \$7,448 2,085 \$277,782 0 \$0 28 \$57,127 2 \$333 FRANKLIN 6 \$2,532 2,095 \$283,812 0 \$0 169 \$799,882 11 \$38,033 GASCONADE 0 \$0 \$0 \$391 \$54,806 0 \$0 \$17 \$65,818 0 \$66 GENTRY 1 \$422 219 \$30,954 0 \$0 95 \$715,876 0 \$6 GENERIC 12 \$4,684 6,925 \$955,795 0 \$0 \$66 \$5,207,001 5 \$2,777 GRUNDY 1 \$422 357 \$49,178 0 \$0 12 \$73,054 0 \$5 HARRISON 0 \$0 \$0 298 \$41,540 0 \$0 34 \$184,679 0 \$0 HICKORY 0 \$0 80 \$53,734 0 \$0 6	DOUGLAS	0	-						. ,		
FRANKLIN 6 \$2,532 2,095 \$283,812 0 \$0 \$0 169 \$799,882 11 \$38,035 GASCONADE 0 \$0 391 \$54,806 0 \$0 \$0 17 \$565,818 0 \$36 GENTRY 1 \$422 219 \$30,954 0 \$0 \$0 95 \$715,876 0 \$36 GREENE 12 \$4,684 6,925 \$955,795 0 \$0 \$0 586 \$5,207,001 5 \$2,775 GRUNDY 1 \$422 337 \$49,178 0 \$0 12 \$73,054 0 \$36 GRUNDY 1 \$422 337 \$49,178 0 \$0 \$0 12 \$73,054 0 \$36 HARRISON 0 \$0 298 \$41,540 0 \$0 34 \$184,679 0 \$36 HARRISON 0 \$0 820 \$110,778 0 \$0 \$0 25 \$95,809 1 \$1 \$166 HICKORY 0 \$0 366 \$53,734 0 \$0 \$0 6 \$28,843 0 \$36 HICKORY 0 \$0 366 \$53,734 0 \$0 \$0 1 1 \$3,368 0 \$36 HICKORY 0 \$0 \$0 100 \$13,400 0 \$0 \$0 1 \$3,365 0 \$3,312 \$36,419 0 \$0 \$0 89 \$661,083 3 \$2,274 HOWELL 10 \$3,650 2,034 \$274,070 0 \$0 \$0 \$9 \$155,402 76 \$40,294 JACKSON 82 \$33,189 14,413 \$1,982,561 0 \$0 \$0 \$9 \$3 \$6,685,366 797 \$982,694 JACKSON 19 \$7,807 3,713 \$498,503 8 \$41,684 307 \$1,809,970 21 \$12,984 JACKSON 0 \$0 \$0 \$14 \$17,688 0 \$0 \$0 \$6 \$2,665,423 3 \$1,444 \$1,444 \$1,444 \$1,445 \$1,982,561 \$0 \$0 \$0 \$0 \$77,158 \$205 \$143,900 \$1,444 \$1,444 \$1,445 \$1,982,561 \$0 \$0 \$0 \$0 \$77 \$1,480,970 \$2 \$1,498 \$1,444 \$1,444 \$1,445 \$1,982,561 \$0 \$0 \$0 \$10 \$1,444,144 \$1,444 \$1,444 \$1,444 \$1,444 \$1,444 \$1,444 \$1,444 \$1,444 \$1,444 \$1,444 \$1,444 \$1,444 \$1,444 \$1,444 \$1,444 \$1,444 \$1,444 \$1,444 \$1,444 \$1,444 \$1,444 \$1,444 \$1,444 \$1,444 \$1,444 \$1,444 \$1,444 \$1,444 \$1,444 \$1,444 \$1,444 \$1,444 \$1,444 \$1,444 \$1,444 \$1,444 \$1,444 \$1,444 \$1,444 \$1,444 \$1,444 \$1,444 \$1,444 \$1,444 \$1,444 \$1,444 \$1,444 \$1,444 \$1,444 \$1,444 \$1,444 \$1,444 \$1,444 \$1,444 \$1,444 \$1,444 \$1,444 \$1,444 \$1,444 \$1,444 \$1,444 \$1,444 \$1,444 \$1,444 \$1,444 \$1,444 \$1,444 \$1,444 \$1,444 \$1,444 \$1,444 \$1,444 \$1,444 \$1,444 \$1,444 \$1,444 \$1,444 \$1,444 \$1,444 \$1,444 \$1,444 \$1,444 \$1,444 \$1,444 \$1,444 \$1,444 \$1,444 \$1,444 \$1,444 \$1,444 \$1,444 \$1,444 \$1,444 \$1,444 \$1,444 \$1,444 \$1,444 \$1,444 \$1,444 \$1,444 \$1,444 \$1,444 \$1,444 \$1,444 \$1,444 \$1,444 \$1,444 \$1,444 \$1,444 \$1,444 \$1,444 \$1,444 \$1,444 \$1,444 \$1,444 \$1,444 \$1,444 \$1,444 \$1,444 \$1,444 \$1,444 \$1,444 \$1,444 \$1,444 \$1,444 \$1,444 \$1,444 \$1,444 \$1,444 \$1,444 \$1,444 \$1,444 \$1,444 \$1,444 \$1,444 \$1,444 \$1,444 \$1	DUNKLIN	14									\$339
GASCONADE 0 \$0 391 \$54,806 0 \$0 177 \$65,818 0 \$6 GENTRY 1 \$422 219 \$30,954 0 \$0 95 \$715,876 0 \$5 GREENE 12 \$4,684 6,925 \$955,795 0 \$0 50 586 \$5,207,001 5 \$2,776 GRUNDY 1 \$422 357 \$49,178 0 \$0 12 \$73,054 0 \$6 GRUNDY 1 \$422 357 \$49,178 0 \$0 12 \$73,054 0 \$6 HARRISON 0 \$0 298 \$41,540 0 \$0 34 \$184,679 0 \$5 HENRY 0 \$0 \$0 366 \$53,734 0 \$0 \$0 25 \$95,809 1 \$166 HICKORY 0 \$0 366 \$53,734 0 \$0 \$0 6 \$28,843 0 \$5 HICKORY 0 \$0 \$0 366 \$53,734 0 \$0 \$0 6 \$28,843 0 \$5 HOLT 0 \$0 \$0 100 \$13,400 0 \$0 1 \$3,368 0 \$5 HOWARD 2 \$844 272 \$36,119 0 \$0 89 \$661,083 3 \$2,270 HICKORY 10 \$3,650 2,034 \$274,070 0 \$0 100 \$777,158 205 \$143,900 HIRON 2 \$1,498 579 \$75,144 0 \$0 \$0 973 \$6,685,386 797 \$982,699 JACKSON 82 \$33,189 14,413 \$1,982,561 0 \$0 \$0 973 \$6,685,386 797 \$982,699 JASPER 19 \$6,060 3,312 \$455,732 0 \$0 \$0 28 \$2,565,423 3 \$1,445 JOHNSON 0 \$0 733 \$110,355 0 \$0 \$0 \$87 \$645,117 0 \$\$ KNOX 0 \$0 \$141 \$17,688 0 \$0 \$0 \$8 \$140,389 0 \$\$ LAGLEDE 4 \$979 1,281 \$173,098 0 \$0 \$0 \$2 \$140,389 0 \$\$ LAGLEDE 4 \$979 1,281 \$173,098 0 \$0 \$0 \$2 \$142,161,363 0 \$\$ LAWRENCE 1 1 \$422 1,149 \$159,728 0 \$0 \$0 \$6 \$28,973 0 \$\$ LLEWIS 2 \$844 250 \$33,242 0 \$0 \$0 \$6 \$28,973 0 \$\$ LLINCOLN 3 \$886 1,151 \$156,482 0 \$0 \$0 \$6 \$2 \$456,949 10 \$3,955	FRANKLIN	6				0					\$38,035
GREENE 12 \$4,684 6,925 \$955,795 0 \$0 \$68 \$5,207,001 5 \$2,776 GRUNDY 1 \$422 357 \$49,178 0 \$0 12 \$73,054 0 \$6 HARRISON 0 \$0 298 \$41,540 0 \$0 34 \$184,679 0 \$6 HENRY 0 \$0 820 \$110,778 0 \$0 25 \$95,809 1 \$166 HICKORY 0 \$0 366 \$53,734 0 \$0 6 \$28,843 0 \$3 HOLT 0 \$0 100 \$13,400 0 \$0 1 \$3,368 0 \$3 HOWELL 10 \$3,650 2,034 \$274,070 0 \$0 100 \$777,158 205 \$143,900 IRON 2 \$1,498 579 \$75,144 0 \$0 29 \$155,402 76 \$40,29	GASCONADE	0	\$0	391	\$54,806	0	\$0	17	\$65,818	0	\$0
GRUNDY 1 \$422 357 \$49,178 0 \$0 12 \$73,054 0 \$6 HARRISON 0 \$0 298 \$41,540 0 \$0 34 \$184,679 0 \$6 HENRY 0 \$0 \$0 \$25 \$95,809 \$1 \$166 HICKORY 0 \$0 366 \$53,734 0 \$0 6 \$28,843 0 \$66 HOLT 0 \$0 100 \$13,400 0 \$0 \$1 \$3,368 0 \$3 HOWARD 2 \$844 272 \$36,119 0 \$0 89 \$661,083 3 \$2,270 HOWELL 10 \$3,650 2,034 \$274,070 0 \$0 100 \$777,158 205 \$143,90 IRON 2 \$1,498 579 \$75,144 0 \$0 29 \$155,402 76 \$40,299 JACKSON 82	GENTRY	1	\$422	219	\$30,954	0	\$0	95	\$715,876	0	\$0
HARRISON 0 \$0 \$298 \$41,540 0 \$0 \$0 34 \$184,679 0 \$30 \$41,540 0 \$0 \$0 \$0 \$0 \$0 \$0 \$0 \$0 \$0 \$0 \$0 \$0	GREENE	12	\$4,684	6,925	\$955,795	0	\$0	586	\$5,207,001	5	\$2,778
HENRY 0 \$0 \$0 820 \$110,778 0 \$0 25 \$95,809 1 \$166 HICKORY 0 \$0 \$0 366 \$53,734 0 \$0 \$0 6 \$28,843 0 \$36 HOLT 0 \$0 \$0 100 \$13,400 0 \$0 1 \$3,368 0 \$36 HOWARD 2 \$844 272 \$36,119 0 \$0 \$0 100 \$777,158 205 \$143,906 HOWARD 10 \$3,650 2,034 \$274,070 0 \$0 100 \$777,158 205 \$143,906 HIRON 2 \$1,498 579 \$75,144 0 \$0 \$0 29 \$155,402 76 \$40,294 JACKSON 82 \$33,189 14,413 \$1,982,561 0 \$0 973 \$6,685,386 797 \$982,694 JASPER 19 \$8,060 3,312 \$455,732 0 \$0 280 \$2,565,423 3 \$1,445 JEFFRSON 19 \$7,807 3,713 \$498,503 8 \$41,684 307 \$1,809,970 21 \$12,985 JOHNSON 0 \$0 \$0 \$1 \$1,809,970 21 \$12,985 JASPER 19 \$7,807 3,713 \$498,503 8 \$41,684 307 \$1,809,970 21 \$12,985 JOHNSON 0 \$0 \$0 \$0 \$0 \$3 \$3,977 2 \$456 JACLEDE 4 \$979 1,281 \$173,098 0 \$0 \$0 \$28 \$140,389 0 \$142 \$1,161,363 0 \$144 JAVENDE 1 \$422 1,149 \$159,728 0 \$0 \$0 \$2 \$142 \$1,161,363 0 \$144 JAVENDE 1 \$422 1,149 \$159,728 0 \$0 \$0 \$2 \$456,949 10 \$3,955 JANCOLN 3 \$886 1,151 \$156,482 0 \$0 \$0 \$2 \$2 \$456,949 10 \$3,955	GRUNDY	1	\$422	357	\$49,178	0	\$0	12	\$73,054	0	\$0
HICKORY 0 \$0 \$66 \$53,734 0 \$0 \$0 6 \$28,843 0 \$\$\$ HOLT 0 \$0 \$0 100 \$13,400 0 \$0 1 \$3,368 0 \$\$\$ HOWARD 2 \$844 272 \$36,119 0 \$0 \$0 89 \$661,083 3 \$2,270 \$\$\$ HOWELL 10 \$3,650 2,034 \$274,070 0 \$0 100 \$777,158 205 \$143,900 \$\$\$ IRON 2 \$1,498 579 \$75,144 0 \$0 \$0 29 \$155,402 76 \$40,294 \$1,498 \$19 \$8,660 3,312 \$455,732 0 \$0 \$0 280 \$2,565,423 3 \$1,445 \$1,445 \$1,445 \$1,445 \$1,445 \$1,445 \$1,445 \$1,445 \$1,445 \$1,445 \$1,445 \$1,445 \$1,445 \$1,445 \$1,445 \$1,445 \$1,445 \$1,445 \$1,445 \$1,445 \$1,445 \$1,445 \$1,445 \$1,445 \$1,445 \$1,445 \$1,445 \$1,445 \$1,445 \$1,445 \$1,445 \$1,445 \$1,445 \$1,445 \$1,445 \$1,445 \$1,445 \$1,445 \$1,445 \$1,445 \$1,445 \$1,445 \$1,445 \$1,445 \$1,445 \$1,445 \$1,445 \$1,445 \$1,445 \$1,445 \$1,445 \$1,445 \$1,445 \$1,445 \$1,445 \$1,445 \$1,445 \$1,445 \$1,445 \$1,445 \$1,445 \$1,445 \$1,445 \$1,445 \$1,445 \$1,445 \$1,445 \$1,445 \$1,445 \$1,445 \$1,445 \$1,445 \$1,445 \$1,445 \$1,445 \$1,445 \$1,445 \$1,445 \$1,445 \$1,445 \$1,445 \$1,445 \$1,445 \$1,445 \$1,445 \$1,445 \$1,445 \$1,445 \$1,445 \$1,445 \$1,445 \$1,445 \$1,445 \$1,445 \$1,445 \$1,445 \$1,445 \$1,445 \$1,445 \$1,445 \$1,445 \$1,445 \$1,445 \$1,445 \$1,445 \$1,445 \$1,445 \$1,445 \$1,445 \$1,445 \$1,445 \$1,445 \$1,445 \$1,445 \$1,445 \$1,445 \$1,445 \$1,445 \$1,445 \$1,445 \$1,445 \$1,445 \$1,445 \$1,445 \$1,445 \$1,445 \$1,445 \$1,445 \$1,445 \$1,445 \$1,445 \$1,445 \$1,445 \$1,445 \$1,445 \$1,445 \$1,445 \$1,445 \$1,445 \$1,445 \$1,445 \$1,445 \$1,445 \$1,445 \$1,445 \$1,445 \$1,445 \$1,445 \$1,445 \$1,445 \$1,445 \$1,445 \$1,445 \$1,445 \$1,445 \$1,445 \$1,445 \$1,445 \$1,445 \$1,445 \$1,445 \$1,445 \$1,445 \$1,445 \$1,445 \$1,445 \$1,445 \$1,445 \$1,445 \$1,445 \$1,445 \$1,445 \$1,445 \$1,445 \$1,445 \$1,445 \$1,445 \$1,445 \$1,445 \$1,445 \$1,445 \$1,445 \$1,445 \$1,445 \$1,445 \$1,445 \$1,445 \$1,445 \$1,445 \$1,445 \$1,445 \$1,445 \$1,445 \$1,445 \$1,445 \$1,445 \$1,445 \$1,445 \$1,445 \$1,445 \$1,445 \$1,445 \$1,445 \$1,445 \$1,445 \$1,445 \$1,445 \$1,445 \$1,445 \$1,445 \$1,445 \$1,445 \$1,445 \$1,445 \$1,445 \$1,445 \$1,445 \$1,445 \$1,445 \$1,445 \$1,445 \$1,445 \$1,445 \$1,445 \$1,445 \$1,445 \$1,445 \$1,445 \$1,445 \$1,445 \$1,445 \$1,445 \$1,445 \$1,445 \$1,445 \$1,445 \$1,445 \$1,445 \$1,445 \$1,445 \$1,445 \$1,445 \$1,445 \$1,445 \$1,	HARRISON	0	\$0	298	\$41,540	0	\$0	34	\$184,679	0	\$0
HOLT 0 \$0 \$0 \$100 \$13,400 0 \$0 \$1 \$3,368 0 \$\$\$ HOWARD 2 \$844 272 \$36,119 0 \$0 \$0 89 \$661,083 3 \$2,270 \$\$\$ HOWELL 10 \$3,650 2,034 \$274,070 0 \$0 \$0 100 \$777,158 205 \$143,900 \$\$\$ IRON 2 \$1,498 579 \$75,144 0 \$0 \$0 29 \$155,402 76 \$40,294 \$10,000 \$\$\$ JACKSON 82 \$33,189 14,413 \$1,982,561 0 \$0 973 \$6,685,386 797 \$982,690 \$\$\$ JASPER 19 \$8,060 3,312 \$455,732 0 \$0 \$0 280 \$2,565,423 3 \$1,445 \$1,445 \$1,445 \$1,445 \$1,445 \$1,445 \$1,445 \$1,445 \$1,445 \$1,445 \$1,445 \$1,445 \$1,445 \$1,445 \$1,445 \$1,445 \$1,445 \$1,445 \$1,445 \$1,445 \$1,445 \$1,445 \$1,445 \$1,445 \$1,445 \$1,445 \$1,445 \$1,445 \$1,445 \$1,445 \$1,445 \$1,445 \$1,445 \$1,445 \$1,445 \$1,445 \$1,445 \$1,445 \$1,445 \$1,445 \$1,445 \$1,445 \$1,445 \$1,445 \$1,445 \$1,445 \$1,445 \$1,445 \$1,445 \$1,445 \$1,445 \$1,445 \$1,445 \$1,445 \$1,445 \$1,445 \$1,445 \$1,445 \$1,445 \$1,445 \$1,445 \$1,445 \$1,445 \$1,445 \$1,445 \$1,445 \$1,445 \$1,445 \$1,445 \$1,445 \$1,445 \$1,445 \$1,445 \$1,445 \$1,445 \$1,445 \$1,445 \$1,445 \$1,445 \$1,445 \$1,445 \$1,445 \$1,445 \$1,445 \$1,445 \$1,445 \$1,445 \$1,445 \$1,445 \$1,445 \$1,445 \$1,445 \$1,445 \$1,445 \$1,445 \$1,445 \$1,445 \$1,445 \$1,445 \$1,445 \$1,445 \$1,445 \$1,445 \$1,445 \$1,445 \$1,445 \$1,445 \$1,445 \$1,445 \$1,445 \$1,445 \$1,445 \$1,445 \$1,445 \$1,445 \$1,445 \$1,445 \$1,445 \$1,445 \$1,445 \$1,445 \$1,445 \$1,445 \$1,445 \$1,445 \$1,445 \$1,445 \$1,445 \$1,445 \$1,445 \$1,445 \$1,445 \$1,445 \$1,445 \$1,445 \$1,445 \$1,445 \$1,445 \$1,445 \$1,445 \$1,445 \$1,445 \$1,445 \$1,445 \$1,445 \$1,445 \$1,445 \$1,445 \$1,445 \$1,445 \$1,445 \$1,445 \$1,445 \$1,445 \$1,445 \$1,445 \$1,445 \$1,445 \$1,445 \$1,445 \$1,445 \$1,445 \$1,445 \$1,445 \$1,445 \$1,445 \$1,445 \$1,445 \$1,445 \$1,445 \$1,445 \$1,445 \$1,445 \$1,445 \$1,445 \$1,445 \$1,445 \$1,445 \$1,445 \$1,445 \$1,445 \$1,445 \$1,445 \$1,445 \$1,445 \$1,445 \$1,445 \$1,445 \$1,445 \$1,445 \$1,445 \$1,445 \$1,445 \$1,445 \$1,445 \$1,445 \$1,445 \$1,445 \$1,445 \$1,445 \$1,445 \$1,445 \$1,445 \$1,445 \$1,445 \$1,445 \$1,445 \$1,445 \$1,445 \$1,445 \$1,445 \$1,445 \$1,445 \$1,445 \$1,445 \$1,445 \$1,445 \$1,445 \$1,445 \$1,445 \$1,445 \$1,445 \$1,445 \$1,445 \$1,445 \$1,445 \$1,445 \$1,445 \$1,445 \$1,445 \$1,445 \$1,445 \$1,445 \$1,445 \$1,445 \$1,445 \$1,445 \$1,445 \$1,4	HENRY	0				0			\$95,809	1	\$166
HOWARD 2 \$844 272 \$36,119 0 \$0 89 \$661,083 3 \$2,270 HOWELL 10 \$3,650 2,034 \$274,070 0 \$0 100 \$777,158 205 \$143,900 IRON 2 \$1,498 579 \$75,144 0 \$0 \$0 29 \$155,402 76 \$40,294 \$1,441 \$1,982,561 0 \$0 973 \$6,685,386 797 \$982,690 \$1,441 \$1,982,561 0 \$0 973 \$6,685,386 797 \$982,690 \$1,441 \$1,982,561 0 \$0 973 \$6,685,386 797 \$982,690 \$1,441 \$1,441 \$1,441 \$1,441 \$1,441 \$1,441 \$1,441 \$1,441 \$1,441 \$1,441 \$1,441 \$1,441 \$1,441 \$1,441 \$1,441 \$1,441 \$1,441 \$1,441 \$1,441 \$1,441 \$1,441 \$1,441 \$1,441 \$1,441 \$1,441 \$1,441 \$1,441 \$1,441 \$1,441 \$1,441 \$1,441 \$1,441 \$1,441 \$1,441 \$1,441 \$1,441 \$1,441 \$1,441 \$1,441 \$1,441 \$1,441 \$1,441 \$1,441 \$1,441 \$1,441 \$1,441 \$1,441 \$1,441 \$1,441 \$1,441 \$1,441 \$1,441 \$1,441 \$1,441 \$1,441 \$1,441 \$1,441 \$1,441 \$1,441 \$1,441 \$1,441 \$1,441 \$1,441 \$1,441 \$1,441 \$1,441 \$1,441 \$1,441 \$1,441 \$1,441 \$1,441 \$1,441 \$1,441 \$1,441 \$1,441 \$1,441 \$1,441 \$1,441 \$1,441 \$1,441 \$1,441 \$1,441 \$1,441 \$1,441 \$1,441 \$1,441 \$1,441 \$1,441 \$1,441 \$1,441 \$1,441 \$1,441 \$1,441 \$1,441 \$1,441 \$1,441 \$1,441 \$1,441 \$1,441 \$1,441 \$1,441 \$1,441 \$1,441 \$1,441 \$1,441 \$1,441 \$1,441 \$1,441 \$1,441 \$1,441 \$1,441 \$1,441 \$1,441 \$1,441 \$1,441 \$1,441 \$1,441 \$1,441 \$1,441 \$1,441 \$1,441 \$1,441 \$1,441 \$1,441 \$1,441 \$1,441 \$1,441 \$1,441 \$1,441 \$1,441 \$1,441 \$1,441 \$1,441 \$1,441 \$1,441 \$1,441 \$1,441 \$1,441 \$1,441 \$1,441 \$1,441 \$1,441 \$1,441 \$1,441 \$1,441 \$1,441 \$1,441 \$1,441 \$1,441 \$1,441 \$1,441 \$1,441 \$1,441 \$1,441 \$1,441 \$1,441 \$1,441 \$1,441 \$1,441 \$1,441 \$1,441 \$1,441 \$1,441 \$1,441 \$1,441 \$1,441 \$1,441 \$1,441 \$1,441 \$1,441 \$1,441 \$1,441 \$1,441 \$1,441 \$1,441 \$1,441 \$1,441 \$1,441 \$1,441 \$1,441 \$1,441 \$1,441 \$1,441 \$1,441 \$1,441 \$1,441 \$1,441 \$1,441 \$1,441 \$1,441 \$1,441 \$1,441 \$1,441 \$1,441 \$1,441 \$1,441 \$1,441 \$1,441 \$1,441 \$1,441 \$1,441 \$1,441 \$1,441 \$1,441 \$1,441 \$1,441 \$1,441 \$1,441 \$1,441 \$1,441 \$1,441 \$1,441 \$1,441 \$1,441 \$1,441 \$1,441 \$1,441 \$1,441 \$1,441 \$1,441 \$1,441 \$1,441 \$1,441 \$1,441 \$1,441 \$1,441 \$1,441 \$1,441 \$1,441 \$1,441 \$1,441 \$1,441 \$1,441 \$1,441 \$1,441 \$1,441 \$1,441 \$1,441 \$1,441 \$1,441 \$1,441 \$1,441 \$1,441 \$1,441 \$1,441 \$1,441	HICKORY	0		366	\$53,734	0			\$28,843	0	\$0
HOWELL 10 \$3,650 2,034 \$274,070 0 \$0 100 \$777,158 205 \$143,900 100 100 \$777,158 205 \$143,900 100 100 \$777,158 205 \$143,900 100 \$100 \$100 \$100 \$100 \$100 \$100 \$1	HOLT	0									\$0
IRON 2	HOWARD										
JACKSON 82 \$33,189 14,413 \$1,982,561 0 \$0 973 \$6,685,386 797 \$982,698 JASPER 19 \$8,060 3,312 \$455,732 0 \$0 280 \$2,565,423 3 \$1,445 JEFFERSON 19 \$7,807 3,713 \$498,503 8 \$41,684 307 \$1,809,970 21 \$12,985 JOHNSON 0 \$0 733 \$110,355 0 \$0 87 \$645,117 0 \$0 KNOX 0 \$0 141 \$17,688 0 \$0 3 \$3,977 2 \$456 LACLEDE 4 \$979 1,281 \$173,098 0 \$0 28 \$140,389 0 \$6 LAFAYETTE 0 \$0 742 \$105,434 0 \$0 142 \$1,161,363 0 \$0 LAWRENCE 1 \$422 1,149 \$159,728 0 \$0 \$0 \$2,9456,			·								
JASPER 19 \$8,060 3,312 \$455,732 0 \$0 280 \$2,565,423 3 \$1,442 JEFFERSON 19 \$7,807 3,713 \$498,503 8 \$41,684 307 \$1,809,970 21 \$12,985 JOHNSON 0 \$0 733 \$110,355 0 \$0 87 \$645,117 0 \$0 KNOX 0 \$0 141 \$17,688 0 \$0 3 \$3,977 2 \$456 LACLEDE 4 \$979 1,281 \$173,098 0 \$0 28 \$140,389 0 \$0 LAFAYETTE 0 \$0 742 \$105,434 0 \$0 142 \$1,161,363 0 \$0 LAWRENCE 1 \$422 1,149 \$159,728 0 \$0 \$0 \$208,973 0 \$0 LEWIS 2 \$844 250 \$35,242 0 \$0 \$0 \$2 \$456,949 <td></td> <td></td> <td>·</td> <td></td> <td></td> <td></td> <td></td> <td></td> <td></td> <td></td> <td></td>			·								
Seffensor 19 \$7,807 3,713 \$498,503 8 \$41,684 307 \$1,809,970 21 \$12,985											
JOHNSON 0 \$0 733 \$110,355 0 \$0 87 \$645,117 0 \$0 KNOX 0 \$0 141 \$17,688 0 \$0 3 \$3,977 2 \$458 LACLEDE 4 \$979 1,281 \$173,098 0 \$0 28 \$140,389 0 \$0 LAFAYETTE 0 \$0 742 \$105,434 0 \$0 142 \$1,161,363 0 \$0 LAWRENCE 1 \$422 1,149 \$159,728 0 \$0 36 \$208,973 0 \$0 LEWIS 2 \$844 250 \$35,242 0 \$0 5 \$7,975 0 \$0 LINCOLN 3 \$886 1,151 \$156,482 0 \$0 82 \$456,949 10 \$3,955			·								
KNOX 0 \$0 141 \$17,688 0 \$0 3 \$3,977 2 \$456 LACLEDE 4 \$979 1,281 \$173,098 0 \$0 28 \$140,389 0 \$0 LAFAYETTE 0 \$0 742 \$105,434 0 \$0 142 \$1,161,363 0 \$0 LAWRENCE 1 \$422 1,149 \$159,728 0 \$0 36 \$208,973 0 \$0 LEWIS 2 \$844 250 \$35,242 0 \$0 5 \$7,975 0 \$0 LINCOLN 3 \$886 1,151 \$156,482 0 \$0 82 \$456,949 10 \$3,956											
LACLEDE 4 \$979 1,281 \$173,098 0 \$0 28 \$140,389 0 \$0 LAFAYETTE 0 \$0 742 \$105,434 0 \$0 142 \$1,161,363 0 \$0 LAWRENCE 1 \$422 1,149 \$159,728 0 \$0 36 \$208,973 0 \$0 LEWIS 2 \$844 250 \$35,242 0 \$0 5 \$7,975 0 \$0 LINCOLN 3 \$886 1,151 \$156,482 0 \$0 82 \$456,949 10 \$3,956											
LAFAYETTE 0 \$0 742 \$105,434 0 \$0 142 \$1,161,363 0 \$0 LAWRENCE 1 \$422 1,149 \$159,728 0 \$0 36 \$208,973 0 \$0 LEWIS 2 \$844 250 \$35,242 0 \$0 5 \$7,975 0 \$0 LINCOLN 3 \$886 1,151 \$156,482 0 \$0 82 \$456,949 10 \$3,958		0	-								
LAWRENCE 1 \$422 1,149 \$159,728 0 \$0 36 \$208,973 0 \$0 LEWIS 2 \$844 250 \$35,242 0 \$0 5 \$7,975 0 \$0 LINCOLN 3 \$886 1,151 \$156,482 0 \$0 82 \$456,949 10 \$3,950		4								_	
LEWIS 2 \$844 250 \$35,242 0 \$0 5 \$7,975 0 \$0 LINCOLN 3 \$886 1,151 \$156,482 0 \$0 82 \$456,949 10 \$3,950		0	-								
LINCOLN 3 \$886 1,151 \$156,482 0 \$0 82 \$456,949 10 \$3,959		1									
	LINN	3	\$422	429	\$61,104	0					\$3,959

NOTE: COUNTY REPRESENTS WHERE THE RECIPIENT LIVES, NOT NECESSARILY WHERE THE SERVICE WAS PROVIDED; BUY-IN PREMIUM RECIPIENTS ARE NOT INCLUDED IN THE TOTAL.

		BUY-IN P	REMIUMS				MENTAL HEA	ALTH SERVICES	3	
		NRT-A		RT-B		OME ICF/ID		WAIVER		REHAB-PRIV
	RECIPIENTS		RECIPIENTS		RECIPIENTS		RECIPIENTS	-	RECIPIENTS	-
LIVINGSTON	2	\$844	497	\$67,268		\$0		\$130,995	1	\$250
MCDONALD	0	\$0	573	\$74,236		\$0		\$105,262	0	\$0
MACON	2	\$844	378	\$50,652	0	\$0	36	\$81,089	0	\$0
MADISON	3	\$1,266	580	\$76,575		\$0	48	\$439,781	142	\$163,394
MARIES	1	\$422	249	\$35,644		\$0		\$0		\$0
MARION	0	\$0	1,131	\$157,243		\$0		\$803,246		\$163,456
MERCER	2	\$844	104	\$15,008		\$0		\$4,463	0	\$0
MILLER	0	\$0	828	\$115,508		\$0		\$72,003	0	\$0
MISSISSIPPI	3	\$1,076	730	\$102,510		\$0		\$46,932	52	\$12,008
MONITEAU	0	\$0	271	\$36,046		\$0		\$78,857	0	\$0
MONROE	0	\$0	252	\$36,418		\$0	22	\$94,692	19	\$12,484
MONTGOMERY	0	\$0	365	\$48,374	0	\$0	16	\$59,029	33	\$19,596
MORGAN	1	\$232	784	\$109,810		\$0	43	\$194,435	0	\$0
NEW MADRID	14	\$5,570	914	\$124,352	0	\$0		\$100,123	55	\$52,403
NEWTON	5	\$2,110	1,410	\$186,260		\$0		\$389,169	1	\$5,171
NODAWAY	3	\$358	422	\$58,156		\$0		\$279,135	1	\$209
OREGON	4	\$2,954	616	\$82,946		\$0		\$533,944	40	\$24,373
OSAGE	0	\$0	208	\$32,586		\$0		\$25,308		\$0
OZARK	0	\$0	398	\$56,314	0	\$0		\$2,046	16	\$14,061
PEMISCOT	5	\$1,331	1,180	\$156,214	0	\$0		\$5,798	1	\$441
PERRY	0	\$0	444	\$59,600	0	\$0	52	\$361,276	80	\$63,682
PETTIS	27	\$12,301	1,423	\$198,685	0	\$0	119	\$926,621	1	\$597
PHELPS	3	\$886	1,303	\$172,324	0	\$0	198	\$1,019,091	10	\$3,345
PIKE	0	\$0	508	\$70,186	0	\$0	55	\$360,878	81	\$58,239
PLATTE	7	\$2,996	738	\$102,842	0	\$0	113	\$713,819	2	\$1,090
POLK	1	\$422	1,062	\$150,129	0	\$0	94	\$703,099	0	\$0
PULASKI	1	\$422	774	\$107,626	0	\$0	22	\$77,443	1	\$269
PUTMAN	1	\$232	164	\$23,048	0	\$0	0	\$0	0	\$0
RALLS	0	\$0	241	\$32,160	0	\$0	21	\$210,580	26	\$28,299
RANDOLPH	3	\$747	920	\$121,374	0	\$0	39	\$154,214	4	\$1,690
RAY	0	\$0	433	\$60,081	0	\$0	51	\$279,501	0	\$0
REYNOLDS	1	\$42	321	\$49,189	0	\$0	8	\$39,764	2	\$0
RIPLEY	1	\$422	857	\$122,878	0	\$0	8	\$37,139	1	\$911
ST. CHARLES	27	\$11,331	3,149	\$423,854	0	\$0	606	\$4,177,130	37	\$24,892
ST. CLAIR	1	\$422	348	\$46,230	0	\$0	2	\$772	0	\$0
ST. FRANCOIS	7	\$2,454	2,598	\$351,050	0	\$0	74	\$268,240	734	\$861,612
STE.GENEVIEVE	2	\$844	409	\$53,868	0	\$0	31	\$173,063	98	\$91,106
ST. LOUIS COUNTY	654	\$279,704	16,013	\$2,195,610	15	\$82,202	998	\$7,494,728	2,398	\$1,531,714
SALINE	3	\$1,308	698	\$92,058	0	\$0	155	\$1,668,171	2	\$235
SCHUYLER	0	\$0	128	\$17,554	0	\$0	5	\$17,850	0	\$0
SCOTLAND	1	\$422	105	\$14,606	0	\$0	2	\$971	0	\$0
SCOTT	12	\$4,874	1,922	\$271,348	0	\$0	100	\$1,184,435	146	\$100,911
SHANNON	2	\$422	451	\$58,558	0	\$0	6	\$58,002	20	\$12,302
SHELBY	0	\$0	179	\$24,224	0	\$0	11	\$4,146	1	\$90
STODDARD	2	\$844	1,401	\$186,942	0	\$0	79	\$611,486	86	\$18,807
STONE	1	\$255	739	\$100,859	0	\$0	11	\$60,430	0	\$0
SULLIVAN	0	\$0	235	\$30,686	0	\$0	9	\$19,294	0	\$0
TANEY	3	\$1,266	1,451	\$220,680	0	\$0	42	\$185,829	0	\$0
TEXAS	1	\$190	928	\$127,836	0	\$0	27	\$162,022	60	\$39,754
VERNON	0	\$0	741	\$99,294	0	\$0	101	\$1,169,293	0	\$269
WARREN	0	\$0	600	\$83,184	0	\$0	72	\$609,421	2	\$1,435
WASHINGTON	0	\$0	1,099	\$145,256	0	\$0	44	\$152,382	113	\$95,688
WAYNE	0	\$0	743	\$98,088	0	\$0	15	\$58,476	3	\$3,218
WEBSTER	0	\$0	908	\$125,260	0	\$0	25	\$108,811	0	\$0
WORTH	1	\$232	66	\$9,112	0	\$0	1	\$355	0	\$0
WRIGHT	1	\$464	938	\$125,034		\$0		\$106,670		\$33,635
ST. LOUIS CITY	185	\$77,478		\$1,667,922	43	\$319,458		\$684,786		\$1,694,260
INVALID COUNTY	0	\$0		\$3,484		\$0		\$957,918		\$8,383

				MENTAL HEAL	TH SERVICE	S			STATE IN	STITUTIONS
		PRIVATE		CASE MGMT		PORT WAIVER				F/ID
OTATE TOTAL	RECIPIENTS		RECIPIENTS	-	RECIPIENTS	-	RECIPIENTS		RECIPIENTS	
STATE TOTAL	3,310	\$2,484,265	14,530	\$5,459,312	3,013	\$6,952,819		\$21,998,864	305	\$6,725,738
ADAIR	3	\$3,957	221	\$71,427	25	\$52,006		\$383,862		\$0
ANDREW	1	\$403	34	\$9,755	6	\$13,171	29	\$9,274	0	\$0 \$0
ATCHISON AUDRAIN	0	\$0 \$42,000	15	\$4,761	2 9	\$6,088		\$3,626		\$0
BARRY	14	\$12,989 \$1.955	106	\$74,556 \$33,437	9 19	\$16,271	15	\$9,131	0	\$0
BARTON	9	\$1,955	93 29	\$33,437 \$12,718	5	\$31,606	314 28	\$229,277 \$11,690	_	\$0
BATES	15	\$22,595	29	\$1,564	6	\$13,907 \$8,228		\$117,624		\$0
BENTON	3	\$3,407	56	\$21,920	12	\$27,272	175	\$177,024	0	\$0
BOLLINGER	17	\$10,898	6	\$1,106	16	\$30,352		-\$38		\$0
BOONE	68	\$25,927	121	\$65,327	77	\$175,690		\$642,535	_	\$0
BUCHANAN	30	\$24,800	333	\$80,896	76	\$180,755		\$352,712		\$0
BUTLER	80	\$67,038	11	\$4,251	38	\$81,142	509	\$471,210		\$461,677
CALDWELL	0	\$0	15	\$2,618	2	\$1,905		\$8,080		\$0
CALLAWAY	6	\$12,425	177	\$119,144	28	\$88,469		\$43,284		\$0
CAMDEN	4	\$4,741	255	\$105,598	24	\$48,687	209	\$147,063		\$0
CAPE GIRARDEAU	82	\$66,603	300	\$114,402	76	\$253,718		\$27,644	+	\$0
CARROLL	0	\$0	3	\$207	0	\$0		\$72,023		\$0
CARTER	2	\$3,184	0	\$0	3	-\$4,440	34	\$27,985		\$0
CASS	30	\$50,034	170	\$52,747	21	\$38,967	490	\$248,856	0	\$0
CEDAR	8	\$14,095	57	\$21,730	5	\$4,983	169	\$325,854	0	\$0
CHARITON	2	\$145	32	\$14,325	3	\$7,835	49	\$33,588	0	\$0
CHRISTIAN	19	\$26,699	249	\$102,203	57	\$121,964	263	\$242,732	0	\$0
CLARK	0	\$0	18	\$8,286	3	\$9,350	73	\$61,595	0	\$0
CLAY	42	\$34,069	723	\$288,204	90	\$221,321	739	\$555,748	0	\$0
CLINTON	1	\$1,757	7	\$6,057	10	\$15,625	53	\$22,323	0	\$0
COLE	24	\$56,691	210	\$109,607	32	\$82,707	393	\$393,218	0	\$0
COOPER	6	\$2,062	139	\$79,799	14	\$35,053	107	\$80,409	0	\$0
CRAWFORD	33	\$14,676	48	\$13,893	6	\$10,956	276	\$220,850	0	\$0
DADE	0	\$0	19	\$6,687	1	\$1,971	27	\$13,921	0	\$0
DALLAS	3	\$4,380	42	\$17,850	5	\$9,945	_	\$62,916		\$0
DAVIESS	0	\$0	8	\$1,607	3	\$8,669		\$17,975		\$0
DEKALB	2	\$1,212	31	\$9,046		\$20,052		\$17,733		+ -
DENT	28	\$18,812	8	\$2,220	16	\$27,187	181	\$121,880		\$0
DOUGLAS	8	\$6,711	3	\$1,469	10	\$16,289		\$3,096		\$0
DUNKLIN	18	\$10,762	3	\$2,056	20	\$30,426		\$358,368		\$0
FRANKLIN	60	\$27,234	373	\$164,894	47	\$68,266		\$482,844		\$0
GASCONADE	17	\$11,922	51	\$10,221	2	\$6,887		\$52,371	0	\$0
GENTRY	120	\$0 \$109,009		\$40,513	201	\$5,809		\$4,100		\$0 \$0
GREENE GRUNDY	138	\$108,098 \$327	1,219 36	\$483,313 \$9,608		\$403,215 \$689		\$2,242,172 \$126,884		\$0
HARRISON	0	\$32 <i>1</i>	47	\$14,774		\$5,015		\$30,646		\$0
HENRY	2	\$3,187	5	\$1,201	8	\$11,845		\$437,358		\$0
HICKORY	0	\$0	18	\$6,523	3	\$3,679		\$22,752		\$0
HOLT	0	\$0	5	\$795		\$3,471		\$2,925		\$0
HOWARD	1	\$420	95	\$25,779		\$10,556		\$39,399		\$0
HOWELL	37	\$48,331	241	\$76,359	28	\$54,593		\$4,361		\$0
IRON	24	\$13,168	59	\$25,056	13	\$31,783		\$11,369		\$0
JACKSON	243	\$169,510	1,307	\$308,625	281	\$640,299		\$3,601,961	0	\$0
JASPER	56	\$51,511	621	\$236,356	99	\$287,652		\$594,207	0	\$0
JEFFERSON	65	\$75,098	515	\$196,730	96	\$209,910		\$401,007		\$0
JOHNSON	3	\$9,695	7	\$5,383	26	\$40,450		\$208,995		\$0
KNOX	0	\$0	12	\$2,359	4	\$7,744		\$90,557		\$0
LACLEDE	6	\$3,287	7	\$5,366	12	\$21,109		\$363,946		\$0
LAFAYETTE	0	\$0	197	\$64,394	17	\$34,883	226	\$124,320	47	\$1,347,004
LAWRENCE	2	\$6,276	127	\$45,878	36	\$66,227	318	\$269,263		\$0
LEWIS	2	\$619	26	\$10,394	8	\$20,054		\$60,361	0	\$C
LINCOLN	38	\$25,228	169	\$59,556	48	\$109,401	459	\$321,589	0	\$0
LINN	0	\$0	48	\$11,223	7	\$12,364	182	\$76,255	0	\$0

NOTE: COUNTY REPRESENTS WHERE THE RECIPIENT LIVES, NOT NECESSARILY WHERE THE SERVICE WAS PROVIDED; BUY-IN PREMIUM RECIPIENTS ARE NOT INCLUDED IN THE TOTAL.

				MENTAL HEAL						STITUTIONS
		R-PRIV				PORT WAIVER			_	CF/ID
LIVINGCTON	RECIPIENTS	-	RECIPIENTS			PAYMENTS	RECIPIENTS		RECIPIENTS	
LIVINGSTON MCDONALD	0 10	\$0 \$15.944	63 36	\$16,762 \$17,271	11 8	\$20,572 \$17,896	284 130	\$102,005 \$61,426		\$0 \$0
MACON	3	\$15,944	80	\$21,185	6	\$1,779		\$79.509		\$0
MADISON		* -	74					+ -,		\$0 \$0
MARIES	15	\$11,137		\$31,666	28 3	\$87,941 \$3.717	8	\$10,010		\$0 \$0
MARION	6	\$793 \$21.728	16	\$3,672		+ - /	33 734	\$24,771	0	\$0 \$0
MERCER	28	\$21,728	210	\$93,105	26 0	\$40,434 \$0	734 21	\$704,382	0	\$0 \$0
MILLER	9	\$11,865	8 134	\$1,547 \$59,676	19	\$32,635	202	\$15,911 \$182,856		\$0
MISSISSIPPI	17	· · ·	+		19	· · · · · ·	3	· · · · · ·		\$0
MONITEAU	2	\$9,946 \$971	14 28	\$3,948 \$6,653	19	\$54,601	51	\$2,979		\$0
MONROE		\$82	44		3	\$6,764	69	\$24,195 \$45,320	_	\$0
MONTGOMERY	4	\$6,259	25	\$16,157 \$10,528	4	\$4,255 \$8,367	10		0	\$0
	<u> </u>		76		4			\$1,029	0	\$0
MORGAN	2	\$3,436		\$22,291	4	\$9,615		\$81,517		
NEW MADRID	20	\$13,058 \$25,261	69	\$32,996 \$68,230	30 37	\$84,365	17	\$18,273		\$0 \$0
NEWTON	28	+ -, -	169	+,		\$89,382	266	\$113,734		
NODAWAY	0	\$0	74	\$46,613	10	\$23,056		\$20,399		\$0 \$0
OREGON	7	\$1,795	92	\$34,658	9	\$10,360		\$398		
OSAGE	2	\$442	47	\$13,548	5	\$15,363		\$16,237	0	\$0
OZARK	4	\$3,090	9	\$1,743	3	\$4,350		\$7,223	0	\$0
PEMISCOT	7	\$10,999	71	\$35,415	44	\$158,419	166	\$162,698		\$0
PERRY	13	\$4,700	107	\$44,038	26	\$110,830	3	\$2,964	0	\$0
PETTIS	11	\$2,347	208	\$75,246	35	\$70,531	363	\$213,068		\$0
PHELPS	55	\$23,512	280	\$111,724	16	\$26,909	303	\$165,184	0	\$0
PIKE	9	\$2,477	137	\$71,297	3	\$4,286		\$21,144	0	\$0
PLATTE	9	\$9,507	260	\$117,426	40	\$103,622	187	\$180,895		\$0
POLK	11	\$8,853	177	\$64,135	25	\$79,277	150	\$132,731	0	\$0
PULASKI	17	\$17,220	5	\$1,063	23	\$33,065	193	\$101,336		\$0
PUTMAN	0	\$0	14	\$3,715	7	\$18,339	33	\$13,501	0	\$0
RALLS	4	\$623	35	\$16,649	6	\$9,441	88	\$71,125		\$0
RANDOLPH	21	\$6,645	150	\$98,375	14	\$11,187	221	\$152,846		\$0
RAY	1	\$805	90	\$48,652	27	\$45,497	83	\$46,294		\$0
REYNOLDS	3	\$4,661	19	\$5,322	5	\$5,373		\$27,768		\$0
RIPLEY	15	\$7,527		\$0		\$18,118		\$63,555		\$0
ST. CHARLES	179	\$121,037	888	\$325,555	185	\$457,644		\$1,033,615		\$1,148,946
ST. CLAIR	3	\$5,513	12	\$4,450	2	\$4,947	69	\$60,900		\$0
ST. FRANCOIS	99	\$85,885		\$63,617	21	\$32,919		\$13,343		\$0
STE.GENEVIEVE	4	\$791	67	\$14,671	20	\$46,342	6	\$3,870		\$0
ST. LOUIS COUNTY	520	\$329,824	59	\$17,038	261	\$672,165		\$322,066		\$3,246,481
SALINE	5	\$1,390		\$84,551	13	\$35,447	153	\$108,905		\$0
SCHUYLER	0	\$0		\$1,858	1	\$2,299		\$10,628		\$0
SCOTLAND	0	\$0		\$2,981	1	\$2,793		\$19,659		\$0
SCOTT	55	\$53,412	208	\$73,017	49	\$146,545		\$2,731	24	\$457,922
SHANNON	3	\$4,681	32	\$5,818	6	\$10,321	0	\$0		\$0
SHELBY	0	\$564	36	\$13,098	3	\$6,156		\$61,026		\$0
STODDARD	33	\$18,569	151	\$32,607	37	\$68,065		\$4,903		\$0
STONE	5	\$2,173	9	\$5,253	8	\$12,524		\$119,898		\$0
SULLIVAN	0	\$0		\$8,182	10	\$29,974		\$39,401	0	\$0
TANEY	9	\$11,639		\$2,912	26	\$79,637	296	\$273,758		\$0
TEXAS	29	\$19,079		\$23,078	7	\$14,169		\$4,817	0	\$0
VERNON	22	\$67,711	136	\$66,174	10	\$15,827	258	\$461,955		\$0
WARREN	38	\$8,240		\$56,436	19	\$35,177	303	\$235,733		\$0
WASHINGTON	61	\$31,172	108	\$30,344	33	\$91,497	17	\$10,915		\$0
WAYNE	15	\$11,753	41	\$8,882	12	\$20,978		\$123,180		\$0
WEBSTER	9	\$5,282	96	\$39,286	33	\$91,548		\$133,383		\$0
WORTH	0	\$0		\$320	0	\$0		\$3,378		\$0
WRIGHT	13	\$12,319		\$2,288	6	\$10,601	14	\$11,825		\$0
ST. LOUIS CITY	610	\$393,285		\$75,912	50	\$106,966		\$954,644		\$63,708
INVALID COUNTY	7	\$2,117	84	\$38,906	3	\$3,901	50	\$37,533	0	\$0

		\$15,535 \$0 \$0 \$0 \$0 \$0 \$0 \$0		RE UNDER 22 PAYMENTS \$292,883 \$0 \$0 \$0	PSYCH RE RECIPIENTS 0 0 0	HAB-PUBLIC PAYMENTS \$0 \$0 \$0	RECIPIENTS 0 0	R-PUBLIC PAYMENTS \$0	RECIPIENTS 4,060	\$1,287,265
STATE TOTAL ADAIR ANDREW ATCHISON AUDRAIN BARRY BARTON BATES BENTON BOLLINGER BOONE BUCHANAN BUTLER	1 0 0 0 0 0 0 0 0	\$15,535 \$0 \$0 \$0 \$0 \$0 \$0 \$0	21 0 0 0 0	\$292,883 \$0 \$0 \$0	0	\$0 \$0	0	\$0	4,060	\$1,287,265
ADAIR ANDREW ATCHISON AUDRAIN BARRY BARTON BATES BENTON BOLLINGER BOONE BUCHANAN BUTLER	0 0 0 0 0 0	\$0 \$0 \$0 \$0 \$0 \$0	0 0 0 0	\$0 \$0 \$0	0	\$0	0			. , ,
ANDREW ATCHISON AUDRAIN BARRY BARTON BATES BENTON BOLLINGER BOONE BUCHANAN BUTLER	0 0 0 0 0 0	\$0 \$0 \$0 \$0 \$0	0 0 0	\$0 \$0	0			\$0	\sim	
ATCHISON AUDRAIN BARRY BARTON BATES BENTON BOLLINGER BOONE BUCHANAN BUTLER	0 0 0 0 0	\$0 \$0 \$0 \$0	0 0	\$0	·	ው ሲ				\$0
AUDRAIN BARRY BARTON BATES BENTON BOLLINGER BOONE BUCHANAN BUTLER	0 0 0 0 0	\$0 \$0 \$0 \$0	0		Λ			\$0		\$0
BARRY BARTON BATES BENTON BOLLINGER BOONE BUCHANAN BUTLER	0 0 0 0	\$0 \$0 \$0	0	\$0	· ·	\$0		\$0		\$0
BARTON BATES BENTON BOLLINGER BOONE BUCHANAN BUTLER	0 0 0	\$0 \$0	_		0	\$0		\$0		\$0
BATES BENTON BOLLINGER BOONE BUCHANAN BUTLER	0 0	\$0	\sim 1	\$0	0	\$0		\$0		\$0
BENTON BOLLINGER BOONE BUCHANAN BUTLER	0			\$0	0	\$0		\$0		\$0
BOLLINGER BOONE BUCHANAN BUTLER	0		0	\$0	0	\$0		\$0		\$0
BOONE BUCHANAN BUTLER		\$0	0	\$0	0	\$0		\$0		\$0
BUCHANAN BUTLER	0	\$0	0	\$0	0	\$0		\$0		\$2,825
BUTLER	_	\$0	0	\$0	0	\$0		\$0		\$15,085
-	0	\$0	0	\$0	0	\$0		\$0		\$0
ICAI DWELL	0	\$0	0	\$0	0	\$0		\$0		\$37,273
	0	\$0	0	\$0	0	\$0		\$0		\$0
CALLAWAY	0	\$0	0	\$0	0	\$0		\$0		\$1,547
CAMDEN	0	\$0	0	\$0	0	\$0		\$0		\$199
CAPE GIRARDEAU	0	\$0	0	\$0	0	\$0		\$0		\$1,253
CARROLL	0	\$0	0	\$0	0	\$0		\$0		\$691
CARTER	0	\$0	0	\$0	0	\$0		\$0		\$1,668
CASS	0	\$0	0	\$0	0	\$0		\$0		\$3,067
CEDAR	0	\$0	0	\$0	0	\$0		\$0		\$0
CHARITON	0	\$0	0	\$0	0	\$0		\$0		\$0
CHRISTIAN	0	\$0	0	\$0	0	\$0		\$0		\$501
CLARK	0	\$0	0	\$0	0	\$0		\$0		\$0
CLAY	0	\$0	0	\$0	0	\$0		\$0		\$3,205
CLINTON	0	\$0	0	\$0	0	\$0		\$0		\$0
COLE	0	\$0	0	\$0	0	\$0		\$0		\$156
COOPER	0	\$0	0	\$0	0	\$0		\$0		\$121
CRAWFORD DADE	0	\$0 \$0	0	\$0 \$0	0	\$0 \$0		\$0 \$0		\$0 \$0
DALLAS	0	\$0 \$0	0	\$0	0	\$0 \$0		\$0 \$0		\$0
DAVIESS	0	\$0 \$0	0	\$0	0	\$0 \$0		\$0 \$0		\$0
DEKALB	0	\$0 \$0	0	\$0	0	\$0 \$0		\$0 \$0		\$985
DENT	0	\$0 \$0	_	\$17,859	0			\$0		\$0
DOUGLAS	0	\$0 \$0	0	\$0	0	\$0		\$0		\$10,558
DUNKLIN	0	\$0 \$0	0	\$0	0	\$0		\$0		\$12,761
FRANKLIN	0	\$0	2	\$35,718	0	\$0		\$0		\$570
GASCONADE	0	\$0	0	\$0	0	\$0		\$0		\$199
GENTRY	0	\$0	0	\$0	0	\$0		\$0		\$0
GREENE	0	\$0	1	\$17,283	0	\$0		\$0		\$5,797
GRUNDY	0	\$0	0	\$0	0	\$0		\$0		\$0
HARRISON	0	\$0	0	\$0	0	\$0		\$0		\$0
HENRY	0	\$0	0	\$0	0	\$0		\$0		\$0
HICKORY	0	\$0	0	\$0	0	\$0		\$0		\$0
HOLT	0	\$0	0	\$0	0	\$0		\$0		\$0
HOWARD	0	\$0	0	\$0	0	\$0		\$0		\$86
HOWELL	0	\$0	0	\$0	0	\$0		\$0		\$1,045
IRON	0	\$0	0	\$0	0	\$0		\$0		\$0
JACKSON	1	\$15,535	1	\$15,535	0	\$0		\$0		\$171,340
JASPER	0	\$0	0	\$0	0	\$0		\$0	1	\$26
JEFFERSON	0	\$0	1	\$4,385	0	\$0		\$0		\$43,226
JOHNSON	0	\$0	0	\$0	0	\$0		\$0		\$1,780
KNOX	0	\$0	0	\$0	0	\$0		\$0		\$0
LACLEDE	0	\$0	0	\$0	0	\$0		\$0		\$458
LAFAYETTE	0	\$0	0	\$0	0	\$0		\$0		\$864
LAWRENCE	0	\$0	0	\$0	0	\$0		\$0		\$0
LEWIS	0	\$0	0	\$0	0	\$0		\$0		\$0
LINCOLN	0	\$0	0	\$0	0	\$0		\$0		\$4,363
LINN	0	\$0		\$0	0	\$0				\$69

NOTE: COUNTY REPRESENTS WHERE THE RECIPIENT LIVES, NOT NECESSARILY WHERE THE SERVICE WAS PROVIDED; BUY-IN PREMIUM RECIPIENTS ARE NOT INCLUDED IN THE TOTAL.

					STATE IN	STITUTIONS				
		HOSPITAL		RE UNDER 22	PSYCH RE	HAB-PUBLIC		R-PUBLIC		INST TCM
LIVINGCTON	RECIPIENTS		RECIPIENTS	-	RECIPIENTS		RECIPIENTS		RECIPIENTS	
LIVINGSTON MCDONALD	0	\$0	0	\$0 \$0	0	\$0 \$0		**		\$0 \$0
MACON	0	\$0 \$0	0	\$0 \$0		\$0 \$0				\$0 \$0
MADISON	0	\$0 \$0	0	\$0 \$0	0	\$0		-		\$0 \$112
MARIES	0	\$0 \$0	0	\$0 \$0	0	\$0				\$112
MARION	0	\$0 \$0	0	\$0 \$0	0	\$0				\$346
MERCER	0	\$0 \$0	0	\$0 \$0	0	\$0		-		\$346
MILLER	0	\$0	0	\$0 \$0	0	\$0		-		\$35
MISSISSIPPI	0	\$0 \$0	0	\$0	0	\$0				\$0
MONITEAU	0	\$0 \$0	0	\$0	0	\$0				\$0
MONROE	0	\$0 \$0	0	\$0	0	\$0				\$0
MONTGOMERY	0	\$0 \$0	0	\$0	0	\$0				\$1,227
MORGAN	0	\$0 \$0	0	\$0	0	\$0				\$104
NEW MADRID	0	\$0 \$0	0	\$0	0	\$0				\$95
NEWTON	0	\$0 \$0	0	\$0	0	\$0		-		\$795
NODAWAY	0	\$0	0	\$0	0	\$0				\$0
OREGON	0	\$0	0	\$0	0	\$0				\$0
OSAGE	0	\$0	0	\$0	0	\$0				\$0
OZARK	0	\$0	0	\$0	0	\$0		-		\$0
PEMISCOT	0	\$0	0	\$0	0	\$0				\$35
PERRY	0	\$0	0	\$0	0	\$0				\$0
PETTIS	0	\$0	0	\$0	0	\$0				\$173
PHELPS	0	\$0	0	\$0	0	\$0				\$311
PIKE	0	\$0	1	\$17,859	0	\$0				\$665
PLATTE	0	\$0	0	\$0	0	\$0				\$2,212
POLK	0	\$0	0	\$0	0	\$0				\$1,348
PULASKI	0	\$0	0	\$0	0	\$0				\$1,184
PUTMAN	0	\$0	0	\$0	0	\$0				\$0
RALLS	0	\$0	0	\$0	0	\$0				\$0
RANDOLPH	0	\$0	0	\$0	0	\$0	0	\$0	0	\$0
RAY	0	\$0	0	\$0	0	\$0	0	\$0	0	\$0
REYNOLDS	0	\$0	0	\$0	0	\$0	0	\$0	0	\$0
RIPLEY	0	\$0	0	\$0	0	\$0	0	\$0	28	\$5,452
ST. CHARLES	0	\$0	3	\$35,142	0	\$0	0	\$0	401	\$116,424
ST. CLAIR	0	\$0	0	\$0	0	\$0	0	\$0	0	\$0
ST. FRANCOIS	0	\$0	1	\$14,979	0	\$0	0	\$0	0	\$0
STE.GENEVIEVE	0	\$0		\$0	0	\$0		\$0	4	\$1,106
ST. LOUIS COUNTY	0	\$0		\$74,317	0	\$0		,		\$619,168
SALINE	0	\$0		\$0	0	\$0		+ -		\$0
SCHUYLER	0	\$0		\$0	0	\$0		Ŧ -		\$0
SCOTLAND	0	\$0		\$0	0	\$0		Ŧ -		\$268
SCOTT	0	\$0		\$5,761	0	\$0		+ -		\$9
SHANNON	0	\$0		\$0	0	\$0		Ŧ -		\$156
SHELBY	0	\$0		\$0	0	\$0		* -		\$0
STODDARD	0	\$0	0	\$0	0	\$0		¥ -		\$1,806
STONE	0	\$0		\$0	0	\$0		+ -		\$0
SULLIVAN	0	\$0		\$0	0	\$0		Ŧ -		\$0
TANEY	0	\$0		\$0	0	\$0		Ŧ -		\$2,359
TEXAS	0	\$0 \$0		\$0	0	\$0 \$0		· ·		\$0
VERNON	0	\$0		\$0	0	\$0		· ·		\$26
WARREN	0	\$0 \$0		\$0 \$0	0	\$0 \$0		Ŧ -		\$3,655 \$17
WASHINGTON	0	\$0 \$0			0			Ŧ -		\$17
WAYNE WEBSTER	0	\$0 \$0	0	\$0 \$0	0	\$0 \$0		* -		\$0 \$968
WORTH				\$0 \$0	0					
WRIGHT	0	\$0 \$0		\$0 \$0	0	\$0 \$0				\$0 \$12,252
ST. LOUIS CITY	0			\$0 \$54,045	0	\$0 \$0				\$12,252 \$186,494
INVALID COUNTY	0	\$0 \$0		\$54,045	_					\$186,494
IINVALID COUNTY	<u> </u>	Φ0	U	Φ0	L U	\$0	l 0	\$0	16	φ0,748

	STATE IN	STITUTIONS			EPSDT :	SERVICES			MANAC	SED CARE
		SE MGMT	EPSDT S	CREENINGS		FERRAL SVCS	EPS	DT TCM		SED CARE
	RECIPIENTS	PAYMENTS	RECIPIENTS	PAYMENTS	RECIPIENTS	PAYMENTS	RECIPIENTS	PAYMENTS	RECIPIENTS	PAYMENTS
STATE TOTAL	1,746	\$7,862,030	1,889	\$418,045	16,474	\$7,982,484	4	-\$3,080	721,937	\$174,609,185
ADAIR	9	\$52,710	5	\$1,761	73	\$19,883	0	\$0	2,799	\$706,539
ANDREW	0	\$0	3	\$292	20	\$9,222	0	\$0	· ·	\$335,039
ATCHISON	0	\$0	1	\$62	10	\$2,787	0	\$0		\$100,208
AUDRAIN	0	\$0	10	\$1,581	77	\$66,394	0	\$0		\$805,236
BARRY	3	\$40,214	14	\$2,391	75	\$9,909	0	\$0		\$1,134,441
BARTON	0	\$0	3	\$190	25	\$17,498	0	\$0	1,843	\$360,741
BATES	1	\$7,404	3	\$397	50	\$12,616	0	\$0	2,041	\$544,769
BENTON	2	\$18,484	3	\$482	33	\$24,126	0	-\$330	2,346	\$574,381
BOLLINGER	2	\$4,736	0	\$0	42	\$39,227	0	\$0	1,933	\$471,932
BOONE	78	\$419,846	52	\$6,294	481	\$364,952	0	\$0	15,401	\$3,808,012
BUCHANAN	1	\$2,685	26	\$3,973	221	\$138,153	0	\$0	12,227	\$3,018,605
BUTLER	5	\$27,995	1	\$63	174	\$108,888	0	\$0		\$1,990,554
CALDWELL	0	\$0	0	\$0	18	\$13,273	0	\$0	1,015	\$260,942
CALLAWAY	24	\$66,269	6	\$548	157	\$39,373	0	\$0	5,003	\$1,241,030
CAMDEN	1	\$5,994	10	\$820	134	\$82,044	0	\$0	5,076	\$1,185,900
CAPE GIRARDEAU	5	\$13,464	19	\$3,005	174	\$78,415	0	\$0	8,663	\$2,146,488
CARROLL	0	\$0	1	\$160	8	\$14,874	0	\$0	986	\$246,385
CARTER	0	\$0	0	\$0	25	\$3,537	0	\$0	1,130	\$265,815
CASS	10	\$69,640	25	\$2,690	201	\$94,348	0	\$0	10,186	\$2,803,389
CEDAR	0	\$0	3	\$320	30	\$8,273	0	\$0	2,261	\$598,930
CHARITON	1	\$7,359	3	\$532	39	\$3,416	0	\$0	817	\$184,185
CHRISTIAN	22	\$84,467	24	\$2,251	290	\$105,031	0	\$0	9,938	\$1,989,404
CLARK	1	\$2,913	0	\$0	16	\$1,539	0	\$0	919	\$218,107
CLAY	5	\$45,815	57	\$3,860	413	\$288,144	2	\$110	20,208	\$5,682,105
CLINTON	0	\$0	5	\$916	40	\$33,130	0	\$0	2,076	\$510,806
COLE	5	\$14,219	38	\$4,502	175	\$101,352	0	\$0	8,045	\$1,942,398
COOPER	1	\$2,517	3	\$537	64	\$33,201	0	\$0	1,947	\$455,212
CRAWFORD	1	\$974	8	\$1,210	64	\$8,398	0	\$0	3,923	\$950,815
DADE	0	\$0	2	\$69	7	\$13,929	0	\$0	1,049	\$203,243
DALLAS	1	\$6,502	4	\$1,013	44	\$17,671	0	\$0	2,446	\$496,161
DAVIESS	0	\$0	6	\$1,096	21	\$2,119	0	\$0	1,118	\$275,334
DEKALB	0	\$0	1	\$356	14	\$13,076	0	\$0	895	\$210,426
DENT	6	\$24,542	0	\$0	49	\$13,967	0	\$0	2,386	\$577,510
DOUGLAS	0	\$0	3	\$188	44	\$5,685	0	\$0	2,235	\$461,951
DUNKLIN	2	\$7,142	2	\$198	99	\$50,765	0	\$0	6,783	\$1,670,331
FRANKLIN	1	\$11,676	27	\$7,306	186	\$105,139	0	\$0	11,337	\$2,707,084
GASCONADE	0	\$0	5	\$316	29	\$23,597	0	\$0	1,639	\$387,031
GENTRY	0	\$0	1	\$63	15	\$20,194	0	\$0	750	\$184,332
GREENE	137	\$512,591	146	\$13,009	1,308	\$585,177	0	\$0	34,320	\$7,132,215
GRUNDY	1	\$11,209	3	\$359	21	\$6,028	0	\$0	1,234	\$316,011
HARRISON	0	\$0	4	\$2,030	19	\$4,447	0	\$0	1,238	\$292,394
HENRY	3	\$3,620	4	\$895	69	\$13,657	0		· · · · · · · · · · · · · · · · · · ·	\$882,867
HICKORY	2	\$19,350	0	\$0	21	\$4,721	0			\$244,002
HOLT	0	\$0	2	\$280	2	\$140	0	\$0		\$98,113
HOWARD	1	\$6,292	2	\$285	44	\$7,334		\$0	ł	\$283,945
HOWELL	8	\$103,831	10	\$1,891	228	\$69,848		\$0		\$1,482,052
IRON	13	\$29,966	0	\$0	49	\$13,434		\$0		\$411,569
JACKSON	243	\$1,433,387	321	\$53,650	2,172	\$1,154,663		-\$2,860		\$26,302,870
JASPER	62	\$277,249	65	\$7,085	416	\$185,285		\$0		\$3,810,252
JEFFERSON	9	\$20,231	68	\$31,464	386	\$171,961	0			\$5,466,818
JOHNSON	7	\$60,276	13	\$885	141	\$50,087	0			\$1,249,016
KNOX	0	\$0	1	\$62	6	\$1,259	_			\$114,911
LACLEDE	2	\$6,226	9	\$1,171	146	\$62,722				\$1,602,109
LAFAYETTE	0	\$0	5	\$835	63	\$38,360		\$0		\$1,064,728
LAWRENCE	23	\$75,683	33	\$3,550	181	\$95,335		\$0		\$1,259,813
LEWIS	1	\$2,438	2	\$764	22	\$1,440		\$0		\$256,034
LINCOLN	0	\$0	2	\$329	126	\$96,343				\$1,557,536
LINN	2	\$4,685	1	\$179	29	\$7,178				\$381,873
LIININ	<u> </u>	φ4,000		Φ179	29	φ1,178	U	Φ0	1,557	φοο1,0/3

NOTE: COUNTY REPRESENTS WHERE THE RECIPIENT LIVES, NOT NECESSARILY WHERE THE SERVICE WAS PROVIDED; BUY-IN PREMIUM RECIPIENTS ARE NOT INCLUDED IN THE TOTAL.

PROF PROPERTY PR			STITUTIONS				SERVICES			SED CARE
INVINISTION 0 \$0 3 \$480 20 \$4.166 0 \$0 1,024 \$383,800										
MCDONALD 0 S0 13 \$3.044 80 \$8.184 0 \$50 4.221 \$8853.09 MADISON 0 \$0 \$0.50 \$12.060 \$30 \$80.270 0 \$50 \$3.084 \$3853.09 MADISON 94 \$279.841 2 \$555 144 \$76.456 0 \$50 \$2.050 \$513.122 MARRICON 1 \$11.13 6 \$3.062 100 \$52.456 0 \$50 \$2.050 \$513.122 MARRICON 1 \$11.13 6 \$3.062 100 \$53.442 0 \$50 \$3.044 \$3051.080 MARRICER 0 \$50 1 \$5.062 100 \$53.442 0 \$50 \$3.044 \$3051.080 MARRICER 0 \$50 1 \$5.062 100 \$52.405 0 \$50 \$3.044 \$3051.080 MARRICER 0 \$50 1 \$5.132 70.055 0 \$50 \$3.044 \$3051.080 MARRICER 0 \$50 1 \$5.132 70.055 0 \$50 \$3.044 \$3051.080 MARRICER 0 \$50 1 \$5.132 70.055 0 \$50 \$3.044 \$3051.080 MARRICER 0 \$50 1 \$5.132 70.055 0 \$50 \$3.044 \$3051.080 MARRICER 0 \$50 1 \$5.132 70.055 0 \$50 \$3.044 \$3051.080 MARRICER 0 \$50 1 \$5.132 70.055 0 \$50 \$3.044 \$3051.080 MARRICER 0 \$50 1 \$5.132 70.055 0 \$50 \$3.044 \$3051.080 MARRICER 0 \$50 1 \$5.132 70.055 0 \$50 \$3.044 \$3051.080 MARRICER 0 \$50 1 \$5.132 70.055 0 \$50 \$3.044 \$3051.080 MARRICER 0 \$50 1 \$5.132 70.055 0 \$50 \$3.044 \$3051.080 MARRICER 0 \$50 1 \$50 \$3.045 0 \$50 \$3.044 \$3051.080 MARRICER 0 \$50 0 \$50 \$3.044 \$3051.080 MARRICER 0 \$50 1 \$50 \$3.045 0 \$50 \$3.044 \$3051.080 MARRICER 0 \$50 1 \$50 \$3.045 0 \$50 \$3.045 0 \$50 \$3.044 \$3051.080 MARRICER 0 \$50 1 \$50 \$3.045 0 \$50 \$3.045 0 \$50 \$3.045 0 \$50 \$3.045 0 \$50 \$3.045 0 \$50 \$3.045 0 \$50 \$3.045 0 \$50 \$3.045 0 \$50 \$3.045 0 \$50 \$3.045 0 \$50 \$3.045 0 \$50 \$3.045 0 \$50 \$3.045 0 \$50 \$3.045 0 \$50 \$3.045 0 \$50 \$3.045 0 \$50 \$3.045 0 \$50 \$3.045 0 \$50 \$3.045 0 \$50 \$3.045 0 \$50 \$3.045 0 \$50 \$3.045 0 \$50 \$3.045 0 \$50 \$3.045 0 \$50 \$3.045 0 \$50 \$3.045 0 \$50 \$3.045 0 \$50 \$3.045 0 \$50 \$3.045 0 \$50 \$3.045 0 \$50 \$3.045 0 \$50 \$3.045 0 \$50 \$3.045 0 \$50 \$3.045 0 \$50 \$3.045 0 \$50 \$3.045 0 \$50 \$3.045 0 \$50 \$3.045 0 \$50 \$3.045 0 \$50 \$3.045 0 \$50 \$3.045 0 \$50 \$3.045 0 \$50 \$3.045 0 \$50 \$3.045 0 \$50 \$3.045 0 \$50 \$3.045 0 \$50 \$3.045 0 \$50 \$3.045 0 \$50 \$3.045 0 \$50 \$3.045 0 \$50 \$3.045 0 \$50 \$3.045 0 \$50 \$3.045 0 \$50 \$3.045 0 \$50 \$3.045 0 \$50 \$3.045 0 \$50 \$3.045 0 \$50 \$3.045 0 \$50 \$3.045 0 \$50 \$3.045 0 \$50 \$3.045 0 \$50 \$3.045 0 \$50 \$3.045 0 \$50 \$3.045 0 \$50 \$3.045 0 \$50 \$3.045 0 \$50 \$3.04	LIVINGSTON						-			
MACCON 9 S0 5 82,866 33 86,270 0 S1 1,893 S568,884 MACRISON 9 4 \$29,845 1 2 \$28,55 1 46 \$7,007 0 S0 11 827,255 0 S0 50 850 \$30,204 MARIES 4 \$7,907 0 S0 11 827,255 0 S0 50 850 \$302,046 MARIES 1 \$1,113 6 \$3,862 106 \$55,442 0 S0 50 344 \$85,000 MERCER 0 S0 0 S0 0 S0 8 \$2,066 0 S0 33 8 \$304 \$500,000 MERCER 0 S0 0 S0 1 \$1,132 70 \$22,055 0 S0 50 \$308 \$500,000 MERCER 0 S0 10 \$1,139 70 \$22,055 0 S0 50 \$308 \$500,000 MERCER 0 S0 10 \$1,139 70 \$22,055 0 S0 50 \$308 \$500,000 MERCER 0 S0 10 \$1,139 70 \$22,055 0 S0 50 \$308 \$500,000 MERCER 0 S0 11 \$1,140 70 \$22,055 0 S0 1 \$308 \$500,000 MERCER 0 S0 11 \$1,140 70 \$22,055 0 S0 1 \$300 \$300 \$300 \$300 \$300 \$300 \$300 \$			-	_	*					
MADISCON 94 \$239.481 2 \$255 146 \$76.468 0 \$50 2.000 \$513.122 MARICES 4 \$7.997 0 \$0 14 \$27.255 0 \$50 \$50.2404 MARICEN 1 \$1113 6 \$3.062 100 \$53.442 0 \$50 3.944 \$3051.081 MARICER 0 \$0 \$0 0 \$0 6 \$52.006 0 \$0 3.944 \$3051.081 MILLER 0 \$0 \$0 10 \$51.139 0 \$27.005 0 \$0 3.944 \$3051.081 MILLER 0 \$0 \$0 10 \$51.139 0 \$27.005 0 \$0 \$30 \$809.727 MILLER 0 \$0 \$0 1 \$1.144 44 \$1.000 \$0 \$0 \$1.718 \$3051.081 MONITEAU 0 \$0 \$0 \$1 \$1.444 44 \$1.000 \$0 \$0 \$1.718 \$302.141 MONITEAU 0 \$0 \$0 \$0 \$30 33 \$80.806 0 \$0 \$1.718 \$302.144 MONITEAU 0 \$0 \$0 \$0 \$30 33 \$80.806 0 \$0 \$1.718 \$302.144 MONITEAU 0 \$0 \$0 \$0 \$30 33 \$80.806 0 \$0 \$1.718 \$302.144 MONITEAU 0 \$0 \$0 \$0 \$0 \$0 30 \$3 \$80.806 0 \$0 \$1.720 \$259.000 MONITOOMBEY 1 \$310 0 \$50 30 \$8.4010 0 \$0 \$1.522 \$349.804 MONITEAU 0 \$0 \$0 \$1 \$146 4 \$970 \$9 \$21.411 0 \$0 \$0.370 \$374.605 MONITAM 2 \$55.861 0 \$1 \$1666 172 \$802.377 0 \$0 \$1.8189 \$10.800 \$10.0000 MONITOOMBEY 1 \$1300 0 \$50 10 \$80.764 0 \$0 \$0.000 \$300 \$374.600 MONITOOMAY 1 \$19.800 7 \$1.555 9 \$20 \$20.000 0 \$0 \$1.000 \$301 \$310 \$300 \$300 \$300 \$300 \$300 \$		<u> </u>			· /					
MARIES 4 97-07 0 50 14 \$27.25 0 50 \$0 850 \$202.94 MARIES 7 19 113 1 5 1 5 1 5 1 5 1 5 1 5 1 5 1 5 1 5			· ·		•					. ,
MARION 1 \$1,113 6 \$3,862 106 \$33,442 0 \$0 \$0 \$34,44 \$345,698 \$351,698 \$46 \$52,096 0 \$0 \$336 \$365,098 \$46 \$52,096 0 \$0 \$336 \$365,098 \$46 \$50,009 0 \$50 \$346 \$50,009 \$360 \$360 \$360 \$360 \$360 \$360 \$360 \$360 \$360 \$360 \$360 \$360 \$360 \$360 \$360 \$360 \$360 \$360 \$360 \$360 \$360 \$360 \$360 \$360 \$360 \$360 \$360 \$360 \$360 \$360 \$360 \$360 \$360 \$360 \$360 \$360 \$360 \$360 \$360 \$360 \$360 \$360 \$360 \$360 \$360 \$360 \$360 \$360 \$360 \$360 \$360 \$360 \$360 \$360 \$360 \$360 \$360 \$360 \$360 \$360 \$360 \$360 \$360 \$360 \$360 \$360 \$360 \$360 \$360 \$360 \$360 \$360 \$360 \$360 \$360 \$360 \$360 \$360 \$360 \$360 \$360 \$360 \$360 \$360 \$360 \$360 \$360 \$360 \$360 \$360 \$360 \$360 \$360 \$360 \$360 \$360 \$360 \$360 \$360 \$360 \$360 \$360 \$360 \$360 \$360 \$360 \$360 \$360 \$360 \$360 \$360 \$360 \$360 \$360 \$360 \$360 \$360 \$360 \$360 \$360 \$360 \$360 \$360 \$360 \$360 \$360 \$360 \$360 \$360 \$360 \$360 \$360 \$360 \$360 \$360 \$360 \$360 \$360 \$360 \$360 \$360 \$360 \$360 \$360 \$360 \$360 \$360 \$360 \$360 \$360 \$360 \$360 \$360 \$360 \$360 \$360 \$360 \$360 \$360 \$360 \$360 \$360 \$360 \$360 \$360 \$360 \$360 \$360 \$360 \$360 \$360 \$360 \$360 \$360 \$360 \$360 \$360 \$360 \$360 \$360 \$360 \$360 \$360 \$360 \$360 \$360 \$360 \$360 \$360 \$360 \$360 \$360 \$360 \$360 \$360 \$360 \$360 \$360 \$360 \$360 \$360 \$360 \$360 \$360 \$360 \$360 \$360 \$360 \$360 \$360 \$360 \$360 \$360 \$360 \$360 \$360 \$360 \$360 \$360 \$360 \$360 \$360 \$360 \$360 \$360 \$360 \$360 \$360 \$360 \$360 \$360 \$360 \$360 \$360 \$360 \$360 \$360 \$360 \$360 \$360 \$360 \$360 \$360 \$360 \$360 \$360 \$360 \$360 \$360 \$360 \$360 \$360 \$360 \$360 \$360 \$360 \$360 \$360 \$360 \$360 \$		94	. ,		•	_				
MERCER 0 50 50 0 50 50 6 \$2,000 0 50 330 \$80,007. MILLER 0 50 10 51,139 70 \$27,035 0 50 33,640 \$88,007. MISSISSIPPI 0 50 50 1 1 \$144 44 \$10,081 0 \$0 \$2,473 \$598,979. MISSISSIPPI 0 50 50 1 1 \$144 44 \$10,081 0 \$0 \$2,473 \$598,979. MONTEQU 0 50 4 \$382 44 \$7,583 0 \$0 \$0 \$1,710 \$3250. MONTEGE 0 50 0 50 33 3 \$8,835 0 \$50 \$1,717 \$2550. MONTEGE 0 50 0 50 33 \$8,835 0 \$50 \$1,707 \$2550. MONTEGE 0 50 0 50 33 \$8,835 0 \$50 \$1,707 \$2550. MONTEGE 0 50 0 50 33 \$8,835 0 \$50 \$1,707 \$2550. MONTEGE 0 50 0 50 33 \$8,835 0 \$50 \$1,707 \$2550. MONTEGE 0 50 0 50 33 \$8,835 0 \$50 \$1,707 \$2550. MONTEGE 0 50 0 50 33 \$8,835 0 \$50 \$1,707 \$2550. MONTEGE 0 50 0 50 33 \$8,835 0 \$50 \$1,707 \$2550. MONTEGE 0 50 0 50 1 \$1,800 \$3,470 \$1,520 \$340,800 \$3,400 \$3,400 \$3,400 \$3,400 \$3,400 \$3,400 \$3,400 \$3,400 \$3,400 \$3,400 \$3,400 \$3,400 \$3,400 \$3,400 \$3,400 \$3,400 \$3,400 \$3,400 \$3,400 \$3,400 \$3,400 \$3,400 \$3,400 \$3,400 \$3,400 \$3,400 \$3,400 \$3,400 \$3,400 \$3,400 \$3,400 \$3,400 \$3,400 \$3,400 \$3,400 \$3,400 \$3,400 \$3,400 \$3,400 \$3,400 \$3,400 \$3,400 \$3,400 \$3,400 \$3,400 \$3,400 \$3,400 \$3,400 \$3,400 \$3,400 \$3,400 \$3,400 \$3,400 \$3,400 \$3,400 \$3,400 \$3,400 \$3,400 \$3,400 \$3,400 \$3,400 \$3,400 \$3,400 \$3,400 \$3,400 \$3,400 \$3,400 \$3,400 \$3,400 \$3,400 \$3,400 \$3,400 \$3,400 \$3,400 \$3,400 \$3,400 \$3,400 \$3,400 \$3,400 \$3,400 \$3,400 \$3,400 \$3,400 \$3,400 \$3,400 \$3,400 \$3,400 \$3,400 \$3,400 \$3,400 \$3,400 \$3,400 \$3,400 \$3,400 \$3,400 \$3,400 \$3,400 \$3,400 \$3,400 \$3,400 \$3,400 \$3,400 \$3,400 \$3,400 \$3,400 \$3,400 \$3,400 \$3,400 \$3,400 \$3,400 \$3,400 \$3,400 \$3,400 \$3,400 \$3,400 \$3,400 \$3,400 \$3,400 \$3,400 \$3,400 \$3,400 \$3,400 \$3,400 \$3,400 \$3,400 \$3,400 \$3,400 \$3,400 \$3,400 \$3,400 \$3,400 \$3,400 \$3,400 \$3,400 \$3,400 \$3,400 \$3,400 \$3,400 \$3,400 \$3,400 \$3,400 \$3,400 \$3,400 \$3,400 \$3,400 \$3,400 \$3,400 \$3,400 \$3,400 \$3,400 \$3,400 \$3,400 \$3,400 \$3,400 \$3,400 \$3,400 \$3,400 \$3,400 \$3,400 \$3,400 \$3,400 \$3,400 \$3,400 \$3,400 \$3,400 \$3,400 \$3,400 \$3,400 \$3,400 \$3,400 \$3,400 \$3,400 \$3,400 \$3,400 \$3,400 \$3,400 \$3,400 \$3,400 \$3,400 \$3,400 \$3,400 \$3,400 \$3,400 \$3,400 \$3,400 \$3,400 \$3,400 \$3,400 \$		4	. ,	_						
MILLER 0 50 50 10 \$1,390 70 \$27,335 0 \$0 \$0 3,649 \$889,247 \$MINISSESISPIP 0 50 50 1 \$344 44 \$7,865 0 \$0 \$0 \$1,716 \$382,144 \$MINISSESISPIP 0 50 50 4 \$382 44 \$7,865 0 \$0 \$1,716 \$382,144 \$MINISSESISPIP 0 \$0 \$0 \$0 \$0 \$0 \$0 \$0 \$0 \$0 \$0 \$0 \$0 \$		1	+ , -					_		
MISSISSIPPI 0 50 1 1 5144 44 \$10,881 0 50 2 4.73 \$599,971 MISSISSIPPI 0 9 50 1 1 584 44 \$75,683 0 50 0 1.718 \$392,144 MIXONDE 0 50 50 50 50 50 50 50 50 1.718 \$392,144 MIXONDE 1 1 5310 0 50 50 50 50 50 1.72 \$259,101 MIXONDE 1 1 5310 0 50 50 50 50 50 1.72 \$259,101 MIXONDE 1 1 5310 0 50 50 50 50 50 50 1.72 \$259,101 MIXONDE 1 1 5310 0 50 50 50 50 50 50 50 50 50 50 50 50				_	*-	_		_		
MONTEAU 0 90 4 5322 44 57.683 0 50 1.778 5322.141 MONTEGURY 1 5310 0 50 39 34.610 0 50 1.778 5299.10 MONTEGURY 1 5310 0 50 39 54.610 0 50 1.522 539.898 MORGAN 2 51.889 4 5970 59 521.411 0 50 3.076 5740.555 MORGAN 2 51.889 4 5970 59 521.411 0 50 3.076 5740.555 MORGAN 2 51.889 4 5970 59 521.411 0 50 3.076 5740.555 MORGAN 2 51.889 4 5970 59 521.411 0 50 3.088 5754.000 MORGAN 2 55.851 37 54.656 91 54.767 0 50 1.358 5754.000 MONTEGURY 1 519.662 7 54.656 172 582.377 0 50 1.358 57.6500 MONTEGURY 1 519.662 7 54.656 172 582.377 0 50 1.358 57.6500 MONTEGURY 1 519.662 7 54.656 172 582.377 0 50 1.358 57.6500 MONTEGURY 1 519.662 0 50 1 5.656 582.000 MONTEGURY 1 58.6581 37 54.656 172 582.377 0 50 1.558 532.571 MOREGON 6 582.000 3 5500 60 512.407 0 50 1.508 532.571 MORGAN 4 1 58.6331 1 5126 28 58.882 0 50 1.478 529.831 MORGAN 4 1 58.6331 1 5126 28 58.882 0 50 1.478 529.8404 MORGAN 4 1 58.631 1 5126 28 58.882 0 50 1.478 529.8404 MORGAN 4 1 58.632 1 58.63 1 59 1.6000 0 50 1.479 529.8404 MORGAN 5 1 59 1.6000 0 50 1.479 529.8404 MORGAN 5 1 59 1.6000 0 50 1.479 529.8404 MORGAN 5 1 59 1.6000 0 50 1.479 529.8404 MORGAN 5 1 59 1.6000 0 50 1.479 529.8404 MORGAN 5 1 59 1.6000 0 50 1.479 529.8404 MORGAN 5 1 59 1.6000 0 50 1.479 529.8404 MORGAN 5 1 59 1.6000 0 50 1.479 529.8404 MORGAN 5 1 59 1.6000 0 50 1.479 529.8404 MORGAN 5 1 59 1.6000 0 50 1.479 529.8404 MORGAN 5 1 59 1.6000 0 50 1.479 529.8404 MORGAN 5 1 59 1.6000 0 50 1.479 529.8404 MORGAN 5 1 59 1.6000 0 50 1.479 529.8404 MORGAN 5 1 59 1.6000 0 50 1.479 529.8404 MORGAN 5 1 59 1.6000 0 50 1.479 529.8404 MORGAN 5 1 59 1.6000 0 50 1.479 529.8404 MORGAN 5 1 59 1.6000 0 50 1.479 529.8404 MORGAN 5 1 59 1.6000 0 50 1.479 529.8404 MORGAN 5 1 59 1.6000 0 50 1.479 529.8404 MORGAN 5 1 59 1.6000 0 50 1.479 529.8404 MORGAN 5 1 59 1.6000 0 50 1.479 529.8404 MORGAN 5 1 59 1.6000 0 50 1.479 529.8404 MORGAN 5 1 59 1.6000 0 50 1.479 529.8404 MORGAN 5 1 59 1.6000 0 50 1.479 529.8404 MORGAN 5 1 59 1.6000 0 50 1.479 529.8404 MORGAN 5 1 59 1.6000 0 50 1.4000 0					· ,					
MONROCE 0 \$0 0 \$0 0 \$0 30 33 \$8.835 0 \$0 \$0 1,073 \$259.010				•	*					
MONTGOMERY								_		. ,
MORCAGAN 2 91,889 4 9577 59 92,1411 0 9 90 3,076 9740,555 91 98,476 0 9 90 3,076 9740,555 91 98,476 0 9 90 3,076 9740,555 91 98,476 0 9 90 3,083 575,485 91 98,476 0 9 90 5,083 575,485 91 98,476 0 9 90 5,083 575,485 91 98,476 0 9 90 5,083 575,485 91 98,476 0 9 90 5,083 575,485 91 98,476 91 98,476 91 98,476 91 98,476 91 98,476 91 98,476 91 98,476 91 98,476 91 98,476 91 98,476 91 98,476 91 98,476 91 98,476 91 98,476 91 98,476 91 98,476 91 98,476 91 98,476 91 98,476 91 98,476 91 98,476 91 98,476 91 98,476 91 98,476 91 98,476 91 98,476 91 98,476 91 98,476 91 98,476 91 98,476 91 98,476 91 98,476 91 98,476 91 98,476 91 98,476 91 98,476 91 98,476 91 98,476 91 98,476 91 98,476 91 98,476 91 98,476 91 98,476 91 98,476 91 98,476 91 98,476 91 98,476 91 98,476 91 98,476 91 98,476 91 98,476 91 98,476 91 98,476 91 98,476 91 98,476 91 98,476 91 98,476 91 98,476 91 98,476 91 98,476 91 98,476 91 98,476 91 98,476 91 98,476 91 98,476 91 98,476 91 98,476 91 98,476 91 98,476 91 98,476 91 98,476 91 98,476 91 98,476 91 98,476 91 98,476 91 98,476 91 98,476 91 98,476 91 98,476 91 98,476 91 98,476 91 98,476 91 98,476 91 98,476 91 98,476 91 98,476 91 98,476 91 98,476 91 98,476 91 98,476 91 98,476 91 98,476 91 98,476 91 98,476 91 98,476 91 98,476 91 98,476 91 98,476 91 98,476 91 98,476 91 98,476 91 98,476 91 98,476 91 98,476 91 98,476 91 98,476 91 98,476 91 98,476 91 98,476 91 98,476 91 98,476 91 98,476 91 98,476 91 98,476 91 98,476 91 98,476 91 98,476 91 98,476 91 98,476 91 98,476 91 98,476 91 98,476 91 98,476 91 98,476 91 98,476 91 98,476 91 98,476 91 98,476 91 98,476 91 98,476 91 98,476 91 98,476 91 98,476 91 98,476 91 98,476 91 98,476 91 98,476 91 98,476 91 98,476 91 98,476 91 98,476 91 98,476 91 98,476 91 98,476 91 98,476 91 98,476 91 98,476 91 98,476 91 98,476 91 98,476 91 98,476 91 98,476 91 98,476 91 98,476 91 98,476 91 98,476 91 98,476 91 98,476 91 98,476 91 98,476 91 98,476 91 98,476 91 98,476 91 98,476 91 98,476 91 98,476 91 98,476 91 98,476 91 98,476 91 98,476 91 98,476 91 98,476 91 98,476 91 98,476 91 98,476 91 98,476 91 98,476		0		_			. ,	-		. ,
NEW MADRID O SO 1		'						-	**	
NEWTON 2 \$5.851 37 \$4.868 172 \$92.377 0 \$0 \$3.18 \$1.890.161 NODAWAY 1 \$19.862 77 \$1.255 23 \$2.302 0 \$0 \$1.309 \$325.711 OREGON 5 \$52.000 3 \$500 60 \$12.407 0 \$0 \$1.309 \$325.711 OREGON 5 \$52.000 3 \$500 60 \$12.407 0 \$0 \$1.309 \$325.711 OREGON 5 \$52.000 3 \$500 60 \$12.407 0 \$0 \$1.309 \$335.711 OREGON 6 \$52.000 3 \$500 60 \$12.407 0 \$0 \$0 \$1.309 \$335.011 OREGON 7 \$0 \$1 \$833 23 \$11.306 0 \$0 \$866 \$2209.132 OZARK 1 \$8.331 1 \$125 226 \$58.882 0 \$0 \$0 \$1.473 \$279.888 PEMISCOT 2 \$1.548 0 \$0 \$0 \$1 \$1.863 23 \$11.306 0 \$0 \$0.912 \$205 \$590.3251 PERRY 1 \$2.517 0 \$0 \$0 \$1.54 \$440.00 0 \$0 \$0.912 \$205 \$590.3251 PERRY 1 \$2.517 0 \$0 \$0 \$1.54 \$440.00 0 \$0 \$0.205 \$590.3251 PERRY 1 \$2.517 0 \$0 \$0 \$1.54 \$440.00 0 \$0 \$0.205 \$590.3251 PERRY 1 \$2.517 0 \$0 \$0 \$1.44 \$1.205 0 \$0 \$0.71.00 \$1.710.344 PHELPS 119 \$542.532 1 \$63 292 \$141.554 0 \$0 \$0 \$7.100 \$1.710.344 PHELPS 119 \$542.532 1 \$63 292 \$141.554 0 \$0 \$0 \$2.005 \$590.3251 PLATTE 2 \$4.309 18 \$1.590 99 \$104.668 0 \$0 \$0 \$2.07 \$1.572.332 PULASKI 67 \$370.214 6 \$781 202 \$580.011 0 \$0 \$0.6.271 \$1.733.32 PULASKI 67 \$370.214 6 \$781 202 \$580.011 0 \$0 \$0.5075 \$1.268.055 PULTMAN 0 \$50 \$0 \$1 \$1.205 \$39.055 1 \$0.005 \$1.205 \$1.205 \$1.205 \$1.205 \$1.205 \$1.205 \$1.205 \$1.205 \$1.205 \$1.205 \$1.205 \$1.205 \$1.205 \$1.205 \$1.205 \$1.205 \$1.205 \$1.205 \$1.205 \$1.205 \$1.205 \$1.205 \$1.205 \$1.205 \$1.205 \$1.205 \$1.205 \$1.205 \$1.205 \$1.205 \$1.205 \$1.205 \$1.205 \$1.205 \$1.205 \$1.205 \$1.205 \$1.205 \$1.205 \$1.205 \$1.205 \$1.205 \$1.205 \$1.205 \$1.205 \$1.205 \$1.205 \$1.205 \$1.205 \$1.205 \$1.205 \$1.205 \$1.205 \$1.205 \$1.205 \$1.205 \$1.205 \$1.205 \$1.205 \$1.205 \$1.205 \$1.205 \$1.205 \$1.205 \$1.205 \$1.205 \$1.205 \$1.205 \$1.205 \$1.205 \$1.205 \$1.205 \$1.205 \$1.205 \$1.205 \$1.205 \$1.205 \$1.205 \$1.205 \$1.205 \$1.205 \$1.205 \$1.205 \$1.205 \$1.205 \$1.205 \$1.205 \$1.205 \$1.205 \$1.205 \$1.205 \$1.205 \$1.205 \$1.205 \$1.205 \$1.205 \$1.205 \$1.205 \$1.205 \$1.205 \$1.205 \$1.205 \$1.205 \$1.205 \$1.205 \$1.205 \$1.205 \$1.205 \$1.205 \$1.205 \$1.205 \$1.205 \$1.205 \$1.205 \$1.205 \$1.205 \$1.205 \$1.205 \$1.205 \$1.205 \$1.205 \$1.205 \$1.205 \$1.205 \$1.205 \$1.205 \$1.205 \$1.205 \$1.205 \$1.205			. ,		•			-		
NODAWAY 1 \$19,862 7 \$1,265 23 \$2,932 0 \$0 \$1,369 \$325,71: DREGON 5 \$52,000 3 \$800 1 \$633 23 \$11,356 0 \$0 \$0 \$66 \$320,337 24 \$11,356 0 \$0 \$0 \$1,473 3279,866 DRAGE 0 \$0 \$1 \$80,311 1 \$155 28 \$9,862 0 \$0 \$0 \$1,473 3279,866 PERRY 1 \$2,517 0 \$0 \$0 \$51 \$19,62 0 \$0 \$0,312 299,434 PERRY 1 \$2,517 0 \$0 \$0 \$4 \$44,000 0 \$0 \$0 \$50 50 \$0,205 \$502,959 PERTIS 20 \$61,062 20 \$61,062 20 \$3,336 12 \$24,785 0 \$0 \$0 \$0,205 \$502,959 PERRY 1 \$2,517 0 \$0 \$6 \$2,205 \$3,360 12 \$44,785 0 \$0 \$0 \$5,587 \$1,331,229 PLATTE 2 \$438 16 \$1,590 99 \$104,688 0 \$0 \$0 \$2,055 \$1,333,229 PUTMAN 0 \$0 \$2,204 \$3,360 12 \$1,144 11 \$1,572 0 \$0 \$0 \$4,468 \$1,200,886 PUTMAN 0 \$0 \$0 \$1,1473 8,148,239 PUTMAN 0 \$0 \$0 \$1,1473 8,148,239 PUTMAN 0 \$0 \$0 \$1,1473 8,148,239 PUTMAN 0 \$0 \$0 \$1,1473 8,148,249 PUTMAN 0 \$0 \$0 \$1,1473 8,148,		0	· ·				. ,			
DREGON 5 \$52,000 3 \$500 60 \$12,407 0 \$0 1,908 \$381,600		2	. ,		• • •					
DSAGE 0 9 50 1 \$63 23 \$11.366 0 \$0 866 \$209.132 DZARK 1 1 \$8.331 1 \$125 28 \$9.882 0 \$0 1.473 \$279.686 PEMISCOT 2 2 \$1.548 0 \$0 \$0 51 \$19.162 0 \$0 3.912 \$3934.944 PERRY 1 1 \$2.517 0 \$0 50 54 \$46.000 0 \$0 2.065 \$502.985 PERTIS 2 0 \$61.062 20 \$3.336 126 \$47.265 0 \$0 \$0 7.190 \$17.052 PERTIS 2 0 \$61.062 20 \$3.336 126 \$47.265 0 \$0 \$0 7.710 \$17.052 PERTIS 2 0 \$61.062 20 \$3.336 126 \$47.265 0 \$0 \$0 7.710 \$17.052 PIELPS 119 \$542.332 1 \$63 292 \$141.554 0 \$0 \$0 5.557 \$1.381.222 PIELPS 119 \$542.332 1 \$63 292 \$141.554 0 \$0 \$0 5.557 \$1.381.222 PIELPS 2 \$438 18 \$1.550 99 \$104.666 0 \$0 \$0 6.271 \$17.33.222 POLK 122 \$521.981 9 \$1.308 201 \$69.885 0 \$0 \$0 4.468 \$1.210.89 PULASKI 6 \$731 202 \$58.011 0 \$0 \$0 \$5.05 \$51.268 PUTMAN 0 \$0 \$2 \$1.144 11 \$1.572 0 \$0 \$0 5.05 \$51.268 PUTMAN 0 \$0 \$0 \$2 \$1.144 11 \$1.572 0 \$0 \$0 5.04 \$48 \$126.398 RALLS 0 \$0 \$0 \$1 \$120 32 \$28.006 0 \$0 \$0 .444 \$122.89 RANDOLPH 2 \$56.73 8 \$9305 120 \$70.237 0 \$0 3.3638 \$292.024 RAY 0 \$50 \$1 \$1.20 32 \$28.006 0 \$0 \$0 .444 \$526.394 REYNOLDS 46 \$137.200 1 \$69.865 120 \$50.244 \$69.325 REYNOLDS 45 \$137.200 1 \$69.365 120 \$70.237 0 \$0 3.638 \$292.024 REYNOLDS 46 \$137.200 1 \$69.365 120 \$70.237 0 \$0 \$0 .2494 \$693.255 REYNOLDS 46 \$137.200 1 \$69.366 17 \$37.237 0 \$0 \$0 .2494 \$693.255 REYNOLDS 46 \$137.200 1 \$69.366 17 \$37.237 0 \$0 \$0 .2494 \$693.255 REYNOLDS 46 \$137.200 1 \$69.366 17 \$37.237 0 \$0 \$0 .2494 \$693.255 REYNOLDS 46 \$137.200 1 \$69.366 17 \$387.286 0 \$0 \$0 \$2.776 \$679.71 ST. CHARLES 8 \$68.121 80 \$343.857 \$21 \$387.586 0 \$0 \$0 \$2.171 \$58.025.925 ST. CHARLES 9 \$68.21 80 \$343.857 \$21 \$387.586 0 \$0 \$0 \$2.171 \$58.025.925 ST. CHARLES 9 \$6.501 9 \$0 \$0 \$0 \$0 \$0 \$0 \$0 \$0 \$0 \$0 \$0 \$0 \$0		1 7								
DZARK 1 \$8,331 1 \$125 28 \$9,882 0 \$0 1,473 \$279,885 PERISCOT 2 \$1,548 0 \$30 51 \$19,162 0 \$0 3,912 \$324,944 PERRY 1 \$2,517 0 \$30 54 \$46,000 0 \$30 2,065 \$302,555 PETTIS 20 \$561,052 20 \$2,336 126 \$47,285 0 \$50 7,190 \$1,770,345 PHELPS 119 \$542,332 1 \$63 292 \$141,554 0 \$50 5,587 \$3,91,225 PHELPS 119 \$542,332 1 \$63 292 \$141,554 0 \$50 5,587 \$3,91,225 PHELPS 129 \$543,88 18 \$51,500 99 \$104,668 0 \$50 2,204 \$522,515 PLATTE 2 \$438 18 \$51,500 99 \$104,668 0 \$50 6,271 \$1,733,325 POLK 122 \$521,981 9 \$1,308 201 \$86,985 0 \$50 4,468 \$1,210,98 PULASKI 67 \$370,214 6 \$7611 202 \$58,011 0 \$50 5,507 \$1,268,055 PULASKI 67 \$370,214 6 \$7611 202 \$58,011 0 \$50 5,507 \$1,268,055 PULASKI 0 \$50 2 \$1,144 11 \$1,572 0 \$50 524 \$126,398 RALLS 0 \$50 1 \$120 32 \$28,006 0 \$50 941 \$226,342 RAY 0 \$50 5 \$1,228 44 \$20,912 0 \$50 2,494 \$683,258 REYNOLDS 45 \$137,230 1 \$63 84 \$22,476 0 \$50 2,494 \$683,258 REYNOLDS 45 \$137,230 1 \$63 84 \$22,476 0 \$50 2,494 \$683,258 REYNOLDS 45 \$137,230 1 \$83,086 17 \$1,372 0 \$50 2,776 \$679,714 REYNOLDS 45 \$137,230 1 \$83,086 17 \$1,372 0 \$50 2,776 \$679,714 REYNOLDS 45 \$137,230 1 \$83,086 17 \$1,372 0 \$50 2,776 \$679,714 REYNOLDS 76 \$237,388 13 \$8320 311 \$80,526 0 \$50 2,1711 \$5,025,225 REYNOLDS 76 \$237,388 13 \$8320 311 \$80,526 0 \$50 3,688 \$346,876 REYNOLDS 76 \$237,388 13 \$8320 311 \$80,526 0 \$50 3,688 \$346,876 REYNOLDS 76 \$237,388 13 \$8320 311 \$80,526 0 \$50 3,688 \$346,876 REYNOLDS 76 \$237,388 13 \$8320 311 \$80,526 0 \$50 3,688 \$346,876 REYNOLDS 77 \$841,404 4 \$347 96 \$839,599 0 \$50 3,688 \$346,876 REYNO										
PEMISCOT 2 S1.548 0 50 51 \$19.162 0 50 3.912 \$303.491 PERRYY 1 \$2.517 0 \$0 50 54 \$46.000 0 \$0 2.065 \$502.951 PETTIS 20 \$61.052 20 \$2.336 128 \$47.286 0 \$0 7.190 \$1.710.348 PHELPS 119 \$542.332 1 \$63 292 \$141.554 0 \$0 50 7.990 \$1.710.348 PHELPS 119 \$542.332 1 \$63 292 \$141.554 0 \$0 50 5.557 \$1.391.225 PLATTE 2 \$438 118 \$1.590 99 \$104.668 0 \$0 6.271 \$1.733.235 POLK 122 \$521.981 9 \$1.308 201 \$68.85 0 \$0 6.271 \$1.733.235 POLK 122 \$521.981 9 \$1.308 201 \$68.85 0 \$0 50 6.271 \$1.733.235 POLK 122 \$521.981 9 \$1.308 201 \$68.85 0 \$0 50 6.271 \$1.733.235 POLK 122 \$521.981 9 \$1.308 201 \$68.85 0 \$0 50 6.271 \$1.733.235 POLK 122 \$521.981 9 \$1.308 201 \$68.85 0 \$0 50 6.271 \$1.733.235 POLK 122 \$521.981 9 \$1.308 201 \$68.855 0 \$0 50 6.271 \$1.733.235 POLK 122 \$521.981 9 \$1.308 201 \$68.855 0 \$0 50 6.271 \$1.733.235 POLK 122 \$521.981 9 \$1.308 201 \$68.855 0 \$0 50 6.271 \$1.733.235 POLK 122 \$521.981 9 \$1.308 201 \$68.855 0 \$0 50 6.271 \$1.733.235 POLK 122 \$521.981 9 \$1.308 201 \$68.855 0 \$0 50 6.271 \$1.733.235 POLK 122 \$521.981 9 \$1.308 201 \$68.855 0 \$0 50 6.271 \$1.733.235 POLK 122 \$521.981 9 \$1.308 201 \$1.209 \$1.209 \$1.209 \$1.209 \$1.209 \$1.209 \$1.209 \$1.209 \$1.209 \$1.209 \$1.209 \$1.209 \$1.209 \$1.209 \$1.209 \$1.209 \$1.209 \$1.209 \$1.209 \$1.209 \$1.209 \$1.209 \$1.209 \$1.209 \$1.209 \$1.209 \$1.209 \$1.209 \$1.209 \$1.209 \$1.209 \$1.209 \$1.209 \$1.209 \$1.209 \$1.209 \$1.209 \$1.209 \$1.209 \$1.209 \$1.209 \$1.209 \$1.209 \$1.209 \$1.209 \$1.209 \$1.209 \$1.209 \$1.209 \$1.209 \$1.209 \$1.209 \$1.209 \$1.209 \$1.209 \$1.209 \$1.209 \$1.209 \$1.209 \$1.209 \$1.209 \$1.209 \$1.209 \$1.209 \$1.209 \$1.209 \$1.209 \$1.209 \$1.209 \$1.209 \$1.209 \$1.209 \$1.209 \$1.209 \$1.209 \$1.209 \$1.209 \$1.209 \$1.209 \$1.209 \$1.209 \$1.209 \$1.209 \$1.209 \$1.209 \$1.209 \$1.209 \$1.209 \$1.209 \$1.209 \$1.209 \$1.209 \$1.209 \$1.209 \$1.209 \$1.209 \$1.209 \$1.209 \$1.209 \$1.209 \$1.209 \$1.209 \$1.209 \$1.209 \$1.209 \$1.209 \$1.209 \$1.209 \$1.209 \$1.209 \$1.209 \$1.209 \$1.209 \$1.209 \$1.209 \$1.209 \$1.209 \$1.209 \$1.209 \$1.209 \$1.209 \$1.209 \$1.209 \$1.209 \$1.209 \$1.209 \$1.209 \$1.209 \$1.209 \$1.209 \$1.209 \$1.209 \$1.209 \$1.209 \$1.209 \$1.209 \$1.209 \$1		U		·	*		+ ,	_		
PERRY 1 \$2,517	-	1	. ,							
PETTIS 20 \$61.052 20 \$2.336 126 \$47.255 0 \$0 7.190 \$1.710.34 PPHELPS 119 \$542.332 1 \$63 292 \$141.554 0 \$0 \$0 5.587 \$1.361.221 PIRKE 0 \$0 \$0 5 \$2.886 47 \$27.494 0 \$0 \$0 2.204 \$522.51 PIRKE 0 \$0 \$0 5 \$2.886 47 \$27.494 0 \$0 \$0 2.204 \$522.51 PIRKE 12 \$438 18 \$1,590 99 \$104.668 0 \$0 \$0.6.271 \$1,733.32 POLK 122 \$521.981 9 \$1,308 201 \$68.985 0 \$0 4.468 \$1.210.88 PULASKI 67 \$370.214 6 \$781 202 \$58.011 0 \$0 5.075 \$1.268.055 PULMAN 0 \$0 \$2 \$1.444 11 \$1.572 0 \$0 5.075 \$1.268.055 PULMAN 0 \$0 \$0 \$1 \$120 32 \$28.006 0 \$0 9.41 \$126.39 \$1.444 11 \$1.572 0 \$0 9.94 \$10.406 \$1.200 \$1.200 \$1.200 \$1.200 \$1.200 \$1.200 \$1.200 \$1.200 \$1.200 \$1.200 \$1.200 \$1.200 \$1.200 \$1.200 \$1.200 \$1.200 \$1.200 \$1.200 \$1.200 \$1.200 \$1.200 \$1.200 \$1.200 \$1.200 \$1.200 \$1.200 \$1.200 \$1.200 \$1.200 \$1.200 \$1.200 \$1.200 \$1.200 \$1.200 \$1.200 \$1.200 \$1.200 \$1.200 \$1.200 \$1.200 \$1.200 \$1.200 \$1.200 \$1.200 \$1.200 \$1.200 \$1.200 \$1.200 \$1.200 \$1.200 \$1.200 \$1.200 \$1.200 \$1.200 \$1.200 \$1.200 \$1.200 \$1.200 \$1.200 \$1.200 \$1.200 \$1.200 \$1.200 \$1.200 \$1.200 \$1.200 \$1.200 \$1.200 \$1.200 \$1.200 \$1.200 \$1.200 \$1.200 \$1.200 \$1.200 \$1.200 \$1.200 \$1.200 \$1.200 \$1.200 \$1.200 \$1.200 \$1.200 \$1.200 \$1.200 \$1.200 \$1.200 \$1.200 \$1.200 \$1.200 \$1.200 \$1.200 \$1.200 \$1.200 \$1.200 \$1.200 \$1.200 \$1.200 \$1.200 \$1.200 \$1.200 \$1.200 \$1.200 \$1.200 \$1.200 \$1.200 \$1.200 \$1.200 \$1.200 \$1.200 \$1.200 \$1.200 \$1.200 \$1.200 \$1.200 \$1.200 \$1.200 \$1.200 \$1.200 \$1.200 \$1.200 \$1.200 \$1.200 \$1.200 \$1.200 \$1.200 \$1.200 \$1.200 \$1.200 \$1.200 \$1.200 \$1.200 \$1.200 \$1.200 \$1.200 \$1.200 \$1.200 \$1.200 \$1.200 \$1.200 \$1.200 \$1.200 \$1.200 \$1.200 \$1.200 \$1.200 \$1.200 \$1.200 \$1.200 \$1.200 \$1.200 \$1.200 \$1.200 \$1.200 \$1.200 \$1.200 \$1.200 \$1.200 \$1.200 \$1.200 \$1.200 \$1.200 \$1.200 \$1.200 \$1.200 \$1.200 \$1.200 \$1.200 \$1.200 \$1.200 \$1.200 \$1.200 \$1.200 \$1.200 \$1.200 \$1.200 \$1.200 \$1.200 \$1.200 \$1.200 \$1.200 \$1.200 \$1.200 \$1.200 \$1.200 \$1.200 \$1.200 \$1.200 \$1.200 \$1.200 \$1.200 \$1.200 \$1.200 \$1.200 \$1.200 \$1.200 \$1.200 \$1.200 \$1.200 \$1.200 \$1.200 \$1.200 \$1.200 \$1.200 \$1.200 \$1.200 \$1.200 \$1.200 \$1.200 \$1.200 \$1.200 \$1.200 \$1		2		_		_	. ,	_		
PHELPS 119 \$542,332 1 \$863 292 \$141,554 0 \$0 \$5,587 \$1,381,222 PIKE 0 \$0 \$0 5 \$2,886 47 \$27,484 0 \$0 \$0 5,224 \$522,511 PIKE 1 2 \$4338 18 \$1,590 99 \$104,668 0 \$0 \$0.527 \$1,733,225 PICIK 122 \$4338 18 \$1,590 99 \$104,668 0 \$0 \$0.527 \$1,733,225 PICIK 122 \$52,981 9 \$1,308 201 \$88,985 0 \$0 \$0.4,468 \$1,210,88* PICIK \$122 \$370,214 6 \$781 202 \$58,011 0 \$0 \$0.575 \$1,268,055 PICITMAN 0 \$0 \$0 2 \$1,144 11 \$1,572 0 \$0 50.54 \$126,805 PICITMAN 0 \$0 \$0 1 \$130 32 \$88,006 0 \$0 \$0.941 \$226,344 \$120,88* PICIM \$1,000 \$0 1 \$120 32 \$88,006 0 \$0 \$0.941 \$226,344 \$1,000 \$1.000 \$1.000 \$1.000 \$1.000 \$1.000 \$1.000 \$1.000 \$1.000 \$1.000 \$1.000 \$1.000 \$1.000 \$1.000 \$1.000 \$1.000 \$1.000 \$1.000 \$1.000 \$1.000 \$1.000 \$1.000 \$1.000 \$1.000 \$1.000 \$1.000 \$1.000 \$1.000 \$1.000 \$1.000 \$1.000 \$1.000 \$1.000 \$1.000 \$1.000 \$1.000 \$1.000 \$1.000 \$1.000 \$1.000 \$1.000 \$1.000 \$1.000 \$1.000 \$1.000 \$1.000 \$1.000 \$1.000 \$1.000 \$1.000 \$1.000 \$1.000 \$1.000 \$1.000 \$1.000 \$1.000 \$1.000 \$1.000 \$1.000 \$1.000 \$1.000 \$1.000 \$1.000 \$1.000 \$1.000 \$1.000 \$1.000 \$1.000 \$1.000 \$1.000 \$1.000 \$1.000 \$1.000 \$1.000 \$1.000 \$1.000 \$1.000 \$1.000 \$1.000 \$1.000 \$1.000 \$1.000 \$1.000 \$1.000 \$1.000 \$1.000 \$1.000 \$1.000 \$1.000 \$1.000 \$1.000 \$1.000 \$1.000 \$1.000 \$1.000 \$1.000 \$1.000 \$1.000 \$1.000 \$1.000 \$1.000 \$1.000 \$1.000 \$1.000 \$1.000 \$1.000 \$1.000 \$1.000 \$1.000 \$1.000 \$1.000 \$1.000 \$1.000 \$1.000 \$1.000 \$1.000 \$1.000 \$1.000 \$1.000 \$1.000 \$1.000 \$1.000 \$1.000 \$1.000 \$1.000 \$1.000 \$1.000 \$1.000 \$1.000 \$1.000 \$1.000 \$1.000 \$1.000 \$1.000 \$1.000 \$1.000 \$1.000 \$1.000 \$1.000 \$1.000 \$1.000 \$1.000 \$1.000 \$1.000 \$1.000 \$1.000 \$1.000 \$1.000 \$1.000 \$1.000 \$1.000 \$1.000 \$1.000 \$1.000 \$1.000 \$1.000 \$1.000 \$1.000 \$1.000 \$1.000 \$1.000 \$1.000 \$1.000 \$1.000 \$1.000 \$1.000 \$1.000 \$1.000 \$1.000 \$1.000 \$1.000 \$1.000 \$1.000 \$1.000 \$1.000 \$1.000 \$1.000 \$1.000 \$1.000 \$1.000 \$1.000 \$1.000 \$1.000 \$1.000 \$1.000 \$1.000 \$1.000 \$1.000 \$1.000 \$1.000 \$1.000 \$1.000 \$1.000 \$1.000 \$1.000 \$1.000 \$1.000 \$1.000 \$1.0000 \$1.0000 \$1.0000 \$1.0000 \$1.0000 \$1.0000 \$1.000 \$1.0000 \$1.0000 \$1.0000 \$1.0000 \$1.0000 \$1.0000 \$1.0000 \$1.0000		1		_			. ,	_		
PIKE 0 \$0 \$0 \$5 \$2.886 47 \$27.494 0 \$0 \$0 2.204 \$522.518 PLATTE 2 \$438 18 \$1,500 99 \$104,668 0 \$0 \$0 6.271 \$1,733.22						_	. ,	_		
PLATTE 2 \$438 18 \$1.590 99 \$104,668 0 \$0 \$0 6,271 \$1,733,325 POLK 122 \$521,981 9 \$1,308 201 \$68,985 0 \$0 \$0 4,468 \$1.210,985 PULASKI 67 \$370,214 6 \$781 202 \$58,011 0 \$0 \$0,5075 \$1,268,055 PUTMAN 0 \$0 \$0 2 \$1,144 11 \$1,572 0 \$0 \$0 5,075 \$1,268,055 PUTMAN 0 \$0 \$0 1 \$120 32 \$28,006 0 \$0 941 \$226,244 RALLS 0 \$0 \$0 1 \$120 32 \$28,006 0 \$0 941 \$226,244 RANDOLPH 2 \$5,673 8 \$935 120 \$76,297 0 \$0 \$0 3,638 \$920,528 RAY 0 \$0 \$0 \$5 \$1,228 44 \$20,912 0 \$0 \$0 2,494 \$683,255 REYNOLDS 45 \$137,230 1 \$63 84 \$52,476 0 \$0 \$0 1,021 \$261,900 REVERVOLDS 45 \$137,230 1 \$63 84 \$52,476 0 \$0 \$0 2,494 \$683,255 REVERVOLDS 45 \$137,230 1 \$60 \$60 \$37,231 0 \$0 \$0 2,776 \$679,714 ST. CHARLES 16 \$68,121 80 \$43,957 521 \$387,586 0 \$0 \$0 2,11,77 \$5,025,928 ST. CLAIR 0 \$0 \$0 \$3 \$688 17 \$51,372 0 \$0 \$1,295 \$346,576 ST. FRANCOIS 76 \$237,388 13 \$820 311 \$80,522 0 \$0 \$0 \$1,295 \$346,576 ST. LOUIS COUNTY 282 \$1,227,872 305 \$104,396 1,941 \$80,583 0 \$0 \$0 \$1,956 \$2,309,888 STE. GEREVIEUE 2 \$2,183 3 \$520 92 \$112,110 0 \$0 \$1,839 \$426,325 ST. LOUIS COUNTY 282 \$1,227,872 305 \$104,396 1,941 \$1,026,813 0 \$0 \$0 \$4,580 \$44,8136,733 SCOTIAND 0 \$0 \$0 \$0 \$0 \$0 \$0 \$0 \$0,560 \$2,096,883 SHANNON 0 \$0 \$0 \$1 \$320 \$4 \$1,238 0 \$0 \$0 \$0,560 \$2,096,883 SHANNON 0 \$0 \$0 \$1 \$320 \$4 \$80,776 \$0 \$0 \$0 \$3,664 \$138,515 SCOTI 3 \$66,523 7 \$682 129 \$80,776 0 \$0 \$0 \$3,664 \$138,515 SCOTI 3 \$66,523 7 \$682 129 \$80,776 0 \$0 \$0 \$3,664 \$138,515 SCOTI 3 \$66,523 7 \$682 129 \$80,776 0 \$0 \$0 \$3,564 \$138,515 SCOTI 3 \$66,523 7 \$682 129 \$80,776 0 \$0 \$0 \$3,564 \$138,515 SCOTI 3 \$66,523 7 \$682 129 \$80,776 0 \$0 \$0 \$3,564 \$138,515 SCOTI 3 \$66,523 7 \$682 129 \$80,776 0 \$0 \$0 \$3,564 \$313,510 SCOTI 3 \$66,523 7 \$682 129 \$80,776 0 \$0 \$0 \$3,564 \$313,510 SCOTI 3 \$66,523 7 \$682 129 \$80,776 0 \$0 \$0 \$3,564 \$313,510 SCOTI 3 \$66,523 7 \$682 129 \$80,776 0 \$0 \$0 \$3,564 \$313,510 SCOTI 3 \$66,523 7 \$682 129 \$80,776 0 \$0 \$0 \$3,564 \$313,510 SCOTI 3 \$66,523 7 \$682 129 \$80,776 0 \$0 \$0 \$3,564 \$313,510 SCOTI 3 \$66,523 7 \$682 129 \$80,776 0 \$0 \$0 \$3,564 \$313,510 SCOTI 3 \$44,448 9 \$90,500 107 \$29,196 0 \$0 \$0 \$3,564 \$313,510 STODEN 17 \$44,		 	. ,		*		. ,	-		. , ,
POLK 122 \$521,981 9 \$1,308 201 \$68,985 0 \$0 4,468 \$1,210,98* PULASKI 67 \$370,214 6 \$781 202 \$58,011 0 \$0 \$0 5,075 \$1,268,05* PUTMAN 0 0 \$0 2 \$1,144 11 \$1,572 0 \$0 50 524 \$126,39* RALLS 0 \$0 \$0 1 \$120 32 \$28,006 0 \$0 941 \$226,24* RANDOLPH 2 \$5,673 8 \$935 120 \$76,297 0 \$0 \$0 .448 \$683,25* RAY 0 0 \$0 \$5 \$1,228 44 \$20,912 0 \$0 2,494 \$683,25* REYNOLDS 45 \$137,230 1 \$63 84 \$52,476 0 \$0 1,021 \$261,90* REYNOLDS 45 \$137,230 1 \$63 84 \$52,476 0 \$0 1,021 \$261,90* REYNOLDS 45 \$137,230 1 \$63 84 \$52,476 0 \$0 1,021 \$261,90* ST. CHARLES 16 \$68,121 80 \$43,957 \$21 \$387,586 0 \$0 \$0 2,177 \$50,255,92* ST. CHARLES 16 \$68,121 80 \$43,957 \$21 \$387,586 0 \$0 \$0 2,177 \$50,255,92* ST. CHARLES 0 \$0 \$0 3 \$688 17 \$1,372 0 \$0 1,295 \$346,875* ST. FRANCOIS 76 \$237,388 13 \$820 311 \$80,528 0 \$0 9,560 \$2,309,885* ST. FEGENEVIEVE 2 \$2,3183 3 \$520 92 \$12,110 0 \$0 1,859 \$346,875* ST. GENEVIEVE 2 \$2,2183 3 \$520 92 \$1,2110 0 \$0 1,859 \$346,875* ST. LOUIS COUNTY 282 \$1,227,872 305 \$104,396 1,941 \$1,026,813 0 \$0 \$0 4,580 \$227,763,88* SCOTLAND 0 \$0 \$0 \$0 \$0 \$0 \$0 \$0 \$0 \$0 \$0 \$0 \$0 \$			·				. ,			
PULASKI 67 \$370,214 6 \$781 202 \$58,011 0 \$0 \$0,075 \$1,268,055 PUTMAN 0 \$0 \$0 2 \$1,144 11 \$1,572 0 \$0 \$0 524 \$126,398 RALLS 0 \$0 \$0 1 \$120 32 \$28,006 0 \$0 \$941 \$226,244 \$RANDOLPH 2 \$5,673 8 \$935 120 \$76,297 0 \$0 3,638 \$920,526 RAY 0 \$0 \$0 5 \$1,228 44 \$20,912 0 \$0 \$0,2494 \$883,255 \$128,990 \$1 \$1,500 \$1,500 \$1,500 \$1,021 \$261,900 \$1,021 \$261,900 \$1,021 \$276,247 \$1,000 \$1,021 \$276,247 \$1,000 \$1,021 \$276,247 \$1,000 \$1,021 \$276,247 \$1,000 \$1,021 \$276,247 \$1,000 \$1,021 \$276,249 \$1,000 \$1,021 \$276,249 \$1,000 \$1,021 \$276,249 \$1,000 \$1,021 \$276,249 \$1,000 \$1,021 \$276,249 \$1,000 \$1,021 \$276,249 \$1,000 \$1,021 \$276,249 \$1,000 \$1,021 \$276,249 \$1,000 \$1,021 \$276,249 \$1,000 \$1,021 \$276,249 \$1,000 \$1,021 \$276,249 \$1,000 \$1,021 \$276,249 \$1,000 \$1,021 \$1,000 \$1,021 \$1,000 \$1,021 \$1,000 \$1,021 \$1,000 \$1,021 \$1,000 \$1,021 \$1,000 \$1,021 \$1,000 \$1,021 \$1,000 \$1,021 \$1,000 \$1,021 \$1,000 \$1,021 \$1,000 \$1,021 \$1,000 \$1,021 \$1,000 \$1,000 \$1,000 \$1,000 \$1,000 \$1,000 \$1,000 \$1,000 \$1,000 \$1,000 \$1,000 \$1,000 \$1,000 \$1,000 \$1,000 \$1,000 \$1,000 \$1,000 \$1,000 \$1,000 \$1,000 \$1,000 \$1,000 \$1,000 \$1,000 \$1,000 \$1,000 \$1,000 \$1,000 \$1,000 \$1,000 \$1,000 \$1,000 \$1,000 \$1,000 \$1,000 \$1,000 \$1,000 \$1,000 \$1,000 \$1,000 \$1,000 \$1,000 \$1,000 \$1,000 \$1,000 \$1,000 \$1,000 \$1,000 \$1,000 \$1,000 \$1,000 \$1,000 \$1,000 \$1,000 \$1,000 \$1,000 \$1,000 \$1,000 \$1,000 \$1,000 \$1,000 \$1,000 \$1,000 \$1,000 \$1,000 \$1,000 \$1,000 \$1,000 \$1,000 \$1,000 \$1,000 \$1,000 \$1,000 \$1,000 \$1,000 \$1,000 \$1,000 \$1,000 \$1,000 \$1,000 \$1,000 \$1,000 \$1,000 \$1,000 \$1,000 \$1,000 \$1,000 \$1,000 \$1,000 \$1,000 \$1,000 \$1,000 \$1,000 \$1,000 \$1,000 \$1,000 \$1,000 \$1,000 \$1,000 \$1,000 \$1,000 \$1,000 \$1,000 \$1,000 \$1,000 \$1,000 \$1,000 \$1,000 \$1,000 \$1,000 \$1,000 \$1,000 \$1,000 \$1,000 \$1,000 \$1,000 \$1,000 \$1,000 \$1,000 \$1,000 \$1,000 \$1,000 \$1,000 \$1,000 \$1,000 \$1,000 \$1,000 \$1,000 \$1,000 \$1,000 \$1,000 \$1,000 \$1,000 \$1,000 \$1,000 \$1,000 \$1,000 \$1,000 \$1,000 \$1,000 \$1,000 \$1,000 \$1,000 \$1,000 \$1,000 \$1,000 \$1,000 \$1,000 \$1,000 \$1,000 \$1,000 \$1,000 \$1,000 \$1,000 \$1,000 \$1,000 \$1,000 \$1,000 \$1,000 \$1,000 \$1,000 \$		_	,							
PUTMAN 0 \$0 \$0 2 \$1,144 11 \$1,572 0 \$0 \$0 524 \$126,396 RALLS 0 \$0 \$0 1 \$120 32 \$28,006 0 \$0 \$0 941 \$222,624 RANDOLPH 2 \$5,673 8 \$935 120 \$76,297 0 \$0 \$0 3,638 \$920,525 RAY 0 \$0 \$0 5 \$1,228 44 \$20,912 0 \$0 \$0 2,444 \$683,251 REYNOLDS 45 \$137,230 1 \$63 84 \$52,476 0 \$0 \$0 1,021 \$261,900 REYNOLDS 45 \$137,230 1 \$63 84 \$52,476 0 \$0 \$0 1,021 \$261,900 REYNOLDS 45 \$137,230 1 \$63 84 \$52,476 0 \$0 \$0 1,021 \$261,900 REYNOLDS 45 \$137,230 1 \$63 84 \$52,476 0 \$0 \$0 1,021 \$261,900 REYNOLDS 45 \$137,230 1 \$63 84 \$52,476 0 \$0 \$0 1,021 \$261,900 REYNOLDS 45 \$137,230 1 \$63 84 \$52,476 0 \$0 \$0 1,021 \$261,900 REYNOLDS 45 \$137,230 1 \$63 84 \$52,476 0 \$0 \$0 1,021 \$261,900 REYNOLDS 45 \$137,230 1 \$63 84 \$52,476 0 \$0 \$0 21,171 \$50,679,714 REYNOLDS 47 \$1,000 \$0 \$0 \$1,000 \$1,000 \$1,000 \$1,000 \$1,000 \$1,000 \$1,000 \$1,000 \$1,000 \$1,000 \$1,000 \$1,000 \$1,000 \$1,000 \$1,000 \$1,000 \$1,000 \$1,000 \$1,000 \$1,000 \$1,000 \$1,000 \$1,000 \$1,000 \$1,000 \$1,000 \$1,000 \$1,000 \$1,000 \$1,000 \$1,000 \$1,000 \$1,000 \$1,000 \$1,000 \$1,000 \$1,000 \$1,000 \$1,000 \$1,000 \$1,000 \$1,000 \$1,000 \$1,000 \$1,000 \$1,000 \$1,000 \$1,000 \$1,000 \$1,000 \$1,000 \$1,000 \$1,000 \$1,000 \$1,000 \$1,000 \$1,000 \$1,000 \$1,000 \$1,000 \$1,000 \$1,000 \$1,000 \$1,000 \$1,000 \$1,000 \$1,000 \$1,000 \$1,000 \$1,000 \$1,000 \$1,000 \$1,000 \$1,000 \$1,000 \$1,000 \$1,000 \$1,000 \$1,000 \$1,000 \$1,000 \$1,000 \$1,000 \$1,000 \$1,000 \$1,000 \$1,000 \$1,000 \$1,000 \$1,000 \$1,000 \$1,000 \$1,000 \$1,000 \$1,000 \$1,000 \$1,000 \$1,000 \$1,000 \$1,000 \$1,000 \$1,000 \$1,000 \$1,000 \$1,000 \$1,000 \$1,000 \$1,000 \$1,000 \$1,000 \$1,000 \$1,000 \$1,000 \$1,000 \$1,000 \$1,000 \$1,000 \$1,000 \$1,000 \$1,000 \$1,000 \$1,000 \$1,000 \$1,000 \$1,000 \$1,000 \$1,000 \$1,000 \$1,000 \$1,000 \$1,000 \$1,000 \$1,000 \$1,000 \$1,000 \$1,000 \$1,000 \$1,000 \$1,000 \$1,000 \$1,000 \$1,000 \$1,000 \$1,000 \$1,000 \$1,000 \$1,000 \$1,000 \$1,000 \$1,000 \$1,000 \$1,000 \$1,000 \$1,000 \$1,000 \$1,000 \$1,000 \$1,000 \$1,000 \$1,000 \$1,000 \$1,000 \$1,000 \$1,000 \$1,000 \$1,000 \$1,000 \$1,000 \$1,000 \$1,000 \$1,000 \$1,000 \$1,000 \$1,000 \$1,000 \$1,000 \$1,000 \$1,000 \$1,000 \$1,000 \$1,000 \$1,000 \$1,000 \$1,000 \$1,000 \$1,000 \$1,0				_						
RALLS 0 \$0 \$0 \$1 \$120 32 \$28,006 0 \$0 \$41 \$226,245 RANDOLPH 2 \$5,673 8 \$935 120 \$76,297 0 \$0 \$0 3,638 \$920,525 RAY 0 \$0 \$0 \$5 \$1,228 44 \$20,912 0 \$0 \$0 2,494 \$883,255 REYNOLDS 45 \$137,230 1 \$63 84 \$52,476 0 \$0 \$0 1,021 \$261,900 RIPLEY 0 \$215 0 \$0 60 \$37,231 0 \$0 \$0,21,776 \$679,715 ST. CHARLES 16 \$88,121 80 \$43,957 521 \$337,586 0 \$0 \$1,217 \$50,25,325 ST. CHARLES 16 \$88,121 80 \$43,957 521 \$337,586 0 \$0 \$1,217 \$50,25,325 ST. CLAIR 0 \$0 \$0 3 \$668 17 \$1,372 0 \$0 \$0 \$1,295 \$346,876 ST. FRANCOIS 76 \$237,388 13 \$820 311 \$80,528 0 \$0 \$0 \$1,295 \$346,876 ST. GRANCOIS 76 \$237,388 13 \$820 311 \$80,528 0 \$0 \$0 \$9,560 \$2,309,885 ST. GRANCOIS 76 \$237,388 13 \$820 311 \$80,528 0 \$0 \$0 \$9,560 \$2,209,885 ST. GLAIR 0 \$0 \$0 \$0 \$1,295 \$346,876 ST. GRANCOIS 76 \$237,388 7 \$837 153 \$75,295 0 \$0 \$0 3,164 \$748,5175 SCOTUAND 0 \$0 \$0 \$1 \$320 \$4 \$1,338 0 \$0 \$0 \$4,560 \$22,726,385 SCOTUAND 0 \$0 \$0 \$1 \$320 \$4 \$1,338 0 \$0 \$0 \$4,560 \$23,405 SCOTIAND 0 \$0 \$0 \$1 \$320 \$4 \$1,338 0 \$0 \$0 \$1,495 \$136,733 SCOTT 3 \$66,523 7 \$662 129 \$80,778 0 \$0 \$7,086 \$1,735,325 SHALING 17 \$441,448 9 \$905 107 \$29,996 0 \$0 \$0,564 \$136,735 STONE 17 \$441,448 9 \$905 107 \$29,996 0 \$0 \$0,564 \$175,525 SULLIVAN 2 \$2 \$31,347 7 \$6 \$22,727 185 \$464,476 0 \$0 \$0 \$4,559 \$1,715,486 SULLIVAN 2 \$2 \$3,343 2 \$1,360 14 \$2,479 0 \$0 \$0 \$3,554 \$717,526 SULLIVAN 2 \$2 \$3,347 7 \$632 \$4,413 0 \$0 \$0 \$4,599 \$1,715,486 SULLIVAN 2 \$2 \$3,347 7 \$6 \$22,727 185 \$46,476 0 \$0 \$0 \$1,555 \$302,405 SULLIVAN 2 \$2 \$3,347 7 \$6 \$22,727 185 \$46,476 0 \$0 \$0 \$1,555 \$302,405 SULLIVAN 2 \$2 \$3,347 7 \$1,360 \$4,413 0 \$0 \$0,249 \$986,886 WASHINGTON 1 \$2,577 1 \$113 \$4,504 \$135 \$22,493 0 \$0 \$0 \$1,715,486 WASHINGTON 1 \$2,577 1 \$113 \$4,504 \$135 \$22,355 0 \$0 \$0 \$3,691 \$77,735 WASHINGTON 1 \$2,577 1 \$1,504 \$135 \$22,355 0 \$0 \$0 \$3,691 \$77,735 WASHINGTON 1 \$2,577 1 \$1,504 \$135 \$22,355 0 \$0 \$0 \$3,691 \$77,735 WASHINGTON 1 \$2,517 1 \$1,504 \$135 \$22,355 0 \$0 \$0 \$3,691 \$77,735 WASHINGTON 1 \$1,508 5 \$439 104 \$24,535 0 \$0 \$0 \$0,51,676 \$12,26,525		-								. , ,
RANDOLPH 2 \$5,673 8 \$935 120 \$76,297 0 \$0 3,638 \$920,520 RAY 0 \$0 \$5 \$1,228 44 \$20,912 0 \$0 \$0 2,494 \$883,251 REYNOLDS 45 \$137,230 1 \$63 84 \$52,476 0 \$0 \$0 1,021 \$261,900 RIPLEY 0 \$215 0 \$0 \$0 60 \$37,231 0 \$0 \$0 2,476 \$879,714 ST. CHARLES 16 \$68,121 80 \$43,957 521 \$387,586 0 \$0 \$0 2,1771 \$5,025,925 ST. CLAIR 0 \$0 3 \$688 17 \$1,372 0 \$0 \$0 1,295 \$346,875 ST. CLAIR 0 \$0 3 \$688 17 \$1,372 0 \$0 \$0 1,295 \$346,875 ST. FRANCOIS 76 \$237,388 13 \$820 311 \$80,528 0 \$0 \$0 9,560 \$2,309,885 STE.GENEVIEVE 2 \$2,183 3 \$520 92 \$12,110 0 \$0 1,839 \$426,325 ST. LOUIS COUNTY 282 \$1,227,872 305 \$104,396 1,941 \$1,026,813 0 \$0 94,580 \$22,726,387 SCHUYLER 0 \$0 \$0 0 \$0 7 \$3,693 0 \$0 94,580 \$22,726,387 SCOTLAND 0 \$0 1 \$320 4 \$1,238 0 \$0 \$0 616 \$138,515 SCOTT 3 \$6682 129 \$80,778 0 \$0 \$0 1,655 \$302,405 SHELBY 0 \$0 0 \$0 1 \$153 19 \$76,612 0 \$0 1,555 \$302,405 SHELBY 0 \$0 0 \$0 1 \$360 14 \$347 96 \$29,591 0 \$0 1,555 \$302,405 SHELBY 0 \$0 \$0 0 \$0 15 \$8,975 0 \$0 1,555 \$302,405 SHILBY 3 \$1,2645 22 \$2,277 185 \$46,476 0 \$0 \$0 4,759 \$1,164,166 STILVAN 2 \$3,343 2 \$1,360 14 \$2,2479 0 \$0 \$0 4,159 \$302,405 SHELBY 3 \$1,2645 22 \$2,277 185 \$46,476 0 \$0 \$0 3,691 \$775,477 WARREN 2 \$7,636 6 \$5,441 58 \$9,505 0 \$0 \$0,4163 \$977,734 WASHINGTON 1 \$2,503 6 \$682 149 \$2,479 0 \$0 \$0 \$3,691 \$775,477 WASHINGTON 1 \$2,503 6 \$6,534 17,534,525 WASHINGTON 1 \$2,503 6 \$6,534 17,534,525 WASHINGTON 1 \$2,503 6 \$6,534 17,534,525 WASHINGTON 1 \$2,503 6 \$6,534 17,534,640 WASHINGTON 1 \$2,503 6 \$6,534 17		1			· ,			_		
RAY 0 \$0 \$0 \$1 \$1,228 44 \$20,912 0 \$0 \$0 2,494 \$683,256 REYNOLDS 45 \$137,230 1 \$63 84 \$52,476 0 \$0 \$0 1,021 \$261,900 REYNOLDS 45 \$137,230 1 \$63 84 \$52,476 0 \$0 \$0 1,021 \$261,900 REYNOLDS \$16 \$68,121 80 \$43,957 521 \$387,586 0 \$0 \$21,171 \$5,025,925 RT. CHARLES 16 \$68,121 80 \$43,957 521 \$387,586 0 \$0 \$21,171 \$5,025,925 RT. CLAIR 0 \$0 \$0 3 \$688 17 \$1,372 0 \$0 \$0 1,295 \$346,876 RT. FRANCOIS 76 \$237,388 13 \$820 311 \$80,528 0 \$0 \$0 9,560 \$2,309,885 RT. FRANCOIS 76 \$22,183 3 \$820 311 \$80,528 0 \$0 \$0 9,560 \$2,309,885 RT. GENEVIEVE 2 \$2 \$1,227,872 305 \$104,396 1,941 \$1,026,813 0 \$0 94,580 \$2,272,838 RAILNE 71 \$289,618 7 \$837 153 \$75,295 0 \$0 \$0 3,164 \$748,515 RCHUYLER 0 \$0 \$0 \$0 \$0 \$1 \$330 \$4 \$1,238 \$0 \$0 \$0 \$616 \$138,515 RCOIT 3 \$66,523 7 \$682 129 \$80,778 0 \$0 \$0 \$0 \$616 \$138,515 RCOIT 3 \$66,523 7 \$682 129 \$80,778 0 \$0 \$0 \$0 \$616 \$138,515 RCOIT 3 \$66,523 7 \$682 129 \$80,778 0 \$0 \$0 \$0 \$1,555 \$302,405 RELBY 0 \$0 \$0 \$0 \$1 \$330 \$14 \$24,279 0 \$0 \$0 \$0 \$1,555 \$302,405 RELBY 0 \$0 \$0 \$0 \$15,640 \$4347 \$96 \$29,591 0 \$0 \$0 \$4,759 \$1,164,164 \$100 \$100 \$10 \$17 \$44,148 9 \$905 \$107 \$29,196 0 \$0 \$0 \$3,554 \$715,265 RELBY 0 \$0 \$0 \$3,464 \$24,779 0 \$0 \$0 \$63 \$22,39,070 RELBY 3 \$1,2645 22 \$2,727 185 \$46,476 0 \$0 \$0 \$3,691 \$775,977 \$1,778,477 \$1,779 \$1,779 \$1,779 \$1,779 \$1,779 \$1,779 \$1,779 \$1,779 \$1,779 \$1,779 \$1,779 \$1,779 \$1,779 \$1,779 \$1,779 \$1,779 \$1,779 \$1,779 \$1,779 \$1,779 \$1,779 \$1,779 \$1,779 \$1,779 \$1,779 \$1,779 \$1,779 \$1,779 \$1,779 \$1,779 \$1,779 \$1,779 \$1,779 \$1,779 \$1,779 \$1,779 \$1,779 \$1,779 \$1,779 \$1,779 \$1,779 \$1,779 \$1,779 \$1,779 \$1,779 \$1,779 \$1,779 \$1,779 \$1,779 \$1,779 \$1,779 \$1,779 \$1,779 \$1,779 \$1,779 \$1,779 \$1,779 \$1,779 \$1,779 \$1,779 \$1,779 \$1,779 \$1,779 \$1,779 \$1,779 \$1,779 \$1,779 \$1,779 \$1,779 \$1,779 \$1,779 \$1,779 \$1,779 \$1,779 \$1,779 \$1,779 \$1,779 \$1,779 \$1,779 \$1,779 \$1,779 \$1,779 \$1,779 \$1,779 \$1,779 \$1,779 \$1,779 \$1,779 \$1,779 \$1,779 \$1,779 \$1,779 \$1,779 \$1,779 \$1,779 \$1,779 \$1,779 \$1,779 \$1,779 \$1,779 \$1,779 \$1,779 \$1,779 \$1,779 \$1,779 \$1,779 \$1,779 \$1,779 \$1,779 \$1,779 \$1,779 \$1,779 \$1,779 \$1,779 \$1,779 \$1,779 \$1			· ·			_	. ,			
REYNOLDS 45 \$137,200 1 \$63 84 \$52,476 0 \$0 1,021 \$261,900 RIPLEY 0 \$215 0 \$0 60 \$37,231 0 \$0 \$0 2,776 \$679,714 \$7.00 \$215 0 \$0 60 \$37,231 0 \$0 \$0 2,776 \$679,714 \$7.00 \$215 0 \$0 \$0 60 \$37,231 0 \$0 \$0 2,776 \$679,714 \$7.00 \$7.00 \$7.00 \$7.00 \$7.00 \$7.00 \$7.00 \$7.00 \$7.00 \$7.00 \$7.00 \$7.00 \$7.00 \$7.00 \$7.00 \$7.00 \$7.00 \$7.00 \$7.00 \$7.00 \$7.00 \$7.00 \$7.00 \$7.00 \$7.00 \$7.00 \$7.00 \$7.00 \$7.00 \$7.00 \$7.00 \$7.00 \$7.00 \$7.00 \$7.00 \$7.00 \$7.00 \$7.00 \$7.00 \$7.00 \$7.00 \$7.00 \$7.00 \$7.00 \$7.00 \$7.00 \$7.00 \$7.00 \$7.00 \$7.00 \$7.00 \$7.00 \$7.00 \$7.00 \$7.00 \$7.00 \$7.00 \$7.00 \$7.00 \$7.00 \$7.00 \$7.00 \$7.00 \$7.00 \$7.00 \$7.00 \$7.00 \$7.00 \$7.00 \$7.00 \$7.00 \$7.00 \$7.00 \$7.00 \$7.00 \$7.00 \$7.00 \$7.00 \$7.00 \$7.00 \$7.00 \$7.00 \$7.00 \$7.00 \$7.00 \$7.00 \$7.00 \$7.00 \$7.00 \$7.00 \$7.00 \$7.00 \$7.00 \$7.00 \$7.00 \$7.00 \$7.00 \$7.00 \$7.00 \$7.00 \$7.00 \$7.00 \$7.00 \$7.00 \$7.00 \$7.00 \$7.00 \$7.00 \$7.00 \$7.00 \$7.00 \$7.00 \$7.00 \$7.00 \$7.00 \$7.00 \$7.00 \$7.00 \$7.00 \$7.00 \$7.00 \$7.00 \$7.00 \$7.00 \$7.00 \$7.00 \$7.00 \$7.00 \$7.00 \$7.00 \$7.00 \$7.00 \$7.00 \$7.00 \$7.00 \$7.00 \$7.00 \$7.00 \$7.00 \$7.00 \$7.00 \$7.00 \$7.00 \$7.00 \$7.00 \$7.00 \$7.00 \$7.00 \$7.00 \$7.00 \$7.00 \$7.00 \$7.00 \$7.00 \$7.00 \$7.00 \$7.00 \$7.00 \$7.00 \$7.00 \$7.00 \$7.00 \$7.00 \$7.00 \$7.00 \$7.00 \$7.00 \$7.00 \$7.00 \$7.00 \$7.00 \$7.00 \$7.00 \$7.00 \$7.00 \$7.00 \$7.00 \$7.00 \$7.00 \$7.00 \$7.00 \$7.00 \$7.00 \$7.00 \$7.00 \$7.00 \$7.00 \$7.00 \$7.00 \$7.00 \$7.00 \$7.00 \$7.00 \$7.00 \$7.00 \$7.00 \$7.00 \$7.00 \$7.00 \$7.00 \$7.00 \$7.00 \$7.00 \$7.00 \$7.00 \$7.00 \$7.00 \$7.00 \$7.00 \$7.00 \$7.00 \$7.00 \$7.00 \$7.00 \$7.00 \$7.00 \$7.00 \$7.00 \$7.00 \$7.00 \$7.00 \$7.00 \$7.00 \$7.00 \$7.00 \$7.00 \$7.00 \$7.00 \$7.00 \$7.00 \$7.00 \$7.00 \$7.00 \$7.00 \$7.00 \$7.00 \$7.00 \$7.00 \$7.00 \$7.00 \$7.00 \$7.00 \$7.00 \$7.00 \$7.00 \$7.00 \$7.00 \$7.00 \$7.00 \$7.00 \$7.00 \$7.00 \$7.00 \$7.00 \$7.00 \$7.00 \$7.00 \$7.00 \$7.00 \$7.00 \$7.00 \$7.00 \$7.00 \$7.00 \$7.00 \$7.00 \$7.00 \$7.00 \$7.00 \$7.00 \$7.00 \$7.00 \$7.00 \$7.00 \$7.00 \$7.00 \$7.00 \$7.00 \$7.00 \$7.00 \$7.00 \$7.00 \$7.00 \$7.00 \$7.00 \$7.00 \$7.00 \$7.00 \$7.00 \$7.00 \$7.00 \$7.00 \$7.00 \$7.00 \$7.00 \$7.00 \$7.00 \$7.00 \$7.00 \$7.00 \$7.00 \$7.00 \$7.00 \$7.00 \$7.00 \$7		_	. ,		•		¥ -, -	_		. ,
RIPLEY 0 \$215 0 \$0 \$0 \$0 \$0 \$0,776 \$679,714 \$57.0HARLES 16 \$68,121 80 \$43,957 521 \$387,586 0 \$0 \$0 21,171 \$5,025,925 \$15.0HARLES 16 \$68,121 80 \$43,957 521 \$387,586 0 \$0 \$0 21,171 \$5,025,925 \$15.0HARLES 0 \$0 \$0 \$3 \$688 17 \$1,372 0 \$0 \$0 1,295 \$346,876 \$15.0HARLES 76 \$237,388 13 \$820 311 \$880,528 0 \$0 \$0,560 \$23,039,886 \$13 \$820 311 \$880,528 0 \$0 \$0,560 \$23,039,886 \$13 \$820 311 \$80,528 0 \$0 \$0 9,560 \$23,039,885 \$15.0HUS COUNTY \$25 \$1,227,872 \$305 \$104,396 1,941 \$1,026,813 0 \$0 \$0,94,580 \$22,726,387 \$34118 71 \$289,618 7 \$337 153 \$75,295 0 \$0 \$0 3,164 \$748,517 \$36118 71 \$289,618 7 \$330 0 \$0 \$7 \$33,693 0 \$0 \$0 \$44,580 \$22,726,387 \$360,147 \$10,000 \$0 \$0 \$0 \$0 \$0 \$7 \$33,693 0 \$0 \$0 \$44,580 \$22,726,387 \$360,147 \$10,000 \$0 \$0 \$1 \$320 \$4 \$1,238 \$0 \$0 \$0 \$616 \$138,515 \$300,147 \$10,000 \$10 \$1 \$320 \$4 \$1,238 \$0 \$0 \$0 \$616 \$138,515 \$300,147 \$10,000 \$10 \$1 \$320 \$4 \$1,238 \$0 \$0 \$0 \$0,000 \$1,000 \$10 \$1,000 \$10 \$1 \$130 \$10 \$10 \$10 \$10 \$10 \$10 \$10 \$10 \$10 \$1			·							
ST. CHARLES 16 \$68,121 80 \$43,957 521 \$387,586 0 \$0 21,171 \$5,025,925 \$1. CLAIR 0 \$0 \$0 3 \$688 17 \$1,372 0 \$0 \$0 1,295 \$346,876 \$1. FRANCOIS 76 \$237,388 13 \$820 311 \$80,528 0 \$0 \$0 9,560 \$2,309,885 \$1. FRANCOIS 76 \$237,388 13 \$820 311 \$80,528 0 \$0 \$0 9,560 \$2,309,885 \$1. GRIP \$1,372 \$1. \$1. \$1. \$1. \$1. \$1. \$1. \$1. \$1. \$1.				•			. ,	_		
ST. CLAIR 0 \$0 \$0 \$3 \$6888 17 \$1,372 0 \$0 \$0 1,295 \$346,876 \$ ST. FRANCOIS 76 \$237,388 13 \$820 311 \$80,528 0 \$0 \$0 9,560 \$2,309,88 \$ STE. GENEVIEVE 2 \$2,183 3 \$520 92 \$12,110 0 \$0 \$1,839 \$426,325 \$ ST. LOUIS COUNTY 282 \$1,227,872 305 \$104,396 1,941 \$1,026,813 0 \$0 94,580 \$22,726,38* \$ SALINE 71 \$289,618 7 \$837 153 \$75,295 0 \$0 3,164 \$748,51* \$ SCHUYLER 0 \$0 \$0 0 \$0 7 \$3,693 0 \$0 50 544 \$136,738 \$ SCOTLAND 0 \$0 1 \$320 4 \$1,238 0 \$0 50 616 \$138,518 \$ SCOTLAND 0 \$0 1 \$1553 19 \$7,612 0 \$0 1,555 \$302,405 \$ SHANNON 0 \$0 1 \$1553 19 \$7,612 0 \$0 1,555 \$302,405 \$ SHELBY 0 \$0 \$0 0 \$0 \$0 \$1 \$347 96 \$29,591 0 \$0 4,759 \$1,164,166 \$ STONE 17 \$44,148 9 \$905 107 \$29,196 0 \$0 3,554 \$75,256 \$ SULLIVAN 2 \$3,343 2 \$1,360 14 \$2,479 0 \$0 86,33 \$22,223,80* \$ SULLIVAN 2 \$3,343 2 \$1,360 14 \$2,479 0 \$0 86,39 \$1,715,486 \$ SULLIVAN 2 \$3,3472 0 \$0 \$0 \$1,558 \$322,30* \$ WARREN 2 \$7,636 6 \$5,410 58 \$26,628 0 \$0 \$1,163 \$977,73* \$ WASHINGTON 1 \$2,517 1 \$1,504 135 \$29,968 0 \$0 \$1,230 \$3,79 \$ WASHINGTON 1 \$2,517 1 \$1,504 135 \$29,96 0 \$0 \$0 4,163 \$977,73* \$ WASHINGTON 1 \$2,517 1 \$1,504 135 \$29,96 0 \$0 \$0 4,163 \$977,73* \$ WASHINGTON 1 \$2,517 1 \$1,504 135 \$28,355 0 \$0 \$0 4,163 \$977,73* \$ WASHINGTON 1 \$2,517 1 \$1,504 135 \$28,355 0 \$0 \$0 4,163 \$977,73* \$ WASHINGTON 1 \$3,596 5 \$4,39 104 \$24,555 0 \$0 \$0 3,667 \$73,414* \$ ST. LOUIS CITY 41 \$166,488 160 \$52,204 699 \$287,703 0 \$0 51,676 \$12,365,52*		<u> </u>	· ·		Ŧ -					. ,
ST. FRANCOIS 76 \$237,388 13 \$820 311 \$80,528 0 \$0 \$0 9,560 \$2,309,885 STE_GENEVIEVE 2 \$2,183 3 \$520 92 \$1,2110 0 \$0 1,839 \$426,325 ST. LOUIS COUNTY 282 \$1,227,872 305 \$104,396 1,941 \$1,026,813 0 \$0 94,580 \$22,726,33		 								
STE.GENEVIEVE 2 \$2,183 3 \$520 92 \$12,110 0 \$0 1,839 \$426,325 ST.LOUIS COUNTY 282 \$1,227,872 305 \$104,396 1,941 \$1,026,813 0 \$0 94,580 \$22,726,38* SALINE 71 \$289,618 7 \$837 153 \$75,295 0 \$0 \$0 3,164 \$748,51* SCHUYLER 0 \$0 \$0 0 \$0 7 \$3,693 0 \$0 \$0 544 \$136,735 SCOTLAND 0 \$0 1 \$320 4 \$1,238 0 \$0 \$0 616 \$138,51\$ SCOTT 3 \$66,523 7 \$6682 129 \$80,778 0 \$0 7,086 \$1,735,325 SHANNON 0 \$0 1 \$1553 19 \$7,612 0 \$0 1,555 \$302,405 SHANNON 0 \$0 1 \$1553 19 \$7,612 0 \$0 1,555 \$302,405 SHELBY 0 \$0 \$0 \$0 \$0 \$15 \$8,975 0 \$0 \$84 \$22,795 STODDARD 7 \$41,404 4 \$347 96 \$29,591 0 \$0 4,759 \$1,164,166 STONE 17 \$44,148 9 \$905 107 \$29,196 0 \$0 3,554 \$715,265 SULLIVAN 2 \$33,343 2 \$1,360 14 \$2,479 0 \$0 853 \$223,80* TANEY 3 \$12,645 22 \$2,727 185 \$46,476 0 \$0 8,199 \$1,715,486 TEXAS 3 \$9,155 4 \$632 64 \$17,157 0 \$0 3,691 \$759,776 WARREN 2 \$7,636 6 \$5,410 \$8 \$26,628 0 \$0 4,163 \$997,733 WASHINGTON 1 \$2,517 1 \$113 54 \$10,211 0 \$0 4,249 \$986,886 WAYNE 0 \$0 \$0 \$0 \$0 \$0 \$2 \$2554 0 \$0 \$0 \$2,272 \$533,79* WEBSTER 5 \$11,197 17 \$1,504 135 \$28,355 0 \$0 \$0 3,687 \$734,147 ST.LOUIS CITY 41 \$166,488 160 \$52,204 699 \$287,703 0 \$0 \$0 51,676 \$12,362,52*		· ·								
ST. LOUIS COUNTY 282 \$1,227,872 305 \$104,396 1,941 \$1,026,813 0 \$0 94,580 \$22,726,38° SALINE 71 \$289,618 7 \$837 153 \$75,295 0 \$0 3,164 \$748,51° SCHUYLER 0 \$0 \$0 0 \$0 7 \$3,693 0 \$0 \$0 544 \$136,73° SCHUYLER 0 \$0 \$0 1 \$320 4 \$1,238 0 \$0 \$0 616 \$138,51° SCOTLAND 0 \$0 1 \$320 4 \$1,238 0 \$0 \$0 616 \$138,51° SCOTLAND 0 \$0 1 \$1520 4 \$1,238 0 \$0 \$0 616 \$138,51° SCOTT 3 \$66,523 7 \$682 129 \$80,778 0 \$0 \$0 7,086 \$1,735,32° SHANNON 0 \$0 \$0 1 \$1553 19 \$7,612 0 \$0 1,555 \$302,40° SHELBY 0 \$0 \$0 0 \$0 1 \$153 19 \$7,612 0 \$0 \$0 1,555 \$302,40° SHELBY 0 \$0 \$0 0 \$0 15 \$8,975 0 \$0 884 \$212,79° STODDARD 7 \$441,404 4 \$347 96 \$29,591 0 \$0 4,759 \$1,164,16° STONE 17 \$44,148 9 \$905 107 \$29,196 0 \$0 \$0 3,554 \$715,26° SULLIVAN 2 \$3,343 2 \$1,360 14 \$2,479 0 \$0 \$0 853 \$223,80° TANEY 3 \$12,645 22 \$2,727 185 \$46,476 0 \$0 \$0 8,199 \$1,715,46° STONE 12,645 22 \$2,727 185 \$46,476 0 \$0 \$0 8,199 \$1,715,48° STONE 20 \$163,472 0 \$0 \$0 \$61 \$24,413 0 \$0 \$0 \$2,919 \$778,47° STONE 20 \$163,472 0 \$0 \$0 \$61 \$24,413 0 \$0 \$0 \$2,919 \$778,47° STONE 20 \$163,472 0 \$0 \$0 \$0 \$1,155 \$10,100 \$10 \$1,100 \$10 \$1,100 \$10 \$1,100 \$10 \$1,100 \$10 \$1,100 \$10 \$1,100 \$10 \$1,100 \$10 \$1,100 \$10 \$1,100 \$10 \$1,100 \$10 \$1,100 \$10 \$1,100 \$10 \$1,100 \$10 \$1,100 \$10 \$1,100 \$10 \$1,100 \$10 \$1,100 \$10 \$1,100 \$10 \$1,100 \$10 \$1,100 \$10 \$1,100 \$10 \$1,100 \$10 \$1,100 \$10 \$1,100 \$10 \$1,100 \$10 \$1,100 \$10 \$1,100 \$10 \$1,100 \$10 \$1,100 \$10 \$1,100 \$10 \$1,100 \$10 \$1,100 \$10 \$1,100 \$10 \$1,100 \$10 \$1,100 \$10 \$1,100 \$10 \$1,100 \$10 \$1,100 \$10 \$1,100 \$10 \$1,100 \$10 \$1,100 \$10 \$1,100 \$10 \$1,100 \$10 \$1,100 \$10 \$1,100 \$10 \$1,100 \$10 \$1,100 \$10 \$1,100 \$10 \$1,100 \$10 \$1,100 \$10 \$1,100 \$10 \$1,100 \$10 \$1,100 \$10 \$1,100 \$10 \$1,100 \$10 \$1,100 \$10 \$1,100 \$10 \$1,100 \$10 \$1,100 \$10 \$1,100 \$10 \$1,100 \$10 \$1,100 \$10 \$1,100 \$10 \$1,100 \$10 \$1,100 \$10 \$1,100 \$10 \$1,100 \$10 \$1,100 \$10 \$1,100 \$10 \$1,100 \$10 \$1,100 \$10 \$1,100 \$10 \$1,100 \$10 \$1,100 \$10 \$1,100 \$10 \$1,100 \$10 \$1,100 \$10 \$1,100 \$10 \$1,100 \$10 \$10 \$1,100 \$10 \$1,100 \$10 \$1,100 \$10 \$1,100 \$10 \$1,100 \$10 \$1,100 \$10 \$1,100 \$10 \$1,100 \$10 \$1,100 \$10 \$1,100 \$10 \$1,100 \$10 \$1,10			·							
SALINE 71 \$289,618 7 \$837 153 \$75,295 0 \$0 3,164 \$748,51* SCHUYLER 0 \$0 \$0 0 \$0 7 \$3,693 0 \$0 50 544 \$136,735 SCOTLAND 0 \$0 1 \$320 4 \$1,238 0 \$0 616 \$138,515 SCOTT 3 \$66,523 7 \$682 129 \$80,778 0 \$0 7,086 \$1,735,325 SHANNON 0 \$0 1 \$153 19 \$7,612 0 \$0 1,555 \$302,405 SHANNON 0 \$0 0 \$0 15 \$8,975 0 \$0 884 \$212,794 STODDARD 7 \$41,404 4 \$347 96 \$29,591 0 \$0 4,759 \$1,164,166 STONE 17 \$44,148 9 \$905 107 \$29,196 0 \$0 3,554 \$715,265 SULLIVAN 2 \$3,343 2 \$1,360 14 \$2,479 0 \$0 853 \$223,805 TANEY 3 \$12,645 22 \$2,727 185 \$46,476 0 \$0 8,199 \$1,715,486 TEXAS 3 \$9,155 4 \$632 64 \$17,157 0 \$0 3,691 \$759,776 WERNON 20 \$163,472 0 \$0 61 \$24,413 0 \$0 2,919 \$778,477 WARREN 2 \$7,636 6 \$5,410 58 \$26,628 0 \$0 4,163 \$977,735 WASHINGTON 1 \$2,517 1 \$113 54 \$10,211 0 \$0 4,249 \$986,886 WASHINGTON 1 \$1,197 17 \$1,504 135 \$28,355 0 \$0 5,320 \$1,087,086 WASHINGTON 1 \$1,598 5 \$439 104 \$24,535 0 \$0 50 5,367 \$734,145 ST.LOUIS CITY 41 \$166,488 160 \$52,204 699 \$287,703 0 \$0 50 51,676 \$12,362,525		ļ — — — — — I				_				
SCHUYLER 0 \$0 \$0 0 \$0 7 \$3,693 0 \$0 50 544 \$136,735 \$COTLAND 0 \$0 1 \$320 4 \$1,238 0 \$0 \$0 616 \$138,515 \$COTLAND 0 \$0 1 \$320 4 \$1,238 0 \$0 \$0 616 \$138,515 \$COTT 3 \$66,523 7 \$682 129 \$80,778 0 \$0 7,086 \$1,735,325 \$14,000 0 \$0 1 \$153 19 \$7,612 0 \$0 \$0 1,555 \$302,405 \$14,000 0 \$0 0 \$0 1 \$153 19 \$7,612 0 \$0 \$0 1,555 \$302,405 \$14,000 0 \$0 0 \$0 15 \$8,975 0 \$0 884 \$212,795 \$100 \$100 \$100 \$100 \$100 \$100 \$100 \$10			·							
SCOTLAND 0 \$0 1 \$320 4 \$1,238 0 \$0 616 \$138,519 SCOTT 3 \$66,523 7 \$682 129 \$80,778 0 \$0 7,086 \$1,735,329 SHANNON 0 \$0 1 \$155 19 \$7,612 0 \$0 1,555 \$302,402 SHELBY 0 \$0 0 \$0 0 \$0 15 \$8,975 0 \$0 884 \$212,796 STODDARD 7 \$41,404 4 \$347 96 \$29,591 0 \$0 4,759 \$1,164,160 STONE 17 \$44,148 9 \$905 107 \$29,196 0 \$0 3,554 \$715,265 SULLIVAN 2 \$3,343 2 \$1,360 14 \$2,479 0 \$0 853 \$223,800 TANEY 3 \$12,645 22 \$2,727 185 \$46,476 0 \$0 8,199 \$1,715,480 TEXAS 3 \$9,155 4 \$632 64 \$17,157 0 \$0 3,691 \$779,775 WARREN 2 \$7,636 6 \$5,410 58 \$26,628 0 \$0 4,163 \$977,735 WASHINGTON 1 \$2,517 1 \$113 54 \$10,211 0 \$0 4,249 \$986,880 WAYNE 0 \$0 0 \$0 29 \$24,883 0 \$0 2,272 \$533,79 WEBSTER 5 \$11,197 17 \$1,504 135 \$28,355 0 \$0 5,320 \$1,087,085 WARIGHT 1 \$1,598 5 \$439 104 \$24,535 0 \$0 51,676 \$12,362,525						7				
SCOTT 3 \$66,523 7 \$682 129 \$80,778 0 \$0 7,086 \$1,735,325 SHANNON 0 \$0 1 \$153 19 \$7,612 0 \$0 1,555 \$302,402 SHELBY 0 \$0 \$0 \$0 \$15 \$8,975 0 \$0 884 \$212,794 STODDARD 7 \$41,404 4 \$347 96 \$29,591 0 \$0 4,759 \$1,164,166 STONE 17 \$44,148 9 \$905 107 \$29,196 0 \$0 3,554 \$715,265 SULLIVAN 2 \$3,343 2 \$1,360 14 \$2,479 0 \$0 853 \$223,80 TANEY 3 \$12,645 22 \$2,727 185 \$46,476 0 \$0 8,199 \$1,715,480 TEXAS 3 \$9,155 4 \$632 64 \$17,157 0 \$0 3,691 </td <td></td> <td></td> <td></td> <td>_</td> <td></td> <td>4</td> <td></td> <td>_</td> <td></td> <td></td>				_		4		_		
SHANNON 0 \$0 1 \$153 19 \$7,612 0 \$0 1,555 \$302,402 SHELBY 0 \$0 0 \$0 15 \$8,975 0 \$0 884 \$212,794 STODDARD 7 \$41,404 4 \$347 96 \$29,591 0 \$0 4,759 \$1,164,160 STONE 17 \$44,148 9 \$905 107 \$29,196 0 \$0 3,554 \$715,263 SULLIVAN 2 \$3,343 2 \$1,360 14 \$2,479 0 \$0 853 \$223,80 TANEY 3 \$12,645 22 \$2,727 185 \$46,476 0 \$0 8,199 \$1,715,480 TEXAS 3 \$9,155 4 \$632 64 \$17,157 0 \$0 3,691 \$759,776 VERNON 20 \$163,472 0 \$0 61 \$24,413 0 \$0 2,919		ļ								
SHELBY 0 \$0 \$0 \$15 \$8,975 0 \$0 884 \$212,794 STODDARD 7 \$41,404 4 \$347 96 \$29,591 0 \$0 4,759 \$1,164,160 STONE 17 \$44,148 9 \$905 107 \$29,196 0 \$0 3,554 \$715,263 SULLIVAN 2 \$3,343 2 \$1,360 14 \$2,479 0 \$0 853 \$223,807 TANEY 3 \$12,645 22 \$2,727 185 \$46,476 0 \$0 8,199 \$1,715,480 TEXAS 3 \$9,155 4 \$632 64 \$17,157 0 \$0 3,691 \$759,778 VERNON 20 \$163,472 0 \$0 61 \$24,413 0 \$0 2,919 \$778,477 WARREN 2 \$7,636 6 \$5,410 58 \$26,628 0 \$0 4,163 <td< td=""><td></td><td></td><td></td><td></td><td></td><td></td><td></td><td></td><td></td><td></td></td<>										
STODDARD 7 \$41,404 4 \$347 96 \$29,591 0 \$0 4,759 \$1,164,166 STONE 17 \$44,148 9 \$905 107 \$29,196 0 \$0 3,554 \$715,265 SULLIVAN 2 \$3,343 2 \$1,360 14 \$2,479 0 \$0 853 \$223,80° TANEY 3 \$12,645 22 \$2,727 185 \$46,476 0 \$0 8,199 \$1,715,480 TEXAS 3 \$9,155 4 \$632 64 \$17,157 0 \$0 3,691 \$759,778 VERNON 20 \$163,472 0 \$0 61 \$24,413 0 \$0 2,919 \$778,477 WARREN 2 \$7,636 6 \$5,410 58 \$26,628 0 \$0 4,163 \$977,736 WASHINGTON 1 \$2,517 1 \$113 54 \$10,211 0 \$0				•				_		
STONE 17 \$44,148 9 \$905 107 \$29,196 0 \$0 3,554 \$715,263 SULLIVAN 2 \$3,343 2 \$1,360 14 \$2,479 0 \$0 853 \$223,807 TANEY 3 \$12,645 22 \$2,727 185 \$46,476 0 \$0 8,199 \$1,715,480 TEXAS 3 \$9,155 4 \$632 64 \$17,157 0 \$0 3,691 \$759,778 VERNON 20 \$163,472 0 \$0 61 \$24,413 0 \$0 2,919 \$778,477 VERNON 20 \$163,472 0 \$0 61 \$24,413 0 \$0 2,919 \$778,477 VERNON 2 \$7,636 6 \$5,410 58 \$26,628 0 \$0 4,163 \$977,739 WASHINGTON 1 \$2,517 1 \$113 54 \$10,211 0 \$0		7	·		· ·			-	* -	
SULLIVAN 2 \$3,343 2 \$1,360 14 \$2,479 0 \$0 853 \$223,80° TANEY 3 \$12,645 22 \$2,727 185 \$46,476 0 \$0 8,199 \$1,715,480 TEXAS 3 \$9,155 4 \$632 64 \$17,157 0 \$0 3,691 \$759,776 VERNON 20 \$163,472 0 \$0 61 \$24,413 0 \$0 2,919 \$778,477 WARREN 2 \$7,636 6 \$5,410 58 \$26,628 0 \$0 4,163 \$977,735 WASHINGTON 1 \$2,517 1 \$113 54 \$10,211 0 \$0 4,249 \$986,880 WAYNE 0 \$0 \$0 \$29 \$24,883 0 \$0 \$2,772 \$533,79° WEBSTER 5 \$11,197 17 \$1,504 135 \$28,355 0 \$0 5,320		17						_		
TANEY 3 \$12,645 22 \$2,727 185 \$46,476 0 \$0 8,199 \$1,715,480 TEXAS 3 \$9,155 4 \$632 64 \$17,157 0 \$0 \$0 3,691 \$759,778 VERNON 20 \$163,472 0 \$0 \$0 61 \$24,413 0 \$0 \$0 2,919 \$778,477 WARREN 2 \$7,636 6 \$5,410 58 \$26,628 0 \$0 \$0 4,163 \$977,738 WASHINGTON 1 \$2,517 1 \$113 54 \$10,211 0 \$0 \$0 4,249 \$986,880 WAYNE 0 \$0 \$0 0 \$0 29 \$24,883 0 \$0 \$0 2,272 \$533,797 WEBSTER 5 \$11,197 17 \$1,504 135 \$28,355 0 \$0 \$0 5,320 \$1,087,088 WORTH 0 \$0 \$0 \$0 \$0 \$0 \$2 \$254 0 \$0 \$0 \$3,687 \$734,147 ST. LOUIS CITY 41 \$166,488 160 \$52,204 699 \$287,703 0 \$0 51,676 \$12,362,527					•					
TEXAS 3 \$9,155 4 \$632 64 \$17,157 0 \$0 3,691 \$759,776 VERNON 20 \$163,472 0 \$0 61 \$24,413 0 \$0 2,919 \$778,477 WARREN 2 \$7,636 6 \$5,410 58 \$26,628 0 \$0 4,163 \$977,739 WASHINGTON 1 \$2,517 1 \$113 54 \$10,211 0 \$0 4,249 \$986,880 WAYNE 0 \$0 \$0 0 \$0 0 2,272 \$533,79 WEBSTER 5 \$11,197 17 \$1,504 135 \$28,355 0 \$0 5,320 \$1,087,089 WORTH 0 \$0 \$0 \$0 \$0 \$0 \$2 \$254 0 \$0 \$0 \$3,687 \$734,147 ST. LOUIS CITY 41 \$166,488 160 \$52,204 699 \$287,703 0 \$0 51,676 \$12,362,527		 	·							
VERNON 20 \$163,472 0 \$0 61 \$24,413 0 \$0 2,919 \$778,477 WARREN 2 \$7,636 6 \$5,410 58 \$26,628 0 \$0 4,163 \$977,739 WASHINGTON 1 \$2,517 1 \$113 54 \$10,211 0 \$0 4,249 \$986,880 WAYNE 0 \$0 0 \$0 29 \$24,883 0 \$0 2,272 \$533,79° WEBSTER 5 \$11,197 17 \$1,504 135 \$28,355 0 \$0 5,320 \$1,087,086 WORTH 0 \$0 \$0 \$0 2 \$254 0 \$0 223 \$60,557 WRIGHT 1 \$1,598 5 \$439 104 \$24,535 0 \$0 3,687 \$734,14° ST. LOUIS CITY 41 \$166,488 160 \$52,204 699 \$287,703 0 \$0 <		 	·							
WARREN 2 \$7,636 6 \$5,410 58 \$26,628 0 \$0 4,163 \$977,735 WASHINGTON 1 \$2,517 1 \$113 54 \$10,211 0 \$0 4,249 \$986,880 WAYNE 0 \$0 0 \$0 29 \$24,883 0 \$0 2,272 \$533,79 WEBSTER 5 \$11,197 17 \$1,504 135 \$28,355 0 \$0 5,320 \$1,087,085 WORTH 0 \$0 0 \$0 2 \$254 0 \$0 223 \$60,557 WRIGHT 1 \$1,598 5 \$439 104 \$24,535 0 \$0 3,687 \$734,14° ST. LOUIS CITY 41 \$166,488 160 \$52,204 699 \$287,703 0 \$0 51,676 \$12,362,52°			·							
WASHINGTON 1 \$2,517 1 \$113 54 \$10,211 0 \$0 4,249 \$986,880 WAYNE 0 \$0 \$0 29 \$24,883 0 \$0 2,272 \$533,79 WEBSTER 5 \$11,197 17 \$1,504 135 \$28,355 0 \$0 5,320 \$1,087,085 WORTH 0 \$0 0 \$0 2 \$254 0 \$0 23 \$60,557 WRIGHT 1 \$1,598 5 \$439 104 \$24,535 0 \$0 3,687 \$734,147 ST. LOUIS CITY 41 \$166,488 160 \$52,204 699 \$287,703 0 \$0 51,676 \$12,362,527		20								
WAYNE 0 \$0 \$0 \$0 29 \$24,883 0 \$0 2,272 \$533,79 WEBSTER 5 \$11,197 17 \$1,504 135 \$28,355 0 \$0 5,320 \$1,087,085 WORTH 0 \$0 0 \$0 2 \$254 0 \$0 223 \$60,557 WRIGHT 1 \$1,598 5 \$439 104 \$24,535 0 \$0 3,687 \$734,14* ST. LOUIS CITY 41 \$166,488 160 \$52,204 699 \$287,703 0 \$0 51,676 \$12,362,52*		1					. ,			
WEBSTER 5 \$11,197 17 \$1,504 135 \$28,355 0 \$0 5,320 \$1,087,085 WORTH 0 \$0 0 \$0 2 \$254 0 \$0 223 \$60,557 WRIGHT 1 \$1,598 5 \$439 104 \$24,535 0 \$0 3,687 \$734,144 ST. LOUIS CITY 41 \$166,488 160 \$52,204 699 \$287,703 0 \$0 51,676 \$12,362,524		n			•		-			
WORTH 0 \$0 0 \$0 2 \$254 0 \$0 223 \$60,557 WRIGHT 1 \$1,598 5 \$439 104 \$24,535 0 \$0 3,687 \$734,147 ST. LOUIS CITY 41 \$166,488 160 \$52,204 699 \$287,703 0 \$0 51,676 \$12,362,527			·							
WRIGHT 1 \$1,598 5 \$439 104 \$24,535 0 \$0 3,687 \$734,14° ST. LOUIS CITY 41 \$166,488 160 \$52,204 699 \$287,703 0 \$0 51,676 \$12,362,52°										
ST. LOUIS CITY 41 \$166,488 160 \$52,204 699 \$287,703 0 \$0 51,676 \$12,362,52 ⁻⁴		1			-					
		<u>1</u>	·							
ALIAN DE LINE DE LA DESCRIPTION DE LA CONTRACTOR DE LA CO	INVALID COUNTY	2	\$22,087	0	\$02,204		\$5,449			\$1,262

TABLE 23 MO HEALTHNET RECIPIENTS AND PAYMENTS - GRAND TOTAL **SEPTEMBER 2018**

CAPITATION: 721,937

ELIGIBILITY CATEGORY: ALL CATEGORIES NUMBER OF ELIGIBLES ENROLLED ON 09/30/18: 939,162

	EXPENDITURES	RECIPIENTS	COST PER RECIPIENT	UNITS OF SERVICE	UNITS PER RECIPIENT	COST PER SERVICE
NURSING FACILITIES	\$91,097,483.30	24,097 *	\$3,780.45	207,627	8.6	\$438.76
HOSPITALS	\$85,144,149.44	92,680 *	\$918.69	1,070,774	11.6	\$79.52
INPATIENT	\$37,560,599.49	5,579	\$6,732.50	54,512	9.8	\$689.03
OUTPATIENT	\$47,583,549.95	90,935	\$523.27	1,016,262	11.2	\$46.82
DENTAL SERVICES	\$596,012.01	4,792 *	\$124.38	12,092	2.5	\$49.29
PHARMACY	\$104,473,327.84	261,129 *	\$400.08	1,117,696	4.3	\$93.47
PART D - COPAYS	\$299,544.37	58,796 *	\$5.09	414,279	7.0	\$0.72
PHYSICIAN RELATED	\$32,017,520.06	159,244 *	\$201.06	1,641,265	10.3	\$19.51
PHYSICIAN	\$334,056.75	4,843	\$68.98	9,868	2.0	\$33.85
CLINIC	\$21,209,129.90	112,662	\$188.25	1,416,912	12.6	\$14.97
FAMILY PLANNING	\$1,176,772.20	13,147	\$89.51	25,868	2.0	\$45.49
X-RAY AND LAB	\$1,975,412.74	22,108	\$89.35	85,957	3.9	\$22.98
NURSE PRACTITIONER	\$8,016.70	211	\$37.99	291	1.4	\$27.55
PODIATRY	\$247,758.79	7,067	\$35.06	12,423	1.8	\$19.94
CRNA SERVICES	\$48.08	1	\$0.00	30	0.0	\$0.00
RURAL HEALTH CLINICS	\$2,331,217.73	24,228	\$96.22	32,765	1.4	\$71.15
CASE MANAGEMENT	\$10,399.21	244	\$42.62	246	1.0	\$42.27
FED QUALIFIED HEALTH CARE	\$4,345,781.98	16,145	\$269.17	43,665	2.7	\$99.53
PSYCHOLOGIST SERVICES	\$378,925.98	5,197	\$72.91	13,240	2.5	\$28.62
IN-HOME SERVICES	\$64,264,502.88	54,092 *	\$1,188.06	15,314,483	283.1	\$4.20
HOME HEALTH SERVICES	\$276,119.30	531	\$520.00	21,087	39.7	\$13.09
ADULT DAY HEALTH CARE	\$1,341,472.26	1,266	\$1,059.61	587,693	464.2	\$2.28
AGED AND DISABLED WAIVER	\$4,678,323.19	9,647	\$484.95	1,184,002	122.7	\$3.95
PERSONAL CARE	\$55,970,654.68	50,255	\$1,113.73	13,214,636	263.0	\$4.24
AIDS WAIVER	\$190,095.65	45	\$4,224.35	5,804	129.0	\$32.75
PHYSICAL DISABLED WAIVER	\$1,354,721.77	147	\$9,215.79	173,810	1,182.4	\$7.79
INDEPENDENT LIVING WAIVER	\$453,116.03	398	\$1,138.48	127,451	320.2	\$3.56
REHAB AND SPECIALTY SERVICES	\$19,060,393.45	942,909 *	\$20.21	2,776,518	2.9	\$6.86
AUDIOLOGY SERVICES	\$22,219.54	200	\$111.10	444	2.2	\$50.04
OPTOMETRIC SERVICES	\$405,037.64	7,499	\$54.01	18,006	2.4	\$22.49
DURABLE MEDICAL EQUIPMENT	\$4,229,682.76	22,139	\$191.05	1,121,890	50.7	\$3.77
AMBULANCE SERVICES	\$4,536,267.36	10,491	\$432.40	237,896	22.7	\$19.07
REHABILITATION CENTER	\$33,771.12	160	\$211.07	4,151	25.9	\$8.14
HOSPICE	\$6,457,712.78	1,731	\$3,730.63	53,296	30.8	\$121.17
NON-EMERGENCY TRANS	\$3,368,677.87	939,331	\$3.59	1,340,338	1.4	\$2.51
NON-PARTICIPATING PROV	\$4,882.66	104	\$46.95	335	3.2	\$14.58
COMPREHENSIVE DAY REHAB DISEASE MANAGEMENT	\$0.00 \$2,141.72	0 106	\$0.00 \$20.20	0 162	0.0 1.5	\$0.00 \$13.22
	040,004,044,40	440.404.88	A400 40			
BUY-IN PREMIUMS	\$19,961,644.10	143,104 **	\$139.49			
PART-A PART-B	\$543,457.00 \$19,418,187.10	1,297 141,807	\$419.01 \$136.93			
	, ,					
MENTAL HEALTH SERVICES	\$113,467,794.11	55,070 *	\$2,060.43	5,081,923	92.3	\$22.33
PRIVATE HOME ICF/ID	\$472,689.33	72	\$6,565.13	2,192	30.4	\$215.64
ID/DD WAIVER	\$67,625,452.24	9,539	\$7,089.36	2,534,579	265.7	\$26.68
PSYCH REHAB-PRIVATE	\$8,474,392.51	9,137	\$927.48	354,621	38.8	\$23.90
CSTAR - PRIVATE TARGETED CASE MANAGEMENT	\$2,484,265.41 \$5,459,311.61	3,310 14,530	\$750.53 \$375.73	181,432 630,698	54.8 43.4	\$13.69
COMMUNITY SUPPORT WAIVER	\$6,952,818.73	3,013	\$2,307.61	1,280,914	425.1	\$8.66 \$5.43
CERT COMM BEHAV HLTH CLINC	\$21,998,864.28	26,136	\$841.71	97,487	3.7	\$225.66
OTATE INOTITUTIONS	A40.400.450.00	0.000 #	#0.000.50	244.422	25.0	A75.50
STATE INSTITUTIONS	\$16,183,450.80	6,069 *	\$2,666.58	214,128	35.3	\$75.58
ICF/INTELLECTUAL DISABILITIES MENTAL HOSPITAL	\$6,725,737.68	305	\$22,051.60	9,221	30.2	\$729.39
PSYCH CARE UNDER AGE 22	\$15,535.03 \$292,883.24	21	\$0.00 \$13,946.82	31 656	0.0 31.2	\$0.00 \$446.47
PSYCH CARE UNDER AGE 22 PSYCH REHAB-PUBLIC	\$0.00	0	\$0.00	000	0.0	\$0.00
CSTAR - PUBLIC	\$0.00	0	\$0.00	0	0.0	\$0.00
TARGETED CASE MANAGEMENT	\$1,287,264.96	4.060	\$317.06	148,989	36.7	\$8.64
FSD CASE MANAGEMENT	\$7,862,029.89	1,746	\$4,502.88	55,231	31.6	\$142.35
EPSDT SERVICES	\$8,397,408.16	17,288 *	\$485.74	1,215,509	70.3	\$6.91
EPSDT SCREENINGS	\$418,045.20	1.889	\$221.31	12.716	6.7	\$32.88
EPSDT REFERRAL SERVICES	\$7,982,442.96	16,473	\$484.58	1,202,821	73.0	\$6.64
EPSDT TARGETED CASE MGMT	-\$3,080.00	4	-\$770.00	-28	-7.0	-\$110.00
MANACED CARE DEFAULAC		704 007 *				
MANAGED CARE PREMIUMS	\$174,609,184.72	721,937 *	\$241.86			

^{*} Unduplicated total. ** Recipients are not added to the total.

Note: 1) Total expenditures do not include \$23,446.93. 2) The number of eligibles enrolled on the last day of the month is a point in time count of eligibles active on that date. 3) Women's Health Services was removed from grand total in July 2009. 4) Beginning August 2012, coding changes were made to allow for more timely reporting of MO HealthNet eligibles. August numbers reflect the coding change while July numbers reflect the prior method of waiting two months for data. 5) Capitation information provides the number of unduplicated individuals for which a claim was paid/adjusted during the month. 6) Managed Care enrollment includes both current and prior period enrollment paid in this month. Enrollment may appear higher than previous reports due to prior period adjustments in the Managed Care rates.

DSS MONTHLY MANAGEMENT REPORT / PAGE 126

ELIGIBILITY CATEGORY: OLD AGE ASSISTANCE NUMBER OF ELIGIBLES ENROLLED ON 09/30/18: 66,007

				UNITS OF	UNITS PER	COST PER
NUDCING FACILITIES	EXPENDITURES	RECIPIENTS	RECIPIENT	SERVICE	RECIPIENT	SERVICE
NURSING FACILITIES	\$62,004,250.71	16,969 *	\$3,653.97	155,615	9.2	\$398.45
HOSPITALS	\$5,686,881.36	13,564 *	\$419.26	193,035	14.2	\$29.46
INPATIENT	\$1,582,622.06	271	\$5,839.93	2,855	10.5	\$554.33
OUTPATIENT	\$4,104,259.30	13,460	\$304.92	190,180	14.1	\$21.58
DENTAL SERVICES	\$142,728.37	1,226 *	\$116.42	2,293	1.9	\$62.25
PHARMACY	\$3,369,055.17	15,843 *	\$212.65	104,231	6.6	\$32.32
PART D - COPAYS	\$106,199.44	21,860 *	\$4.86	152,565	7.0	\$0.70
PHYSICIAN RELATED	\$4,115,585.28	37,552 *	\$109.60	349,538	9.3	\$11.77
PHYSICIAN	\$77,471.73	1,721	\$45.02	3,267	1.9	\$23.71
CLINIC	\$3,078,325.00	29,496	\$104.36	306,769	10.4	\$10.03
FAMILY PLANNING	\$123.82	1	\$123.82	1	1.0	\$123.82
X-RAY AND LAB	\$199,590.43	4,597	\$43.42	17,576	3.8	\$11.36
NURSE PRACTITIONER	\$3,795.22	114	\$33.29	164	1.4	\$23.14
PODIATRY	\$59,191.60	3,445	\$17.18	5,588	1.6	\$10.59
CRNA SERVICES RURAL HEALTH CLINICS	\$0.00 \$316,988.08	6,938	\$0.00 \$45.69	9,081	0.0 1.3	\$0.00 \$34.91
CASE MANAGEMENT	\$0.00	0,936	\$0.00	9,061	0.0	\$0.00
FED QUALIFIED HEALTH CARE	\$334,679.91	1,412	\$237.03	3,784	2.7	\$88.45
PSYCHOLOGIST SERVICES	\$45,419.49	1,401	\$32.42	3,308	2.4	\$13.73
IN-HOME SERVICES	\$24,600,302.70	20,358 *	\$1,208.39	5,756,009	282.7	\$4.27
HOME HEALTH SERVICES	\$28,799.13	52	\$553.83	1,320	25.4	\$21.82
ADULT DAY HEALTH CARE	\$0.00	0	\$0.00	0	0.0	\$0.00
AGED AND DISABLED WAIVER	\$4,431,190.27	9,002	\$492.25	1,117,747	124.2	\$3.96
PERSONAL CARE	\$20,103,737.76	18,906	\$1,063.35	4,631,670	245.0	\$4.34
AIDS WAIVER PHYSICAL DISABLED WAIVER	\$23,317.18 \$0.00	9	\$2,590.80 \$0.00	824	91.6 0.0	\$28.30 \$0.00
INDEPENDENT LIVING WAIVER	\$13,258.36	7	\$1,894.05	4,448	635.4	\$2.98
REHAB AND SPECIALTY SERVICES	\$7,275,711.09	67,630 *	\$107.58	660,604	9.8	\$11.01
AUDIOLOGY SERVICES	\$9,646.00	79	\$122.10	151	1.9	\$63.88
OPTOMETRIC SERVICES	\$103,900.64	2,555	\$40.67	4,897	1.9	\$21.22
DURABLE MEDICAL EQUIPMENT	\$567,510.48	7,143	\$79.45	398,486	55.8	\$1.42
AMBULANCE SERVICES	\$631,526.75	3,316	\$190.45	67,841	20.5	\$9.31
REHABILITATION CENTER	\$19,953.55	82	\$243.34	3,100	37.8	\$6.44
HOSPICE	\$4,951,234.55	1,390	\$3,562.04	42,934	30.9	\$115.32
NON-EMERGENCY TRANS NON-PARTICIPATING PROV	\$990,304.50 \$1,466,24	66,851 39	\$14.81 \$37.60	143,086 89	2.1	\$6.92 \$16.47
COMPREHENSIVE DAY REHAB	\$0.00	0	\$0.00	0	0.0	\$0.00
DISEASE MANAGEMENT	\$168.38	9	\$18.71	20	2.2	\$8.42
	A 0.440.000.00	44.450.**	044544			
BUY-IN PREMIUMS PART-A	\$6,419,922.00 \$516,020.00	44,152 ** 1,229	\$145.41 \$419.87			
PART-B	\$5,903,902.00	42,923	\$137.55			
MENTAL HEALTH CERVICES	Ф7 070 704 CC	2.524.*	¢2.400.22	204 555	101.1	¢20.70
MENTAL HEALTH SERVICES PRIVATE HOME ICF/ID	\$7,878,784.66 \$59,591.78	2,534 * 9	\$3,109.23 \$6,621.31	264,555 276	104.4 30.7	\$29.78 \$215.91
ID/DD WAIVER	\$6,013,035.57	804	\$7,478.90	168,493	209.6	\$35.69
PSYCH REHAB-PRIVATE	\$434,802.61	531	\$818.84	23,779	44.8	\$18.29
CSTAR - PRIVATE	\$28,101.51	79	\$355.72	2,697	34.1	\$10.42
TARGETED CASE MANAGEMENT	\$320,008.32	732	\$437.17	37,038	50.6	\$8.64
COMMUNITY SUPPORT WAIVER CERT COMM BEHAV HLTH CLINC	\$139,320.77 \$883,924.10	45 1.007	\$3,096.02 \$877.78	28,224 4,048	627.2 4.0	\$4.94 \$218.36
GENT COMM BETWEET TENT CENTS	Ψ000,02-1.10	1,007	φοιτιτο	1,010	4.0	Ψ210.00
STATE INSTITUTIONS	\$1,768,360.98	233 *	\$7,589.53	8,745	37.5	\$202.21
ICF/INTELLECTUAL DISABILITIES	\$1,697,659.55	79	\$21,489.36	2,329	29.5	\$728.92
MENTAL HOSPITAL PSYCH CARE UNDER AGE 22	\$15,535.03 \$0.00	1 0	\$15,535.03 \$0.00	31	31.0 0.0	\$501.13 \$0.00
PSYCH CARE UNDER AGE 22 PSYCH REHAB-PUBLIC	\$0.00	0	\$0.00	0	0.0	\$0.00
CSTAR - PUBLIC	\$0.00	0	\$0.00	0	0.0	\$0.00
TARGETED CASE MANAGEMENT	\$55,166.40	153	\$360.56	6,385	41.7	\$8.64
FSD CASE MANAGEMENT	\$0.00	0	\$0.00	0	0.0	\$0.00
EPSDT SERVICES	\$5,258.66	56 *	\$93.90	1,173	21.0	\$4.48
EPSDT SCREENINGS	\$0.00	0	\$0.00	0	0.0	\$0.00
EPSDT REFERRAL SERVICES	\$5,258.66	56	\$93.90	1,173	21.0	\$4.48
EPSDT TARGETED CASE MGMT	\$0.00	0	\$0.00	0	0.0	\$0.00
MANAGED CARE PREMIUMS	\$0.00	0 *	\$0.00			

^{*} Unduplicated total.

^{**} Recipients are not added to the total.

ELIGIBILITY CATEGORY: MO HEALTHNET FOR FAMILIES - ADULTS & CHILDREN NUMBER OF ELIGIBLES ENROLLED ON 09/30/18: 251,629

	EXPENDITURES	RECIPIENTS	COST PER RECIPIENT	UNITS OF SERVICE	UNITS PER RECIPIENT	COST PER SERVICE
NURSING FACILITIES	\$91,207.83	21 *	\$4,343.23	90	4.3	\$1,013.42
INPATIENT	\$4,356,170.62 \$1,265,977,40	10,656 * 220	\$408.80 \$5,754.44	61,428 1.524	5.8 6.9	\$70.92 \$830.69
OUTPATIENT	\$3,090,193.22	10,573	\$292.27	59,904	5.7	\$51.59
DENTAL SERVICES	\$17,702.94	136 *	\$130.17	553	4.1	\$32.01
PHARMACY	\$19,401,519.79	66,567 *	\$291.46	184,093	2.8	\$105.39
PART D - COPAYS	\$1,631.69	358 *	\$4.56	2,439	6.8	\$0.67
PHYSICIAN RELATED	\$1,451,390.93	9,820 *	\$147.80	51,020	5.2	\$28.45
PHYSICIAN	\$4,108.79	52	\$79.02	95	1.8	\$43.25
CLINIC FAMILY PLANNING	\$600,766.72 \$407,696.05	3,049 4,967	\$197.04 \$82.08	35,785 9,126	11.7 1.8	\$16.79 \$44.67
X-RAY AND LAB	\$52,151.29	581	\$89.76	1,930	3.3	\$27.02
NURSE PRACTITIONER	\$74.61	2	\$37.31	2	1.0	\$37.31
PODIATRY	\$4,587.81	32	\$143.37	54	1.7	\$84.96
CRNA SERVICES	\$0.00	0	\$0.00	0	0.0	\$0.00
RURAL HEALTH CLINICS CASE MANAGEMENT	\$74,281.34 \$0.00	535	\$138.84 \$0.00	656 0	1.2 0.0	\$113.23 \$0.00
FED QUALIFIED HEALTH CARE	\$300,280.95	1,425	\$210.72	3,192	2.2	\$94.07
PSYCHOLOGIST SERVICES	\$7,443.37	72	\$103.38	180	2.5	\$41.35
IN-HOME SERVICES	\$269,150.18	242 *	\$1,112.19	63,675	263.1	\$4.23
HOME HEALTH SERVICES	\$9,605.25	11	\$873.20	405	36.8	\$23.72
ADULT DAY HEALTH CARE AGED AND DISABLED WAIVER	\$441.24 \$0.00	1 0	\$441.24 \$0.00	194	194.0 0.0	\$2.27 \$0.00
PERSONAL CARE	\$259,103.69	224	\$1,156.71	63,076	281.6	\$4.11
AIDS WAIVER	\$0.00	0	\$0.00	0	0.0	\$0.00
PHYSICAL DISABLED WAIVER	\$0.00	0	\$0.00	0	0.0	\$0.00
INDEPENDENT LIVING WAIVER	\$0.00	0	\$0.00	0	0.0	\$0.00
REHAB AND SPECIALTY SERVICES	\$307,272.48	270,271 *	\$1.14	342,443	1.3	\$0.90
AUDIOLOGY SERVICES	\$125.84	5	\$25.17	64	12.8	\$1.97
OPTOMETRIC SERVICES DURABLE MEDICAL EQUIPMENT	\$11,280.92 \$106,270.14	164 211	\$68.79 \$503.65	493 7,170	3.0 34.0	\$22.88 \$14.82
AMBULANCE SERVICES	\$135,866.15	159	\$854.50	5.084	32.0	\$26.72
REHABILITATION CENTER	\$870.30	3	\$290.10	49	16.3	\$17.76
HOSPICE	\$24,517.94	6	\$4,086.32	153	25.5	\$160.25
NON-EMERGENCY TRANS	\$28,254.95	270,226	\$0.10	329,424	1.2	\$0.09
NON-PARTICIPATING PROV COMPREHENSIVE DAY REHAB	\$0.00 \$0.00	0	\$0.00 \$0.00	0	0.0	\$0.00 \$0.00
DISEASE MANAGEMENT	\$86.24	6	\$14.37	6	1.0	\$14.37
	A7.070.00	57.44	A 400.00			
PART-A	\$7,370.00 \$0.00	57 ** 0	\$129.30 \$0.00			
PART-B	\$7,370.00	57	\$129.30			
MENTAL HEALTH SERVICES	\$4,282,784.15	6,345 *	\$674.99	150,965	23.8	\$28.37
PRIVATE HOME ICF/ID	\$0.00	0	\$0.00	0	0.0	\$0.00
ID/DD WAIVER	\$66,025.09	61	\$1,082.38	11,445	187.6	\$5.77
PSYCH REHAB-PRIVATE	\$647,444.11	924	\$700.70	17,522	19.0	\$36.95
CSTAR - PRIVATE TARGETED CASE MANAGEMENT	\$765,450.52 \$205,037.56	1,210 796	\$632.60 \$257.58	58,388 23,236	48.3 29.2	\$13.11 \$8.82
COMMUNITY SUPPORT WAIVER	\$150,288.94	77	\$1,951.80	29,698	385.7	\$5.06
CERT COMM BEHAV HLTH CLINC	\$2,448,537.93	3,545	\$690.70	10,676	3.0	\$229.35
STATE INSTITUTIONS	\$195,216.82	336 *	\$581.00	9,055	27.0	\$21.56
ICF/INTELLECTUAL DISABILITIES	\$0.00	0	\$0.00	0	0.0	\$0.00
MENTAL HOSPITAL	\$0.00	0	\$0.00	0	0.0	\$0.00
PSYCH CARE UNDER AGE 22 PSYCH REHAB-PUBLIC	\$23,620.10 \$0.00	2 0	\$11,810.05 \$0.00	41	20.5 0.0	\$576.10 \$0.00
CSTAR - PUBLIC	\$0.00	0	\$0.00	0	0.0	\$0.00
TARGETED CASE MANAGEMENT	\$76,576.32	331	\$231.35	8,863	26.8	\$8.64
FSD CASE MANAGEMENT	\$95,020.40	4	\$23,755.10	151	37.8	\$629.27
EPSDT SERVICES	\$1,117,763.87	2,146 *	\$520.86	188,136	87.7	\$5.94
EPSDT SCREENINGS	\$91,428.14	366	\$249.80	2,922	8.0	\$31.29
EPSDT REFERRAL SERVICES	\$1,026,335.73	1,994	\$514.71	185,214	92.9	\$5.54 \$0.00
EPSDT TARGETED CASE MGMT	\$0.00	0	\$0.00	0	0.0	\$0.00
MANAGED CARE PREMIUMS	\$57,418,527.00	262,316 *	\$218.89			
TOTAL	\$88,917,708.30	273,233 *	\$325.43			

^{*} Unduplicated total.

^{**} Recipients are not added to the total.

ELIGIBILITY CATEGORY: MO HEALTHNET FOR FAMILIES - ADULTS NUMBER OF ELIGIBLES ENROLLED ON 09/30/18: 86,186

			COST PER	UNITS OF	UNITS PER	COST PER
NURSING FACILITIES	EXPENDITURES \$91,207.83	RECIPIENTS 21 *	RECIPIENT \$4,343.23	SERVICE 90	RECIPIENT 4.3	\$ERVICE \$1,013.42
						. ,
HOSPITALS	\$2,672,443.74 \$707,452.53	6,900 * 152	\$387.31 \$4.654.29	45,739 940	6.6 6.2	\$58.43 \$752.61
INPATIENT OUTPATIENT	\$1,964,991.21	6,847	\$286.99	44,799	6.5	\$43.86
DENTAL SERVICES	\$6,317.53	38 *	\$166.25	141	3.7	\$44.81
PHARMACY	\$10,953,434.40	32,324 *	\$338.86	112,745	3.5	\$97.15
PART D - COPAYS	\$1,602.78	353 *	\$4.54	0	0.0	\$0.00
PHYSICIAN RELATED	\$1,041,220.96	6,913 *	\$150.62	37,095	5.4	\$28.07
PHYSICIAN	\$3,523.21	36	\$97.87	77	2.1	\$45.76
CLINIC FAMILY PLANNING	\$420,757.77 \$305,484.07	2,256 3,589	\$186.51 \$85.12	25,815 6,865	11.4 1.9	\$16.30 \$44.50
X-RAY AND LAB	\$45,681.66	469	\$97.40	1,633	3.5	\$27.97
NURSE PRACTITIONER	\$74.61	2	\$37.31	2	1.0	\$37.31
PODIATRY	\$4,521.81	31	\$145.86	53	1.7	\$85.32
CRNA SERVICES	\$0.00	0	\$0.00	0	0.0	\$0.00
RURAL HEALTH CLINICS CASE MANAGEMENT	\$51,610.12 \$0.00	354	\$145.79 \$0.00	450 0	1.3 0.0	\$114.69 \$0.00
FED QUALIFIED HEALTH CARE	\$205,625.35	913	\$225.22	2,099	2.3	\$97.96
PSYCHOLOGIST SERVICES	\$3,942.36	42	\$93.87	101	2.4	\$39.03
IN-HOME SERVICES	\$267,420.53	241 *	\$1,109.63	63,298	262.6	\$4.22
HOME HEALTH SERVICES	\$9,605.25	11	\$873.20	405	36.8	\$23.72
ADULT DAY HEALTH CARE AGED AND DISABLED WAIVER	\$441.24 \$0.00	1 0	\$441.24 \$0.00	194	194.0 0.0	\$2.27
PERSONAL CARE	\$257,374.04	223	\$1,154.14	62,699	281.2	\$0.00 \$4.10
AIDS WAIVER	\$0.00	0	\$0.00	02,033	0.0	\$0.00
PHYSICAL DISABLED WAIVER	\$0.00	0	\$0.00	0	0.0	\$0.00
INDEPENDENT LIVING WAIVER	\$0.00	0	\$0.00	0	0.0	\$0.00
REHAB AND SPECIALTY SERVICES	\$154,040.07	92,253 *	\$1.67	128,180	1.4	\$1.20
AUDIOLOGY SERVICES	-\$7.76	0	\$0.00	-1	0.0	-\$7.76
OPTOMETRIC SERVICES DURABLE MEDICAL EQUIPMENT	\$5,517.15 \$19,548.97	81 132	\$68.11 \$148.10	239 6,288	3.0 47.6	\$23.08 \$3.11
AMBULANCE SERVICES	\$102,957.05	116	\$887.56	3,697	31.9	\$27.85
REHABILITATION CENTER	\$0.00	0	\$0.00	0	0.0	\$0.00
HOSPICE	\$13,178.64	3	\$4,392.88	76	25.3	\$173.40
NON-EMERGENCY TRANS	\$12,843.68	92,222	\$0.14	117,880	1.3	\$0.11
NON-PARTICIPATING PROV COMPREHENSIVE DAY REHAB	\$0.00 \$0.00	0	\$0.00 \$0.00	0	0.0 0.0	\$0.00 \$0.00
DISEASE MANAGEMENT	\$2.34	1	\$2.34	1	1.0	\$2.34
	A7.070.00	57.44	0.100.00			
PART-A	\$7,370.00 \$0.00	57 ** 0	\$129.30 \$0.00			
PART-B	\$7,370.00	57	\$129.30			
MENTAL HEALTH SERVICES	\$1,852,304.09	2,969 *	\$623.88	61,081	20.6	\$30.33
PRIVATE HOME ICF/ID	\$0.00	0	\$0.00	0	0.0	\$0.00
ID/DD WAIVER	\$373.10	1	\$373.10	70	70.0	\$5.33
PSYCH REHAB-PRIVATE	\$192,907.31	341	\$565.71	6,057	17.8	\$31.85
CSTAR - PRIVATE TARGETED CASE MANAGEMENT	\$617,763.63 \$8,178.60	1,118 25	\$552.56 \$327.14	49,276 782	44.1 31.3	\$12.54 \$10.46
COMMUNITY SUPPORT WAIVER	\$8,899.16	2	\$4,449.58	322	161.0	\$27.64
CERT COMM BEHAV HLTH CLINC	\$1,024,182.29	1,547	\$662.04	4,574	3.0	\$223.91
STATE INSTITUTIONS	\$3,291.84	16 *	\$205.74	381	23.8	\$8.64
ICF/INTELLECTUAL DISABILITIES	\$0.00	0	\$0.00	0	0.0	\$0.00
MENTAL HOSPITAL	\$0.00	0	\$0.00	0	0.0	\$0.00
PSYCH CARE UNDER AGE 22 PSYCH REHAB-PUBLIC	\$0.00 \$0.00	0	\$0.00 \$0.00	0	0.0	\$0.00 \$0.00
CSTAR - PUBLIC	\$0.00	0	\$0.00	0	0.0	\$0.00
TARGETED CASE MANAGEMENT	\$3,291.84	16	\$205.74	381	23.8	\$8.64
FSD CASE MANAGEMENT	\$0.00	0	\$0.00	0	0.0	\$0.00
EPSDT SERVICES	\$1,847.85	23 *	\$80.34	40	1.7	\$46.20
EPSDT SCREENINGS	\$0.00	0	\$0.00	0	0.0	\$0.00
EPSDT REFERRAL SERVICES EPSDT TARGETED CASE MGMT	\$1,847.85 \$0.00	23	\$80.34 \$0.00	40 0	1.7 0.0	\$46.20 \$0.00
	\$0.00		•	0	0.0	\$0.00
MANAGED CARE PREMIUMS	\$30,351,867.90	88,928 *	\$341.31			
TOTAL	\$47,404,369.52	94,127 *	\$503.62			

^{*} Unduplicated total.

^{**} Recipients are not added to the total.

^{***} MO HealthNet for Families activity for both parent and child are in the parent total.

ELIGIBILITY CATEGORY: MO HEALTHNET FOR FAMILIES - CHILDREN NUMBER OF ELIGIBLES ENROLLED ON 09/30/18: 165,443

			COST PER	UNITS OF	UNITS PER	COST PER
NUIDEING FACILITIES	EXPENDITURES \$0.00	RECIPIENTS 0 *	RECIPIENT \$0.00	SERVICE 0	RECIPIENT	SERVICE \$0.00
NURSING FACILITIES	\$0.00	0	\$0.00	U	0.0	\$0.00
HOSPITALS	\$1,683,726.88	3,756 *	\$448.28	15,689	4.2	\$107.32
INPATIENT	\$558,524.87	68	\$8,213.60	584	8.6	\$956.38
OUTPATIENT	\$1,125,202.01	3,726	\$301.99	15,105	4.1	\$74.49
DENTAL SERVICES	\$11,385.41	98 *	\$116.18	412	4.2	\$27.63
PHARMACY	\$8,448,085.39	34,243 *	\$246.71	71,348	2.1	\$118.41
PART D - COPAYS	\$28.91	5 *	\$5.78	0	0.0	\$0.00
PHYSICIAN RELATED	\$410,169.97	2,907 *	\$141.10	13,925	4.8	\$29.46
PHYSICIAN	\$585.58	16	\$36.60	18	1.1	\$32.53
CLINIC	\$180,008.95	793	\$227.00	9,970	12.6	\$18.06
FAMILY PLANNING	\$102,211.98	1,378	\$74.17	2,261	1.6	\$45.21
X-RAY AND LAB NURSE PRACTITIONER	\$6,469.63 \$0.00	112	\$57.76 \$0.00	297 0	2.7 0.0	\$21.78 \$0.00
PODIATRY	\$0.00 \$66.00	0	\$66.00	1	1.0	\$0.00 \$66.00
CRNA SERVICES	\$0.00	0	\$0.00	0	0.0	\$0.00
RURAL HEALTH CLINICS	\$22,671.22	181	\$125.26	206	1.1	\$110.05
CASE MANAGEMENT	\$0.00	0	\$0.00	0	0.0	\$0.00
FED QUALIFIED HEALTH CARE	\$94,655.60	512	\$184.87	1,093	2.1	\$86.60
PSYCHOLOGIST SERVICES	\$3,501.01	30	\$116.70	79	2.6	\$44.32
IN-HOME SERVICES	\$1,729.65	1 *	\$1,729.65	377	377.0	\$4.59
HOME HEALTH SERVICES ADULT DAY HEALTH CARE	\$0.00 \$0.00	0	\$0.00 \$0.00	0	0.0	\$0.00 \$0.00
AGED AND DISABLED WAIVER	\$0.00	0	\$0.00	0	0.0	\$0.00
PERSONAL CARE	\$1,729.65	1	\$1,729.65	377	377.0	\$4.59
AIDS WAIVER	\$0.00	0	\$0.00	0	0.0	\$0.00
PHYSICAL DISABLED WAIVER	\$0.00	0	\$0.00	0	0.0	\$0.00
INDEPENDENT LIVING WAIVER	\$0.00	0	\$0.00	0	0.0	\$0.00
REHAB AND SPECIALTY SERVICES	\$153,232.41	178,018 *	\$0.86	214,263	1.2	\$0.72
AUDIOLOGY SERVICES	\$133.60	5	\$26.72	65	13.0	\$2.06
OPTOMETRIC SERVICES	\$5,763.77	83	\$69.44	254	3.1	\$22.69
DURABLE MEDICAL EQUIPMENT AMBULANCE SERVICES	\$86,721.17 \$32,909.10	79 43	\$1,097.74 \$765.33	882 1,387	11.2 32.3	\$98.32 \$23.73
REHABILITATION CENTER	\$870.30	3	\$290.10	49	16.3	\$23.73 \$17.76
HOSPICE	\$11,339.30	3	\$3,779.77	77	25.7	\$147.26
NON-EMERGENCY TRANS	\$15,411.27	178,004	\$0.09	211,544	1.2	\$0.07
NON-PARTICIPATING PROV	\$0.00	0	\$0.00	0	0.0	\$0.00
COMPREHENSIVE DAY REHAB	\$0.00	0	\$0.00	0	0.0	\$0.00
DISEASE MANAGEMENT	\$83.90	5	\$16.78	5	1.0	\$16.78
BUY-IN PREMIUMS	\$0.00	0 **	\$0.00			
PART-A	\$0.00	0	\$0.00			
PART-B	\$0.00	0	\$0.00			
MENTAL HEALTH SERVICES	\$2,430,480.06	3,376 *	\$719.93	89,884	26.6	\$27.04
PRIVATE HOME ICF/ID	\$0.00	0	\$0.00	0	0.0	\$0.00
ID/DD WAIVER	\$65,651.99	60	\$1,094.20	11,375	189.6	\$5.77
PSYCH REHAB-PRIVATE	\$454,536.80	583	\$779.65	11,465	19.7	\$39.65
CSTAR - PRIVATE TARGETED CASE MANAGEMENT	\$147,686.89 \$196,858.96	92 771	\$1,605.29 \$255.33	9,112 22,454	99.0 29.1	\$16.21 \$8.77
COMMUNITY SUPPORT WAIVER	\$141,389.78	75	\$1,885.20	29,376	391.7	\$4.81
CERT COMM BEHAV HLTH CLINC	\$1,424,355.64	1,998	\$712.89	6,102	3.1	\$233.42
STATE INSTITUTIONS	\$191,924.98	320 *	\$599.77	8,674	27.1	\$22.13
ICF/INTELLECTUAL DISABILITIES	\$0.00	0	\$0.00	0	0.0	\$0.00
MENTAL HOSPITAL	\$0.00	0	\$0.00	0	0.0	\$0.00
PSYCH CARE UNDER AGE 22	\$23,620.10	2	\$11,810.05	41	20.5	\$576.10
PSYCH REHAB-PUBLIC CSTAR - PUBLIC	\$0.00 \$0.00	0	\$0.00 \$0.00	0	0.0	\$0.00 \$0.00
TARGETED CASE MANAGEMENT	\$73,284.48	315	\$232.65	8,482	26.9	\$0.00 \$8.64
FSD CASE MANAGEMENT	\$95,020.40	4	\$23,755.10	151	37.8	\$629.27
EPSDT SERVICES	\$1,115,916.02	2,123 *	\$525.63	188,096	88.6	\$5.93
EPSDT SCREENINGS	\$91,428.14	366	\$249.80	2,922	8.0	\$31.29
EPSDT REFERRAL SERVICES	\$1,024,487.88	1,971	\$519.78	185,174	94.0	\$5.53
EPSDT TARGETED CASE MGMT	\$0.00	0	\$0.00	0	0.0	\$0.00
MANAGED CARE PREMIUMS	\$27,066,659.10	173,388 *	\$156.10			
TOTAL	¢41 542 220 70	470 400 *	¢004.70			
TOTAL	\$41,513,338.78	179,106 *	\$231.78			

^{*} Unduplicated total.

^{**} Recipients are not added to the total.

 $^{^{\}star\star\star}$ MO HealthNet for Families activity for both parent and child are in the parent total.

ELIGIBILITY CATEGORY: PERMANENTLY & TOTALLY DISABLED NUMBER OF ELIGIBLES ENROLLED ON 09/30/18: 147,497

			COST PER	UNITS OF	UNITS PER	COST PER
NURSING FACILITIES	\$28.839.777.82	7.043 *	RECIPIENT \$4,094.81	SERVICE 51.340	RECIPIENT 7.3	\$561.74
NONOINO I AGIENTES						·
HOSPITALS	\$61,827,821.15	49,981 *	\$1,237.03	692,407	13.9	\$89.29
INPATIENT OUTPATIENT	\$27,586,363.18 \$34,241,457.97	3,774 49,322	\$7,309.58 \$694.24	39,522 652,885	10.5 13.2	\$698.00 \$52.45
		, and the second				
DENTAL SERVICES	\$379,262.09	2,978 *	\$127.35	7,584	2.6	\$50.01
PHARMACY	\$55,700,665.13	72,981 *	\$763.22	586,242	8.0	\$95.01
PART D - COPAYS	\$178,528.19	34,219 *	\$5.22	246,057	7.2	\$0.73
PHYSICIAN RELATED	\$22,141,984.37	87,063 *	\$254.32	1,049,743	12.1	\$21.09
PHYSICIAN	\$220,221.62	2,786	\$79.05	5,946	2.1	\$37.04
CLINIC FAMILY DI ANIMINO	\$15,311,451.09	68,868	\$222.33	923,625	13.4	\$16.58
FAMILY PLANNING X-RAY AND LAB	\$172,046.35 \$1,403,017.11	1,529 13,623	\$112.52 \$102.99	5,316 52.219	3.5 3.8	\$32.36 \$26.87
NURSE PRACTITIONER	\$4,095.84	93	\$44.04	123	1.3	\$33.30
PODIATRY	\$176,103.19	3,351	\$52.55	6,327	1.9	\$27.83
CRNA SERVICES	\$48.08	1	\$48.08	30	30.0	\$1.60
RURAL HEALTH CLINICS	\$1,713,423.50	14,834	\$115.51	20,686	1.4	\$82.83
CASE MANAGEMENT FED QUALIFIED HEALTH CARE	\$351.77 \$2,984,221.70	6 10,273	\$58.63 \$290.49	6 29,197	1.0 2.8	\$58.63 \$102.21
PSYCHOLOGIST SERVICES	\$157,004.12	2,819	\$55.69	6,268	2.2	\$25.05
IN-HOME SERVICES	\$37,192,801.17	31,664 *	\$1,174.61	8,970,589	283.3	\$4.15
HOME HEALTH SERVICES	\$228,570.23	446	\$512.49	18,868	42.3	\$12.11
ADULT DAY HEALTH CARE	\$1,321,381.76	1,243	\$1,063.06	578,891	465.7	\$2.28
AGED AND DISABLED WAIVER	\$213,527.05	586	\$364.38	57,191	97.6	\$3.73
PERSONAL CARE	\$33,509,185.69	29,423	\$1,138.88	8,020,348	272.6	\$4.18
AIDS WAIVER PHYSICAL DISABLED WAIVER	\$166,778.47 \$1,321,074.16	36 145	\$4,632.74 \$9,110.86	4,980 169,494	138.3 1,168.9	\$33.49 \$7.79
INDEPENDENT LIVING WAIVER	\$432,283.81	382	\$1,131.63	120,817	316.3	\$3.58
REHAB AND SPECIALTY SERVICES	\$10,620,686.80	149,435 *	\$71.07	1,153,246	7.7	\$9.21
AUDIOLOGY SERVICES	\$2,171.00	95	\$22.85	199	2.1	\$10.91
OPTOMETRIC SERVICES	\$259,357.79	4,275	\$60.67	11,224	2.6	\$23.11
DURABLE MEDICAL EQUIPMENT	\$3,212,288.56	13,661	\$235.14	666,396	48.8	\$4.82
AMBULANCE SERVICES REHABILITATION CENTER	\$3,425,581.09 \$10.459.96	6,478 63	\$528.80 \$166.03	149,201 750	23.0 11.9	\$22.96 \$13.95
HOSPICE	\$1,461,231.69	326	\$4,482.31	10,056	30.8	\$145.31
NON-EMERGENCY TRANS	\$2,245,428.53	147,679	\$15.20	315,124	2.1	\$7.13
NON-PARTICIPATING PROV	\$2,930.29	55	\$53.28	215	3.9	\$13.63
COMPREHENSIVE DAY REHAB	\$0.00	0	\$0.00	0	0.0	\$0.00
DISEASE MANAGEMENT	\$1,237.89	44	\$28.13	81	1.8	\$15.28
BUY-IN PREMIUMS	\$10,794,914.10	79,520 **	\$135.75			
PART-A	\$5,612.20	15	\$374.15			
PART-B	\$10,789,301.90	79,505	\$135.71			
MENTAL HEALTH SERVICES	\$88,335,385.61	35,070 *	\$2,518.83	4,103,282	117.0	\$21.53
PRIVATE HOME ICF/ID	\$413,097.55	63	\$6,557.10	1,916	30.4	\$215.60
ID/DD WAIVER PSYCH REHAB-PRIVATE	\$56,398,295.52 \$6,023,961.54	7,610 6,135	\$7,411.08 \$981.90	2,128,302 279,533	279.7 45.6	\$26.50 \$21.55
CSTAR - PRIVATE	\$1,089,325.46	1,504	\$724.29	79,177	52.6	\$13.76
TARGETED CASE MANAGEMENT	\$3,953,148.95	9,907	\$399.03	457,174	46.2	\$8.65
COMMUNITY SUPPORT WAIVER	\$6,041,642.15	2,562	\$2,358.17	1,092,839	426.6	\$5.53
CERT COMM BEHAV HLTH CLINC	\$14,415,914.44	15,721	\$916.98	64,341	4.1	\$224.05
STATE INSTITUTIONS	\$5,973,572.19	2,734 *	\$2,184.92	107,711	39.4	\$55.46
ICF/INTELLECTUAL DISABILITIES	\$5,028,078.13	226	\$22,248.13	6,892	30.5	\$729.55
MENTAL HOSPITAL PSYCH CARE UNDER AGE 22	\$0.00 \$76,845.74	7	\$0.00	0 281	0.0 40.1	\$0.00 \$273.47
PSYCH CARE UNDER AGE 22 PSYCH REHAB-PUBLIC	\$76,645.74	0	\$10,977.96 \$0.00	0	0.0	\$0.00
CSTAR - PUBLIC	\$0.00	0	\$0.00	0	0.0	\$0.00
TARGETED CASE MANAGEMENT	\$868,648.32	2,501	\$347.32	100,538	40.2	\$8.64
FSD CASE MANAGEMENT	\$0.00	0	\$0.00	0	0.0	\$0.00
EPSDT SERVICES	\$2,416,654.49	1,864 *	\$1,296.49	455,860	244.6	\$5.30
EPSDT SCREENINGS	\$22,201.53	108	\$205.57	489	4.5	\$45.40
EPSDT REFERRAL SERVICES	\$2,394,452.96	1,834	\$1,305.59	455,371	248.3	\$5.26
EPSDT TARGETED CASE MGMT	\$0.00	0	\$0.00	0	0.0	\$0.00
MANAGED CARE PREMIUMS	\$0.00	0 *	\$0.00			

^{*} Unduplicated total.

^{**} Recipients are not added to the total.

ELIGIBILITY CATEGORY: AID TO THE BLIND NUMBER OF ELIGIBLES ENROLLED ON 09/30/18: 1,294

			COST PER	UNITS OF	UNITS PER	COST PER
NURSING FACILITIES	\$67.603.58	RECIPIENTS 18 *	\$3,755.75	SERVICE 179	RECIPIENT 9.9	\$ERVICE \$377.67
NORSING FACILITIES	φ07,003.36	10	φ3,733.73	179	9.9	φ3/1.01
HOSPITALS	\$226,484.45	332 *	\$682.18	2,706	8.2	\$83.70
INPATIENT	\$78,626.84	11	\$7,147.89	145	13.2	\$542.25
OUTPATIENT	\$147,857.61	331	\$446.70	2,561	7.7	\$57.73
DENTAL SERVICES	\$7,351.89	53 *	\$138.71	127	2.4	\$57.89
PHARMACY	\$94,260.47	363 *	\$259.67	3,632	10.0	\$25.95
PART D - COPAYS	\$1,485.27	355 *	\$4.18	2,528	7.1	\$0.59
PHYSICIAN RELATED	\$149,852.33	629 *	\$238.24	9,477	15.1	\$15.81
PHYSICIAN	\$1,386.37	22	\$63.02	37	1.7	\$37.47
CLINIC	\$122,424.93	541	\$226.29	8,787	16.2	\$13.93
FAMILY PLANNING	\$272.43	5	\$54.49	75	15.0	\$3.63
X-RAY AND LAB NURSE PRACTITIONER	\$4,410.78 \$22.04	70 1	\$63.01 \$22.04	254 1	3.6 1.0	\$17.37 \$22.04
PODIATRY	\$22.04 \$1,167.96	35	\$33.37	77	2.2	\$15.17
CRNA SERVICES	\$0.00	0	\$0.00	0	0.0	\$0.00
RURAL HEALTH CLINICS	\$4,226.09	68	\$62.15	91	1.3	\$46.44
CASE MANAGEMENT	\$0.00	0	\$0.00	0	0.0	\$0.00
FED QUALIFIED HEALTH CARE	\$15,527.83	46	\$337.56	134	2.9	\$115.88
PSYCHOLOGIST SERVICES	\$413.90	9	\$45.99	21	2.3	\$19.71
IN-HOME SERVICES	\$747,560.08	608 *	\$1,229.54	182,953	300.9	\$4.09
HOME HEALTH SERVICES	\$527.57	3	\$175.86	17	5.7	\$31.03
ADULT DAY HEALTH CARE AGED AND DISABLED WAIVER	\$15,966.09 \$31,007.60	18 49	\$887.01 \$632.81	6,990 8,496	388.3 173.4	\$2.28 \$3.65
PERSONAL CARE	\$698,223.95	563	\$1,240.18	166,924	296.5	\$4.18
AIDS WAIVER	\$0.00	0	\$0.00	0	0.0	\$0.00
PHYSICAL DISABLED WAIVER	\$0.00	0	\$0.00	0	0.0	\$0.00
INDEPENDENT LIVING WAIVER	\$1,834.87	3	\$611.62	526	175.3	\$3.49
REHAB AND SPECIALTY SERVICES	\$47,547.10	1,368 *	\$34.76	14,653	10.7	\$3.24
AUDIOLOGY SERVICES	\$5.48	1	\$5.48	1	1.0	\$5.48
OPTOMETRIC SERVICES	\$1,772.56	33	\$53.71	81	2.5	\$21.88
DURABLE MEDICAL EQUIPMENT AMBULANCE SERVICES	\$13,254.70	156	\$84.97	10,750	68.9 17.4	\$1.23
REHABILITATION CENTER	\$12,182.53 \$244.05	54 1	\$225.60 \$244.05	938 46	46.0	\$12.99 \$5.31
HOSPICE	\$0.00	0	\$0.00	0	0.0	\$0.00
NON-EMERGENCY TRANS	\$19,957.16	1,362	\$14.65	2,829	2.1	\$7.05
NON-PARTICIPATING PROV	\$113.23	2	\$56.62	7	3.5	\$16.18
COMPREHENSIVE DAY REHAB	\$0.00	0	\$0.00	0	0.0	\$0.00
DISEASE MANAGEMENT	\$17.39	1	\$17.39	1	1.0	\$17.39
BUY-IN PREMIUMS	\$121,814.20	829 **	\$146.94			
PART-A	\$2,152.20	5	\$430.44			
PART-B	\$119,662.00	824	\$145.22			
MENTAL HEALTH SERVICES	\$358,564.45	144 *	\$2,490.03	22,949	159.4	\$15.62
PRIVATE HOME ICF/ID	\$0.00	0	\$0.00	0	0.0	\$0.00
ID/DD WAIVER	\$214,985.41	29	\$7,413.29	9,873	340.5	\$21.78
PSYCH REHAB-PRIVATE	\$33,363.95	24	\$1,390.16	1,055	44.0	\$31.62
CSTAR - PRIVATE TARGETED CASE MANAGEMENT	\$7,867.84	17	\$462.81	596 2,470	35.1 44.9	\$13.20
COMMUNITY SUPPORT WAIVER	\$21,340.80 \$44,022.36	55 22	\$388.01 \$2,001.02	8,793	399.7	\$8.64 \$5.01
CERT COMM BEHAV HLTH CLINC	\$36,984.09	43	\$860.10	162	3.8	\$228.30
STATE INSTITUTIONS	\$2,773.44	8 *	\$346.68	321	40.1	\$8.64
ICF/INTELLECTUAL DISABILITIES	\$0.00	0	\$0.00	0	0.0	\$0.00
MENTAL HOSPITAL	\$0.00	0	\$0.00	0	0.0	\$0.00
PSYCH CARE UNDER AGE 22	\$0.00	0	\$0.00	0	0.0	\$0.00
PSYCH REHAB-PUBLIC CSTAR - PUBLIC	\$0.00	0	\$0.00	0	0.0	\$0.00
TARGETED CASE MANAGEMENT	\$0.00 \$2,773.44	<u> </u>	\$0.00 \$346.68	321	0.0 40.1	\$0.00 \$8.64
FSD CASE MANAGEMENT	\$0.00	0	\$0.00	0	0.0	\$0.04
EPSDT SERVICES	\$564.67	2 *	\$282.34	181	90.5	\$3.12
EPSDT SCREENINGS	\$0.00	0	\$0.00	0	0.0	\$0.00
EPSDT REFERRAL SERVICES	\$564.67	2	\$282.34	181	90.5	\$3.12
EPSDT TARGETED CASE MGMT	\$0.00	0	\$0.00	0	0.0	\$0.00
MANAGED CARE PREMIUMS	\$0.00	0 *	\$0.00			

^{*} Unduplicated total.

^{**} Recipients are not added to the total.

ELIGIBILITY CATEGORY: SPECIFIED LOW-INCOME MEDICARE BENEFICIARY NUMBER OF ELIGIBLES ENROLLED ON 09/30/18:

			COST PER	UNITS OF	UNITS PER	COST PER
NURSING FACILITIES	\$0.00	RECIPIENTS 0 *	RECIPIENT \$0.00	SERVICE 0	RECIPIENT 0.0	SERVICE \$0.00
		·	,			·
HOSPITALS	\$0.00	0 *	\$0.00	0	0.0	\$0.00
INPATIENT OUTPATIENT	\$0.00 \$0.00	0	\$0.00 \$0.00	0	0.0	\$0.00 \$0.00
						·
DENTAL SERVICES	\$0.00	0 *	\$0.00	0	0.0	\$0.00
PHARMACY	\$0.00	0 *	\$0.00	0	0.0	\$0.00
PART D - COPAYS	\$0.00	0 *	\$0.00	0	0.0	\$0.00
PHYSICIAN RELATED	\$0.00	0 *	\$0.00	0	0.0	\$0.00
PHYSICIAN	\$0.00	0	\$0.00 \$0.00	0	0.0	\$0.00
CLINIC FAMILY PLANNING	\$0.00 \$0.00	0	\$0.00	0	0.0	\$0.00 \$0.00
X-RAY AND LAB	\$0.00	0	\$0.00	0	0.0	\$0.00
NURSE PRACTITIONER	\$0.00	0	\$0.00	0	0.0	\$0.00
PODIATRY CRNA SERVICES	\$0.00	0	\$0.00	0	0.0	\$0.00
RURAL HEALTH CLINICS	\$0.00 \$0.00	0	\$0.00 \$0.00	0	0.0	\$0.00 \$0.00
CASE MANAGEMENT	\$0.00	0	\$0.00	0	0.0	\$0.00
FED QUALIFIED HEALTH CARE	\$0.00	0	\$0.00	0	0.0	\$0.00
PSYCHOLOGIST SERVICES	\$0.00	0	\$0.00	0	0.0	\$0.00
IN-HOME SERVICES	\$0.00	0 *	\$0.00	0	0.0	\$0.00
HOME HEALTH SERVICES	\$0.00	0	\$0.00	0	0.0	\$0.00
ADULT DAY HEALTH CARE AGED AND DISABLED WAIVER	\$0.00 \$0.00	0	\$0.00 \$0.00	0	0.0	\$0.00 \$0.00
PERSONAL CARE	\$0.00	0	\$0.00	0	0.0	\$0.00
AIDS WAIVER	\$0.00	0	\$0.00	0	0.0	\$0.00
PHYSICAL DISABLED WAIVER	\$0.00	0	\$0.00	0	0.0	\$0.00
INDEPENDENT LIVING WAIVER	\$0.00	0	\$0.00	0	0.0	\$0.00
REHAB AND SPECIALTY SERVICES	\$0.00	0 *	\$0.00	0	0.0	\$0.00
AUDIOLOGY SERVICES	\$0.00	0	\$0.00	0	0.0	\$0.00
OPTOMETRIC SERVICES	\$0.00	0	\$0.00	0	0.0	\$0.00
DURABLE MEDICAL EQUIPMENT AMBULANCE SERVICES	\$0.00 \$0.00	0	\$0.00 \$0.00	0	0.0	\$0.00 \$0.00
REHABILITATION CENTER	\$0.00	0	\$0.00	0	0.0	\$0.00
HOSPICE	\$0.00	0	\$0.00	0	0.0	\$0.00
NON-EMERGENCY TRANS	\$0.00	0	\$0.00	0	0.0	\$0.00
NON-PARTICIPATING PROV COMPREHENSIVE DAY REHAB	\$0.00 \$0.00	0	\$0.00 \$0.00	0	0.0	\$0.00 \$0.00
DISEASE MANAGEMENT	\$0.00	0	\$0.00	0	0.0	\$0.00
						,
BUY-IN PREMIUMS	\$1,148,866.10	7,836 **	\$146.61			
PART-A PART-B	\$13,005.20 \$1,135,860.90	7,805	\$419.52 \$145.53			
MENTAL HEALTH SERVICES	\$0.00	0 *	\$0.00	0	0.0	\$0.00
PRIVATE HOME ICF/ID ID/DD WAIVER	\$0.00 \$0.00	0	\$0.00 \$0.00	0	0.0	\$0.00 \$0.00
PSYCH REHAB-PRIVATE	\$0.00	0	\$0.00	0	0.0	\$0.00
CSTAR - PRIVATE	\$0.00	0	\$0.00	0	0.0	\$0.00
TARGETED CASE MANAGEMENT	\$0.00	0	\$0.00	0	0.0	\$0.00
COMMUNITY SUPPORT WAIVER CERT COMM BEHAV HLTH CLINC	\$0.00 \$0.00	0	\$0.00 \$0.00	0	0.0	\$0.00 \$0.00
	ψ0.00	Ů	\$0.00	ű	0.0	ψ0.00
STATE INSTITUTIONS	\$0.00	0 *	\$0.00	0	0.0	\$0.00
ICF/INTELLECTUAL DISABILITIES MENTAL HOSPITAL	\$0.00 \$0.00	0	\$0.00 \$0.00	0	0.0	\$0.00 \$0.00
PSYCH CARE UNDER AGE 22	\$0.00	0	\$0.00	0	0.0	\$0.00
PSYCH REHAB-PUBLIC	\$0.00	0	\$0.00	0	0.0	\$0.00
CSTAR - PUBLIC	\$0.00	0	\$0.00	0	0.0	\$0.00
TARGETED CASE MANAGEMENT FSD CASE MANAGEMENT	\$0.00 \$0.00	0	\$0.00 \$0.00	0	0.0	\$0.00 \$0.00
I OD OAGE IVIAIVAGEIVIENT	φυ.υυ	U	φυ.υυ	0	0.0	φυ.υυ
EPSDT SERVICES	\$0.00	0 *	\$0.00	0	0.0	\$0.00
EPSDT SCREENINGS EPSDT REFERRAL SERVICES	\$0.00	0	\$0.00	0	0.0	\$0.00
EDSILI DEFERDRAL SERVICES	\$0.00	0	\$0.00 \$0.00	0	0.0	\$0.00 \$0.00
	K(111111			U	0.0	φυ.υυ
EPSDT TARGETED CASE MGMT	\$0.00	U	40.00			
	\$0.00	0 *	\$0.00			

^{*} Unduplicated total. ** Recipients are not added to the total.

Note: SLMB Recipients do not receive MO HealthNet benefits. They only receive payment for Part A and B Medicare premiums.

ELIGIBILITY CATEGORY: MO HEALTHNET FOR PREGNANT WOMEN (MAF INCOME LIMIT)

NUMBER OF ELIGIBLES ENROLLED ON 09/30/18: 9,362

			COST PER	UNITS OF	UNITS PER	COST PER
	EXPENDITURES	RECIPIENTS	RECIPIENT	SERVICE	RECIPIENT	SERVICE
NURSING FACILITIES	\$3,860.74	1 *	\$3,860.74	4	4.0	\$965.19
HOSPITALS	\$886.563.51	1.900 *	\$466.61	11,301	6.0	\$78.45
INPATIENT	\$383,351.99	127	\$3.018.52	545	4.3	\$703.40
OUTPATIENT	\$503,211.52	1,840	\$273.48	10,756	5.9	\$46.78
				·		·
DENTAL SERVICES	\$444.94	4 *	\$111.24	9	2.3	\$49.44
PHARMACY	\$830,197.82	3,936 *	\$210.92	8,829	2.2	\$94.03
THAMBO	ψοσο, 107.02	3,300	Ψ210.02	0,023	Σ.Σ	ψ54.00
PART D - COPAYS	\$33.39	17 *	\$1.96	40	2.4	\$0.83
DUVCICIAN DEL ATED	¢400,004,00	0.000 *	#040.00	00.000	40.4	#00.00
PHYSICIAN RELATED PHYSICIAN	\$486,004.32 \$8,412.54	2,008 * 37	\$242.03 \$227.37	20,306 58	10.1 1.6	\$23.93 \$145.04
CLINIC	\$226,116.19	1.046	\$216.17	17,091	16.3	\$13.23
FAMILY PLANNING	\$100.252.98	509	\$196.96	984	1.9	\$101.88
X-RAY AND LAB	\$29,093.21	253	\$114.99	1,082	4.3	\$26.89
NURSE PRACTITIONER	\$0.00	0	\$0.00	0	0.0	\$0.00
PODIATRY	\$0.00	0	\$0.00	0	0.0	\$0.00
CRNA SERVICES	\$0.00	0	\$0.00	0	0.0	\$0.00
RURAL HEALTH CLINICS	\$19,488.56	133	\$146.53	164	1.2	\$118.83
CASE MANAGEMENT	\$2,236.90	46	\$48.63	47	1.0	\$47.59
FED QUALIFIED HEALTH CARE PSYCHOLOGIST SERVICES	\$100,262.69 \$141.25	354 5	\$283.23 \$28.25	874 6	2.5 1.2	\$114.72 \$23.54
FSTUROLUGIST SERVICES	\$141.25	5	\$28.25	6	1.2	\$23.54
IN-HOME SERVICES	\$19,169.88	16 *	\$1,198.12	4,640	290.0	\$4.13
HOME HEALTH SERVICES	\$415.41	1	\$415.41	59	59.0	\$7.04
ADULT DAY HEALTH CARE	\$297.70	1	\$297.70	130	130.0	\$2.29
AGED AND DISABLED WAIVER	\$0.00	0	\$0.00	0	0.0	\$0.00
PERSONAL CARE	\$18,456.77	14	\$1,318.34	4,451	317.9	\$4.15
AIDS WAIVER	\$0.00	0	\$0.00	0	0.0	\$0.00
PHYSICAL DISABLED WAIVER INDEPENDENT LIVING WAIVER	\$0.00 \$0.00	0	\$0.00 \$0.00	0	0.0	\$0.00 \$0.00
INDEFENDENT LIVING WAIVER	\$0.00	-	φυ.υυ	U	0.0	φ0.00
REHAB AND SPECIALTY SERVICES	\$41,604.63	9,596 *	\$4.34	17,991	1.9	\$2.31
AUDIOLOGY SERVICES	\$0.00	0	\$0.00	0	0.0	\$0.00
OPTOMETRIC SERVICES	\$491.00	7	\$70.14	22	3.1	\$22.32
DURABLE MEDICAL EQUIPMENT	\$207.66	3	\$69.22	3	1.0	\$69.22
AMBULANCE SERVICES	\$38,423.85	54	\$711.55	1,033	19.1	\$37.20
REHABILITATION CENTER HOSPICE	\$0.00 \$0.00	0	\$0.00 \$0.00	0	0.0	\$0.00 \$0.00
NON-EMERGENCY TRANS	\$2.403.30	9,583	\$0.00 \$0.25	16,922	1.8	
NON-PARTICIPATING PROV	\$0.00	9,363	\$0.00	10,922	0.0	\$0.00
COMPREHENSIVE DAY REHAB	\$0.00	0	\$0.00	0	0.0	\$0.00
DISEASE MANAGEMENT	\$78.82	10	\$7.88	11	1.1	\$7.17
BUY-IN PREMIUMS	\$0.00	0 **	\$0.00			
PART-A	\$0.00	0	\$0.00			
PART-B	\$0.00	0	\$0.00			
MENTAL HEALTH SERVICES	\$250,287.61	338 *	\$740.50	9,154	27.1	\$27.34
PRIVATE HOME ICF/ID	\$0.00	0	\$0.00	0	0.0	\$0.00
ID/DD WAIVER	\$117.48	1	\$117.48	22	22.0	\$5.34
PSYCH REHAB-PRIVATE	\$26,683.46	33	\$808.59	493	14.9	\$54.12
CSTAR - PRIVATE	\$86,538.67	152	\$569.33	7,546	49.6	\$11.47
TARGETED CASE MANAGEMENT	\$4,372.92	11	\$397.54	494	44.9	\$8.85
COMMUNITY SUPPORT WAIVER	\$0.00	0	\$0.00	0	0.0	\$0.00
CERT COMM BEHAV HLTH CLINC	\$132,575.08	153	\$866.50	599	3.9	\$221.33
STATE INSTITUTIONS	\$51.84	1 *	\$51.84	6	6.0	\$8.64
ICF/INTELLECTUAL DISABILITIES	\$0.00	0	\$0.00	0	0.0	\$0.00
MENTAL HOSPITAL	\$0.00	0	\$0.00	0	0.0	\$0.00
PSYCH CARE UNDER AGE 22	\$0.00	0	\$0.00	0	0.0	\$0.00
PSYCH REHAB-PUBLIC	\$0.00	0	\$0.00	0	0.0	\$0.00
CSTAR - PUBLIC	\$0.00	0	\$0.00	0	0.0	\$0.00
TARGETED CASE MANAGEMENT FSD CASE MANAGEMENT	\$51.84 \$0.00	0	\$51.84 \$0.00	6	6.0	\$8.64 \$0.00
TOD GAGE WANAGEMENT	φυ.υυ	U	φυ.υυ	0	0.0	φυ.υυ
EPSDT SERVICES	\$19,967.06	133 *	\$150.13	1,141	8.6	\$17.50
EPSDT SCREENINGS	\$0.00	0	\$0.00	0	0.0	\$0.00
EPSDT REFERRAL SERVICES	\$19,967.06	133	\$150.13	1,141	8.6	\$17.50
EPSDT TARGETED CASE MGMT	\$0.00	0	\$0.00	0	0.0	\$0.00
MANAGED CARE PREMIUMS	\$4,516,451.26	8,883 *	\$508.44			
MANAGED CARE FREINIUNG	φ4,510,451.20	0,003	φουδ.44			
TOTAL	\$7,054,637.00	10,386 *	\$679.24			

^{*} Unduplicated total.

^{**} Recipients are not added to the total.

ELIGIBILITY CATEGORY: BLIND PENSION
NUMBER OF ELIGIBLES ENROLLED ON 09/30/18: 2,624

			COST PER	UNITS OF	UNITS PER	COST PER
	EXPENDITURES	RECIPIENTS	RECIPIENT	SERVICE	RECIPIENT	SERVICE
NURSING FACILITIES	\$74,809.85	30 *	\$2,493.66	252	8.4	\$296.86
HOSPITALS	\$130,943.37	549 *	\$238.51	10,088	18.4	\$12.98
INPATIENT	\$14,019.73	4	\$3,504.93	19	4.8	\$737.88
OUTPATIENT	\$116,923.64	548	\$213.36	10,069	18.4	\$11.61
	#5.550.04	0.4 *	Фо. 1.00	400	4.0	A 55 50
DENTAL SERVICES	\$5,552.61	61 *	\$91.03	100	1.6	\$55.53
PHARMACY	\$274,825.83	1,326 *	\$207.26	11,977	9.0	\$22.95
				,-		
PART D - COPAYS	\$0.00	0 *	\$0.00	0	0.0	\$0.00
PHYSICIAN RELATED	\$198,678.85	1,168 *	\$170.10	17,894	15.3	\$11.10
PHYSICIAN	\$4,695.39	28	\$167.69	71	2.5	\$66.13
CLINIC	\$161,699.23	1,013	\$159.62	16,732	16.5	\$9.66
FAMILY PLANNING	\$431.95	7	\$61.71	10	1.4	\$43.20
X-RAY AND LAB	\$3,569.61	110	\$32.45	568	5.2	\$6.28
NURSE PRACTITIONER PODIATRY	\$0.00 \$2.372.17	0 79	\$0.00 \$30.03	0 146	0.0 1.8	\$0.00 \$16.25
CRNA SERVICES	\$0.00	0	\$0.00	0	0.0	\$0.00
RURAL HEALTH CLINICS	\$7,443.62	125	\$59.55	161	1.3	\$46.23
CASE MANAGEMENT	\$0.00	0	\$0.00	0	0.0	\$0.00
FED QUALIFIED HEALTH CARE	\$17,490.59 \$076.30	57	\$306.85 \$40.69	158	2.8	\$110.70 \$20.24
PSYCHOLOGIST SERVICES	\$976.29	24	\$40.68	48	2.0	\$20.34
IN-HOME SERVICES	\$1,117,927.26	925 *	\$1,208.57	261,336	282.5	\$4.28
HOME HEALTH SERVICES	\$2,116.05	2	\$1,058.03	117	58.5	\$18.09
ADULT DAY HEALTH CARE	\$0.00	0	\$0.00	0	0.0	\$0.00
AGED AND DISABLED WAIVER	\$882.61	5	\$176.52	205	41.0	\$4.31
PERSONAL CARE AIDS WAIVER	\$1,093,992.71 \$0.00	888	\$1,231.97 \$0.00	258,334 0	290.9 0.0	\$4.23 \$0.00
PHYSICAL DISABLED WAIVER	\$20,935.89	1	\$20,935.89	2,680	2,680.0	\$7.81
INDEPENDENT LIVING WAIVER	\$0.00	0	\$0.00	0	0.0	\$0.00
			•			• • • • •
REHAB AND SPECIALTY SERVICES AUDIOLOGY SERVICES	\$36,124.86 \$11.77	372 *	\$97.11 \$2.94	22,309	60.0	\$1.62
OPTOMETRIC SERVICES	\$2,239.63	<u>4</u> 54	\$41.47	6 106	1.5 2.0	\$1.96 \$21.13
DURABLE MEDICAL EQUIPMENT	\$19,311.23	271	\$71.26	20,878	77.0	\$0.92
AMBULANCE SERVICES	\$9,930.93	64	\$155.17	1,238	19.3	\$8.02
REHABILITATION CENTER	\$167.64	1	\$167.64	32	32.0	\$5.24
HOSPICE NON-EMERGENCY TRANS	\$4,283.66 \$0.00	2	\$2,141.83 \$0.00	39	19.5	\$109.84 \$0.00
NON-PARTICIPATING PROV	\$180.00	0	\$0.00 \$180.00	0 10	0.0 10.0	\$0.00 \$18.00
COMPREHENSIVE DAY REHAB	\$0.00	0	\$0.00	0	0.0	\$0.00
DISEASE MANAGEMENT	\$0.00	0	\$0.00	0	0.0	\$0.00
	^					
BUY-IN PREMIUMS	\$0.00	0 **	\$0.00			
PART-A PART-B	\$0.00 \$0.00	0	\$0.00 \$0.00			
TARTE	φο.σσ	Ů	φυ.υυ			
MENTAL HEALTH SERVICES	\$1,551.93	9 *	\$172.44	281	31.2	\$5.52
PRIVATE HOME ICF/ID	\$0.00	0	\$0.00	0	0.0	\$0.00
ID/DD WAIVER PSYCH REHAB-PRIVATE	\$1,004.99	1	\$1,004.99	181	181.0	\$5.55 \$0.00
CSTAR - PRIVATE	\$0.00 \$439.72	0	\$0.00 \$439.72	0	0.0 3.0	\$0.00 \$146.57
TARGETED CASE MANAGEMENT	\$864.00	7	\$123.43	100	14.3	\$8.64
COMMUNITY SUPPORT WAIVER	\$0.00	0	\$0.00	0	0.0	\$0.00
CERT COMM BEHAV HLTH CLINC	-\$756.78	0	\$0.00	-3	0.0	-\$252.26
STATE INSTITUTIONS	\$1,252.80	5 *	\$250.56	145	29.0	\$8.64
ICF/INTELLECTUAL DISABILITIES	\$1,252.80	0	\$250.56	0	29.0	\$8.64 \$0.00
MENTAL HOSPITAL	\$0.00	0	\$0.00	0	0.0	\$0.00
PSYCH CARE UNDER AGE 22	\$0.00	0	\$0.00	0	0.0	\$0.00
PSYCH REHAB-PUBLIC	\$0.00	0	\$0.00	0	0.0	\$0.00
CSTAR - PUBLIC TARGETED CASE MANAGEMENT	\$0.00 \$1,252.80	<u>0</u> 5	\$0.00 \$250.56	0 145	0.0 29.0	\$0.00 \$8.64
FSD CASE MANAGEMENT	\$1,252.60	0	\$250.56	0	0.0	\$0.00
	+3.00		40.00			·
EPSDT SERVICES	\$145.50	2 *	\$72.75	25	12.5	\$5.82
EPSDT SCREENINGS	\$0.00	0	\$0.00	0	0.0	\$0.00
EPSDT REFERRAL SERVICES EPSDT TARGETED CASE MGMT	\$145.50 \$0.00	2 0	\$72.75 \$0.00	25 0	12.5 0.0	\$5.82 \$0.00
EL GET TANGETED GAGE MIGNIT	φυ.υυ	U	φυ.υυ	0	0.0	φυ.υυ
MANAGED CARE PREMIUMS	\$0.00	0 *	\$0.00			
	A - · · · -					
TOTAL	\$1,841,812.86	2,039 *	\$903.29			

^{*} Unduplicated total.

^{**} Recipients are not added to the total.

ELIGIBILITY CATEGORY: FOSTER CARE

NUMBER OF ELIGIBLES ENROLLED ON 09/30/18: 21,838

			COST PER	UNITS OF	UNITS PER	COST PER
	EXPENDITURES	RECIPIENTS	RECIPIENT	SERVICE	RECIPIENT	SERVICE
NURSING FACILITIES	\$0.00	0 *	\$0.00	0	0.0	\$0.00
HOSPITALS	\$813.650.84	770 *	\$1,056.69	4,143	5.4	\$196.39
INPATIENT	\$645,688.99	124	\$5,207.17	1,013	8.2	\$637.40
OUTPATIENT	\$167,961.85	666	\$252.19	3,130	4.7	\$53.66
DENITAL OFFICE	#0.004.00	70 *	£400.00	200	4.4	#00.04
DENTAL SERVICES	\$8,964.26	73 *	\$122.80	320	4.4	\$28.01
PHARMACY	\$2,351,826.01	8,027 *	\$292.99	20,568	2.6	\$114.34
PART D - COPAYS	\$10.45	2 *	\$5.23	14	7.0	\$0.75
PHYSICIAN RELATED	\$228,655.87	1.244 *	\$183.81	7,502	6.0	\$30.48
PHYSICIAN	\$604.97	10	\$60.50	10	1.0	\$60.50
CLINIC	\$63,366.87	377	\$168.08	4,885	13.0	\$12.97
FAMILY PLANNING	\$24,887.41	328	\$75.88	478	1.5	\$52.07
X-RAY AND LAB	\$4,322.18	33	\$130.98	97	2.9	\$44.56
NURSE PRACTITIONER PODIATRY	\$0.00 \$340.52	<u>0</u> 5	\$0.00 \$68.10	0 8	0.0 1.6	\$0.00 \$42.57
CRNA SERVICES	\$0.00	0	\$0.00	0	0.0	\$0.00
RURAL HEALTH CLINICS	\$26,100.17	163	\$160.12	190	1.2	\$137.37
CASE MANAGEMENT	\$0.00	0	\$0.00	0	0.0	\$0.00
FED QUALIFIED HEALTH CARE	\$31,319.63	122	\$256.72	399	3.3	\$78.50
PSYCHOLOGIST SERVICES	\$77,714.12	362	\$214.68	1,435	4.0	\$54.16
IN-HOME SERVICES	\$12,711.72	1 *	\$12,711.72	1,636	1,636.0	\$7.77
HOME HEALTH SERVICES	\$0.00	0	\$0.00	0	0.0	\$0.00
ADULT DAY HEALTH CARE	\$0.00	0	\$0.00	0	0.0	\$0.00
AGED AND DISABLED WAIVER	\$0.00	0	\$0.00	0	0.0	\$0.00
PERSONAL CARE	\$0.00	0	\$0.00	0	0.0	\$0.00
AIDS WAIVER PHYSICAL DISABLED WAIVER	\$0.00 \$12,711.72	0	\$0.00 \$12,711.72	0 1,636	0.0 1,636.0	\$0.00 \$7.77
INDEPENDENT LIVING WAIVER	\$0.00	0	\$0.00	1,030	0.0	\$0.00
	ψ0.00	Ů	ψ0.00	Ů	0.0	ψο.σσ
REHAB AND SPECIALTY SERVICES	\$63,760.59	22,046 *	\$2.89	25,638	1.2	\$2.49
AUDIOLOGY SERVICES	\$0.00	0	\$0.00	0	0.0	\$0.00
OPTOMETRIC SERVICES	\$5,095.32	73	\$69.80	249	3.4	\$20.46
DURABLE MEDICAL EQUIPMENT AMBULANCE SERVICES	\$42,376.14 \$13,430.75	40 9	\$1,059.40 \$1,492.31	811 597	20.3 66.3	\$52.25 \$22.50
REHABILITATION CENTER	\$700.00	4	\$175.00	70	17.5	\$10.00
HOSPICE	\$0.00	0	\$0.00	0	0.0	\$0.00
NON-EMERGENCY TRANS	\$2,124.82	22,042	\$0.10	23,909	1.1	\$0.09
NON-PARTICIPATING PROV	\$0.00	0	\$0.00	0	0.0	\$0.00
COMPREHENSIVE DAY REHAB DISEASE MANAGEMENT	\$0.00 \$33.56	0 2	\$0.00 \$16.78	0	0.0 1.0	\$0.00 \$16.78
DISEASE MANAGEMENT	\$33.30	2	\$10.70	۷	1.0	\$10.70
BUY-IN PREMIUMS	\$0.00	0 **	\$0.00			
PART-A	\$0.00	0	\$0.00			
PART-B	\$0.00	0	\$0.00			
MENTAL LIE ALTIL CEDVICES	₽4 044 07C 07	4 000 *	COO4 04	50.400	20.0	COE 45
PRIVATE HOME ICF/ID	\$1,311,076.87 \$0.00	1,630 *	\$804.34 \$0.00	52,138 0	32.0 0.0	\$25.15 \$0.00
ID/DD WAIVER	\$102,158.30	46	\$2,220.83	7,180	156.1	\$14.23
PSYCH REHAB-PRIVATE	\$177,442.13	201	\$882.80	3,801	18.9	\$46.68
CSTAR - PRIVATE	\$37,449.98	21	\$1,783.33	2,458	117.1	\$15.24
TARGETED CASE MANAGEMENT	\$98,341.81	358	\$274.70	11,347	31.7	\$8.67
COMMUNITY SUPPORT WAIVER CERT COMM BEHAV HLTH CLINC	\$102,989.83 \$792,694.82	54 1,085	\$1,907.22 \$730.59	23,954 3,398	443.6 3.1	\$4.30 \$233.28
OEIVI GOIMM BETIAV TIETIT GEIIVO	ψ1 32,034.02	1,000	ψ100.00	3,330	0.1	Ψ200.20
STATE INSTITUTIONS	\$2,197,089.73	675 *	\$3,254.95	21,986	32.6	\$99.93
ICF/INTELLECTUAL DISABILITIES	\$0.00	0	\$0.00	0	0.0	\$0.00
MENTAL HOSPITAL PSYCH CARE UNDER AGE 22	\$0.00 \$50.120.70	0	\$0.00	0	0.0	\$0.00 \$576.10
PSYCH CARE UNDER AGE 22 PSYCH REHAB-PUBLIC	\$50,120.70 \$0.00	3 0	\$16,706.90 \$0.00	87 0	29.0 0.0	\$576.10 \$0.00
CSTAR - PUBLIC	\$0.00	0	\$0.00	0	0.0	\$0.00
TARGETED CASE MANAGEMENT	\$31,864.32	124	\$256.97	3,688	29.7	\$8.64
FSD CASE MANAGEMENT	\$2,115,104.71	555	\$3,811.00	18,211	32.8	\$116.14
EDENT SERVICES	¢4.450.005.50	0.000 *	# 044.07	407.057	00.4	040.71
EPSDT SERVICES EPSDT SCREENINGS	\$1,152,625.56 \$19,046.02	3,663 * 87	\$314.67 \$218.92	107,657 392	29.4 4.5	\$10.71 \$48.59
EPSDT REFERRAL SERVICES	\$1,135,889.54	3,626	\$313.26	107,286	29.6	\$46.59 \$10.59
EPSDT TARGETED CASE MGMT	-\$2,310.00	1	-\$2,310.00	-21	-21.0	-\$110.00
MANAGED CARE PREMIUMS	\$5,159,021.42	20,536 *	\$251.22			
TOTAL	\$13 200 202 22	22.266 *	\$594.63			
IOTAL	\$13,299,393.32	22,366 *	გეყ4.b3			

^{*} Unduplicated total.

^{**} Recipients are not added to the total.

ELIGIBILITY CATEGORY: CHILD WELFARE SERVICES NUMBER OF ELIGIBLES ENROLLED ON 09/30/18: 201

			COST PER	UNITS OF	UNITS PER	COST PER
NUIDONIO EAQUITIEO	EXPENDITURES	RECIPIENTS	RECIPIENT	SERVICE	RECIPIENT	SERVICE
NURSING FACILITIES	\$0.00	0 *	\$0.00	0	0.0	\$0.00
HOSPITALS	\$24,595.03	17 *	\$1,446.77	79	4.7	\$311.33
INPATIENT	\$21,894.41	6	\$3,649.07	43	7.2	\$509.17
OUTPATIENT	\$2,700.62	12	\$225.05	36	3.0	\$75.02
DENTAL SERVICES	\$61.23	1 *	\$61.23	2	2.0	\$30.62
PHARMACY	\$8,878.87	65 *	\$136.60	150	2.3	\$59.19
PART D - COPAYS	\$0.00	0 *	\$0.00	0	0.0	\$0.00
PHYSICIAN RELATED	\$2,866.14	21 *	\$136.48	45	2.1	\$63.69
PHYSICIAN	\$0.00	0	\$0.00	0	0.0	\$0.00
CLINIC	\$504.88	13	\$38.84	10	0.8	\$50.49
FAMILY PLANNING	\$1,067.95	3	\$355.98	2	0.7	\$533.98
X-RAY AND LAB	\$0.00	0	\$0.00	0	0.0	\$0.00
NURSE PRACTITIONER PODIATRY	\$0.00 \$0.00	0	\$0.00 \$0.00	0	0.0	\$0.00 \$0.00
CRNA SERVICES	\$0.00	0	\$0.00	0	0.0	\$0.00
RURAL HEALTH CLINICS	-\$786.30	1	-\$786.30	-10	-10.0	-\$78.63
CASE MANAGEMENT	\$0.00	0	\$0.00	0	0.0	\$0.00
FED QUALIFIED HEALTH CARE	\$0.00	0	\$0.00	0	0.0	\$0.00
PSYCHOLOGIST SERVICES	\$2,079.61	6	\$346.60	43	7.2	\$48.36
IN-HOME SERVICES	\$0.00	0 *	\$0.00	0	0.0	\$0.00
HOME HEALTH SERVICES	\$0.00	0	\$0.00	0	0.0	\$0.00
ADULT DAY HEALTH CARE AGED AND DISABLED WAIVER	\$0.00 \$0.00	0	\$0.00 \$0.00	0	0.0	\$0.00 \$0.00
PERSONAL CARE	\$0.00	0	\$0.00	0	0.0	\$0.00
AIDS WAIVER	\$0.00	0	\$0.00	0	0.0	\$0.00
PHYSICAL DISABLED WAIVER	\$0.00	0	\$0.00	0	0.0	\$0.00
INDEPENDENT LIVING WAIVER	\$0.00	0	\$0.00	0	0.0	\$0.00
REHAB AND SPECIALTY SERVICES	\$0.00	0 *	\$0.00	0	0.0	\$0.00
AUDIOLOGY SERVICES	\$0.00	0	\$0.00	0	0.0	\$0.00
OPTOMETRIC SERVICES	\$0.00	0	\$0.00	0	0.0	\$0.00
DURABLE MEDICAL EQUIPMENT AMBULANCE SERVICES	\$0.00 \$0.00	0	\$0.00 \$0.00	0	0.0	\$0.00 \$0.00
REHABILITATION CENTER	\$0.00	0	\$0.00	0	0.0	\$0.00
HOSPICE	\$0.00	0	\$0.00	0	0.0	
NON-EMERGENCY TRANS	\$0.00	0	\$0.00	0		+
NON-PARTICIPATING PROV	\$0.00	0	\$0.00	0	0.0	\$0.00
COMPREHENSIVE DAY REHAB	\$0.00	0	\$0.00	0	0.0	\$0.00
DISEASE MANAGEMENT	\$0.00	0	\$0.00	0	0.0	\$0.00
BUY-IN PREMIUMS	\$0.00	0 **	\$0.00			
PART-A	\$0.00	0	\$0.00			
PART-B	\$0.00	0	\$0.00			
MENTAL HEALTH SERVICES	\$3,378.33	6 *	\$563.06	-300	-50.0	\$0.00
PRIVATE HOME ICF/ID	\$0.00	0	\$0.00	0	0.0	\$0.00
ID/DD WAIVER	\$0.00	0	\$0.00	0	0.0	\$0.00
PSYCH REHAB-PRIVATE	\$0.00	0	\$0.00	0	0.0	\$0.00
CSTAR - PRIVATE TARGETED CASE MANAGEMENT	\$0.00 \$1,434.24	0	\$0.00 \$1,434.24	0 166	0.0 166.0	\$0.00
COMMUNITY SUPPORT WAIVER	-\$1,592.40	0	\$0.00	-480	0.0	\$8.64 -\$3.32
CERT COMM BEHAV HLTH CLINC	\$3,536.49	5	\$707.30	14	2.8	\$252.61
STATE INSTITUTIONS	\$25,582.40	7 *	\$3,654.63	99	14.1	\$258.41
ICF/INTELLECTUAL DISABILITIES	\$0.00	0	\$0.00	0	0.0	\$0.00
MENTAL HOSPITAL	\$0.00	0	\$0.00	0	0.0	\$0.00
PSYCH CARE UNDER AGE 22	\$0.00	0	\$0.00	0	0.0	\$0.00
PSYCH REHAB-PUBLIC	\$0.00	0	\$0.00	0	0.0	\$0.00
CSTAR - PUBLIC TARGETED CASE MANAGEMENT	\$0.00 -\$259.20	0	\$0.00 \$0.00	0 -30	0.0	\$0.00 -\$8.64
FSD CASE MANAGEMENT	\$25,841.60	7	\$3,691.66	129	18.4	\$200.32
EPSDT SERVICES	\$7,996.15	38 *	\$210.43	581	15.3	\$13.76
EPSDT SCREENINGS	\$136.25	3	\$45.42	1	0.3	\$136.25
EPSDT REFERRAL SERVICES	\$7,859.90	37	\$212.43	580	15.7	\$13.55
EPSDT TARGETED CASE MGMT	\$0.00	0	\$0.00	0	0.0	\$0.00
MANAGED CARE PREMIUMS	\$42,951.05	179 *	\$239.95			
	·					
TOTAL	\$116,309.20	221 *	\$526.29			

^{*} Unduplicated total.

^{**} Recipients are not added to the total.

ELIGIBILITY CATEGORY: REFUGEE

NUMBER OF ELIGIBLES ENROLLED ON 09/30/18: 19

			COST PER	UNITS OF	UNITS PER	COST PER
	EXPENDITURES	RECIPIENTS	RECIPIENT	SERVICE	RECIPIENT	SERVICE
NURSING FACILITIES	\$0.00	0 *	\$0.00	0	0.0	\$0.00
HOSPITALS	\$433.96	4 *	\$108.49	4	1.0	\$108.49
INPATIENT	\$0.00	0	\$0.00	0	0.0	\$0.00
OUTPATIENT	\$433.96	4	\$108.49	4	1.0	\$108.49
DENTAL SERVICES	\$0.00	0 *	\$0.00	0	0.0	\$0.00
PHARMACY	\$1,526.23	10 *	\$152.62	29	2.9	\$52.63
PART D - COPAYS	\$0.00	0 *	\$0.00	0	0.0	\$0.00
PHYSICIAN RELATED	\$756.07	9 *	\$84.01	27	3.0	\$28.00
PHYSICIAN	\$0.00	0	\$0.00	0	0.0	\$0.00
CLINIC	\$238.47	3	\$79.49	16	5.3	\$14.90
FAMILY PLANNING X-RAY AND LAB	\$0.00 \$237.00	0 3	\$0.00 \$79.00	0	0.0 1.0	\$0.00 \$79.00
NURSE PRACTITIONER	\$237.00	0	\$0.00		0.0	\$0.00
PODIATRY	\$0.00	0	\$0.00	0	0.0	\$0.00
CRNA SERVICES	\$0.00	0	\$0.00	0	0.0	\$0.00
RURAL HEALTH CLINICS	\$0.00	0	\$0.00	0	0.0	\$0.00
CASE MANAGEMENT	\$0.00	0	\$0.00	0	0.0	\$0.00
FED QUALIFIED HEALTH CARE	\$280.60	3	\$93.53	8	2.7	\$35.08
PSYCHOLOGIST SERVICES	\$0.00	0	\$0.00	0	0.0	\$0.00
IN-HOME SERVICES	\$0.00	0 *	\$0.00	0	0.0	\$0.00
HOME HEALTH SERVICES	\$0.00	0	\$0.00	0	0.0	\$0.00
ADULT DAY HEALTH CARE	\$0.00	0	\$0.00	0	0.0	\$0.00
AGED AND DISABLED WAIVER PERSONAL CARE	\$0.00	0	\$0.00 \$0.00	0	0.0	\$0.00
AIDS WAIVER	\$0.00 \$0.00	0	\$0.00	0	0.0	\$0.00 \$0.00
PHYSICAL DISABLED WAIVER	\$0.00	0	\$0.00	0	0.0	\$0.00
INDEPENDENT LIVING WAIVER	\$0.00	0	\$0.00	0	0.0	\$0.00
REHAB AND SPECIALTY SERVICES	\$0.94	47 *	\$0.02	47	1.0	\$0.02
AUDIOLOGY SERVICES	\$0.00	0	\$0.00	0	0.0	\$0.00
OPTOMETRIC SERVICES	\$0.00	0	\$0.00	0	0.0	\$0.00
DURABLE MEDICAL EQUIPMENT	\$0.00	0	\$0.00	0	0.0	\$0.00
AMBULANCE SERVICES	\$0.00	0	\$0.00	0	0.0	\$0.00
REHABILITATION CENTER	\$0.00	0	\$0.00	0	0.0	\$0.00
HOSPICE NON-EMERGENCY TRANS	\$0.00 \$0.94	0	\$0.00 \$0.02	0 47	0.0 1.0	
NON-PARTICIPATING PROV	\$0.94	47 0	\$0.02	0	0.0	
COMPREHENSIVE DAY REHAB	\$0.00	0	\$0.00	0	0.0	+
DISEASE MANAGEMENT	\$0.00	0	\$0.00	0	0.0	
DITY IN DEMILING	00.00	0 **	00.00			
PART-A	\$0.00 \$0.00	0	\$0.00 \$0.00			
PART-B	\$0.00	0	\$0.00			
MENTAL HEALTH SERVICES	\$0.00	0 *	\$0.00	0	0.0	\$0.00
PRIVATE HOME ICF/ID	\$0.00	0	\$0.00	0	0.0	\$0.00
ID/DD WAIVER	\$0.00	0	\$0.00	0	0.0	
PSYCH REHAB-PRIVATE	\$0.00	0	\$0.00	0	0.0	
CSTAR - PRIVATE	\$0.00	0	\$0.00	0	0.0	\$0.00
TARGETED CASE MANAGEMENT	\$0.00	0	\$0.00	0	0.0	7
COMMUNITY SUPPORT WAIVER CERT COMM BEHAV HLTH CLINC	\$0.00 \$0.00	0	\$0.00 \$0.00	0	0.0	\$0.00 \$0.00
CENT GOWN BEHAV HETT GEING	ψ0.00	U	ψ0.00	O	0.0	ψ0.00
STATE INSTITUTIONS	\$0.00	0 *	\$0.00	0	0.0	\$0.00
ICF/INTELLECTUAL DISABILITIES	\$0.00	0	\$0.00	0	0.0	\$0.00
MENTAL HOSPITAL PSYCH CARE UNDER AGE 22	\$0.00 \$0.00	0	\$0.00 \$0.00	0	0.0	
PSYCH CARE UNDER AGE 22 PSYCH REHAB-PUBLIC	\$0.00	0	\$0.00	0	0.0	\$0.00
CSTAR - PUBLIC	\$0.00	0	\$0.00	0	0.0	
TARGETED CASE MANAGEMENT	\$0.00	0	\$0.00	0	0.0	
FSD CASE MANAGEMENT	\$0.00	0	\$0.00	0	0.0	\$0.00
EPSDT SERVICES	\$253.65	4 *	\$63.41	11	2.8	\$23.06
EPSDT SCREENINGS	\$0.00	0	\$0.00	0	0.0	\$0.00
EPSDT REFERRAL SERVICES	\$253.65	4	\$63.41	11	2.8	\$23.06
EPSDT TARGETED CASE MGMT	\$0.00	0	\$0.00	0	0.0	\$0.00
MANAGED CARE PREMIUMS	\$14,821.95	46 *	\$322.22			
TOTAL	\$17,792.80	51 *	\$348.88			
IOIAL	φ11,192.00	31 "	φ340.68			

^{*} Unduplicated total.

^{**} Recipients are not added to the total.

ELIGIBILITY CATEGORY: MAF CHILDREN IN A VENDOR INSTITUTION NUMBER OF ELIGIBLES ENROLLED ON 09/30/18: 0

NUMBRICA PACIFICIS \$5.00 9				COST PER	UNITS OF	UNITS PER	COST PER
HOSPITALS							SERVICE
SPATENT	NURSING FACILITIES	\$0.00	0 *	\$0.00	0	0.0	\$0.00
SPATENT	HOSPITALS	\$0.00	0 *	\$0.00	0	0.0	\$0.00
Dental Services	INPATIENT	\$0.00	0		0	0.0	\$0.00
PHARMACY \$0.00 0 \$0.00 \$0.00 \$0.00 \$0.00 \$0.00 \$0.00 \$0.00 \$0.00 \$0.00 \$0.00 \$0.00 \$0.00 \$0.00 \$0.00 \$0.00 \$0.00 \$0.00 \$0.00 \$0.00 \$0.00 \$0.00 \$0.00 \$0.00 \$0.00 \$0.00 \$0.00 \$0.00 \$0.00 \$0.00 \$0.00 \$0.00 \$0.00 \$0.00 \$0.00 \$0.00 \$0.00 \$0.00 \$0.00 \$0.00 \$0.00 \$0.00 \$0.00 \$0.00 \$0.00 \$0.00 \$0.00 \$0.00 \$0.00 \$0.00 \$0.00 \$0.00 \$0.00 \$0.00 \$0.00 \$0.00 \$0.00 \$0.00 \$0.00 \$0.00 \$0.00 \$0.00 \$0.00 \$0.00 \$0.00 \$0.00 \$0.00 \$0.00 \$0.00 \$0.00 \$0.00 \$0.00 \$0.00 \$0.00 \$0.00 \$0.00 \$0.00 \$0.00 \$0.00 \$0.00 \$0.00 \$0.00 \$0.00 \$0.00 \$0.00 \$0.00 \$0.00 \$0.00 \$0.00 \$0.00 \$0.00 \$0.00 \$0.00 \$0.00 \$0.00 \$0.00 \$0.00 \$0.00 \$0.00 \$0.00 \$0.00 \$0.00 \$0.00 \$0.00 \$0.00 \$0.00 \$0.00 \$0.00 \$0.00 \$0.00 \$0.00 \$0.00 \$0.00 \$0.00 \$0.00 \$0.00 \$0.00 \$0.00 \$0.00 \$0.00 \$0.00 \$0.00 \$0.00 \$0.00 \$0.00 \$0.00 \$0.00 \$0.00 \$0.00 \$0.00 \$0.00 \$0.00 \$0.00 \$0.00 \$0.00 \$0.00 \$0.00 \$0.00 \$0.00 \$0.00 \$0.00 \$0.00 \$0.00 \$0.00 \$0.00 \$0.00 \$0.00 \$0.00 \$0.00 \$0.00 \$0.00 \$0.00 \$0.00 \$0.00 \$0.00 \$0.00 \$0.00 \$0.00 \$0.00 \$0.00 \$0.00 \$0.00 \$0.00 \$0.00 \$0.00 \$0.00 \$0.00 \$0.00 \$0.00 \$0.00 \$0.00 \$0.00 \$0.00 \$0.00 \$0.00 \$0.00 \$0.00 \$0.00 \$0.00 \$0.00 \$0.00 \$0.00 \$0.00 \$0.00 \$0.00 \$0.00 \$0.00 \$0.00 \$0.00 \$0.00 \$0.00 \$0.00 \$0.00 \$0.00 \$0.00 \$0.00 \$0.00 \$0.00 \$0.00 \$0.00 \$0.00 \$0.00 \$0.00 \$0.00 \$0.00 \$0.00 \$0.00 \$0.00 \$0.00 \$0.00 \$0.00 \$0.00 \$0.00 \$0.00 \$0.00 \$0.00 \$0.00 \$0.00 \$0.00 \$0.00 \$0.00 \$0.00 \$0.00 \$0.00 \$0.00 \$0.00 \$0.00 \$0.00 \$0.00 \$0.00 \$0.00 \$0.00 \$0.00 \$0.00 \$0.00 \$0.00 \$0.00 \$0.00 \$0.00 \$0.00 \$0.00 \$0.00 \$0.00 \$0.00 \$0.00 \$0.00 \$0.00 \$0.00 \$0.00 \$0.00 \$0.00 \$0.00 \$0.00 \$0.00 \$0.00 \$0.00 \$0.00 \$0.00 \$0.00 \$0.00 \$0.00 \$0.00 \$0.00 \$0.00 \$0.00 \$0.00 \$0.00 \$0.00 \$0.00 \$0.00 \$0.00 \$0.00 \$0.00 \$0.00 \$0.00 \$0.00 \$0.00 \$0.00 \$0.00 \$0.00 \$0.00 \$0.00 \$0.00 \$0.00 \$0.00 \$0.00 \$0.00 \$0.00 \$0.00 \$0.00 \$0.0	OUTPATIENT	\$0.00	0	\$0.00	0	0.0	\$0.00
PART D - COPAYS \$0.00 0 \$0.00 PHYSICIAN PELATED \$0.00 0 \$0.00 CLINIC CLINIC SAMILY PLANNING \$0.00 0 \$0.00 CLINIC CLINIC SAMILY PLANNING \$0.00 0 \$0.00 CLINIC CRINIA SERVICES \$0.00 0 \$0.00 CLINIC SAMILY PLANNING \$0.00 0 \$0.00 CLINIC CRINIA SERVICES \$0.00 0 \$0.00 CLINIC SAMILY PLANNING \$0.00 0 \$0.00 CLINIC SAMILY PLANNING SAMILY PLANNI	DENTAL SERVICES	\$0.00	0 *	\$0.00	0	0.0	\$0.00
PART D - COPAYS \$0.00 0 \$0.00 PHYSICIAN PELATED \$0.00 0 \$0.00 CLINIC CLINIC SAMILY PLANNING \$0.00 0 \$0.00 CLINIC CLINIC SAMILY PLANNING \$0.00 0 \$0.00 CLINIC CRINIA SERVICES \$0.00 0 \$0.00 CLINIC SAMILY PLANNING \$0.00 0 \$0.00 CLINIC CRINIA SERVICES \$0.00 0 \$0.00 CLINIC SAMILY PLANNING \$0.00 0 \$0.00 CLINIC SAMILY PLANNING SAMILY PLANNI	PHARMACY	\$0.00	0 *	\$0.00	0	0.0	\$0.00
PHYSICIAN RELATED \$0.00 0 \$0.00 0 \$0.00 0 \$0.00 0 \$0.00 0 \$0.00 0 \$0.00 0 \$0.00 0 \$0.00 0 \$0.00 0 \$0.00 0 \$0.00 0 \$0.00 0 \$0.00 0 \$0.00 0 \$0.00 0 \$0.00 0 \$0.00 0 \$0.00 0 \$0.00 0 \$0.00 0 \$0.00 0 \$0.00 0 \$0.00 0 \$0.00 0 \$0.00 0 \$0.00 0 \$0.00 0 \$0.00 0 \$0.00 0 \$0.00 0 \$0.00 0 \$0.00 0 \$0.00 0 \$0.00 0 \$0.00 0 \$0.00 0 \$0.00 0 \$0.00 0 \$0.00 0 \$0.00 0 \$0.00 0 \$0.00 0 \$0.00 0 \$0.00 0 \$0.00 0 \$0.00 0 \$0.00 0 \$0.00 0 \$0.00 0 \$0.00 0 \$0.00 0 \$0.00 0 \$0.00 0 \$0.00 0 \$0.00 0 \$0.00 0 \$0.00 0 \$0.00 0 \$0.00 0 \$0.00 0 \$0.00 0 \$0.00 0 \$0.00 0 \$0.00 0 \$0.00 0 \$0.00 0 \$0.00 0 \$0.00 0 \$0.00 0 \$0.00 0 \$0.00 0 \$0.00 0 \$0.00 0 \$0.00 0 \$0.00 0 \$0.00 0 \$0.00 0 \$0.00 0 \$0.00 0 \$0.00 0 \$0.00 0 \$0.00 0 \$0.00 0 \$0.00 0 \$0.00 0 \$0.00 0 \$0.00 0 \$0.00 0 \$0.00 0 \$0.00 0 \$0.00 0 \$0.00 0 \$0.00 0 \$0.00 0 \$0.00 0 \$0.00 0 \$0.00 0 \$0.00 0 \$0.00 0 \$0.00 0 \$0.00 0 \$0.00 0 \$0.00 0 \$0.00 0 \$0.00 0 \$0.00 0 \$0.00 0 \$0.00 0 \$0.00 0 \$0.00 0 \$0.00 0 \$0.00 0 \$0.00 0 \$0.00 0 \$0.00 0 \$0.00 0 \$0.00 0 \$0.00 0 \$0.00 0 \$0.00 0 \$0.00 0 \$0.00 0 \$0.00 0 \$0.00 0 \$0.00 0 \$0.00 0 \$0.00 0 \$0.00 0 \$0.00 0 \$0.00 0 \$0.00 0 \$0.00 0 \$0.00 0 \$0.00 0 \$0.00 0 \$0.00 0 \$0.00 0 \$0.00 0 \$0.00 0 \$0.00 0 \$0.00 0 \$0.00 0 \$0.00 0 \$0.00 0 \$0.00 0 \$0.00 0 \$0.00 0 \$0.00 0 \$0.00 0 \$0.00 0 \$0.00 0 \$0.00 0 \$0.00 0 \$0.00 0 \$0.00 0 \$0.00 0 \$0.00 0 \$0.00 0 \$0.00 0 \$0.00 0 \$0.00 0 \$0.00 0 \$0.00 0 \$0.00 0 \$0.00 0 \$0.00 0 \$0.00 0 \$0.00 0 \$0.00 0 \$0.00 0 \$0.00 0 \$0.00 0 \$0.00 0 \$0.00 0 \$0.00 0 \$0.00 0 \$0.00 0 \$0.00 0 \$0.00 0 \$0.00 0 \$0.00 0 \$0.00 0 \$0.00 0 \$0.00 0 \$0.00 0 \$0.00 0 \$0.00 0 \$0.00 0 \$0.00 0 \$0.00 0 \$0.00 0 \$0.00 0 \$0.00 0 \$0.00 0 \$0.00 0 \$0.00 0 \$0.00 0 \$0.00 0 \$0.00 0 \$0.00 0 \$0.00 0 \$0.00	PART D - COPAYS	\$0.00	0 *	\$0.00	0	0.0	\$0.00
PHYSICAN							
CLING FAMILYPANNING \$0.00 0 0 0 0 0 0 0 0 0 0 0 0 0 0 0 0 0							
FAMILY PLANNING							\$0.00
NUMBS PRACTITIONER							\$0.00
PODIATRY		*		1			\$0.00
CRNA SERVICES \$0.00 0 \$0.00 0 \$0.00 0 \$0.00 \$0.00 \$0.00 \$0.00 \$0.00 \$0.00 \$0.00 \$0.00 \$0.00 \$0.00 \$0.00 \$0.00 \$0.00 \$0.00 \$0.00 \$0.00 \$0.00 \$0.00 \$0.00 \$0.00 \$0.00 \$0.00 \$0.00 \$0.00 \$0.00 \$0.00 \$0.00 \$0.00 \$0.00 \$0.00 \$0.00 \$0.00 \$0.00 \$0.00 \$0.00 \$0.00 \$0.00 \$0.00 \$0.00 \$0.00 \$0.00 \$0.00 \$0.00 \$0.00 \$0.00 \$0.00 \$0.00 \$0.00 \$0.00 \$0.00 \$0.00 \$0.00 \$0.00 \$0.00 \$0.00 \$0.00 \$0.00 \$0.00 \$0.00 \$0.00 \$0.00 \$0.00 \$0.00 \$0.00 \$0.00 \$0.00 \$0.00 \$0.00 \$0.00 \$0.00 \$0.00 \$0.00 \$0.00 \$0.00 \$0.00 \$0.00 \$0.00 \$0.00 \$0.00 \$0.00 \$0.00 \$0.00 \$0.00 \$0.00 \$0.00 \$0.00 \$0.00 \$0.00 \$0.00 \$0.00 \$0.00 \$0.00 \$0.00 \$0.00 \$0.00 \$0.00 \$0.00 \$0.00 \$0.00 \$0.00 \$0.00 \$0.00 \$0.00 \$0.00 \$0.00 \$0.00 \$0.00 \$0.00 \$0.00 \$0.00 \$0.00 \$0.00 \$0.00 \$0.00 \$0.00 \$0.00 \$0.00 \$0.00 \$0.00 \$0.00 \$0.00 \$0.00 \$0.00 \$0.00 \$0.00 \$0.00 \$0.00 \$0.00 \$0.00 \$0.00 \$0.00 \$0.00 \$0.00 \$0.00 \$0.00 \$0.00 \$0.00 \$0.00 \$0.00 \$0.00 \$0.00 \$0.00 \$0.00 \$0.00 \$0.00 \$0.00 \$0.00 \$0.00 \$0.00 \$0.00 \$0.00 \$0.00 \$0.00 \$0.00 \$0.00 \$0.00 \$0.00 \$0.00 \$0.00 \$0.00 \$0.00 \$0.00 \$0.00 \$0.00 \$0.00 \$0.00 \$0.00 \$0.00 \$0.00 \$0.00 \$0.00 \$0.00 \$0.00 \$0.00 \$0.00 \$0.00 \$0.00 \$0.00 \$0.00 \$0.00 \$0.00 \$0.00 \$0.00 \$0.00 \$0.00 \$0.00 \$0.00 \$0.00 \$0.00 \$0.00 \$0.00 \$0.00 \$0.00 \$0.00 \$0.00 \$0.00 \$0.00 \$0.00 \$0.00 \$0.00 \$0.00 \$0.00 \$0.00 \$0.00 \$0.00 \$0.00 \$0.00 \$0.00 \$0.00 \$0.00 \$0.00 \$0.00 \$0.00 \$0.00 \$0.00 \$0.00 \$0.00 \$0.00 \$0.00 \$0.00 \$0.00 \$0.00 \$0.00 \$0.00 \$0.00 \$0.00 \$0.00 \$0.00 \$0.00 \$0.00 \$0.00 \$0.00 \$0.00 \$0.00 \$0.00 \$0.00 \$0.00 \$0.00 \$0.00 \$0.00 \$0.00 \$0.00 \$0.00 \$0.00 \$0.00 \$0.00 \$0.00 \$0.00 \$0.00							\$0.00
RURAL HEALTH CLINICS							
CASE MANAGEMENT \$0.00 0 \$0.00 0 \$0.00 0 \$0.00 \$0.00 \$0.00 \$0.00 \$0.00 \$0.00 \$0.00 \$0.00 \$0.00 \$0.00 \$0.00 \$0.00 \$0.00 \$0.00 \$0.00 \$0.00 \$0.00 \$0.00 \$0.00 \$0.00 \$0.00 \$0.00 \$0.00 \$0.00 \$0.00 \$0.00 \$0.00 \$0.00 \$0.00 \$0.00 \$0.00 \$0.00 \$0.00 \$0.00 \$0.00 \$0.00 \$0.00 \$0.00 \$0.00 \$0.00 \$0.00 \$0.00 \$0.00 \$0.00 \$0.00 \$0.00 \$0.00 \$0.00 \$0.00 \$0.00 \$0.00 \$0.00 \$0.00 \$0.00 \$0.00 \$0.00 \$0.00 \$0.00 \$0.00 \$0.00 \$0.00 \$0.00 \$0.00 \$0.00 \$0.00 \$0.00 \$0.00 \$0.00 \$0.00 \$0.00 \$0.00 \$0.00 \$0.00 \$0.00 \$0.00 \$0.00 \$0.00 \$0.00 \$0.00 \$0.00 \$0.00 \$0.00 \$0.00 \$0.00 \$0.00 \$0.00 \$0.00 \$0.00 \$0.00 \$0.00 \$0.00 \$0.00 \$0.00 \$0.00 \$0.00 \$0.00 \$0.00 \$0.00 \$0.00 \$0.00 \$0.00 \$0.00 \$0.00 \$0.00 \$0.00 \$0.00 \$0.00 \$0.00 \$0.00 \$0.00 \$0.00 \$0.00 \$0.00 \$0.00 \$0.00 \$0.00 \$0.00 \$0.00 \$0.00 \$0.00 \$0.00 \$0.00 \$0.00 \$0.00 \$0.00 \$0.00 \$0.00 \$0.00 \$0.00 \$0.00 \$0.00 \$0.00 \$0.00 \$0.00 \$0.00 \$0.00 \$0.00 \$0.00 \$0.00 \$0.00 \$0.00 \$0.00 \$0.00 \$0.00 \$0.00 \$0.00 \$0.00 \$0.00 \$0.00 \$0.00 \$0.00 \$0.00 \$0.00 \$0.00 \$0.00 \$0.00 \$0.00 \$0.00 \$0.00 \$0.00 \$0.00 \$0.00 \$0.00 \$0.00 \$0.00 \$0.00 \$0.00 \$0.00 \$0.00 \$0.00 \$0.00 \$0.00 \$0.00 \$0.00 \$0.00 \$0.00 \$0.00 \$0.00 \$0.00 \$0.00 \$0.00 \$0.00 \$0.00 \$0.00 \$0.00 \$0.00 \$0.00 \$0.00 \$0.00 \$0.00 \$0.00 \$0.00 \$0.00 \$0.00 \$0.00 \$0.00 \$0.00 \$0.00 \$0.00 \$0.00 \$0.00 \$0.00 \$0.00 \$0.00 \$0.00 \$0.00 \$0.00 \$0.00 \$0.00 \$0.00 \$0.00 \$0.00 \$0.00 \$0.00 \$0.00 \$0.00 \$0.00 \$0.00 \$0.00 \$0.00 \$0.00 \$0.00 \$0.00 \$0.00 \$0.00 \$0.00 \$0.00 \$0.00 \$0.00 \$0.00 \$0.00 \$0.00 \$0.00 \$0.00 \$0.00 \$0.00 \$0.00 \$0.00 \$0.00 \$0.00 \$0.00 \$0.00 \$0.00 \$0.00 \$0.00 \$0.00 \$0.00 \$0.00 \$0.00 \$0.00 \$0.00 \$0.00 \$0.00 \$0.00 \$0.00 \$0.00 \$0.00 \$0.00 \$0.00 \$0.00 \$0.00 \$0.00 \$0.00 \$0.00 \$0.00 \$0.00 \$0.00 \$0.00 \$0.00 \$0.00 \$0.00 \$0.00 \$0.00 \$0.00 \$0.00 \$0.00 \$0.00 \$0.00 \$0.00 \$0.00 \$0.00 \$0.00 \$0.00 \$0.00 \$0.00 \$0.00 \$0.00 \$0.00 \$0.00 \$0.00 \$0.00 \$0.00 \$0.00 \$0.00 \$0.00 \$0.00 \$0.00 \$0.00 \$0.00 \$0.00 \$0.00 \$0.00 \$0.00 \$0.00 \$0.00 \$0.00 \$0.00 \$0.00 \$0.00 \$0.00 \$0.00 \$0.00 \$0.00 \$0.00 \$0.00 \$0.00 \$0.00 \$0.00 \$0.00 \$0.00 \$0.00 \$0.00 \$0.00 \$0.00 \$0.00 \$0.00 \$0.00 \$0.00 \$0.00 \$0.00 \$0.00 \$0.00 \$0.00 \$0.00 \$0		*			-		
FED QUALIFIED HEALTH CARE				1			
PSYCHOLOGIST SERVICES		*		1			\$0.00
HOME HEALTH SERVICES \$0.00 0 \$0.00 0.00 \$0.00 0.00 \$0.00 0.00 \$0.00 0.00 \$0.00 0.00 \$0.00 0.00 \$0.00 0.00 \$0.00 0.00 \$0.00 0.00 \$0.00 0.00 \$0.00 0.00 \$0.00 0.00 \$0.00 0.00 \$0.00 0.00 \$0.00 0.00 \$0.00 0.00 \$0.00 0.00 \$0.00 0.00 \$0.00 0.00 \$0.00 0.00 \$0.00 0.00 \$0.00 0.00 \$0.00 0.00 \$0.00 0.00 \$0.00 0.00 \$0.00 0.00 \$0.00 0.00 \$0.00 0.00 \$0.00 0.00 \$0.00 0.00 \$0.00 0.00 \$0.00 0.00 \$0.00 0.00 \$0.00 0.00 \$0.00 0.00 \$0.00 0.00 \$0.00 0.00 \$0.00 0.00 \$0.00 0.00 \$0.00 0.00 \$0.00 0.00 \$0.00 0.00 \$0.00 0.00 \$0.00 0.00 \$0.00 0.00 \$0.00 0.00 \$0.00 0.00 \$0.00 0.00 \$0.00 0.00 \$0.00 0.00 0.00 \$0.00 0.00 \$0.00 0.00 0.00 0.00 0.00 \$0.00 0.00 0.00 0.00 0.00 0.00 0.00 0.00 0.00 0.00 0.00 0.00 0.00 0.00 0.00 0.00 0.00 0.00 0.00 0.00 0.00 0.00 0.00 0.00 0.00 0.00 0.00 0.00 0.00 0.00 0.00 0.00 0.00 0.00 0.00 0.00 0.00 0.00 0.00 0.00 0.00 0.00 0.00 0.00 0.00 0.00 0.00 0.00 0.00 0.00 0.00 0.00 0.00 0.00 0.00 0.00 0.00 0.00 0.00 0.00 0.00 0.00 0.00 0.00 0.00 0.00 0.00 0.00 0.00 0.00 0.00 0.00 0.00 0.00 0.00 0.00 0.00 0.00 0.00 0.00 0.00 0.00 0.00 0.00 0.00 0.00 0.00 0.00 0.00 0.00 0.00 0.00 0.00 0.00 0.00 0.00 0.00 0.00 0.00 0.00 0.00 0.00 0.00 0.00 0.00 0.00 0.00 0.00 0.00 0.00 0.00 0.00 0.00 0.00 0.00 0.00 0.00 0.00 0.00 0.00 0.00 0.00 0.00 0.00 0.00 0.00 0.00 0.00 0.00 0.00 0.00 0.00 0.00 0.00 0.00 0.00 0.00 0.00 0.00 0.00 0.00 0.00 0.00 0.00 0.00 0.00 0.00 0.00 0.00 0.00 0.00 0.00 0.00 0.00 0.00 0.00 0.00 0.00 0.00 0.00 0.00 0.00 0.00 0.00 0.00 0.00 0.00 0.00 0.00 0.00 0.00 0.00 0.00 0.00 0.00 0.00 0.00 0.00 0.00 0.00 0.00 0.00 0.00 0.00 0.00 0.00 0.00 0.00 0.00 0.00 0.00 0.00 0.00 0.00 0.00 0.00 0.00 0.00 0.00 0.00 0.00 0.00 0.00 0.00 0.00 0.00 0.00 0.00 0.00 0.00 0.00 0.00 0.00 0.00 0.00 0.00 0.00 0.00 0.00 0.00 0.00 0.00 0.00 0.00 0.00 0.00 0.00 0.00 0.00 0.00 0.00 0.00 0.00 0.00 0.00 0.00 0.00 0.00 0.00 0.00 0.00 0.00 0.00 0.00 0.00 0.00 0.00 0.00 0.00 0.00 0.00 0.00 0.00 0.00 0.00 0.00 0.00 0.00 0.00 0.00 0.00 0.00 0.00 0.00 0.00 0.00 0.00 0.00 0.00 0.00 0.00 0.00 0.00 0.00 0.00 0.00 0.00 0.00 0.00 0.00 0.00 0.00 0.00 0.00 0.00							\$0.00
ADULT DAY HEALTH CARE \$0.00 0 \$0.00 0.00 \$0.00 0.00 \$0.00 0.00 \$0.00 0.00 \$0.00 0.00 \$0.00 0.00 \$0.00 0.00 \$0.00 0.00 \$0.00 0.00 \$0.00 0.00 \$0.00 0.00 \$0.00 0.00 \$0.00 0.00 \$0.00 0.00 \$0.00 0.00 \$0.00 0.00 \$0.00 0.00 \$0.00 0.00 \$0.00 0.00 \$0.00 0.00 \$0.00 0.00 \$0.00 0.00 \$0.00 0.00 \$0.00 0.00 \$0.00 0.00 \$0.00 0.00 \$0.00 0.00 \$0.00 0.00 \$0.00 0.00 \$0.00 0.00 \$0.00 0.00 \$0.00 0.00 \$0.00 0.00 \$0.00 0.00 \$0.00 0.00 \$0.00 0.00 \$0.00 0.00 \$0.00 0.00 \$0.00 0.00 \$0.00 0.00 \$0.00 0.00 \$0.00 0.00 \$0.00 0.00 \$0.00 0.00 0.00 \$0.00 0.00 \$0.00 0.00 \$0.00 0.00 \$0.00 0.00 \$0.00 0.00 \$0.00 0.00 \$0.00 0.00 \$0.00 0.00 \$0.00 0.00 \$0.00 0.00 \$0.00 0.00 \$0.00 0.00 \$0.00 0.00 \$0.00 0.00 \$0.00 0.00 \$0.00 0.00 \$0.00 0.00 \$0.00 0.00 \$0.00 0.00 \$0.00 0.00 \$0.00 0.00 \$0.00 0.00 \$0.00 0.00 \$0.00 0.00 \$0.00 0.00 \$0.00 0.00 \$0.00 0.00 \$0.00 0.00 \$0.00 0.00 \$0.00 0.00 \$0.00 0.00 \$0.00 0.00 \$0.00 0.00 \$0.00 0.00 \$0.00 0.00 \$0.00 0.00 \$0.00 0.00 \$0.00 0.00 \$0.00 0.00 \$0.00 0.00 \$0.00 0.00 \$0.00 0.00 \$0.00 0.00 \$0.00 0.00 \$0.00 0.00 \$0.00 0.00 \$0.00 0.00 \$0.00 0.00 \$0.00 0.00 \$0.00 0.00 \$0.00 0.00 \$0.00 0.00 \$0.00 0.00 \$0.00 0.00 \$0.00 0.00 \$0.00 0.00 \$0.00 0.00 \$0.00 0.00 \$0.00 0.00 \$0.00 0.00 \$0.00 0.00 \$0.00 0.00 \$0.00 0.00 \$0.00 0.00 \$0.00 0.00 \$0.00 0.00 \$0.00 0.00 \$0.00 0.00 \$0.00 0.00 \$0.00 0.00 \$0.00 0.00 \$0.00 0.00 \$0.00 0.00 0.00 0.00 0.00 0.00 \$0.00 0.00 0.00 0.00 0.00 0.00 0.00 0.00 0.00 0.00 0.00 0.00 0.00 0.00 0.00 0.00 0.00 0.00 0.00 0.00 0.00 0.00 0.00 0.00 0.00 0.00 0.00 0.00 0.00 0.00 0.00 0.00 0.00 0.00 0.00 0.00 0.00 0.00 0.00 0.00 0.00 0.00 0.00 0.00 0.00 0.00 0.00 0.00 0.00 0.00 0.00 0.00 0.00 0.00 0.00 0.00 0.00 0.00 0.00 0.00 0.00 0.00 0.00 0.00 0.00 0.00 0.00 0.00 0.00 0.00 0.00 0.00 0.00 0.00 0.00 0.00 0.00 0.00 0.00 0.00 0.00 0.00 0.00 0.00 0.00 0.00 0.00 0.00 0.00 0.00 0.00 0.00 0.00 0.00 0.00 0.00 0.00 0.00 0.00 0.00 0.00 0.00 0.00 0.00 0.00 0.00 0.00 0.00 0.00 0.00 0.00 0.00 0.00 0.00 0.00 0.00 0.00 0.00 0.00 0.00 0.00 0.00 0.00 0.00 0.00 0.00 0.00 0.00 0.00 0.00 0.00 0.00 0.00 0.00 0.00 0.00 0.00 0.00 0.00 0.00 0.0	IN-HOME SERVICES						\$0.00
AGED AND DISABLED WAIVER \$0.00 0 \$0.00 0 0.0 \$50.00 PERSONAL CARE \$0.00 0 \$0.00 0 \$0.00 0 \$0.00 0 \$0.00 0 \$0.00 0 \$0.00 0 \$0.00 \$0.00 \$0.00 \$0.00 \$0.00 \$0.00 \$0.00 \$0.00 \$0.00 \$0.00 \$0.00 \$0.00 \$0.00 \$0.00 \$0.00 \$0.00 \$0.00 \$0.00 \$0.00 \$0.00 \$0.00 \$0.00 \$0.00 \$0.00 \$0.00 \$0.00 \$0.00 \$0.00 \$0.00 \$0.00 \$0.00 \$0.00 \$0.00 \$0.00 \$0.00 \$0.00 \$0.00 \$0.00 \$0.00 \$0.00 \$0.00 \$0.00 \$0.00 \$0.00 \$0.00 \$0.00 \$0.00 \$0.00 \$0.00 \$0.00 \$0.00 \$0.00 \$0.00 \$0.00 \$0.00 \$0.00 \$0.00 \$0.00 \$0.00 \$0.00 \$0.00 \$0.00 \$0.00 \$0.00 \$0.00 \$0.00 \$0.00 \$0.00 \$0.00 \$0.00 \$0.00 \$0.00 \$0.00 \$0.00 \$0.00 \$0.00 \$0.00 \$0.00 \$0.00 \$0.00 \$0.00 \$0.00 \$0.00 \$0.00 \$0.00 \$0.00 \$0.00 \$0.00 \$0.00 \$0.00 \$0.00 \$0.00 \$0.00 \$0.00 \$0.00 \$0.00 \$0.00 \$0.00 \$0.00 \$0.00 \$0.00 \$0.00 \$0.00 \$0.00 \$0.00 \$0.00 \$0.00 \$0.00 \$0.00 \$0.00 \$0.00 \$0.00 \$0.00 \$0.00 \$0.00 \$0.00 \$0.00 \$0.00 \$0.00 \$0.00 \$0.00 \$0.00 \$0.00 \$0.00 \$0.00 \$0.00 \$0.00 \$0.00 \$0.00 \$0.00 \$0.00 \$0.00 \$0.00 \$0.00 \$0.00 \$0.00 \$0.00 \$0.00 \$0.00 \$0.00 \$0.00 \$0.00 \$0.00 \$0.00 \$0.00 \$0.00 \$0.00 \$0.00 \$0.00 \$0.00 \$0.00 \$0.00 \$0.00 \$0.00 \$0.00 \$0.00 \$0.00 \$0.00 \$0.00 \$0.00 \$0.00 \$0.00 \$0.00 \$0.00 \$0.00 \$0.00 \$0.00 \$0.00 \$0.00 \$0.00 \$0.00 \$0.00 \$0.00 \$0.00 \$0.00 \$0.00 \$0.00 \$0.00 \$0.00 \$0.00 \$0.00 \$0.00 \$0.00 \$0.00 \$0.00 \$0.00 \$0.00 \$0.00 \$0.00 \$0.00 \$0.00 \$0.00 \$0.00 \$0.00 \$0.00 \$0.00 \$0.00 \$0.00 \$0.00 \$0.00 \$0.00 \$0.00 \$0.00 \$0.00 \$0.00 \$0.00 \$0.00 \$0.00 \$0.00 \$0.00 \$0.00 \$0.00 \$0.00 \$0.00 \$0.00 \$0.00 \$0.00 \$0.00 \$0.00 \$0.00 \$0.00 \$0.00 \$0.00 \$0.00 \$0.00 \$0.00 \$0.00 \$0.00 \$0.00 \$0.00 \$0.00 \$0.00 \$0.00 \$0.00 \$0.00 \$0.00 \$0.00 \$0.00 \$0.00 \$0.00 \$0.00 \$0.00 \$0.00 \$0.00 \$0.00 \$0.00 \$0.00 \$0.00 \$0.00 \$0.00 \$0.00 \$0.00 \$0.00 \$0.00 \$0.00 \$0.00 \$0.00 \$0.00 \$0.00 \$0.00 \$0.00 \$0.00 \$0.00 \$0.00 \$0.00 \$0.00 \$0.00 \$0.00 \$0.00 \$0.00 \$0.00 \$0.00 \$0.00 \$0.00 \$0.00 \$0.00 \$0.00 \$0.00 \$0.00 \$0.00 \$0.00 \$0.00 \$0.00 \$0.00 \$0.00 \$0.00 \$0.00 \$0.00 \$0.00 \$0.00 \$0.00 \$0.00 \$0.00 \$0.00 \$0.00 \$0.00 \$0.00 \$0.00 \$0.00 \$0.00 \$0.00 \$0.00 \$0.00 \$0.00 \$0.00 \$0.00 \$0.00 \$0.00 \$0.00 \$0.00 \$0.00 \$0.00 \$0.00 \$0.00 \$0.00 \$0.00 \$0.00 \$0.00 \$0.00 \$0.00 \$0.0							\$0.00
PERSONAL CARE							
AIDS WAINER				1			
PHYSICAL DISABLED WAIVER \$0.00 0 \$0.00 0 0 \$0.00 \$0.00 \$0.00 \$0.00 \$0.00 \$0.00 \$0.00 \$0.00 \$0.00 \$0.00 \$0.00 \$0.00 \$0.00 \$0.00 \$0.00 \$0.00 \$0.00 \$0.00 \$0.00 \$0.00 \$0.00 \$0.00 \$0.00 \$0.00 \$0.00 \$0.00 \$0.00 \$0.00 \$0.00 \$0.00 \$0.00 \$0.00 \$0.00 \$0.00 \$0.00 \$0.00 \$0.00 \$0.00 \$0.00 \$0.00 \$0.00 \$0.00 \$0.00 \$0.00 \$0.00 \$0.00 \$0.00 \$0.00 \$0.00 \$0.00 \$0.00 \$0.00 \$0.00 \$0.00 \$0.00 \$0.00 \$0.00 \$0.00 \$0.00 \$0.00 \$0.00 \$0.00 \$0.00 \$0.00 \$0.00 \$0.00 \$0.00 \$0.00 \$0.00 \$0.00 \$0.00 \$0.00 \$0.00 \$0.00 \$0.00 \$0.00 \$0.00 \$0.00 \$0.00 \$0.00 \$0.00 \$0.00 \$0.00 \$0.00 \$0.00 \$0.00 \$0.00 \$0.00 \$0.00 \$0.00 \$0.00 \$0.00 \$0.00 \$0.00 \$0.00 \$0.00 \$0.00 \$0.00 \$0.00 \$0.00 \$0.00 \$0.00 \$0.00 \$0.00 \$0.00 \$0.00 \$0.00 \$0.00 \$0.00 \$0.00 \$0.00 \$0.00 \$0.00 \$0.00 \$0.00 \$0.00 \$0.00 \$0.00 \$0.00 \$0.00 \$0.00 \$0.00 \$0.00 \$0.00 \$0.00 \$0.00 \$0.00 \$0.00 \$0.00 \$0.00 \$0.00 \$0.00 \$0.00 \$0.00 \$0.00 \$0.00 \$0.00 \$0.00 \$0.00 \$0.00 \$0.00 \$0.00 \$0.00 \$0.00 \$0.00 \$0.00 \$0.00 \$0.00 \$0.00 \$0.00 \$0.00 \$0.00 \$0.00 \$0.00 \$0.00 \$0.00 \$0.00 \$0.00 \$0.00 \$0.00 \$0.00 \$0.00 \$0.00 \$0.00 \$0.00 \$0.00 \$0.00 \$0.00 \$0.00 \$0.00 \$0.00 \$0.00 \$0.00 \$0.00 \$0.00 \$0.00 \$0.00 \$0.00 \$0.00 \$0.00 \$0.00 \$0.00 \$0.00 \$0.00 \$0.00 \$0.00 \$0.00 \$0.00 \$0.00 \$0.00 \$0.00 \$0.00 \$0.00 \$0.00 \$0.00 \$0.00 \$0.00 \$0.00 \$0.00 \$0.00 \$0.00 \$0.00 \$0.00 \$0.00 \$0.00 \$0.00 \$0.00 \$0.00 \$0.00 \$0.00 \$0.00 \$0.00 \$0.00 \$0.00 \$0.00 \$0.00 \$0.00 \$0.00 \$0.00 \$0.00 \$0.00 \$0.00 \$0.00 \$0.00 \$0.00 \$0.00 \$0.00 \$0.00 \$0.00 \$0.00 \$0.00 \$0.00 \$0.00 \$0.00 \$0.00 \$0.00 \$0.00 \$0.00 \$0.00 \$0.00 \$0.00 \$0.00 \$0.00 \$0.00 \$0.00 \$0.00 \$0.00 \$0.00 \$0.00							
INDEPENDENT LIVING WAIVER							\$0.00
AUDICLOGY SERVICES \$0.00 0 \$0.00 0 0.0.0 \$0.00 0 0.0.0 \$0.00 0 0.0.0 \$0.00 0 0 0.0.0 \$0.00 0 0 0.0.0 \$0.00 0 0 0.0.0 \$0.00 0 0 0.0.0 \$0.00 0 0 0.0.0 \$0.00 0 0 0.0 \$0.00 0 0 0			0		0	0.0	\$0.00
OPTOMETRIC SERVICES \$0.00 0 \$0.00 0 \$0.00 DURABLE MEDICAL EQUIDMENT \$0.00 0 \$0.00 0 \$0.00 \$0.00 AMBULANCE SERVICES \$0.00 0 \$0.00 0 0.00 \$0.00 REHABILITATION CENTER \$0.00 0 \$0.00 0 0.00 \$0.00 HOSPICE \$0.00 0 \$0.00 0 0.00 \$0.00 NON-PARTICIPATING PROV \$0.00 0 \$0.00 0 0.0 \$0.00 NON-PARTICIPATING PROV \$0.00 0 \$0.00 0 0.0 \$0.00 COMPREHENSIVE DAY REHAB \$0.00 0 \$0.00 0 0 0 \$0.00 DISEASE MANAGEMENT \$0.00 0 \$0.00 0 0 0 0 0 0 0 0 0 0 0 0 0 0 0 0 0 0 0 0 0 0 0 0	REHAB AND SPECIALTY SERVICES	\$0.00	0 *		0	0.0	\$0.00
DURABLE MEDICAL EQUIPMENT \$0.00 0 \$0.00 0 \$0.00 \$0.00 \$0.00 \$0.00 \$0.00 \$0.00 \$0.00 \$0.00 \$0.00 \$0.00 \$0.00 \$0.00 \$0.00 \$0.00 \$0.00 \$0.00 \$0.00 \$0.00 \$0.00 \$0.00 \$0.00 \$0.00 \$0.00 \$0.00 \$0.00 \$0.00 \$0.00 \$0.00 \$0.00 \$0.00 \$0.00 \$0.00 \$0.00 \$0.00 \$0.00 \$0.00 \$0.00 \$0.00 \$0.00 \$0.00 \$0.00 \$0.00 \$0.00 \$0.00 \$0.00 \$0.00 \$0.00 \$0.00 \$0.00 \$0.00 \$0.00 \$0.00 \$0.00 \$0.00 \$0.00 \$0.00 \$0.00 \$0.00 \$0.00 \$0.00 \$0.00 \$0.00 \$0.00 \$0.00 \$0.00 \$0.00 \$0.00 \$0.00 \$0.00 \$0.00 \$0.00 \$0.00 \$0.00 \$0.00 \$0.00 \$0.00 \$0.00 \$0.00 \$0.00 \$0.00 \$0.00 \$0.00 \$0.00 \$0.00 \$0.00 \$0.00 \$0.00 \$0.00 \$0.00 \$0.00 \$0.00 \$0.00 \$0.00 \$0.00 \$0.00 \$0.00 \$0.00 \$0.00 \$0.00 \$0.00 \$0.00 \$0.00 \$0.00 \$0.00 \$0.00 \$0.00 \$0.00 \$0.00 \$0.00 \$0.00 \$0.00 \$0.00 \$0.00 \$0.00 \$0.00 \$0.00 \$0.00 \$0.00 \$0.00 \$0.00 \$0.00 \$0.00 \$0.00 \$0.00 \$0.00 \$0.00 \$0.00 \$0.00 \$0.00 \$0.00 \$0.00 \$0.00 \$0.00 \$0.00 \$0.00 \$0.00 \$0.00 \$0.00 \$0.00 \$0.00 \$0.00 \$0.00 \$0.00 \$0.00 \$0.00 \$0.00 \$0.00 \$0.00 \$0.00 \$0.00 \$0.00 \$0.00 \$0.00 \$0.00 \$0.00 \$0.00 \$0.00 \$0.00 \$0.00 \$0.00 \$0.00 \$0.00 \$0.00 \$0.00 \$0.00 \$0.00 \$0.00 \$0.00 \$0.00 \$0.00 \$0.00 \$0.00 \$0.00 \$0.00 \$0.00 \$0.00 \$0.00 \$0.00 \$0.00 \$0.00 \$0.00 \$0.00 \$0.00 \$0.00 \$0.00 \$0.00 \$0.00 \$0.00 \$0.00 \$0.00 \$0.00 \$0.00 \$0.00 \$0.00 \$0.00 \$0.00 \$0.00 \$0.00 \$0.00 \$0.00 \$0.00 \$0.00 \$0.00 \$0.00 \$0.00 \$0.00 \$0.00 \$0.00 \$0.00 \$0.00 \$0.00 \$0.00 \$0.00 \$0.00 \$0.00 \$0.00 \$0.00 \$0.00 \$0.00 \$0.00 \$0.00 \$0.00 \$0.00 \$0.00 \$0.00 \$0.00 \$0.00 \$0.00 \$0.00 \$0.00 \$0.00 \$0.00 \$0.00 \$0.00 \$0.00 \$0.00 \$0.00 \$0.00 \$0.00 \$0.00 \$0.00 \$0.00 \$0.00 \$0.00 \$0.00 \$0.00 \$0.00 \$0.00 \$0.00		*		1	-		\$0.00
AMBULANCE SERVICES \$0.00 0 \$0.00 0 \$0.00 0 \$0.00 \$0.00 REHABILITATION CENTER \$0.00 0 \$0.00 0 \$0.00 0 \$0.00 \$0.00 HOSPICE \$0.00 0 \$0.00 0 \$0.00 0 \$0.00 0 \$0.00 \$0.00 \$0.00 \$0.00 \$0.00 \$0.00 \$0.00 \$0.00 \$0.00 \$0.00 \$0.00 \$0.00 \$0.00 \$0.00 \$0.00 \$0.00 \$0.00 \$0.00 \$0.00 \$0.00 \$0.00 \$0.00 \$0.00 \$0.00 \$0.00 \$0.00 \$0.00 \$0.00 \$0.00 \$0.00 \$0.00 \$0.00 \$0.00 \$0.00 \$0.00 \$0.00 \$0.00 \$0.00 \$0.00 \$0.00 \$0.00 \$0.00 \$0.00 \$0.00 \$0.00 \$0.00 \$0.00 \$0.00 \$0.00 \$0.00 \$0.00 \$0.00 \$0.00 \$0.00 \$0.00 \$0.00 \$0.00 \$0.00 \$0.00 \$0.00 \$0.00 \$0.00 \$0.00 \$0.00 \$0.00 \$0.00 \$0.00 \$0.00 \$0.00 \$0.00 \$0.00 \$0.00 \$0.00 \$0.00 \$0.00 \$0.00 \$0.00 \$0.00 \$0.00 \$0.00 \$0.00 \$0.00 \$0.00 \$0.00 \$0.00 \$0.00 \$0.00 \$0.00 \$0.00 \$0.00 \$0.00 \$0.00 \$0.00 \$0.00 \$0.00 \$0.00 \$0.00 \$0.00 \$0.00 \$0.00 \$0.00 \$0.00 \$0.00 \$0.00 \$0.00 \$0.00 \$0.00 \$0.00 \$0.00 \$0.00 \$0.00 \$0.00 \$0.00 \$0.00 \$0.00 \$0.00 \$0.00 \$0.00 \$0.00 \$0.00 \$0.00 \$0.00 \$0.00 \$0.00 \$0.00 \$0.00 \$0.00 \$0.00 \$0.00 \$0.00 \$0.00 \$0.00 \$0.00 \$0.00 \$0.00 \$0.00 \$0.00 \$0.00 \$0.00 \$0.00 \$0.00 \$0.00 \$0.00 \$0.00 \$0.00 \$0.00 \$0.00 \$0.00 \$0.00 \$0.00 \$0.00 \$0.00 \$0.00 \$0.00 \$0.00 \$0.00 \$0.00 \$0.00 \$0.00 \$0.00 \$0.00 \$0.00 \$0.00 \$0.00 \$0.00 \$0.00 \$0.00 \$0.00 \$0.00 \$0.00 \$0.00 \$0.00 \$0.00 \$0.00 \$0.00 \$0.00 \$0.00 \$0.00 \$0.00 \$0.00 \$0.00 \$0.00 \$0.00 \$0.00 \$0.00 \$0.00 \$0.00 \$0.00 \$0.00 \$0.00 \$0.00 \$0.00 \$0.00 \$0.00 \$0.00 \$0.00 \$0.00 \$0.00 \$0.00 \$0.00 \$0.00 \$0.00 \$0.00 \$0.00 \$0.00 \$0.00 \$0.00 \$0.00 \$0.00 \$0.00 \$0.00 \$0.00 \$0.00 \$0.00 \$0.00 \$0.00 \$0.00 \$0.00 \$0.00 \$0.00 \$0.00 \$0.00 \$0.00 \$0.00 \$0.00 \$0.00 \$0.00 \$0.00 \$0.00 \$0.00 \$0.00 \$0.00 \$0.00 \$0.00 \$0.00 \$0.00 \$0.00 \$0.00 \$0.00 \$0.00 \$0.00 \$0.00 \$0.00 \$0.00 \$0.00 \$0.00 \$0.00 \$0.00 \$0.00 \$0.00 \$0.00 \$0.00 \$0.00 \$0.00 \$0.00 \$0.00 \$0.00 \$0.00 \$0.00 \$0.00 \$0.00 \$0.00 \$0.00 \$0.00 \$0.00 \$0.00 \$0.00 \$0.00 \$0.00 \$0.00 \$0.00 \$0.00 \$0.00 \$0.00 \$0.00 \$0.00 \$0.00 \$0.00 \$0.00 \$0.00 \$0.00 \$0.00 \$0.00 \$0.00 \$0.00 \$0.00 \$0.00 \$0.00 \$0.00 \$0.00 \$0.00 \$0.00 \$0.00 \$0.00 \$0.00 \$0.00 \$0.00 \$0.00 \$0.00 \$0.00 \$0.00 \$0.00 \$0.00 \$0.00 \$0.00 \$0.00 \$0.00 \$0.00 \$0.00 \$0.00 \$0.00 \$0.00 \$0.00 \$0.00 \$0.00 \$0.				1			
REHABILITATION CENTER \$0.00 0 \$0.00 0 \$0.00 0 \$0.00				1			
HOSPICE							\$0.00
NON-PARTICIPATING PROV S0.00 0 \$0.00 0 0.0 \$0.00 \$0.00 \$0.00 \$0.00 \$0.00 \$0.00 \$0.00 \$0.00 \$0.00 \$0.00 \$0.00 \$0.00 \$0.00 \$0.00 \$0.00 \$0.00 \$0.00 \$0.00 \$0.00 \$0.00 \$0.00 \$0.00 \$0.00 \$0.00 \$0.00 \$0.00 \$0.00 \$0.00 \$0.00 \$0.00 \$0.00 \$0.00 \$0.00 \$0.00 \$0.00 \$0.00 \$0.00 \$0.00 \$0.00 \$0.00 \$0.00 \$0.00 \$0.00 \$0.00 \$0.00 \$0.00 \$0.00 \$0.00 \$0.00 \$0.00 \$0.00 \$0.00 \$0.00 \$0.00 \$0.00 \$0.00 \$0.00 \$0.00 \$0.00 \$0.00 \$0.00 \$0.00 \$0.00 \$0.00 \$0.00 \$0.00 \$0.00 \$0.00 \$0.00 \$0.00 \$0.00 \$0.00 \$0.00 \$0.00 \$0.00 \$0.00 \$0.00 \$0.00 \$0.00 \$0.00 \$0.00 \$0.00 \$0.00 \$0.00 \$0.00 \$0.00 \$0.00 \$0.00 \$0.00 \$0.00 \$0.00 \$0.00 \$0.00 \$0.00 \$0.00 \$0.00 \$0.00 \$0.00 \$0.00 \$0.00 \$0.00 \$0.00 \$0.00 \$0.00 \$0.00 \$0.00 \$0.00 \$0.00 \$0.00 \$0.00 \$0.00 \$0.00 \$0.00 \$0.00 \$0.00 \$0.00 \$0.00 \$0.00 \$0.00 \$0.00 \$0.00 \$0.00 \$0.00 \$0.00 \$0.00 \$0.00 \$0.00 \$0.00 \$0.00 \$0.00 \$0.00 \$0.00 \$0.00 \$0.00 \$0.00 \$0.00 \$0.00 \$0.00 \$0.00 \$0.00 \$0.00 \$0.00 \$0.00 \$0.00 \$0.00 \$0.00 \$0.00 \$0.00 \$0.00 \$0.00 \$0.00 \$0.00 \$0.00 \$0.00 \$0.00 \$0.00 \$0.00 \$0.00 \$0.00 \$0.00 \$0.00 \$0.00 \$0.00 \$0.00 \$0.00 \$0.00 \$0.00 \$0.00 \$0.00 \$0.00 \$0.00 \$0.00 \$0.00 \$0.00 \$0.00 \$0.00 \$0.00 \$0.00 \$0.00 \$0.00 \$0.00 \$0.00 \$0.00 \$0.00 \$0.00 \$0.00 \$0.00 \$0.00 \$0.00 \$0.00 \$0.00 \$0.00 \$0.00 \$0.00 \$0.00 \$0.00 \$0.00 \$0.00 \$0.00 \$0.00 \$0.00 \$0.00 \$0.00 \$0.00 \$0.00 \$0.00 \$0.00 \$0.00 \$0.00 \$0.00 \$0.00 \$0.00 \$0.00 \$0.00 \$0.00 \$0.00 \$0.00 \$0.00 \$0.00 \$0.00 \$0.00 \$0.00 \$0.00 \$0.00 \$0.00 \$0.00 \$0.00 \$0.00 \$0.00 \$0.00 \$0.00 \$0.00 \$0.00 \$0.00 \$0.00 \$0.00 \$0.00 \$0.00 \$0.00 \$0.00 \$0.00 \$0.00 \$0.00 \$0.00 \$0.00 \$0.00 \$0.00 \$0.00 \$0.00							
COMPREHENSIVE DAY REHAB \$0.00 0 \$0.00 0 0.0 \$0.00	NON-EMERGENCY TRANS	\$0.00	0	\$0.00	0	0.0	\$0.00
DISEASE MANAGEMENT							7
BUY-IN PREMIUMS				1			
PART-A \$0.00 0 \$0.00	DISEASE MANAGEMENT	\$0.00	0	\$0.00	0	0.0	\$0.00
PART-B	BUY-IN PREMIUMS		0 **				
MENTAL HEALTH SERVICES \$0.00							
PRIVATE HOME ICF/ID \$0.00 0 \$0.00 0 0.0 \$0.00 ID/DD WAIVER \$0.00 0 \$0.00 0 0.0 \$0.00 DSYCH REHAB-PRIVATE \$0.00 0 \$0.00 0 0.0 \$0.00 CSTAR - PRIVATE \$0.00 0 \$0.00 0 0.0 \$0.00 TARGETED CASE MANAGEMENT \$0.00 0 \$0.00 0 0.0 \$0.00 CCMMUNITY SUPPORT WAIVER \$0.00 0 \$0.00 0 0.0 \$0.00 CCRT COMM BEHAV HLTH CLINC \$0.00 0 \$0.00 0 0.0 \$0.00 STATE INSTITUTIONS \$0.00 0 \$0.00 0 0.0 \$0.00 DSYCH CARE UNDER AGE 22 \$0.00 0 \$0.00 0 0.0 \$0.00 DSYCH CARE UNDER AGE 22 \$0.00 0 \$0.00 0 0.0 \$0.00 DSYCH CARE UNDER AGE 22 \$0.00 0 \$0.00 0 0 0.0 \$0.00 DSYCH CARE UNDER AGE 22 \$0.00 0 \$0.00 0 0 0.0 \$0.00 DSYCH REHAB-PUBLIC \$0.00 0 \$0.00 0 0.0 \$0.00 TARGETED CASE MANAGEMENT \$0.00 0 \$0.00 0 0.0 \$0.00 DSYCH REHAB-PUBLIC \$0.00 0 \$0.00 0 0 0.0 \$0.00 DSYCH REHAB-PUBLIC \$0.00 0 \$0.00 0 0 0.0 \$0.00 DSYCH REHAB-PUBLIC \$0.00 0 \$0.00 0 0.0 \$0.00 DSYCH REHAB-PUBLIC \$0.00 0 \$0.00 0 0 0.0 \$0.00 DSYCH REHAB-PUBLIC \$0.00 0 \$0.00 0 0 0.0 \$0.00 DSYCH REHAB-PUBLIC \$0.00 0 \$0.00 0 0 0.0 \$0.00 DSYCH REHAB-PUBLIC \$0.00 0 \$0.00 0 0 0.0 \$0.00 DSYCH REHAB-PUBLIC \$0.00 0 \$0.00 0 0 0.0 \$0.00 DSYCH REHAB-PUBLIC \$0.00 0 \$0.00 0 0 0.0 \$0.00 DSYCH REHAB-PUBLIC \$0.00 0 \$0.00 0 0 0.0 \$0.00 DSYCH REHAB-PUBLIC \$0.00 0 \$0.00 0 0 0.0 \$0.00 DSYCH REHAB-PUBLIC \$0.00 0 \$0.00 0 0 0.0 \$0.00 DSYCH REHAB-PUBLIC \$0.00 0 \$0.00 0 0 0.0 \$0.00 DSYCH REHAB-PUBLIC \$0.00 0 \$0.00 0 0 0.0 \$0.00 DSYCH REHAB-PUBLIC \$0.00 0 \$0.00 0 0 0.0 \$0.00 DSYCH REHAB-PUBLIC \$0.00 0 \$0.00 0 0 0.0 \$0.00 DSYCH REHAB-PUBLIC \$0.00 0 \$0.00 0 0 0.0 \$0.00 DSYCH REHAB-PUBLIC \$0.00 0 \$0.00 0 0 0.0 \$0.00 DSYCH REHAB-PUBLIC \$0.00 0 \$0.00 0 0 0.0 \$0.00 DSYCH REHAB-PUBLIC \$0.00 0 \$0.00 0 0 0.0 \$0.00 DSYCH REHAB-PUBLIC \$0.00 0 \$0.00 0 0 0.0 \$0.00 DSYCH REHAB-PUBLIC \$0.00 0 \$0.00 0 0 0.0 \$0.00 DSYCH REHAB-PUBLIC \$0.00 0 \$0.00 0 0 0.0 \$0.00 DSYCH REHAB-PUBLIC \$0.00 0 \$0.00 0 0 0.0 \$0.00 DSYCH REHAB-PUBLIC \$0.00 0 0 \$0.00 0 0 0.0 \$0.00 DSYCH REHAB-PUBLIC \$0.00 0 0 \$0.00 0 0 0.0 \$0.00 0 0 0.0 \$0.00 DSYCH REHAB-PUBLIC \$0.00 0 0 0 0.0 \$0.00 0 0 0.0 \$0.00	PART-B	\$0.00	0	\$0.00			
PRIVATE HOME ICF/ID \$0.00 0 \$0.00 0 0.0 \$0.00 ID/DD WAIVER \$0.00 0 \$0.00 0 0 0.0 \$0.00 PSYCH REHAB-PRIVATE \$0.00 0 \$0.00 0 0 0.0 \$0.00 CSTAR - PRIVATE \$0.00 0 \$0.00 0 0 0.0 \$0.00 TARGETED CASE MANAGEMENT \$0.00 0 \$0.00 0 0 0.0 \$0.00 COMMUNITY SUPPORT WAIVER \$0.00 0 \$0.00 0 0 0.0 \$0.00 CERT COMM BEHAV HLTH CLINC \$0.00 0 \$0.00 0 0 0.0 \$0.00 STATE INSTITUTIONS \$0.00 0 \$0.00 0 0 0.0 \$0.00 ICF/INTELLECTUAL DISABILITIES \$0.00 0 \$0.00 0 0 0.0 \$0.00 PSYCH CARE UNDER AGE 22 \$0.00 0 \$0.00 0 0 0.0 \$0.00 PSYCH CARE UNDER AGE 22 \$0.00 0 \$0.00 0 0 0.0 \$0.00 PSYCH REHAB-PUBLIC \$0.00 0 \$0.00 0 0 0.0 \$0.00 TARGETED CASE MANAGEMENT \$0.00 0 \$0.00 0 0 0.0 \$0.00 TARGETED CASE MANAGEMENT \$0.00 0 \$0.00 0 0 0.0 \$0.00 FSD CASE MANAGEMENT \$0.00 0 \$0.00 0 0 0.0 \$0.00 FSD CASE MANAGEMENT \$0.00 0 \$0.00 0 0 0.0 \$0.00 FSD CASE MANAGEMENT \$0.00 0 \$0.00 0 0 0.0 \$0.00 EPSDT SERVICES \$0.00 0 \$0.00 0 0 0.0 \$0.00 EPSDT TERREAL SERVICES \$0.00 0 \$0.00 0 0 0.0 \$0.00 EPSDT TERREAL SERVICES \$0.00 0 \$0.00 0 0 0.0 \$0.00 MANAGED CARE PREMIUMS \$0.00 0 \$0.00 0 0.0 \$0.00 MANAGED CARE PREMIUMS \$0.00 0 \$0.00 0 0.0 \$0.00 MANAGED CARE PREMIUMS \$0.00 0 \$0.00 0 0.0 \$0.00 MANAGED CARE PREMIUMS \$0.00 0 \$0.00 0 0.0 \$0.00 MANAGED CARE PREMIUMS \$0.00 0 \$0.00 0 0.0 \$0.00 MANAGED CARE PREMIUMS \$0.00 0 \$0.00 0 0.0 \$0.00 MANAGED CARE PREMIUMS \$0.00 0 \$0.00 0 0.0 \$0.00 MANAGED CARE PREMIUMS \$0.00 0 \$0.00 0 0.0 \$0.00 MANAGED CARE PREMIUMS	MENTAL HEALTH SERVICES	\$0.00	0 *	\$0.00	0	0.0	\$0.00
PSYCH REHAB-PRIVATE \$0.00 0 \$0.00 0 0.0 \$0.00 0 0.0 \$0.00 CSTAR - PRIVATE \$0.00 0 \$0.00 0 \$0.00 0 0.0 \$0.00 0 0.0 \$0.00 0 0.0 \$0.00 0 0.0 \$0.00 0 0.0 \$0.00 0 0.0 \$0.00 0 0.0 \$0.00 0 0.0 \$0.00 0 0.0 \$0.00 0 0.0 \$0.00 0 0.0 \$0.00 0 0.0 \$0.00 0 0.0 \$0.00 0 0.0 \$0.00 0 0.0 \$0.00 0 0.0 \$0.00 0 0.0 \$0.00 0 0.0 \$0.00 0 0.0 \$0.00 0 0.0 \$0.00 0 0.0 \$0.00 0 0.0 \$0.00 0 0.0 \$0.00 0 0 0.0 \$0.00 0 0 0.0 \$0.00 0 0 0.0 \$0.00 0 0 0.0 \$0.00 0 0 0.0 \$0.00 0 0 0.0 \$0.00 0 0 0.0 \$0.00 0 0 0.0 \$0.00 0 0 0.0 \$0.00 0 0 0.0 \$0.00 0 0 0.0 \$0.00 0 0 0.0 \$0.00 0 0 0.0 \$0.00 0 0 0.0 \$0.00 0 0 0.0 \$0.00 0 0 0.0 \$0.00 0 0 0.0 \$0.00 0 0 0.0 \$0.00 0 0 0.0 \$0.00 0 0 0.0 \$0.00 0 0 0.0 \$0.00 0 0 0.0 \$0.00 0 0 0.0 \$0.00 0 0 0.0 \$0.00 0 0 0.0 \$0.00 0 0 0.0 \$0.00 0 0 0.0 \$0.00 0 0 0.0 \$0.00 0 0 0.0 \$0.00 0 0 0.0 \$0.00 0 0 0.0 \$0.00 0 0 0.0 \$0.00 0 0 0.0 \$0.00 0 0 0.0 \$0.00 0 0 0.0 \$0.00 0 0 0.0 \$0.00 0 0 0.0 \$0.00 0 0 0.0 \$0.00 0 0 0.0 \$0.00 0 0 0.0 \$0.00 0 0 0.0 \$0.00 0 0 0.0 \$0.00 0 0 0.0 \$0.00 0 0 0.0 \$0.00 0 0 0.0 \$0.00 0 0 0.0 \$0.00 0 0 0.0 \$0.00 0 0 0.0 \$0.00 0 0 0.0 \$0.00 0 0 0.0 \$0.00 0 0 0.0 \$0.00 0 0 0.0 \$0.00 0 0 0.0 \$0.00 0 0 0.0 \$0.00 0 0 0.0 \$0.00 0 0 0.0 \$0.00 0 0 0.0 \$0.00 0 0 0.0 \$0.00 0 0 0.0 \$0.00 0 0 0.0 \$0.00 0 0 0.0 \$0.00 0 0 0.0 \$0.00 0 0 0.0 \$0.00 0 0 0.0 \$0.00 0 0 0.0 \$0.00 0 0 0.0 \$0.00 0 0 0.0 \$0.00 0 0 0.0 \$0.00 0 0 0.0 \$0.00 0 0 0.0 \$0.00 0 0 0.0 \$0.00 0 0 0.0 \$0.00 0 0 0.0 \$0.00 0 0 0.0 \$0.00 0 0 0.0 \$0.00 0 0 0.0 \$0.00 0 0 0.0 \$0.00 0 0 0.0 \$0.00 0 0 0.0 \$0.00 0 0 0.0 \$0.00 0 0 0.0 \$0.00 0 0 0.0 \$0.00 0 0 0.0 \$0.00 0 0 0.0 \$0.00 0 0 0.0 \$0.00 0 0 0.0 \$0.00 0 0 0.0 \$0.00 0 0 0.0 \$0.00 0 0 0.0 \$0.00 0 0 0.0 \$0.00 0 0 0.0 \$0.00 0 0 0.0 \$0.00 0 0 0.0 \$0.00 0 0 0.0 \$0.00 0 0 0.0 \$0.00 0 0 0.0 \$0.00 0 0 0.0 \$0.00 0 0 0.0 \$0.00 0 0 0.0 \$0.00 0 0 0.0 \$0.00 0 0 0.0 \$0.00 0 0 0.0 \$0.00 0 0 0.0 \$0.00 0 0 0.0 \$0.00 0 0 0.0 \$0.00 0 0 0.0 \$0.00 0 0 0.0 \$0.00 0 0 0.0 \$0.00 0 0 0.0 \$0.00 0 0 0.0 \$0.00 0 0 0.0 \$0.00 0 0 0.0 \$0.00 0 0 0.0 \$0.00 0 0 0.0 \$0.00 0 0 0.0 \$0.00 0 0 0.0 \$0.00 0 0 0.0 \$0.00 0 0 0.0 \$0.00 0 0 0.0 \$0.00 0 0 0.0	PRIVATE HOME ICF/ID		0		0		\$0.00
CSTAR - PRIVATE \$0.00 0 \$0.00 0 \$0.00 TARGETED CASE MANAGEMENT \$0.00 0 \$0.00 0 0.00 \$0.00 COMMUNITY SUPPORT WAIVER \$0.00 0 \$0.00 0 0.00 \$0.00 CERT COMM BEHAV HLTH CLINC \$0.00 0 \$0.00 0 0.00 \$0.00 STATE INSTITUTIONS \$0.00 0 \$0.00 0 0.00 \$0.00 ICP/INTELLECTUAL DISABILITIES \$0.00 0 \$0.00 0 0.0 \$0.00 MENTAL HOSPITAL \$0.00 0 \$0.00 0 0.0 \$0.00 PSYCH CARE UNDER AGE 22 \$0.00 0 \$0.00 0 0.0 \$0.00 PSYCH REHAB-PUBLIC \$0.00 0 \$0.00 0 0.0 \$0.00 CSTAR - PUBLIC \$0.00 0 \$0.00 0 0.0 \$0.00 TARGETED CASE MANAGEMENT \$0.00 0 \$0.00 0 0.0 \$0.00				1			7
TARGETED CASE MANAGEMENT \$0.00 0 \$0.00 0 0.0 \$0.00 COMMUNITY SUPPORT WAIVER \$0.00 0 \$0.00 0 0.0 \$0.00 0 0.0 \$0.00 CERT COMM BEHAV HLTH CLINC \$0.00 0 \$0.00 0 0.0 \$0.00 0 0.0 \$0.00 CERT COMM BEHAV HLTH CLINC \$0.00 0 \$0.00 0 0.0 \$0.00 0 0.0 \$0.00 CERT INSTITUTIONS \$0.00 0 0 \$0.00 0 0.0 \$0.00 0 0.0 \$0.00 CERT INSTITUTIONS \$0.00 0 0 \$0.00 0 0 0.0 \$0.00 0 0.0 \$0.00 0 0.0 \$0.00 0 0.0 \$0.00 0 0 0.0 \$0.00 0 0 0.0 \$0.00 0 0 0.0 \$0.00 0 0 0.0 \$0.00 0 0.0 \$0.00 0 0 0.0 \$0.00 0 0 0.0 \$0.00 0 0 0.0 \$0.00 0 0 0.0 \$0.00 0 0 0.0 \$0.00 0 0 0.0 \$0.00 0 0 0.0 \$0.00 0 0 0.0 \$0.00 0 0 0.0 \$0.00 0 0 0.0 \$0.00 0 0 0.0 \$0.00 0 0 0.0 \$0.00 0 0 0.0 \$0.00 0 0 0.0 \$0.00 0 0 0.0 \$0.00 0 0 0.0 \$0.00 0 0 0.0 \$0.00 0 0 0.0 \$0.00 0 0 0.0 \$0.00 0 0 0.0 \$0.00 0 0 0.0 \$0.00 0 0 0.0 \$0.00 0 0.0 \$0.00 0 0 0.0 \$0.00 0 0 0.0 \$0.00 0 0 0.0 \$0.00 0 0 0.0 \$0.00 0 0.0 \$0.00 0 0 0.0 \$0.00 0 0 0.0 \$0.00 0 0 0.0 \$0.00 0 0 0.0 \$0.00 0 0 0.0 \$0.00 0 0 0.0 \$0.00 0 0 0.0 \$0.00 0 0 0.0 \$0.00 0 0.0 \$0.00 0 0 0.0 \$0.00 0 0 0.0 \$0.00 0 0 0.0 \$0.00 0 0 0.0 \$0.00 0 0.0 \$0.00 0 0 0.0 \$0.00 0 0 0.0 \$0.00 0 0 0.0 \$0.00 0 0 0.0 \$0.00 0 0 0.0 \$0.00 0 0 0.0 \$0.00 0 0 0.0 \$0.00 0 0 0.0 \$0.00 0 0.0 \$0.00 0 0 0.0 \$0.00 0 0 0.0 \$0.00 0 0 0.0 \$0.00 0 0 0.0 \$0.00 0 0.0 \$0.00 0 0 0.0 \$0.00 0 0 0.0 \$0.00 0 0 0.0 \$0.00 0 0 0.0 \$0.00 0 0 0.0 \$0.00 0 0 0.0 \$0.00 0 0 0.0 \$0.00 0 0 0.0 \$0.00 0 0.0 \$0.00 0 0 0.0 \$0.00 0 0 0.0 \$0.00 0 0 0.0 \$0.00 0 0 0.0 \$0.00 0 0 0.0 \$0.00 0 0 0.0 \$0.00 0 0 0.0 \$0.00 0 0 0.0 \$0.00 0 0 0.0 \$0.00 0 0 0.0 \$0.00 0 0 0.0 \$0.00 0 0 0.0 \$0.00 0 0 0.0 \$0.00 0 0 0.0 \$0.00 0 0 0.0 \$0.00 0 0 0.0 \$0.00 0 0 0.0 \$0.00 0 0 0.0 \$0.00 0 0 0.0 \$0.00 0 0 0.0 \$0.00 0 0 0.0 \$0.00 0 0 0.0 \$0.00 0 0.0 \$0.00 0 0 0.0 \$0.00 0 0 0.0 \$0.00 0 0 0.0 \$0.00 0 0 0.0 \$0.00 0 0.0 \$0.00 0 0 0.0 \$0.00 0 0 0.0 \$0.00 0 0 0.0 \$0.00 0 0 0.0 \$0.00 0 0 0.0 \$0.00 0 0 0.0 \$0.00 0 0 0.0 \$0.00 0 0 0.0 \$0.00 0 0 0.0 \$0.00 0 0 0.0 \$0.00 0 0 0.0 \$0.00 0 0 0.0 \$0.00 0 0 0.0 \$0.00 0 0 0.0 \$0.00 0 0 0.0 \$0.00 0 0 0.0 \$0.00 0 0 0.0 \$0.00 0 0 0.0 \$0.00 0 0 0.0 \$0.00 0 0 0.0 \$0.00 0 0 0.0 \$0.00 0 0 0.0 \$0.00							
COMMUNITY SUPPORT WAIVER \$0.00 0 \$0.00 \$0.00 \$0.00 \$0.00 \$0.00 \$0.00 \$0.00 \$0.00 \$0.00 \$0.00 \$0.00 \$0.00 \$0.00 \$0.00 \$0.00 \$0.00 \$0.00 \$0.00 \$0.00 \$0.00 \$0.00 \$0.00 \$0.00 \$0.00 \$0.00 \$0.00 \$0.00 \$0.00 \$0.00 \$0.00 \$0.00 \$0.00 \$0.00 \$0.00 \$0.00 \$0.00 \$0.00 \$0.00 \$0.00 \$0.00 \$0.00 \$0.00 \$0.00 \$0.00 \$0.00 \$0.00 \$0.00 \$0.00 \$0.00 \$0.00 \$0.00 \$0.00 \$0.00 \$0.00 \$0.00 \$0.00 \$0.00 \$0.00 \$0.00 \$0.00 \$0.00 \$0.00 \$0.00 \$0.00 \$0.00 \$0.00 \$0.00 \$0.00 \$0.00 \$0.00 \$0.00 \$0.00 \$0.00 \$0.00 \$0.00 \$0.00 \$0.00 \$0.00 \$0.00 \$0.00 \$0.00 \$0.00 \$0.00 \$0.00 \$0.00 \$0.00 \$0.00 \$0.00 \$0.00 \$0.00 \$0.00 \$0.00 \$0.00 \$0.00 \$0.00 \$0.00 \$0.00 \$0.00 \$0.00 \$0.00 \$0.00 \$0.00 \$0.00 \$0.00 \$0.00 \$0.00 \$0.00 \$0.00 \$0.00 \$0.00 \$0.00 \$0.00 \$0.00 \$0.00 \$0.00 \$0.00 \$0.00 \$0.00 \$0.00 \$0.00 \$0.00 \$0.00 \$0.00 \$0.00 \$0.00 \$0.00 \$0.00 \$0.00 \$0.00 \$0.00 \$0.00 \$0.00 \$0.00 \$0.00 \$0.00 \$0.00 \$0.00 \$0.00 \$0.00 \$0.00 \$0.00 \$0.00 \$0.00 \$0.00 \$0.00 \$0.00 \$0.00 \$0.00 \$0.00 \$0.00 \$0.00 \$0.00 \$0.00 \$0.00 \$0.00 \$0.00 \$0.00 \$0.00 \$0.00 \$0.00 \$0.00 \$0.00 \$0.00 \$0.00 \$0.00 \$0.00 \$0.00 \$0.00 \$0.00 \$0.00 \$0.00 \$0.00 \$0.00 \$0.00 \$0.00 \$0.00 \$0.00 \$0.00 \$0.00 \$0.00 \$0.00 \$0.00 \$0.00 \$0.00 \$0.00 \$0.00 \$0.00 \$0.00 \$0.00 \$0.00 \$0.00 \$0.00 \$0.00 \$0.00 \$0.00 \$0.00 \$0.00 \$0.00 \$0.00 \$0.00 \$0.00 \$0.00 \$0.00 \$0.00 \$0.00 \$0.00 \$0.00 \$0.00 \$0.00 \$0.00 \$0.00 \$0.00 \$0.00 \$0.00 \$0.00 \$0.00 \$0.00 \$0.00 \$0.00 \$0.00 \$0.00 \$0.00 \$0.00 \$0.00 \$0.00 \$0.00 \$0.00 \$0.00 \$0.00 \$0.00 \$0.00 \$0.00 \$0.00 \$0.00 \$0.00 \$0.00 \$0.00 \$0.00 \$0.00 \$0.00 \$0.00 \$0.00 \$0.00 \$0.00 \$0.00 \$0.00 \$0.00 \$0.00 \$0.00 \$0.00 \$0.00 \$0.00 \$0.00 \$0.00 \$0.00 \$0.00 \$0.00 \$0.00 \$0.00 \$0.00 \$0.00 \$0.00 \$0.00 \$0.00 \$0.00 \$0.00 \$0.00 \$0.00 \$0.00 \$0.00 \$0.00 \$0.00 \$0.00 \$0.00 \$0.00 \$0.00 \$0.00 \$0.00 \$0.00 \$0.00 \$0.00 \$0.00 \$0.00 \$0.00 \$0.00 \$0.00 \$0.00 \$0.00 \$0.00 \$0.00 \$0.00 \$0.00 \$0.00 \$0.00 \$0.00 \$0.00 \$0.00 \$0.00 \$0.00 \$0.00 \$0.00 \$0.00 \$0.00 \$0.00 \$0.00 \$0.00 \$0.00 \$0.00 \$0.00 \$0.00 \$0.00 \$0.00 \$0.00 \$0.00 \$0.00 \$0.00 \$0.00 \$0.00 \$0.00 \$0.00 \$0.00 \$0.00 \$0.00 \$0.00 \$0.00 \$0.00 \$0.00 \$0.00 \$0.00 \$0.00 \$0.00 \$0.00 \$0.00 \$0.00 \$0.00 \$0.							
CERT COMM BEHAV HLTH CLINC							
ICF/INTELLECTUAL DISABILITIES \$0.00 0 \$0.00 \$0.00 \$0.00							\$0.00
ICF/INTELLECTUAL DISABILITIES \$0.00 0 \$0.00 \$0.00 \$0.00	STATE INSTITUTIONS	\$0.00	0 *	\$0.00	0	0.0	\$0.00
PSYCH CARE UNDER AGE 22 \$0.00 0 \$0.00 \$0.00 \$0.00 \$0.00 \$0.00 \$0.00 \$0.00 \$0.00 \$0.00 \$0.00 \$0.00 \$0.00 \$0.00 \$0.00 \$0.00 \$0.00 \$0.00 \$0.00 \$0.00 \$0.00 \$0.00 \$0.00 \$0.00 \$0.00 \$0.00 \$0.00 \$0.00 \$0.00 \$0.00 \$0.00 \$0.00 \$0.00 \$0.00 \$0.00 \$0.00 \$0.00 \$0.00 \$0.00 \$0.00 \$0.00 \$0.00 \$0.00 \$0.00 \$0.00 \$0.00 \$0.00 \$0.00 \$0.00 \$0.00 \$0.00 \$0.00 \$0.00 \$0.00 \$0.00 \$0.00 \$0.00 \$0.00 \$0.00 \$0.00 \$0.00 \$0.00 \$0.00 \$0.00 \$0.00 \$0.00 \$0.00 \$0.00 \$0.00 \$0.00 \$0.00 \$0.00 \$0.00 \$0.00 \$0.00 \$0.00 \$0.00 \$0.00 \$0.00 \$0.00 \$0.00 \$0.00 \$0.00 \$0.00 \$0.00 \$0.00 \$0.00 \$0.00 \$0.00 \$0.00 \$0.00 \$0.00 \$0.00 \$0.00 \$0.00 \$0.00 \$0.00 \$0.00 \$0.00 \$0.00 \$0.00 \$0.00 \$0.00 \$0.00 \$0.00 \$0.00 \$0.00 \$0.00 \$0.00 \$0.00 \$0.00 \$0.00 \$0.00 \$0.00 \$0.00 \$0.00 \$0.00 \$0.00 \$0.00 \$0.00 \$0.00 \$0.00 \$0.00 \$0.00 \$0.00 \$0.00 \$0.00 \$0.00 \$0.00 \$0.00 \$0.00 \$0.00 \$0.00 \$0.00 \$0.00 \$0.00 \$0.00 \$0.00 \$0.00 \$0.00 \$0.00 \$0.00 \$0.00 \$0.00 \$0.00 \$0.00 \$0.00 \$0.00 \$0.00 \$0.00 \$0.00 \$0.00 \$0.00 \$0.00 \$0.00 \$0.00 \$0.00 \$0.00 \$0.00 \$0.00 \$0.00 \$0.00 \$0.00 \$0.00 \$0.00 \$0.00 \$0.00 \$0.00 \$0.00 \$0.00 \$0.00 \$0.00 \$0.00 \$0.00 \$0.00 \$0.00 \$0.00 \$0.00 \$0.00 \$0.00 \$0.00 \$0.00 \$0.00 \$0.00 \$0.00 \$0.00 \$0.00 \$0.00 \$0.00 \$0.00 \$0.00 \$0.00 \$0.00 \$0.00 \$0.00 \$0.00 \$0.00 \$0.00 \$0.00 \$0.00 \$0.00 \$0.00 \$0.00 \$0.00 \$0.00 \$0.00 \$0.00 \$0.00 \$0.00 \$0.00 \$0.00 \$0.00 \$0.00 \$0.00 \$0.00 \$0.00 \$0.00 \$0.00 \$0.00 \$0.00 \$0.00 \$0.00 \$0.00 \$0.00 \$0.00 \$0.00 \$0.00 \$0.00 \$0.00 \$0.00 \$0.00 \$0.00 \$0.00 \$0.00 \$0.00 \$0.00 \$0.00 \$0.00 \$0.00 \$0.00 \$0.00 \$0.00 \$0.00 \$0.00 \$0.00 \$0.00 \$0.00 \$0.00 \$0.00 \$0.00 \$0.00 \$0.00 \$0.00 \$0.00 \$0.00 \$0.00 \$0.00 \$0.00 \$0.00 \$0.00 \$0.00 \$0.00 \$0.00 \$0.00 \$0.00 \$0.00 \$0.00 \$0.00 \$0.00 \$0.00 \$0.00 \$0.00 \$0.00 \$0.00 \$0.00 \$0.00 \$0.00 \$0.00 \$0.00 \$0.00 \$0.00 \$0.00 \$0.00 \$0.00 \$0.00 \$0.00 \$0.00 \$0.00 \$0.00 \$0.00 \$0.00 \$0.00 \$0.00 \$0.00 \$0.00 \$0.00 \$0.00 \$0.00 \$0.00 \$0.00 \$0.00 \$0.00 \$0.00 \$0.00 \$0.00 \$0.00 \$0.00 \$0.00 \$0.00 \$0.00 \$0.00 \$0.00 \$0.00 \$0.00 \$0.00 \$0.00 \$0.00 \$0.00 \$0.00 \$0.00 \$0.00 \$0.00 \$0.00 \$0.00 \$0.00 \$0.00 \$0.00 \$0.00 \$0.00 \$0.00 \$0.00 \$0.00 \$0.00 \$0.00 \$0.00 \$0.00 \$0.0				1			\$0.00
PSYCH REHAB-PUBLIC \$0.00 0 \$0.00 0 \$0.00 CSTAR - PUBLIC \$0.00 0 \$0.00 0 \$0.00 TARGETED CASE MANAGEMENT \$0.00 0 \$0.00 0 \$0.00 FSD CASE MANAGEMENT \$0.00 0 \$0.00 0 \$0.00 EPSDT SERVICES \$0.00 0 \$0.00 0 \$0.00 EPSDT SCREENINGS \$0.00 0 \$0.00 0 \$0.00 EPSDT REFERRAL SERVICES \$0.00 0 \$0.00 0 \$0.00 EPSDT TARGETED CASE MGMT \$0.00 0 \$0.00 0 \$0.00 MANAGED CARE PREMIUMS \$0.00 0 * \$0.00 0 \$0.00							\$0.00
CSTAR - PUBLIC \$0.00 0 \$0.00 \$0.00 TARGETED CASE MANAGEMENT \$0.00 0 \$0.00 0 \$0.00 FSD CASE MANAGEMENT \$0.00 0 \$0.00 0 \$0.00 EPSDT SERVICES \$0.00 0 * \$0.00 0 \$0.00 EPSDT REFERRAL SERVICES \$0.00 0 \$0.00 \$0.00 EPSDT TARGETED CASE MGMT \$0.00 0 \$0.00 \$0.00 MANAGED CARE PREMIUMS \$0.00 0 * \$0.00 \$0.00							
TARGETED CASE MANAGEMENT \$0.00 0 \$0.00 \$0.00 FSD CASE MANAGEMENT \$0.00 0 \$0.00 0 0.00 \$0.00 EPSDT SERVICES \$0.00 0 \$0.00 0 0.00 \$0.00 EPSDT REFERRAL SERVICES \$0.00 0 \$0.00 0 0.00 \$0.00 EPSDT TARGETED CASE MGMT \$0.00 0 \$0.00 0 0.00 \$0.00 MANAGED CARE PREMIUMS \$0.00 0 * \$0.00 \$0.00 0 \$0.00 \$0.00 \$0.00 \$0.00 \$0.00 \$0.00 \$0.00 \$0.00 \$0.00 \$0.00 \$0.00 \$0.00 \$0.00 \$0.00 \$0.00 \$0.00 \$0.00 \$0.00 \$0.00 \$0.00 \$0.00 \$0.00 \$0.00 \$0.00 \$0.00 \$0.00 \$0.00 \$0.00 \$0.00 \$0.00 \$0.00 \$0.00 \$0.00 \$0.00 \$0.00 \$0.00 \$0.00 \$0.00 \$0.00 \$0.00 \$0.00 \$0.00 <td< td=""><td></td><td></td><td></td><td></td><td></td><td></td><td></td></td<>							
FSD CASE MANAGEMENT \$0.00 0 \$0.00 \$0.00 EPSDT SERVICES \$0.00 0 * \$0.00 0 \$0.00 EPSDT SCREENINGS \$0.00 0 \$0.00 0 \$0.00 0 \$0.00 EPSDT REFERRAL SERVICES \$0.00 0 \$0.00 0 \$0.00 0 \$0.00 \$0.00 EPSDT TARGETED CASE MGMT \$0.00 0 \$0.00 0 \$0.00 \$0.00 \$0.00 \$0.00 MANAGED CARE PREMIUMS \$0.00 0 * \$0.00 \$0.00 \$0.00 \$0.00 \$0.00 \$0.00 \$0.00 \$0.00 \$0.00 \$0.00 \$0.00 \$0.00 \$0.00 \$0.00 \$0.00 \$0.00 \$0.00 \$0.00 \$0.00 \$0.00 \$0.00 \$0.00 \$0.00 \$0.00 \$0.00 \$0.00 \$0.00 \$0.00 \$0.00 \$0.00 \$0.00 \$0.00 \$0.00 \$0.00 \$0.00 \$0.00 \$0.00 \$0.00 \$0.00 \$0.00 \$0.00 \$0.00 \$0.00 \$0.00 \$0.00 \$0.00 \$0.00 \$0.				1			
EPSDT SCREENINGS \$0.00 0 \$0.00 \$0.00 EPSDT REFERRAL SERVICES \$0.00 0 \$0.00 0 \$0.00 EPSDT TARGETED CASE MGMT \$0.00 0 \$0.00 0 \$0.00 MANAGED CARE PREMIUMS \$0.00 0 * \$0.00 \$0.00 0							\$0.00
EPSDT SCREENINGS \$0.00 0 \$0.00 \$0.00 EPSDT REFERRAL SERVICES \$0.00 0 \$0.00 0 \$0.00 EPSDT TARGETED CASE MGMT \$0.00 0 \$0.00 0 \$0.00 MANAGED CARE PREMIUMS \$0.00 0 * \$0.00 \$0.00 0	EPSDT SERVICES	\$0.00	0 *	\$0.00	0	0.0	\$0.00
EPSDT REFERRAL SERVICES \$0.00 0 \$0.00 \$0.00 EPSDT TARGETED CASE MGMT \$0.00 0 \$0.00 0 \$0.00 MANAGED CARE PREMIUMS \$0.00 0 * \$0.00 \$0.00				1			
MANAGED CARE PREMIUMS \$0.00 0 * \$0.00	EPSDT REFERRAL SERVICES	\$0.00	0		0	0.0	\$0.00
	EPSDT TARGETED CASE MGMT	\$0.00	0	\$0.00	0	0.0	\$0.00
TOTAL \$0.00 0 * \$0.00	MANAGED CARE PREMIUMS	\$0.00	0 *	\$0.00			
I WO.OOI U WO.OOI I	TOTAL	\$0.00	0 *	\$0.00			

^{*} Unduplicated total.

^{**} Recipients are not added to the total.

ELIGIBILITY CATEGORY: TITLE XIX - HDN

NUMBER OF ELIGIBLES ENROLLED ON 09/30/18: 13,887

			COST PER	UNITS OF	UNITS PER	COST PER
	EXPENDITURES	RECIPIENTS	RECIPIENT	SERVICE	RECIPIENT	SERVICE
NURSING FACILITIES	\$0.00	0 *	\$0.00	0	0.0	\$0.00
HOSPITALS	\$1,821,180.45	883 *	\$2,062.49	5,165	5.9	\$352.60
INPATIENT	\$1,603,409.23	218	\$7,355.09	2,171	10.0	\$738.56
OUTPATIENT	\$217,771.22	710	\$306.72	2,994	4.2	\$72.74
DENTAL SERVICES	\$5,447.43	50 *	\$108.95	217	4.3	\$25.10
DENTAL SERVICES	φ5,447.45	50	\$106.95	217	4.3	\$25.10
PHARMACY	\$1,983,696.42	5,656 *	\$350.72	17,544	3.1	\$113.07
						•
PART D - COPAYS	\$39.87	14 *	\$2.85	56	4.0	\$0.71
PHYSICIAN RELATED	\$304,049.91	1.427 *	\$213.07	8,355	5.9	\$36.39
PHYSICIAN	\$394.32	8	\$49.29	7	0.9	\$56.33
CLINIC	\$146,480.95	592	\$247.43	4,909	8.3	\$29.84
FAMILY PLANNING	\$25,998.24	340	\$76.47	1,253	3.7	\$20.75
X-RAY AND LAB NURSE PRACTITIONER	\$7,918.98	79	\$100.24	257	3.3	\$30.81
PODIATRY	\$28.99 \$151.43	1 2	\$28.99 \$75.72	1 3	1.0 1.5	\$28.99 \$50.48
CRNA SERVICES	\$0.00	0	\$0.00	0	0.0	\$0.00
RURAL HEALTH CLINICS	\$24,236.59	149	\$162.66	179	1.2	\$135.40
CASE MANAGEMENT	\$30.00	1	\$30.00	1	1.0	\$30.00
FED QUALIFIED HEALTH CARE	\$25,927.49	99	\$261.89	274	2.8	\$94.63
PSYCHOLOGIST SERVICES	\$72,882.92	338	\$215.63	1,471	4.4	\$49.55
IN-HOME SERVICES	\$3,154.99	3 *	\$1,051.66	794	264.7	\$3.97
HOME HEALTH SERVICES	\$695.60	2	\$347.80	12	6.0	\$57.97
ADULT DAY HEALTH CARE	\$1,147.29	1	\$1,147.29	501	501.0	\$2.29
AGED AND DISABLED WAIVER	\$0.00	0	\$0.00	0	0.0	\$0.00
PERSONAL CARE AIDS WAIVER	\$1,312.10 \$0.00	1	\$1,312.10 \$0.00	281	281.0	\$4.67
PHYSICAL DISABLED WAIVER	\$0.00	0	\$0.00	0	0.0	\$0.00 \$0.00
INDEPENDENT LIVING WAIVER	\$0.00	0	\$0.00	0	0.0	\$0.00
REHAB AND SPECIALTY SERVICES	\$117,457.91	14,155 *	\$8.30	18,780	1.3	\$6.25
AUDIOLOGY SERVICES	\$52.11	2	\$26.06	3	1.5	\$17.37
OPTOMETRIC SERVICES DURABLE MEDICAL EQUIPMENT	\$2,373.86 \$63,563.25	34 48	\$69.82 \$1.324.23	116 485	3.4 10.1	\$20.46 \$131.06
AMBULANCE SERVICES	\$49,861.96	38	\$1,312.16	2,368	62.3	\$21.06
REHABILITATION CENTER	\$50.00	1	\$50.00	4	4.0	\$12.50
HOSPICE	\$0.00	0	\$0.00	0	0.0	\$0.00
NON-EMERGENCY TRANS	\$1,489.61	14,143	\$0.11	15,800	1.1	\$0.09
NON-PARTICIPATING PROV COMPREHENSIVE DAY REHAB	\$0.00 \$0.00	0	\$0.00 \$0.00	0	0.0	\$0.00 \$0.00
DISEASE MANAGEMENT	\$67.12	4	\$16.78	4	1.0	\$16.78
	Ψ07.12		ψ10.7 g		1.0	Ψ10.70
BUY-IN PREMIUMS	\$0.00	0 **	\$0.00			
PART-A	\$0.00	0	\$0.00			
PART-B	\$0.00	0	\$0.00			
MENTAL HEALTH SERVICES	\$2,531,251.20	1,682 *	\$1,504.91	83,450	49.6	\$30.33
PRIVATE HOME ICF/ID	\$0.00	0	\$0.00	0	0.0	\$0.00
ID/DD WAIVER	\$1,211,282.21	143	\$8,470.50	31,650	221.3	\$38.27
PSYCH REHAB-PRIVATE	\$217,628.46	216	\$1,007.54	4,773	22.1	\$45.60
CSTAR - PRIVATE	\$128,808.29	53	\$2,430.35	7,923	149.5	\$16.26
TARGETED CASE MANAGEMENT COMMUNITY SUPPORT WAIVER	\$191,925.16 \$74,316.65	475 39	\$404.05 \$1,905.56	22,190 13,850	46.7 355.1	\$8.65 \$5.37
CERT COMM BEHAV HLTH CLINC	\$707,290.43	985	\$718.06	3,064	3.1	\$230.84
			·			
STATE INSTITUTIONS	\$5,683,294.20	1,269 *	\$4,478.56	41,886	33.0	\$135.68
ICF/INTELLECTUAL DISABILITIES	\$0.00	0	\$0.00	0	0.0	\$0.00
MENTAL HOSPITAL PSYCH CARE UNDER AGE 22	\$0.00 \$35,718.20	0 2	\$0.00 \$17,859.10	0 62	0.0 31.0	\$0.00 \$576.10
PSYCH REHAB-PUBLIC	\$0.00	0	\$0.00	02	0.0	\$0.00
CSTAR - PUBLIC	\$0.00	0	\$0.00	0	0.0	\$0.00
TARGETED CASE MANAGEMENT	\$44,729.28	147	\$304.28	5,177	35.2	\$8.64
FSD CASE MANAGEMENT	\$5,602,846.72	1,177	\$4,760.28	36,647	31.1	\$152.89
EPSDT SERVICES	\$1,232,464.41	3,620 *	\$340.46	116,033	32.1	\$10.62
EPSDT SCREENINGS	\$1,232,464.41	3,620	\$340.46 \$146.33	309	3.6	\$40.25
EPSDT REFERRAL SERVICES	\$1,220,796.25	3,587	\$340.34	115,731	32.3	\$10.55
EPSDT TARGETED CASE MGMT	-\$770.00	3	-\$256.67	-7	-2.3	-\$110.00
MANAGED CARE PREMIUM	Фо оот тот ти	40.000 #	00.10.51			
MANAGED CARE PREMIUMS	\$3,305,565.74	13,300 *	\$248.54			
TOTAL	\$16,987,602.53	14,886 *	\$1,141.18			
	ψ. 0,007,002.00	. 1,000	Ψ1,1-11.10	ļ.		

^{*} Unduplicated total.

^{**} Recipients are not added to the total.

ELIGIBILITY CATEGORY: QUALIFIED MEDICARE BENEFICIARY (QMB)

NUMBER OF ELIGIBLES ENROLLED ON 09/30/18: 14,355

			COST PER	UNITS OF	UNITS PER	COST PER
	EXPENDITURES	RECIPIENTS	RECIPIENT	SERVICE	RECIPIENT	SERVICE
NURSING FACILITIES	\$1,200.66	11 *	\$109.15	130	11.8	\$9.24
HOSPITALS	\$92.039.05	691 *	\$133.20	7,180	10.4	\$12.82
INPATIENT	\$112.50	1	\$133.20	7,160	1.0	\$112.50
OUTPATIENT	\$91,926.55	690	\$133.23	7,179	10.4	\$12.80
	40.00	2 *	00.00		2.0	00.00
DENTAL SERVICES	\$0.00	0 *	\$0.00	0	0.0	\$0.00
PHARMACY	\$3,066.05	22 *	\$139.37	1,966	89.4	\$1.56
	* 1			·		
PART D - COPAYS	\$8,596.41	1,278 *	\$6.73	6,619	5.2	\$1.30
PHYSICIAN RELATED	\$109,904.59	1,609 *	\$68.31	11,733	7.3	\$9.37
PHYSICIAN	\$2,616.51	49	\$53.40	84	1.7	\$31.15
CLINIC	\$90,492.51	1,339	\$67.58	10,892	8.1	\$8.31
FAMILY PLANNING	\$0.00	0	\$0.00	0	0.0	\$0.00
X-RAY AND LAB NURSE PRACTITIONER	\$2,624.20	85	\$30.87	210 0	2.5	\$12.50
PODIATRY	\$0.00 \$1,581.46	0 60	\$0.00 \$26.36	123	0.0 2.1	\$0.00 \$12.86
CRNA SERVICES	\$0.00	0	\$0.00	0	0.0	\$0.00
RURAL HEALTH CLINICS	\$10,341.38	258	\$40.08	310	1.2	\$33.36
CASE MANAGEMENT	\$0.00	0	\$0.00	0	0.0	\$0.00
FED QUALIFIED HEALTH CARE PSYCHOLOGIST SERVICES	\$621.14 \$1,627.39	26 30	\$23.89 \$54.25	29 85	1.1 2.8	\$21.42 \$19.15
FSTCHOLOGIST SERVICES	\$1,027.39	30	φ54.25	00	2.0	\$19.15
IN-HOME SERVICES	\$0.00	0 *	\$0.00	0	0.0	\$0.00
HOME HEALTH SERVICES	\$0.00	0	\$0.00	0	0.0	\$0.00
ADULT DAY HEALTH CARE	\$0.00	0	\$0.00	0	0.0	\$0.00
AGED AND DISABLED WAIVER PERSONAL CARE	\$0.00 \$0.00	0	\$0.00 \$0.00	0	0.0 0.0	\$0.00 \$0.00
AIDS WAIVER	\$0.00	0	\$0.00	0	0.0	\$0.00
PHYSICAL DISABLED WAIVER	\$0.00	0	\$0.00	0	0.0	\$0.00
INDEPENDENT LIVING WAIVER	\$0.00	0	\$0.00	0	0.0	\$0.00
DELLAR AND OREGINETY OF DIVIDED	000 704 05	000 #	00404	5.000	4= 4	A 4 00
REHAB AND SPECIALTY SERVICES AUDIOLOGY SERVICES	\$28,761.05 \$50.11	339 *	\$84.84 \$50.11	5,889 2	17.4 2.0	\$4.88 \$25.06
OPTOMETRIC SERVICES	\$2.094.45	55	\$38.08	84	1.5	\$24.93
DURABLE MEDICAL EQUIPMENT	\$13,349.92	235	\$56.81	4,145	17.6	\$3.22
AMBULANCE SERVICES	\$13,073.67	56	\$233.46	1,644	29.4	\$7.95
REHABILITATION CENTER	\$0.00	0	\$0.00	0	0.0	\$0.00
HOSPICE NON-EMERGENCY TRANS	\$0.00 \$0.00	0	\$0.00 \$0.00	0	0.0 0.0	\$0.00 \$0.00
NON-PARTICIPATING PROV	\$192.90	7	\$27.56	14	2.0	\$13.78
COMPREHENSIVE DAY REHAB	\$0.00	0	\$0.00	0	0.0	\$0.00
DISEASE MANAGEMENT	\$0.00	0	\$0.00	0	0.0	\$0.00
DLIV IN DDEMILING	¢4.400.757.70	40.740 **	\$407.44			
BUY-IN PREMIUMS PART-A	\$1,468,757.70 \$6,667.40	10,710 ** 17	\$137.14 \$392.20			
PART-B	\$1,462,090.30	10,693	\$136.73			
MENTAL HEALTH SERVICES	\$0.00	0 *	\$0.00	0	0.0	\$0.00
PRIVATE HOME ICF/ID ID/DD WAIVER	\$0.00 \$0.00	0	\$0.00 \$0.00	0	0.0 0.0	\$0.00 \$0.00
PSYCH REHAB-PRIVATE	\$0.00	0	\$0.00	0	0.0	\$0.00
CSTAR - PRIVATE	\$0.00	0	\$0.00	0	0.0	\$0.00
TARGETED CASE MANAGEMENT	\$0.00	0	\$0.00	0	0.0	\$0.00
COMMUNITY SUPPORT WAIVER	\$0.00	0	\$0.00	0	0.0	\$0.00
CERT COMM BEHAV HLTH CLINC	\$0.00	0	\$0.00	0	0.0	\$0.00
STATE INSTITUTIONS	\$0.00	0 *	\$0.00	0	0.0	\$0.00
ICF/INTELLECTUAL DISABILITIES	\$0.00	0	\$0.00	0	0.0	\$0.00
MENTAL HOSPITAL	\$0.00	0	\$0.00	0	0.0	\$0.00
PSYCH CARE UNDER AGE 22	\$0.00	0	\$0.00	0	0.0	\$0.00
PSYCH REHAB-PUBLIC CSTAR - PUBLIC	\$0.00 \$0.00	0	\$0.00 \$0.00	0	0.0 0.0	\$0.00 \$0.00
TARGETED CASE MANAGEMENT	\$0.00	0	\$0.00	0	0.0	\$0.00
FSD CASE MANAGEMENT	\$0.00	0	\$0.00	0	0.0	\$0.00
EDODE OF DATE OF	A :		A			* = -
EPSDT SERVICES EPSDT SCREENINGS	\$479.74 \$0.00	5 *	\$95.95 \$0.00	91	18.2 0.0	\$5.27 \$0.00
EPSDT SCREENINGS EPSDT REFERRAL SERVICES	\$0.00 \$479.74	<u>0</u> 5	\$95.95	91	18.2	\$0.00 \$5.27
EPSDT TARGETED CASE MGMT	\$0.00	0	\$0.00	0	0.0	\$0.00
MANAGED CARE PREMIUMS	\$0.00	0 *	\$0.00			
TOTAL	\$1,712,805.25	2,619 *	\$653.99			
IVIAL	ψ1,712,000.20	۷,019	φυυσ.39	ļ.		

^{*} Unduplicated total.

^{**} Recipients are not added to the total.

ELIGIBILITY CATEGORY: DYS - GENERAL REVENUE NUMBER OF ELIGIBLES ENROLLED ON 09/30/18: 124

	EXPENDITURES	RECIPIENTS	COST PER RECIPIENT	UNITS OF SERVICE	UNITS PER RECIPIENT	COST PER SERVICE
NURSING FACILITIES	\$0.00	0 *	\$0.00	SERVICE 0	0.0	\$0.00
	40.00	, and the second	ψ0.00	Ů	5.0	φσ.σσ
HOSPITALS	\$5,415.60	4 *	\$1,353.90	61	15.3	\$88.78
INPATIENT OUTPATIENT	\$1,947.36	1 4	\$1,947.36	2	2.0	\$973.68
OUTPATIENT	\$3,468.24	4	\$867.06	59	14.8	\$58.78
DENTAL SERVICES	\$0.00	0 *	\$0.00	0	0.0	\$0.00
PHARMACY	\$17,470.50	84 *	\$207.98	237	2.8	\$73.72
PART D - COPAYS	\$0.00	0 *	\$0.00	0	0.0	\$0.00
PHYSICIAN RELATED	\$1,213.18	10 *	\$121.32	39	3.9	\$31.11
PHYSICIAN	\$0.00	0	\$0.00	0	0.0	\$0.00
CLINIC	\$795.62	5	\$159.12	21	4.2	\$37.89
FAMILY PLANNING	\$0.00	0	\$0.00	0	0.0	\$0.00
X-RAY AND LAB	\$293.18	2	\$146.59	16	8.0	\$18.32
NURSE PRACTITIONER	\$0.00	0	\$0.00	0	0.0	\$0.00
PODIATRY CRNA SERVICES	\$0.00	0	\$0.00	0	0.0	\$0.00
RURAL HEALTH CLINICS	\$0.00 \$100.00	0 3	\$0.00 \$33.33	0 1	0.0	\$0.00 \$100.00
CASE MANAGEMENT	\$0.00	0	\$0.00	0	0.0	\$0.00
FED QUALIFIED HEALTH CARE	\$0.00	0	\$0.00	0	0.0	\$0.00
PSYCHOLOGIST SERVICES	\$24.38	2	\$12.19	1	0.5	\$24.38
IN-HOME SERVICES	00.00	0 *	¢0.00	0	0.0	\$0.00
HOME HEALTH SERVICES	\$0.00 \$0.00	0 *	\$0.00 \$0.00	0	0.0	\$0.00 \$0.00
ADULT DAY HEALTH CARE	\$0.00	0	\$0.00	0	0.0	\$0.00
AGED AND DISABLED WAIVER	\$0.00	0	\$0.00	0	0.0	\$0.00
PERSONAL CARE	\$0.00	0	\$0.00	0	0.0	\$0.00
AIDS WAIVER	\$0.00	0	\$0.00	0	0.0	\$0.00
PHYSICAL DISABLED WAIVER	\$0.00	0	\$0.00	0	0.0	\$0.00
INDEPENDENT LIVING WAIVER	\$0.00	0	\$0.00	0	0.0	\$0.00
REHAB AND SPECIALTY SERVICES	\$0.00	0 *	\$0.00	0	0.0	\$0.00
AUDIOLOGY SERVICES	\$0.00	0	\$0.00	0	0.0	\$0.00
OPTOMETRIC SERVICES	\$0.00	0	\$0.00	0	0.0	\$0.00
DURABLE MEDICAL EQUIPMENT	\$0.00	0	\$0.00	0	0.0	\$0.00
AMBULANCE SERVICES	\$0.00	0	\$0.00	0	0.0	\$0.00
REHABILITATION CENTER	\$0.00	0	\$0.00	0	0.0	\$0.00
HOSPICE	\$0.00	0	\$0.00	0	0.0	\$0.00
NON-EMERGENCY TRANS	\$0.00	0	\$0.00	0	0.0	\$0.00
NON-PARTICIPATING PROV	\$0.00	0	\$0.00	0	0.0	\$0.00
COMPREHENSIVE DAY REHAB DISEASE MANAGEMENT	\$0.00 \$0.00	0	\$0.00 \$0.00	0	0.0	\$0.00 \$0.00
DIOLAGE MANAGEMENT	\$0.00	0	φυ.υυ	O	0.0	\$0.00
BUY-IN PREMIUMS	\$0.00	0 **	\$0.00			
PART-A PART-B	\$0.00 \$0.00	0	\$0.00 \$0.00			
	,,,,,,		4 3.330			
MENTAL HEALTH SERVICES	\$239.09	1 *	\$239.09	1	1.0	\$239.09
PRIVATE HOME ICF/ID	\$0.00	0	\$0.00	0	0.0	\$0.00
ID/DD WAIVER	\$0.00	0	\$0.00	0	0.0	\$0.00
PSYCH REHAB-PRIVATE CSTAR - PRIVATE	\$0.00 \$0.00	0	\$0.00 \$0.00	0	0.0	\$0.00 \$0.00
TARGETED CASE MANAGEMENT	\$0.00	0	\$0.00	0	0.0	\$0.00
COMMUNITY SUPPORT WAIVER	\$0.00	0	\$0.00	0	0.0	\$0.00
CERT COMM BEHAV HLTH CLINC	\$239.09	1	\$239.09	1	1.0	\$239.09
	40.00	0.4	# 0.00		0.0	Φ0.00
STATE INSTITUTIONS	\$0.00	0 *	\$0.00	0	0.0	\$0.00
ICF/INTELLECTUAL DISABILITIES MENTAL HOSPITAL	\$0.00 \$0.00	0	\$0.00 \$0.00	0	0.0	\$0.00 \$0.00
PSYCH CARE UNDER AGE 22	\$0.00	0	\$0.00 \$0.00	0	0.0	\$0.00 \$0.00
PSYCH REHAB-PUBLIC	\$0.00	0	\$0.00	0	0.0	\$0.00
CSTAR - PUBLIC	\$0.00	0	\$0.00	0	0.0	\$0.00
TARGETED CASE MANAGEMENT	\$0.00	0	\$0.00	0	0.0	\$0.00
FSD CASE MANAGEMENT	\$0.00	0	\$0.00	0	0.0	\$0.00
EPSDT SERVICES	\$1,464.97	23 *	\$63.69	36	1.6	\$40.69
EPSDT SCREENINGS	\$0.00	0	\$0.00	0	0.0	\$0.00
EPSDT REFERRAL SERVICES	\$1,464.97	23	\$63.69	36	1.6	\$40.69
EPSDT TARGETED CASE MGMT	\$0.00	0	\$0.00	0	0.0	\$0.00
MANAGED CARE PREMIUMS	\$33,193.71	130 *	\$255.34			
TOTAL	\$58,997.05	145 *	\$406.88			
-	+ ,		,			

^{*} Unduplicated total.

^{**} Recipients are not added to the total.

ELIGIBILITY CATEGORY: MO HEALTHNET FOR PREGNANT WOMEN (POVERTY) NUMBER OF ELIGIBLES ENROLLED ON 09/30/18: 13,486

Nomber of Eligibers Enrole		•					
	EVDENDITUDEO	DECIDIENTO	COST PER	UNITS OF	UNITS PER	COST PER	
NURSING FACILITIES	EXPENDITURES \$6,353.75	RECIPIENTS 1 *	\$6,353.75	SERVICE 14	RECIPIENT 14.0	SERVICE \$453.84	
NORSING FACILITIES	φυ,σσσ.7 σ		φ0,333.73	14	14.0	ψ433.04	
HOSPITALS	\$866,531.71	2,428 *	\$356.89	15,248	6.3	\$56.83	
INPATIENT	\$265,034.94	101	\$2,624.11	335	3.3	\$791.15	
OUTPATIENT	\$601,496.77	2,378	\$252.94	14,913	6.3	\$40.33	
DENTAL SERVICES	\$1,176.53	4 *	\$294.13	9	2.3	\$130.73	
DENTAL GENTIGES	ψ1,170.00	7	Ψ254.10	J	2.0	ψ100.70	
PHARMACY	\$910,990.26	5,071 *	\$179.65	10,417	2.1	\$87.45	
	*	27.1	00.00	100	0.5	A 2 2 2	
PART D - COPAYS	\$114.28	37 *	\$3.09	138	3.7	\$0.83	
PHYSICIAN RELATED	\$483,965.34	2.820 *	\$171.62	29,140	10.3	\$16.61	
PHYSICIAN	\$7,470.89	44	\$169.79	68	1.5	\$109.87	
CLINIC	\$227,860.48	1,517	\$150.20	25,018	16.5	\$9.11	
FAMILY PLANNING	\$81,173.89	672	\$120.79	1,143	1.7	\$71.02	
X-RAY AND LAB	\$36,754.06	348	\$105.62	1,604	4.6	\$22.91	
NURSE PRACTITIONER	\$0.00	0	\$0.00	0	0.0	\$0.00	
PODIATRY	\$0.00	0	\$0.00	0	0.0	\$0.00	
CRNA SERVICES RURAL HEALTH CLINICS	\$0.00	0	\$0.00 \$115.60	0	0.0	\$0.00	
CASE MANAGEMENT	\$19,435.33 \$2,278.26	168 61	\$115.69 \$37.35	195 61	1.2 1.0	\$99.67 \$37.35	
FED QUALIFIED HEALTH CARE	\$108,864.49	429	\$253.76	1,045	2.4	\$104.18	
PSYCHOLOGIST SERVICES	\$127.94	429	\$31.99	1,045	1.5	\$21.32	
	, , , , , , , , , , , , , , , , , , , ,		+ 5.136		- 10		
IN-HOME SERVICES	\$11,335.15	7 *	\$1,619.31	2,754	393.4	\$4.12	
HOME HEALTH SERVICES	\$0.00	0	\$0.00	0	0.0	\$0.00	
ADULT DAY HEALTH CARE	\$0.00	0	\$0.00	0	0.0	\$0.00	
AGED AND DISABLED WAIVER	\$0.00	0	\$0.00	0 754	0.0	\$0.00	
PERSONAL CARE AIDS WAIVER	\$11,335.15 \$0.00	7 0	\$1,619.31 \$0.00	2,754 0	393.4 0.0	\$4.12 \$0.00	
PHYSICAL DISABLED WAIVER	\$0.00	0	\$0.00	0	0.0	\$0.00	
INDEPENDENT LIVING WAIVER	\$0.00	0	\$0.00 \$0.00	0	0.0	\$0.00	
	\$0.00	Ť	ψ0.00	Ů	0.0	ψ0.00	
REHAB AND SPECIALTY SERVICES	\$29,026.33	14,217 *	\$2.04	27,340	1.9	\$1.06	
AUDIOLOGY SERVICES	\$0.00	0	\$0.00	0	0.0	\$0.00	
OPTOMETRIC SERVICES	\$626.14	8	\$78.27	32	4.0	\$19.57	
DURABLE MEDICAL EQUIPMENT	\$327.60	9	\$36.40	475	52.8	\$0.69	
AMBULANCE SERVICES REHABILITATION CENTER	\$23,678.74	41	\$577.53	968	23.6 10.0	\$24.46	
HOSPICE	\$60.62 \$0.00	0	\$60.62 \$0.00	10 0	0.0	\$6.06 \$0.00	
NON-EMERGENCY TRANS	\$4,181.09	14.204	\$0.29	25,841	1.8	\$0.00 \$0.16	
NON-PARTICIPATING PROV	\$0.00	0	\$0.00	0	0.0	\$0.00	
COMPREHENSIVE DAY REHAB	\$0.00	0	\$0.00	0	0.0	\$0.00	
DISEASE MANAGEMENT	\$152.14	12	\$12.68	14	1.2	\$10.87	
BUY-IN PREMIUMS	\$0.00	0 **	\$0.00				
PART-A PART-B	\$0.00 \$0.00	0	\$0.00 \$0.00				
PART-B	\$0.00	U	φυ.υυ				
MENTAL HEALTH SERVICES	\$72,835.68	152 *	\$479.18	2,722	17.9	\$26.76	
PRIVATE HOME ICF/ID	\$0.00	0	\$0.00	0	0.0	\$0.00	
ID/DD WAIVER	\$52.56	1	\$52.56	12	12.0	\$4.38	
PSYCH REHAB-PRIVATE	\$9,393.00	18	\$521.83	357	19.8	\$26.31	
CSTAR - PRIVATE	\$22,190.80	63	\$352.23	1,931	30.6	\$11.49	
TARGETED CASE MANAGEMENT	\$2,082.24	6	\$347.04	241	40.2	\$8.64	
COMMUNITY SUPPORT WAIVER CERT COMM BEHAV HLTH CLINC	\$0.00	0 67	\$0.00	0	0.0	\$0.00	
CERT COMM BEHAV HETH CLINC	\$39,117.08	07	\$583.84	181	2.7	\$216.12	
STATE INSTITUTIONS	\$0.00	0 *	\$0.00	0	0.0	\$0.00	
ICF/INTELLECTUAL DISABILITIES	\$0.00	0	\$0.00	0	0.0	\$0.00	
MENTAL HOSPITAL	\$0.00	0	\$0.00	0	0.0	\$0.00	
PSYCH CARE UNDER AGE 22	\$0.00	0	\$0.00	0	0.0	\$0.00	
PSYCH REHAB-PUBLIC	\$0.00	0	\$0.00	0	0.0	\$0.00	
CSTAR - PUBLIC	\$0.00	0	\$0.00	0	0.0	\$0.00	
TARGETED CASE MANAGEMENT FSD CASE MANAGEMENT	\$0.00 \$0.00	0	\$0.00 \$0.00	0	0.0 0.0	\$0.00 \$0.00	
I OD CAGE IVIANAGEIVIENT	φυ.υυ	U	φυ.υυ	0	0.0	φυ.υυ	
EPSDT SERVICES	\$15,961.30	140 *	\$114.01	251	1.8	\$63.59	
EPSDT SCREENINGS	\$0.00	0	\$0.00	0	0.0	\$0.00	
EPSDT REFERRAL SERVICES	\$15,961.30	140	\$114.01	251	1.8	\$63.59	
EPSDT TARGETED CASE MGMT	\$0.00	0	\$0.00	0	0.0	\$0.00	
MANACED CARE DREMUISO	# C 000 704 00	40.470 +	# 500.00				
MANAGED CARE PREMIUMS	\$6,636,734.60	13,178 *	\$503.62				
TOTAL	\$9,035,024.93	15,076 *	\$599.30				
/ 10	ψυ,υυυ,υ <u>Σ</u> π.υυ	10,070	ψυσσ.50				

^{*} Unduplicated total.

^{**} Recipients are not added to the total.

ELIGIBILITY CATEGORY: MO HEALTHNET FOR CHILDREN NUMBER OF ELIGIBLES ENROLLED ON 09/30/18: 356,464

		,					
			COST PER	UNITS OF	UNITS PER	COST PER	
NUIDONIO EAGU ITIEG	EXPENDITURES 000.40	RECIPIENTS	RECIPIENT	SERVICE	RECIPIENT	SERVICE	
NURSING FACILITIES	\$5,993.16	2 *	\$2,996.58	2	1.0	\$2,996.58	
HOSPITALS	\$5.034.352.79	7,755 *	\$649.18	35,598	4.6	\$141.42	
INPATIENT	\$3,160,126.86	557	\$5,673.48	5,188	9.3	\$609.12	
OUTPATIENT	\$1,874,225.93	7,344	\$255.21	30,410	4.1	\$61.63	
	** * * * * * * * * *	405 *	**	500	4.5	Φ05.50	
DENTAL SERVICES	\$14,363.34	125 *	\$114.91	562	4.5	\$25.56	
PHARMACY	\$16,024,036.40	71,342 *	\$224.61	142,736	2.0	\$112.26	
	ψ10,021,000.10	71,042	ΨΖΣ-1.01	142,700	2.0	ψ112.20	
PART D - COPAYS	\$106.21	12 *	\$8.85	120	10.0	\$0.89	
PHYSICIAN RELATED	\$1,235,149.11	8,861 *	\$139.39	35,680	4.0	\$34.62	
PHYSICIAN CLINIC	\$2,023.61	30	\$67.45	51	1.7	\$39.68	
FAMILY PLANNING	\$572,525.08 \$294,247.32	1,940 4,073	\$295.12 \$72.24	20,147 5,510	10.4 1.3	\$28.42 \$53.40	
X-RAY AND LAB	\$135,800.67	4,073 1,670	\$72.24 \$81.32	7,068	4.2	\$53.40 \$19.21	
NURSE PRACTITIONER	\$135,600.67	0	\$0.00	0 0	0.0	\$0.00	
PODIATRY	\$432.17	5	\$86.43	7	1.4	\$61.74	
CRNA SERVICES	\$0.00	0	\$0.00	0	0.0	\$0.00	
RURAL HEALTH CLINICS	\$59,359.68	468	\$126.84	560	1.2	\$106.00	
CASE MANAGEMENT	\$0.00	0	\$0.00	300	0.0	\$0.00	
FED QUALIFIED HEALTH CARE	\$162,051.07	974	\$166.38	2,122	2.2	\$76.37	
PSYCHOLOGIST SERVICES	\$8,709.51	47	\$185.31	215	4.6	\$40.51	
	ψ5,7 00.01	- 11	\$100.01	210	7.0	Ψ-10.01	
IN-HOME SERVICES	\$9,602.62	10 *	\$960.26	1,972	197.2	\$4.87	
HOME HEALTH SERVICES	\$1,567.56	5	\$313.51	60	12.0	\$26.13	
ADULT DAY HEALTH CARE	\$0.00	0	\$0.00	0	0.0	\$0.00	
AGED AND DISABLED WAIVER	\$0.00	0	\$0.00	0	0.0	\$0.00	
PERSONAL CARE	\$8,035.06	5	\$1,607.01	1,912	382.4	\$4.20	
AIDS WAIVER	\$0.00	0	\$0.00	0	0.0	\$0.00	
PHYSICAL DISABLED WAIVER	\$0.00	0	\$0.00	0	0.0	\$0.00	
INDEPENDENT LIVING WAIVER	\$0.00	0	\$0.00	0	0.0	\$0.00	
REHAB AND SPECIALTY SERVICES	\$295,504.81	381,796 *	\$0.77	451,532	1.2	\$0.65	
AUDIOLOGY SERVICES	\$10,061.12	8	\$1,257.64	12	1.5	\$838.43	
OPTOMETRIC SERVICES	\$8,528.55	122	\$69.91	392	3.2	\$21.76	
DURABLE MEDICAL EQUIPMENT	\$136,112.30	123	\$1,106.60	1,182	9.6	\$115.15	
AMBULANCE SERVICES	\$106,802.16	105	\$1,017.16	4,893	46.6	\$21.83	
REHABILITATION CENTER	\$790.00	3	\$263.33	79	26.3	\$10.00	
HOSPICE	\$4,495.00	1	\$4,495.00		31.0		
NON-EMERGENCY TRANS	\$28,504.96	381,770	\$0.07	444,927	1.2	\$0.06	
NON-PARTICIPATING PROV COMPREHENSIVE DAY REHAB	\$0.00	0	\$0.00	0	0.0	\$0.00	
DISEASE MANAGEMENT	\$0.00 \$210.72	0 13	\$0.00 \$16.21	0 16	0.0 1.2	\$0.00 \$13.17	
DISEASE MANAGEMENT	Φ210.72	13	\$10.21	10	1.2	φ13.17	
BUY-IN PREMIUMS	\$0.00	0 **	\$0.00				
PART-A	\$0.00	0	\$0.00				
PART-B	\$0.00	0	\$0.00				
	ψ0.00	,	40.00				
MENTAL HEALTH SERVICES	\$4,006,636.24	5,423 *	\$738.82	157,593	29.1	\$25.42	
PRIVATE HOME ICF/ID	\$0.00	0	\$0.00	0	0.0	\$0.00	
ID/DD WAIVER	\$171,044.47	118	\$1,449.53	13,770	116.7	\$12.42	
PSYCH REHAB-PRIVATE	\$756,296.95	885	\$854.57	18,098	20.5	\$41.79	
CSTAR - PRIVATE	\$297,981.97	171	\$1,742.58	19,420	113.6	\$15.34	
TARGETED CASE MANAGEMENT	\$362,276.73	1,373	\$263.86	41,712	30.4	\$8.69	
COMMUNITY SUPPORT WAIVER	\$246,770.97	131	\$1,883.75	55,231	421.6	\$4.47	
CERT COMM BEHAV HLTH CLINC	\$2,172,265.15	3,058	\$710.35	9,362	3.1	\$232.03	
	A		.			.	
STATE INSTITUTIONS	\$247,324.88	511 *	\$484.00	13,881	27.2	\$17.82	
ICF/INTELLECTUAL DISABILITIES	\$0.00	0	\$0.00	0	0.0	\$0.00	
MENTAL HOSPITAL	\$0.00	0	\$0.00	0	0.0	\$0.00	
PSYCH CARE UNDER AGE 22 PSYCH REHAB-PUBLIC	\$106,578.50 \$0.00	7 0	\$15,225.50 \$0.00	185 0	26.4 0.0	\$576.10 \$0.00	
CSTAR - PUBLIC	\$0.00	0	\$0.00 \$0.00	0	0.0	\$0.00 \$0.00	
TARGETED CASE MANAGEMENT	\$0.00 \$117,529.92	501	\$0.00 \$234.59	13,603	27.1	\$0.00 \$8.64	
FSD CASE MANAGEMENT	\$23,216.46	3	\$7,738.82	93	31.0	\$249.64	
1 00 0, OE WAY OF WELLAL	Ψ20,210.40	J	ψ1,130.02	33	51.0	Ψ243.04	
EPSDT SERVICES	\$1,611,898.51	4,479 *	\$359.88	220,340	49.2	\$7.32	
EPSDT SCREENINGS	\$216,135.21	985	\$219.43	7,125	7.2	\$30.33	
EPSDT REFERRAL SERVICES	\$1,395,763.30	4,051	\$344.55	213,215	52.6	\$6.55	
EPSDT TARGETED CASE MGMT	\$0.00	0	\$0.00	0	0.0	\$0.00	
MANAGED CARE PREMIUMS	\$91,734,611.65	372,098 *	\$246.53				
70741	0422 2 :		* -				
TOTAL	\$120,219,579.72	383,759 *	\$313.27				

^{*} Unduplicated total.

^{**} Recipients are not added to the total.

ELIGIBILITY CATEGORY: PRESUMPTIVE ELIGIBILITY NUMBER OF ELIGIBLES ENROLLED ON 09/30/18: 539

			COST PER	UNITS OF	UNITS PER	COST PER
NURSING FACILITIES	\$0.00	RECIPIENTS 0 *	RECIPIENT \$0.00	SERVICE 0	RECIPIENT 0.0	SERVICE \$0.00
NORSING FACILITIES	\$0.00	U	\$0.00	0	0.0	\$0.00
HOSPITALS	\$54,804.03	391 *	\$140.16	996	2.6	\$55.02
INPATIENT	\$0.00	0	\$0.00	0	0.0	\$0.00
OUTPATIENT	\$54,804.03	391	\$140.16	996	2.6	\$55.02
DENTAL SERVICES	\$0.00	0 *	\$0.00	0	0.0	\$0.00
DENTAL SERVICES	φ0.00	U	φυ.υυ	U	0.0	φ0.00
PHARMACY	\$36,264.81	280 *	\$129.52	511	1.8	\$70.97
						•
PART D - COPAYS	\$0.00	0 *	\$0.00	0	0.0	\$0.00
PHYSICIAN RELATED	\$188,552.15	834 *	\$226.08	3,257	3.9	\$57.89
PHYSICIAN	\$349.54	6	\$58.26	10	1.7	\$34.95
CLINIC	\$35,713.49	428	\$83.44	747	1.8	\$47.81
FAMILY PLANNING	\$1,176.36	10	\$117.64	11	1.1	\$106.94
X-RAY AND LAB	\$30,815.30	229	\$134.56	1,524	6.7	\$20.22
NURSE PRACTITIONER	\$0.00	0	\$0.00	0	0.0	\$0.00
PODIATRY	\$0.00	0	\$0.00	0	0.0	\$0.00
CRNA SERVICES RURAL HEALTH CLINICS	\$0.00	0	\$0.00	0 72	0.0	\$0.00
CASE MANAGEMENT	\$13,576.00 \$4,242.21	62 115	\$218.97 \$36.89	116	1.2 1.0	\$188.56 \$36.57
FED QUALIFIED HEALTH CARE	\$102,679.25	298	\$344.56	777	2.6	\$132.15
PSYCHOLOGIST SERVICES	\$0.00	0	\$0.00	0	0.0	\$0.00
IN-HOME SERVICES	\$0.00	0 *	\$0.00	0	0.0	\$0.00
HOME HEALTH SERVICES	\$0.00	0	\$0.00	0	0.0	\$0.00
ADULT DAY HEALTH CARE	\$0.00	0	\$0.00	0	0.0	\$0.00
AGED AND DISABLED WAIVER	\$0.00	0	\$0.00	0	0.0	\$0.00
PERSONAL CARE AIDS WAIVER	\$0.00 \$0.00	0	\$0.00 \$0.00	0	0.0	\$0.00 \$0.00
PHYSICAL DISABLED WAIVER	\$0.00	0	\$0.00	0	0.0	\$0.00
INDEPENDENT LIVING WAIVER	\$0.00	0	\$0.00	0	0.0	\$0.00
	\$0.00	ű	ψ0.00	Ů	0.0	\$3.00
REHAB AND SPECIALTY SERVICES	\$1,923.65	1,002 *	\$1.92	3,259	3.3	\$0.59
AUDIOLOGY SERVICES	\$0.00	0	\$0.00	0	0.0	\$0.00
OPTOMETRIC SERVICES	\$0.00	0	\$0.00	0	0.0	\$0.00
DURABLE MEDICAL EQUIPMENT	\$0.00	0	\$0.00	0	0.0	\$0.00
AMBULANCE SERVICES REHABILITATION CENTER	\$1,540.83	3	\$513.61	26	8.7	\$59.26
HOSPICE	\$0.00 \$0.00	0	\$0.00 \$0.00	0	0.0	\$0.00 \$0.00
NON-EMERGENCY TRANS	\$382.82	1.001	\$0.38	3,233	3.2	\$0.00
NON-PARTICIPATING PROV	\$0.00	0	\$0.00	0,200	0.0	\$0.00
COMPREHENSIVE DAY REHAB	\$0.00	0	\$0.00	0	0.0	
DISEASE MANAGEMENT	\$0.00	0	\$0.00	0	0.0	\$0.00
BUY-IN PREMIUMS	\$0.00	0 **	\$0.00			
PART-A PART-B	\$0.00 \$0.00	0	\$0.00 \$0.00			
PART-B	\$0.00	U	\$0.00			
MENTAL HEALTH SERVICES	\$0.00	0 *	\$0.00	0	0.0	\$0.00
PRIVATE HOME ICF/ID	\$0.00	0	\$0.00	0	0.0	\$0.00
ID/DD WAIVER	\$0.00	0	\$0.00	0	0.0	\$0.00
PSYCH REHAB-PRIVATE	\$0.00	0	\$0.00	0	0.0	\$0.00
CSTAR - PRIVATE	\$0.00	0	\$0.00	0	0.0	\$0.00
TARGETED CASE MANAGEMENT	\$0.00	0	\$0.00	0	0.0	\$0.00
COMMUNITY SUPPORT WAIVER CERT COMM BEHAV HLTH CLINC	\$0.00 \$0.00	0	\$0.00 \$0.00	0	0.0	\$0.00 \$0.00
CERT COMINI BEHAV HETH CLINC	\$0.00	U	φυ.υυ	U	0.0	\$0.00
STATE INSTITUTIONS	\$0.00	0 *	\$0.00	0	0.0	\$0.00
ICF/INTELLECTUAL DISABILITIES	\$0.00	0	\$0.00	0	0.0	\$0.00
MENTAL HOSPITAL	\$0.00	0	\$0.00	0	0.0	\$0.00
PSYCH CARE UNDER AGE 22	\$0.00	0	\$0.00	0	0.0	\$0.00
PSYCH REHAB-PUBLIC	\$0.00	0	\$0.00	0	0.0	\$0.00
CSTAR - PUBLIC	\$0.00	0	\$0.00	0	0.0	\$0.00
TARGETED CASE MANAGEMENT FSD CASE MANAGEMENT	\$0.00 \$0.00	0	\$0.00 \$0.00	0	0.0	\$0.00 \$0.00
FOD CASE INIAINAGEINENT	\$0.00	U	\$0.00	U	0.0	\$0.00
EPSDT SERVICES	\$11,941.43	89 *	\$134.17	155	1.7	\$77.04
EPSDT SCREENINGS	\$0.00	0	\$0.00	0	0.0	\$0.00
EPSDT REFERRAL SERVICES	\$11,941.43	89	\$134.17	155	1.7	\$77.04
EPSDT TARGETED CASE MGMT	\$0.00	0	\$0.00	0	0.0	\$0.00
MANAGED GARE PRESSURE	22.25		^			
MANAGED CARE PREMIUMS	\$0.00	0 *	\$0.00			
TOTAL	\$293,486.07	1,528 *	\$192.07			
IVIAL	ΨΖΘΟ,400.07	1,020	ψ132.07			

^{*} Unduplicated total.

^{**} Recipients are not added to the total.

ELIGIBILITY CATEGORY: MOCDD

NUMBER OF ELIGIBLES ENROLLED ON 09/30/18: 329

	EVDENDITUDES	DECIDIENTO	COST PER	UNITS OF	UNITS PER	COST PER	
NURSING FACILITIES	EXPENDITURES \$0.00	RECIPIENTS 0 *	RECIPIENT \$0.00	SERVICE 0	RECIPIENT 0.0	SERVICE \$0.00	
NONOINO I AGIEITIEG	ψ0.00	Ü	Ψ0.00	J	0.0	φ0.00	
HOSPITALS	\$57,676.48	28 *	\$2,059.87	119	4.3	\$484.68	
INPATIENT	\$4,430.56	1	\$4,430.56	4	4.0	\$1,107.64	
OUTPATIENT	\$53,245.92	28	\$1,901.64	115	4.1	\$463.01	
DENTAL SERVICES	\$124.94	3 *	\$41.65	5	1.7	\$24.99	
PHARMACY	\$64,615.16	200 *	\$323.08	695	3.5	\$92.97	
PART D - COPAYS	\$0.00	0 *	\$0.00	0	0.0	\$0.00	
PHYSICIAN RELATED	\$6,464.45	26 *	\$248.63	640	24.6	\$10.10	
PHYSICIAN	\$135.63	1	\$135.63	2	2.0	\$67.82	
CLINIC	\$2,685.57	18	\$149.20	590	32.8	\$4.55	
FAMILY PLANNING	\$106.51	4	\$26.63	4	1.0	\$26.63	
X-RAY AND LAB	\$62.84	2	\$31.42	10	5.0	\$6.28	
NURSE PRACTITIONER	\$0.00	0	\$0.00	0	0.0	\$0.00	
PODIATRY	\$0.00	0	\$0.00	0	0.0	\$0.00	
CRNA SERVICES	\$0.00	0	\$0.00	0	0.0	\$0.00	
RURAL HEALTH CLINICS CASE MANAGEMENT	\$347.74 \$0.00	<u>3</u> 0	\$115.91 \$0.00	5 0	1.7 0.0	\$69.55 \$0.00	
FED QUALIFIED HEALTH CARE	\$3,126.16	2	\$1,563.08	29	14.5	\$107.80	
PSYCHOLOGIST SERVICES	\$0.00	0	\$0.00	0	0.0	\$0.00	
IN HOME CEDVICES	#0.00	0.*	фо oo	0	0.0	фо оо	
HOME HEALTH SERVICES	\$0.00 \$0.00	0 * 0	\$0.00	0	0.0	\$0.00	
ADULT DAY HEALTH CARE	\$0.00	0	\$0.00 \$0.00	0	0.0	\$0.00 \$0.00	
AGED AND DISABLED WAIVER	\$0.00	0	\$0.00	0	0.0	\$0.00	
PERSONAL CARE	\$0.00	0	\$0.00	0	0.0	\$0.00	
AIDS WAIVER	\$0.00	0	\$0.00	0	0.0	\$0.00	
PHYSICAL DISABLED WAIVER	\$0.00	0	\$0.00	0	0.0	\$0.00	
INDEPENDENT LIVING WAIVER	\$0.00	0	\$0.00	0	0.0	\$0.00	
REHAB AND SPECIALTY SERVICES	\$21,717.53	334 *	\$65.02	757	2.3	\$28.69	
AUDIOLOGY SERVICES	\$5.00	33 4 1	\$5.00	101	1.0	\$5.00	
OPTOMETRIC SERVICES	\$58.00	2	\$29.00	3	1.5	\$19.33	
DURABLE MEDICAL EQUIPMENT	\$15,780,91	25	\$631.24	63	2.5	\$250.49	
AMBULANCE SERVICES	\$413.26	2	\$206.63	10	5.0	\$41.33	
REHABILITATION CENTER	\$475.00	1	\$475.00	11	11.0	\$43.18	
HOSPICE	\$184.09	1	\$184.09	1	1.0	+	
NON-EMERGENCY TRANS	\$4,801.27	333	\$14.42	668	2.0	T -	
NON-PARTICIPATING PROV	\$0.00	0	\$0.00	0	0.0	\$0.00	
COMPREHENSIVE DAY REHAB DISEASE MANAGEMENT	\$0.00 \$0.00	0	\$0.00 \$0.00	0	0.0	\$0.00 \$0.00	
			,		0.0	ψ0.00	
BUY-IN PREMIUMS	\$0.00	0 **	\$0.00				
PART-A PART-B	\$0.00 \$0.00	0	\$0.00 \$0.00				
MENTAL HEALTH SERVICES	\$372,242.75	266 *	\$1,399.41	65,959	248.0	\$5.64	
PRIVATE HOME ICF/ID	\$0.00	0	\$0.00	50.075	0.0	\$0.00	
ID/DD WAIVER PSYCH REHAB-PRIVATE	\$309,088.01 \$1,000.43	223 1	\$1,386.04 \$1,000.43	58,975 13	264.5 13.0	\$5.24 \$76.96	
CSTAR - PRIVATE	\$0.00	0	\$0.00	0	0.0	\$0.00	
TARGETED CASE MANAGEMENT	\$56,505.60	148	\$381.79	6,540	44.2	\$8.64	
COMMUNITY SUPPORT WAIVER	\$1,837.68	2	\$918.84	414	207.0	\$4.44	
CERT COMM BEHAV HLTH CLINC	\$3,811.03	4	\$952.76	17	4.3	\$224.18	
STATE INSTITUTIONS	\$37,134.72	109 *	\$340.69	4,298	39.4	\$8.64	
ICF/INTELLECTUAL DISABILITIES	\$0.00	0	\$0.00	4,290	0.0	\$0.04	
MENTAL HOSPITAL	\$0.00	0	\$0.00	0	0.0	\$0.00	
PSYCH CARE UNDER AGE 22	\$0.00	0	\$0.00	0	0.0	\$0.00	
PSYCH REHAB-PUBLIC	\$0.00	0	\$0.00	0	0.0	\$0.00	
CSTAR - PUBLIC	\$0.00	0	\$0.00	0	0.0	\$0.00	
TARGETED CASE MANAGEMENT	\$37,134.72	109	\$340.69	4,298	39.4	\$8.64	
FSD CASE MANAGEMENT	\$0.00	0	\$0.00	0	0.0	\$0.00	
EPSDT SERVICES	\$629,882.26	215 *	\$2,929.68	111,259	517.5	\$5.66	
EPSDT SCREENINGS	\$5,294.50	10	\$529.45	228	22.8	\$23.22	
EPSDT REFERRAL SERVICES	\$624,587.76	212	\$2,946.17	111,031	523.7	\$5.63	
EPSDT TARGETED CASE MGMT	\$0.00	0	\$0.00	0	0.0	\$0.00	
MANAGED CARE PREMIUMS	\$0.00	0 *	\$0.00				
TOTAL	\$1,189,858.29	337 *	\$3,530.74				
1	. , ,	.	+ = ,000.7 1				

^{*} Unduplicated total.

^{**} Recipients are not added to the total.

ELIGIBILITY CATEGORY: MO HEALTHNET FOR KIDS (SCHIP) NUMBER OF ELIGIBLES ENROLLED ON 09/30/18: 28,841

			COST PER	UNITS OF	UNITS PER	COST PER
	EXPENDITURES	RECIPIENTS	RECIPIENT	SERVICE	RECIPIENT	SERVICE
NURSING FACILITIES	\$0.00	0 *	\$0.00	0	0.0	\$0.00
HOSPITALS	\$502,003.03	557 *	\$901.26	3,442	6.2	\$145.85
INPATIENT	\$131,093.63	10	\$13,109.36	194	19.4	\$675.74
OUTPATIENT	\$370,909.40	552	\$671.94	3,248	5.9	\$114.20
DENTAL SERVICES	\$3,493.01	26 *	\$134.35	110	4.2	\$31.75
PHARMACY	\$1,832,117.52	6,505 *	\$281.65	12,879	2.0	\$142.26
PART D - COPAYS	\$0.00	0 *	\$0.00	0	0.0	\$0.00
PHYSICIAN RELATED	\$79,571.93	775 *	\$102.67	2,956	3.8	\$26.92
PHYSICIAN	\$112.86	5	\$22.57	5	1.0	\$22.57
CLINIC	\$19,037.82	126	\$151.09	1,780	14.1	\$10.70
FAMILY PLANNING	\$40,078.71	530	\$75.62	860	1.6	\$46.60
X-RAY AND LAB	\$1,428.95	26	\$54.96	49	1.9	\$29.16
NURSE PRACTITIONER	\$0.00	0	\$0.00	0	0.0	\$0.00
PODIATRY	\$125.16	1	\$125.16	5	5.0	\$25.03
CRNA SERVICES	\$0.00	0	\$0.00	0	0.0	\$0.00
RURAL HEALTH CLINICS CASE MANAGEMENT	\$4,480.42 \$0.00	42	\$106.68 \$0.00	45 0	1.1 0.0	\$99.56 \$0.00
FED QUALIFIED HEALTH CARE	\$13.896.61	68	\$204.36	204	3.0	\$68.12
PSYCHOLOGIST SERVICES	\$411.40	3	\$137.13	8	2.7	\$51.43
IN-HOME SERVICES	\$0.00	0 *	\$0.00	0	0.0	\$0.00
HOME HEALTH SERVICES	\$0.00	0	\$0.00	0	0.0	\$0.00
ADULT DAY HEALTH CARE	\$0.00	0	\$0.00	0	0.0	\$0.00
AGED AND DISABLED WAIVER	\$0.00	0	\$0.00	0	0.0	\$0.00
PERSONAL CARE	\$0.00	0	\$0.00	0	0.0	\$0.00
AIDS WAIVER	\$0.00	0	\$0.00	0	0.0	\$0.00
PHYSICAL DISABLED WAIVER INDEPENDENT LIVING WAIVER	\$0.00 \$0.00	0	\$0.00 \$0.00	0	0.0	\$0.00 \$0.00
REHAB AND SPECIALTY SERVICES	\$7,843.48	1,997 *	\$3.93	2,650	1.3	\$2.96
AUDIOLOGY SERVICES	\$5.00	1,337	\$5.00	2,030	1.0	\$5.00
OPTOMETRIC SERVICES	\$1,053.84	18	\$58.55	46	2.6	\$22.91
DURABLE MEDICAL EQUIPMENT	\$5,804.02	4	\$1,451.01	39	9.8	\$148.82
AMBULANCE SERVICES	\$707.29	2	\$353.65	20	10.0	\$35.36
REHABILITATION CENTER	\$0.00	0	\$0.00	0	0.0	\$0.00
HOSPICE	\$0.00	0	\$0.00	0	0.0	\$0.00
NON-EMERGENCY TRANS NON-PARTICIPATING PROV	\$239.77 \$0.00	1,971 0	\$0.12 \$0.00	2,542 0	1.3	\$0.09 \$0.00
COMPREHENSIVE DAY REHAB	\$0.00	0	\$0.00	0	0.0	\$0.00
DISEASE MANAGEMENT	\$33.56	2	\$16.78	2	1.0	\$16.78
				-	110	¥10.70
BUY-IN PREMIUMS	\$0.00	0 **	\$0.00			
PART-A PART-B	\$0.00 \$0.00	0	\$0.00 \$0.00		+	
				10.00		.
MENTAL HEALTH SERVICES	\$198,947.63	292 *	\$681.33	15,671	53.7	\$12.70
PRIVATE HOME ICF/ID ID/DD WAIVER	\$0.00 \$15.656.15	0 11	\$0.00 \$1,423.29	0 1,635	0.0 148.6	\$0.00 \$9.58
PSYCH REHAB-PRIVATE	\$17,843.91	35	\$509.83	515	14.7	\$34.65
CSTAR - PRIVATE	\$8,372.46	9	\$930.27	498	55.3	\$16.81
TARGETED CASE MANAGEMENT	\$43,685.28	137	\$318.87	5,040	36.8	\$8.67
COMMUNITY SUPPORT WAIVER	\$37,920.53	21	\$1,805.74	7,663	364.9	\$4.95
CERT COMM BEHAV HLTH CLINC	\$75,469.30	107	\$705.32	320	3.0	\$235.84
STATE INSTITUTIONS	\$12,718.08	65 *	\$195.66	1,472	22.6	\$8.64
ICF/INTELLECTUAL DISABILITIES	\$0.00	0	\$0.00	0	0.0	\$0.00
MENTAL HOSPITAL PSYCH CARE UNDER AGE 22	\$0.00 \$0.00	0	\$0.00 \$0.00	0	0.0	\$0.00 \$0.00
PSYCH CARE UNDER AGE 22 PSYCH REHAB-PUBLIC	\$0.00	0	\$0.00	0	0.0	\$0.00
CSTAR - PUBLIC	\$0.00	0	\$0.00	0	0.0	\$0.00
TARGETED CASE MANAGEMENT	\$12,718.08	65	\$195.66	1,472	22.6	\$8.64
FSD CASE MANAGEMENT	\$0.00	0	\$0.00	0	0.0	\$0.00
EPSDT SERVICES	\$110,623.82	424 *	\$260.91	11,276	26.6	\$9.81
EPSDT SCREENINGS	\$26,983.10	104	\$259.45	1,101	10.6	\$24.51
EPSDT REFERRAL SERVICES	\$83,640.72	370	\$226.06	10,175	27.5	\$8.22
EPSDT TARGETED CASE MGMT	\$0.00	0	\$0.00	0	0.0	\$0.00
MANAGED CARE PREMIUMS	\$4,717,486.79	28,123 *	\$167.74			

^{*} Unduplicated total.

^{**} Recipients are not added to the total.

ELIGIBILITY CATEGORY: TICKET TO WORK HEALTH ASSURANCE (TWHA) PROGRAM - PREMIUM NUMBER OF ELIGIBLES ENROLLED ON 09/30/18: 1,447

		,				
	EVENINE	DECIDIENTO	COST PER	UNITS OF	UNITS PER	COST PER
NURSING FACILITIES	\$0.00	RECIPIENTS 0 *	RECIPIENT \$0.00	SERVICE 0	RECIPIENT 0.0	SERVICE \$0.00
NORSING FACILITIES	\$0.00	U	\$0.00	U	0.0	\$0.00
HOSPITALS	\$428,819.88	448 *	\$957.19	8,337	18.6	\$51.44
INPATIENT	\$142,703.37	24	\$5,945.97	156	6.5	\$914.77
OUTPATIENT	\$286,116.51	441	\$648.79	8,181	18.5	\$34.97
DENTAL SERVICES	\$4,018.94	21 *	\$191.38	83	4.0	\$48.42
DENTAL SERVICES	\$4,010.94	21	ψ191.30	03	4.0	Ψ40.42
PHARMACY	\$347,777.31	494 *	\$704.00	2,455	5.0	\$141.66
						•
PART D - COPAYS	\$2,224.06	454 *	\$4.90	2,635	5.8	\$0.84
PHYSICIAN RELATED	\$213,634.16	886 *	\$241.12	13,865	15.7	\$15.41
PHYSICIAN	\$876.43	18	\$48.69	30	1.7	\$29.21
CLINIC	\$170,568.13	725	\$235.27	12,976	17.9	\$13.14
FAMILY PLANNING	\$687.31	8	\$85.91	90	11.3	\$7.64
X-RAY AND LAB	\$6,950.59	82	\$84.76	279	3.4	\$24.91
NURSE PRACTITIONER	\$0.00	0	\$0.00	0	0.0	\$0.00
PODIATRY	\$965.20	37	\$26.09	60	1.6	\$16.09
CRNA SERVICES RURAL HEALTH CLINICS	\$0.00	0	\$0.00 \$106.72	0	0.0	\$0.00 \$72.10
CASE MANAGEMENT	\$9,817.91 \$0.00	92 0	\$106.72 \$0.00	136 0	1.5 0.0	\$72.19 \$0.00
FED QUALIFIED HEALTH CARE	\$21,912.66	88	\$249.01	212	2.4	\$103.36
PSYCHOLOGIST SERVICES	\$1,855.93	38	\$48.84	82	2.2	\$22.63
IN-HOME SERVICES	\$140,807.95	121 *	\$1,163.70	34,212	282.7	\$4.12
HOME HEALTH SERVICES	\$0.00	0	\$0.00	0	0.0	\$0.00
ADULT DAY HEALTH CARE	\$2,238.18	2	\$1,119.09	987	493.5	\$2.27
AGED AND DISABLED WAIVER	\$0.00	0	\$0.00	0	0.0	\$0.00
PERSONAL CARE AIDS WAIVER	\$132,830.78 \$0.00	119 0	\$1,116.23 \$0.00	31,565 0	265.3 0.0	\$4.21 \$0.00
PHYSICAL DISABLED WAIVER	\$0.00	0	\$0.00	0	0.0	\$0.00
INDEPENDENT LIVING WAIVER	\$5,738.99	6	\$956.50	1,660	276.7	\$3.46
	\$5,1.00.00	Ů	φσσ.σσ	1,000		ψοο
REHAB AND SPECIALTY SERVICES	\$77,399.77	2,361 *	\$32.78	15,650	6.6	\$4.95
AUDIOLOGY SERVICES	\$47.94	1	\$47.94	2	2.0	\$23.97
OPTOMETRIC SERVICES	\$2,841.18	49	\$57.98	125	2.6	\$22.73
DURABLE MEDICAL EQUIPMENT	\$19,038.45	131	\$145.33	9,598	73.3	\$1.98
AMBULANCE SERVICES REHABILITATION CENTER	\$15,380.55 \$0.00	22 0	\$699.12 \$0.00	634 0	28.8 0.0	\$24.26 \$0.00
HOSPICE	\$2,995.60	1	\$2,995.60		20.0	
NON-EMERGENCY TRANS	\$37.096.05	2,347	\$2,995.00 \$15.81	5,271	2.3	\$7.04
NON-PARTICIPATING PROV	\$0.00	0	\$0.00	0,211	0.0	\$0.00
COMPREHENSIVE DAY REHAB	\$0.00	0	\$0.00	0	0.0	\$0.00
DISEASE MANAGEMENT	\$0.00	0	\$0.00	0	0.0	\$0.00
BUY-IN PREMIUMS	\$0.00	0 **	\$0.00			
PART-A PART-B	\$0.00 \$0.00	0	\$0.00 \$0.00			
PART-B	\$0.00	U	\$0.00			
MENTAL HEALTH SERVICES	\$1,647,965.52	616 *	\$2,675.27	77,391	125.6	\$21.29
PRIVATE HOME ICF/ID	\$0.00	0	\$0.00	0	0.0	\$0.00
ID/DD WAIVER	\$1,222,745.95	245	\$4,990.80	45,704	186.6	\$26.75
PSYCH REHAB-PRIVATE	\$65,753.85	78	\$843.00	2,793	35.8	\$23.54
CSTAR - PRIVATE	\$1,654.91	6	\$275.82	169	28.2	\$9.79
TARGETED CASE MANAGEMENT	\$105,304.32	290	\$363.12	12,188	42.0	\$8.64
COMMUNITY SUPPORT WAIVER CERT COMM BEHAV HLTH CLINC	\$88,744.95 \$163,761.54	44 184	\$2,016.93 \$890.01	15,780 757	358.6 4.1	\$5.62 \$216.33
CERT COMM BEHAV HETT CEINC	\$103,701.34	104	φοθυ.υ ι	131	4.1	\$210.33
STATE INSTITUTIONS	\$21,798.72	67 *	\$325.35	2,523	37.7	\$8.64
ICF/INTELLECTUAL DISABILITIES	\$0.00	0	\$0.00	0	0.0	\$0.00
MENTAL HOSPITAL	\$0.00	0	\$0.00	0	0.0	\$0.00
PSYCH CARE UNDER AGE 22	\$0.00	0	\$0.00	0	0.0	\$0.00
PSYCH REHAB-PUBLIC	\$0.00	0	\$0.00	0	0.0	\$0.00
CSTAR - PUBLIC TARGETED CASE MANAGEMENT	\$0.00	0 67	\$0.00 \$225.25	2.522	0.0	\$0.00
FSD CASE MANAGEMENT	\$21,798.72 \$0.00	67 0	\$325.35 \$0.00	2,523 0	37.7 0.0	\$8.64 \$0.00
I OD ONOE IVININGEIVIENT	φυ.υυ	U	φυ.υυ	0	0.0	φυ.υυ
EPSDT SERVICES	\$48.39	2 *	\$24.20	8	4.0	\$6.05
EPSDT SCREENINGS	\$0.00	0	\$0.00	0	0.0	\$0.00
EPSDT REFERRAL SERVICES	\$48.39	2	\$24.20	8	4.0	\$6.05
EPSDT TARGETED CASE MGMT	\$0.00	0	\$0.00	0	0.0	\$0.00
MANACED CARE DREMILIAG	#0.00	0 *	#0.00			
MANAGED CARE PREMIUMS	\$0.00	0 *	\$0.00			
TOTAL	\$2.884.494.70	2,531 *	\$1,139.67			
	<u>ψ=,001, 10 1.7 0</u>	2,001	ψ1,100.01	<u>!</u>		

^{*} Unduplicated total.

^{**} Recipients are not added to the total.

ELIGIBILITY CATEGORY: TICKET TO WORK HEALTH ASSURANCE (TWHA) PROGRAM - NON-PREMIUM NUMBER OF ELIGIBLES ENROLLED ON 09/30/18: 236

	EVENINITURES	DECIDIENTO	COST PER	UNITS OF	UNITS PER	COST PER
NURSING FACILITIES	EXPENDITURES \$0.00	RECIPIENTS 0 *	RECIPIENT \$0.00	SERVICE 0	RECIPIENT 0.0	SERVICE \$0.00
NORSING FACILITIES	φ0.00	U	φυ.υυ	U	0.0	φ0.00
HOSPITALS	\$161,285.15	90 *	\$1,792.06	864	9.6	\$186.67
INPATIENT	\$98,195.49	14	\$7,013.96	132	9.4	\$743.91
OUTPATIENT	\$63,089.66	84	\$751.07	732	8.7	\$86.19
DENTAL SERVICES	\$497.19	3 *	\$165.73	15	5.0	\$33.15
PHARMACY	\$33,997.79	84 *	\$404.74	288	3.4	\$118.05
PART D - COPAYS	\$148.37	61 *	\$2.43	316	5.2	\$0.47
PHYSICIAN RELATED	\$26,836.23	154 *	\$174.26	776	5.0	\$34.58
PHYSICIAN	\$61.34	4	\$15.34	4	1.0	\$15.34
CLINIC	\$19,525.80	126	\$154.97	632	5.0	\$30.90
FAMILY PLANNING X-RAY AND LAB	\$89.71 \$843.59	3 10	\$29.90 \$84.36	4	1.3	\$22.43 \$21.63
NURSE PRACTITIONER	\$0.00	0	\$0.00	39	3.9 0.0	\$0.00
PODIATRY	\$134.40	5	\$26.88	9	1.8	\$14.93
CRNA SERVICES	\$0.00	0	\$0.00	0	0.0	\$0.00
RURAL HEALTH CLINICS	\$2,257.16	24	\$94.05	29	1.2	\$77.83
CASE MANAGEMENT	\$0.00	0	\$0.00	0	0.0	\$0.00
FED QUALIFIED HEALTH CARE	\$3,659.09	11	\$332.64	40	3.6	\$91.48
PSYCHOLOGIST SERVICES	\$265.14	10	\$26.51	19	1.9	\$13.95
IN-HOME SERVICES	\$12,435.13	16 *	\$777.20	2,858	178.6	\$4.35
HOME HEALTH SERVICES	\$0.00	1	\$0.00	0	0.0	\$0.00
ADULT DAY HEALTH CARE	\$0.00	0	\$0.00	0	0.0	\$0.00
AGED AND DISABLED WAIVER	\$0.00	0	\$0.00	0	0.0	\$0.00
PERSONAL CARE	\$12,435.13	15	\$829.01	2,858	190.5	\$4.35
AIDS WAIVER	\$0.00	0	\$0.00	0	0.0	\$0.00
PHYSICAL DISABLED WAIVER	\$0.00	0	\$0.00	0	0.0	\$0.00
INDEPENDENT LIVING WAIVER	\$0.00	0	\$0.00	0	0.0	\$0.00
REHAB AND SPECIALTY SERVICES	\$5,461.69	33 *	\$165.51	561	17.0	\$9.74
AUDIOLOGY SERVICES	\$5.60	1	\$5.60	1	1.0	\$5.60
OPTOMETRIC SERVICES	\$361.25	8	\$45.16	17	2.1	\$21.25
DURABLE MEDICAL EQUIPMENT	\$1,215.11	18	\$67.51	330	18.3	\$3.68
AMBULANCE SERVICES	\$3,879.73	8	\$484.97	213	26.6	\$18.21
REHABILITATION CENTER	\$0.00	0	\$0.00	0	0.0	\$0.00
HOSPICE	\$0.00	0	\$0.00	0	0.0	70.00
NON-EMERGENCY TRANS NON-PARTICIPATING PROV	\$0.00	0	\$0.00	0	0.0	\$0.00
COMPREHENSIVE DAY REHAB	\$0.00 \$0.00	0	\$0.00 \$0.00	0	0.0	\$0.00 \$0.00
DISEASE MANAGEMENT	\$0.00	0	\$0.00	0	0.0	\$0.00
BUY-IN PREMIUMS	\$0.00	0 **	\$0.00			
PART-A	\$0.00	0	\$0.00			
PART-B	\$0.00	0	\$0.00			
MENTAL HEALTH SERVICES	\$330,083.23	135 *	\$2,445.06	19,699	145.9	\$16.76
PRIVATE HOME ICF/ID	\$0.00	0	\$0.00	19,099	0.0	\$0.00
ID/DD WAIVER	\$274.143.17	81	\$3,384.48	14,640	180.7	\$18.73
PSYCH REHAB-PRIVATE	\$3,470.47	10	\$347.05	195	19.5	\$17.80
CSTAR - PRIVATE	\$792.53	1	\$792.53	10	10.0	\$79.25
TARGETED CASE MANAGEMENT	\$28,814.40	84	\$343.03	3,335	39.7	\$8.64
COMMUNITY SUPPORT WAIVER	\$8,653.60	9	\$961.51	1,455	161.7	\$5.95
CERT COMM BEHAV HLTH CLINC	\$14,209.06	21	\$676.62	64	3.1	\$222.02
STATE INSTITUTIONS	\$4,933.44	18 *	\$274.08	571	31.7	\$8.64
ICF/INTELLECTUAL DISABILITIES	\$0.00	0	\$0.00	0	0.0	\$0.00
MENTAL HOSPITAL	\$0.00	0	\$0.00	0	0.0	\$0.00
PSYCH CARE UNDER AGE 22	\$0.00	0	\$0.00	0	0.0	\$0.00
PSYCH REHAB-PUBLIC	\$0.00	0	\$0.00	0	0.0	\$0.00
CSTAR - PUBLIC TARGETED CASE MANAGEMENT	\$0.00 \$4.933.44	0 18	\$0.00 \$274.08	0 571	0.0 31.7	\$0.00 \$8.64
FSD CASE MANAGEMENT	\$0.00	0	\$0.00	0	0.0	\$0.00
EDENT SERVICES	Ф4.0E 7.0	A +	040F 70		0.0	фго ог
EPSDT SERVICES EPSDT SCREENINGS	\$105.70 \$0.00	1 *	\$105.70 \$0.00	2	2.0 0.0	\$52.85 \$0.00
EPSDT REFERRAL SERVICES	\$105.70	1	\$105.70	2	2.0	\$52.85
EPSDT TARGETED CASE MGMT	\$0.00	0	\$0.00	0	0.0	\$0.00
MANAGED CARE PREMIUMS	\$0.00	0 *	\$0.00			
TOTAL	\$575,783.92	282 *	\$2,041.79			

^{*} Unduplicated total.

^{**} Recipients are not added to the total.

ELIGIBILITY CATEGORY: WOMEN WITH BREAST OR CERVICAL CANCER (BCCT) NUMBER OF ELIGIBLES ENROLLED ON 09/30/18: 1,998

	EXPENDITURES	RECIPIENTS	COST PER RECIPIENT	UNITS OF SERVICE	UNITS PER RECIPIENT	COST PER SERVICE
NURSING FACILITIES	\$2,425.20	1 *	\$2,425.20	1	1.0	\$2,425.20
HOSPITALS	\$1,541,246.18	805 *	\$1,914.59	13,208	16.4	\$116.69
INPATIENT	\$220,662.37	34	\$6,490.07	244	7.2	\$904.35
OUTPATIENT	\$1,320,583.81	800	\$1,650.73	12,964	16.2	\$101.87
DENTAL SERVICES	\$1,468.48	11 *	\$133.50	34	3.1	\$43.19
PHARMACY	\$700,054.14	1.016 *	\$689.03	4,835	4.8	\$144.79
PART D - COPAYS	\$355.56	94 *	\$3.78	534	5.7	\$0.67
PHYSICIAN RELATED	\$332,714.54	1,006 *	\$330.73	17,778	17.7	\$18.71
PHYSICIAN RELATED PHYSICIAN	\$1,628.62	1,006	\$148.06	112	10.2	\$14.54
CLINIC	\$235,425.16	856	\$275.03	16,462	19.2	\$14.30
FAMILY PLANNING	\$941.53	12	\$78.46	18	1.5	\$52.31
X-RAY AND LAB	\$46,274.58	174	\$265.95	691	4.0	\$66.97
NURSE PRACTITIONER	\$0.00	0	\$0.00	0	0.0	\$0.00
PODIATRY	\$605.72	10	\$60.57	16	1.6	\$37.86
CRNA SERVICES RURAL HEALTH CLINICS	\$0.00 \$12,931.45	0 87	\$0.00 \$148.64	0 108	0.0 1.2	\$0.00 \$119.74
CASE MANAGEMENT	\$12,931.45	0	\$148.64	0	0.0	\$0.00
FED QUALIFIED HEALTH CARE	\$34,274.48	145	\$236.38	357	2.5	\$96.01
PSYCHOLOGIST SERVICES	\$633.00	12	\$52.75	14	1.2	\$45.21
IN-HOME SERVICES	\$123,000.59	91 *	\$1,351.65	30,422	334.3	\$4.04
HOME HEALTH SERVICES	\$1,470.36	5	\$294.07	111	22.2	\$13.25
ADULT DAY HEALTH CARE	\$0.00	0	\$0.00	0	0.0	\$0.00
AGED AND DISABLED WAIVER	\$1,715.66	5	\$343.13	363	72.6	\$4.73
PERSONAL CARE AIDS WAIVER	\$119,814.57 \$0.00	86	\$1,393.19 \$0.00	29,948 0	348.2 0.0	\$4.00 \$0.00
PHYSICAL DISABLED WAIVER	\$0.00	0	\$0.00	0	0.0	\$0.00
INDEPENDENT LIVING WAIVER	\$0.00	0	\$0.00	0	0.0	\$0.00
REHAB AND SPECIALTY SERVICES	\$35,958.52	1,962 *	\$18.33	5,647	2.9	\$6.37
AUDIOLOGY SERVICES	\$32.57	1	\$32.57	1	1.0	\$32.57
OPTOMETRIC SERVICES	\$2,335.08	29	\$80.52	88	3.0	\$26.54
DURABLE MEDICAL EQUIPMENT	\$11,061.06	54	\$204.83	1,020	18.9	\$10.84
AMBULANCE SERVICES	\$11,679.53	16	\$729.97	338	21.1	\$34.55
REHABILITATION CENTER HOSPICE	\$0.00 \$8,770.25	0 4	\$0.00 \$2,192.56	0 62	0.0 15.5	\$0.00 \$141.46
NON-EMERGENCY TRANS	\$2,080.03	1,961	\$2,192.56	4,138	2.1	\$0.50
NON-PARTICIPATING PROV	\$0.00	0	\$0.00	0	0.0	\$0.00
COMPREHENSIVE DAY REHAB	\$0.00	0	\$0.00	0	0.0	\$0.00
DISEASE MANAGEMENT	\$0.00	0	\$0.00	0	0.0	\$0.00
BUY-IN PREMIUMS	\$0.00	0 **	\$0.00			
PART-A	\$0.00	0	\$0.00			
PART-B	\$0.00	0	\$0.00			
MENTAL HEALTH SERVICES	\$22,597.34	43 *	\$525.52	336	7.8	\$67.25
PRIVATE HOME ICF/ID	\$0.00	0	\$0.00	0	0.0	\$0.00
ID/DD WAIVER	\$0.00	0	\$0.00	0	0.0	\$0.00
PSYCH REHAB-PRIVATE	\$2,222.44	8	\$277.81	69	8.6	\$32.21
CSTAR - PRIVATE TARGETED CASE MANAGEMENT	\$2,970.73	4	\$742.68	191	47.8	\$15.55
COMMUNITY SUPPORT WAIVER	\$0.00 \$0.00	0	\$0.00 \$0.00	0	0.0	\$0.00 \$0.00
CERT COMM BEHAV HLTH CLINC	\$17,404.17	32	\$543.88	76	2.4	\$229.00
STATE INSTITUTIONS	\$0.00	0 *	\$0.00	0	0.0	\$0.00
ICF/INTELLECTUAL DISABILITIES	\$0.00	0	\$0.00	0	0.0	\$0.00
MENTAL HOSPITAL	\$0.00	0	\$0.00	0	0.0	\$0.00
PSYCH CARE UNDER AGE 22	\$0.00	0	\$0.00	0	0.0	\$0.00
PSYCH REHAB-PUBLIC CSTAR - PUBLIC	\$0.00 \$0.00	0	\$0.00	0	0.0	\$0.00
TARGETED CASE MANAGEMENT	\$0.00 \$0.00	0	\$0.00 \$0.00	0	0.0	\$0.00 \$0.00
FSD CASE MANAGEMENT	\$0.00	0	\$0.00	0	0.0	\$0.00
EPSDT SERVICES	\$145.20	1 *	\$145.20	1	1.0	\$145.20
EPSDT SCREENINGS	\$0.00	0	\$0.00	0	0.0	\$0.00
EPSDT REFERRAL SERVICES	\$145.20	1	\$145.20	1	1.0	\$145.20
EPSDT TARGETED CASE MGMT	\$0.00	0	\$0.00	0	0.0	\$0.00
MANAGED CARE PREMIUMS	\$0.00	0 *	\$0.00			

^{*} Unduplicated total.

^{**} Recipients are not added to the total.

ELIGIBILITY CATEGORY: PRESUMPTIVE ELIGIBILITY FOR KIDS NUMBER OF ELIGIBLES ENROLLED ON 09/30/18: 721

			COST PER	UNITS OF	UNITS PER	COST PER
	EXPENDITURES	RECIPIENTS	RECIPIENT	SERVICE	RECIPIENT	SERVICE
NURSING FACILITIES	\$0.00	0 *	\$0.00	0	0.0	\$0.00
HOCDITAL C	\$156,251.85	91 *	\$1,717.05	722	7.9	\$216.42
HOSPITALS INPATIENT	\$103,955.58	13	\$1,717.05 \$7,996.58	134	10.3	\$216.42 \$775.79
OUTPATIENT	\$52,296.27	86	\$608.10	588	6.8	\$88.94
DENTAL SERVICES	\$463.42	3 *	\$154.47	10	3.3	\$46.34
PHARMACY	\$19,895.42	98 *	\$203.01	214	2.2	\$92.97
PART D - COPAYS	\$0.00	0 *	\$0.00	0	0.0	\$0.00
PHYSICIAN RELATED	\$50,003.58	182 *	\$274.74	1,180	6.5	\$42.38
PHYSICIAN	\$22.29	102	\$22.29	1,100	1.0	\$22.29
CLINIC	\$18,133.91	67	\$270.66	714	10.7	\$25.40
FAMILY PLANNING	\$2,392.64	6	\$398.77	8	1.3	\$299.08
X-RAY AND LAB	\$1,099.94	27	\$40.74	73	2.7	\$15.07
NURSE PRACTITIONER	\$0.00	0	\$0.00	0	0.0	\$0.00
PODIATRY	\$0.00	0	\$0.00	0	0.0	\$0.00
CRNA SERVICES	\$0.00	0	\$0.00	0	0.0	\$0.00
RURAL HEALTH CLINICS CASE MANAGEMENT	\$2,687.68	12	\$223.97	21	1.8	\$127.98
FED QUALIFIED HEALTH CARE	\$0.00 \$25,489.93	0 74	\$0.00 \$344.46	<u>0</u> 355	0.0 4.8	\$0.00 \$71.80
PSYCHOLOGIST SERVICES	\$25,489.93 \$177.19	4	\$344.46 \$44.30	355	2.0	\$71.80 \$22.15
T CTGTGEGGIGT GERVIGEG	Ψ177.13	7	ψ++.00		2.0	ΨΖΖ.10
IN-HOME SERVICES	\$0.00	0 *	\$0.00	0	0.0	\$0.00
HOME HEALTH SERVICES	\$0.00	0	\$0.00	0	0.0	\$0.00
ADULT DAY HEALTH CARE	\$0.00	0	\$0.00	0	0.0	\$0.00
AGED AND DISABLED WAIVER	\$0.00	0	\$0.00	0	0.0	\$0.00
PERSONAL CARE AIDS WAIVER	\$0.00 \$0.00	0	\$0.00 \$0.00	0	0.0	\$0.00 \$0.00
PHYSICAL DISABLED WAIVER	\$0.00	0	\$0.00	0	0.0	\$0.00
INDEPENDENT LIVING WAIVER	\$0.00	0	\$0.00	0	0.0	\$0.00
REHAB AND SPECIALTY SERVICES	\$14,929.04	569 *	\$26.24	1,532	2.7	\$9.74
AUDIOLOGY SERVICES OPTOMETRIC SERVICES	\$0.00 \$259.00	0	\$0.00	0 13	0.0	\$0.00
DURABLE MEDICAL EQUIPMENT	\$1,972.44	5 4	\$51.80 \$493.11	55	2.6 13.8	\$19.92 \$35.86
AMBULANCE SERVICES	\$12,245.38	10	\$1,224.54	218	21.8	\$56.17
REHABILITATION CENTER	\$0.00	0	\$0.00	0	0.0	\$0.00
HOSPICE	\$0.00	0	\$0.00	0	0.0	\$0.00
NON-EMERGENCY TRANS	\$452.22	560	\$0.81	1,246	2.2	\$0.36
NON-PARTICIPATING PROV	\$0.00	0	\$0.00	0	0.0	\$0.00
COMPREHENSIVE DAY REHAB	\$0.00	0	\$0.00	0	0.0	\$0.00
DISEASE MANAGEMENT	\$0.00	0	\$0.00	0	0.0	\$0.00
BUY-IN PREMIUMS	\$0.00	0 **	\$0.00			
PART-A	\$0.00	0	\$0.00			
PART-B	\$0.00	0	\$0.00			
MENTAL HEALTH SERVICES	\$4,201.55	14 *	\$300.11	40	2.9	\$105.04
PRIVATE HOME ICF/ID	\$0.00	0	\$0.00	0	0.0	\$0.00
ID/DD WAIVER	\$0.00	0	\$0.00	0	0.0	\$0.00
PSYCH REHAB-PRIVATE	\$983.33	3	\$327.78	16	5.3	\$61.46
CSTAR - PRIVATE	\$259.58	1	\$259.58	12	12.0	\$21.63
TARGETED CASE MANAGEMENT	\$0.00	0	\$0.00	0	0.0	\$0.00
COMMUNITY SUPPORT WAIVER CERT COMM BEHAV HLTH CLINC	\$0.00 \$2,958.64	0 10	\$0.00 \$295.86	0 12	0.0 1.2	\$0.00 \$246.55
	Ψ2,000.01	10	Ψ200.00	12		ψ2 10.00
STATE INSTITUTIONS	\$0.00	0 *	\$0.00	0	0.0	\$0.00
ICF/INTELLECTUAL DISABILITIES	\$0.00	0	\$0.00	0		\$0.00
MENTAL HOSPITAL	\$0.00	0	\$0.00	0	0.0	\$0.00
PSYCH CARE UNDER AGE 22 PSYCH REHAB-PUBLIC	\$0.00 \$0.00	0	\$0.00 \$0.00	0	0.0	\$0.00
CSTAR - PUBLIC	\$0.00	0	\$0.00 \$0.00	0	0.0	\$0.00 \$0.00
TARGETED CASE MANAGEMENT	\$0.00	0	\$0.00	0	0.0	\$0.00
FSD CASE MANAGEMENT	\$0.00	0	\$0.00	0	0.0	\$0.00
EDODT CERVICES	# 50 574 75	070 *	0.05.55			400:-
EPSDT SCREENINGS	\$50,574.79	273 *	\$185.26 \$177.05	549	2.0	\$92.12 \$172.69
EPSDT SCREENINGS EPSDT REFERRAL SERVICES	\$23,311.47 \$27,263.32	131 211	\$177.95 \$129.21	135 414	1.0 2.0	\$172.68 \$65.85
EPSDT TARGETED CASE MGMT	\$27,263.32	0	\$129.21	0	0.0	\$0.00
E. GS. MICELES ONCE WOWL	ψ0.00	O .	Ψ0.00		0.0	ψ0.00
MANAGED CARE PREMIUMS	\$0.00	0 *	\$0.00			
TOTAL	\$296,319.65	737 *	\$402.06			
IVIAL	φ∠ઝ0,১19.05	131 "	Φ4U2.Ub	<u> </u>		

^{*} Unduplicated total.

^{**} Recipients are not added to the total.

ELIGIBILITY CATEGORY: VOLUNTARY PLACEMENTS NUMBER OF ELIGIBLES ENROLLED ON 09/30/18: 0

	EXPENDITURES	RECIPIENTS	COST PER RECIPIENT	UNITS OF SERVICE	UNITS PER RECIPIENT	COST PER SERVICE
NURSING FACILITIES	\$0.00	0 *	\$0.00	SERVICE 0	0.0	\$0.00
HOSPITALS	\$0.00	0 *	\$0.00	0	0.0	\$0.00
INPATIENT OUTPATIENT	\$0.00 \$0.00	0	\$0.00 \$0.00	0	0.0	\$0.00 \$0.00
OUTPATIENT	φυ.υυ	U	φ0.00	U	0.0	φ0.00
DENTAL SERVICES	\$0.00	0 *	\$0.00	0	0.0	\$0.00
PHARMACY	\$0.00	0 *	\$0.00	0	0.0	\$0.00
PART D - COPAYS	\$0.00	0 *	\$0.00	0	0.0	\$0.00
PHYSICIAN RELATED	\$0.00	0 *	\$0.00	0	0.0	\$0.00
PHYSICIAN	\$0.00	0	\$0.00	0	0.0	\$0.00
CLINIC	\$0.00	0	\$0.00	0	0.0	\$0.00
FAMILY PLANNING X-RAY AND LAB	\$0.00 \$0.00	0	\$0.00 \$0.00	0	0.0	\$0.00 \$0.00
NURSE PRACTITIONER	\$0.00	0	\$0.00	0	0.0	\$0.00
PODIATRY	\$0.00	0	\$0.00	0	0.0	\$0.00
CRNA SERVICES	\$0.00	0	\$0.00	0	0.0	\$0.00
RURAL HEALTH CLINICS	\$0.00	0	\$0.00	0	0.0	\$0.00
CASE MANAGEMENT FED QUALIFIED HEALTH CARE	\$0.00 \$0.00	0	\$0.00 \$0.00	0	0.0	\$0.00 \$0.00
PSYCHOLOGIST SERVICES	\$0.00	0	\$0.00	0	0.0	\$0.00
IN HOME OFFINIOSO	Φο οο	0.*	Φ0.00		0.0	Ф0.00
IN-HOME SERVICES HOME HEALTH SERVICES	\$0.00 \$0.00	0 *	\$0.00 \$0.00	0	0.0	\$0.00 \$0.00
ADULT DAY HEALTH CARE	\$0.00	0	\$0.00	0	0.0	\$0.00
AGED AND DISABLED WAIVER	\$0.00	0	\$0.00	0	0.0	\$0.00
PERSONAL CARE	\$0.00	0	\$0.00	0	0.0	\$0.00
AIDS WAIVER	\$0.00	0	\$0.00	0	0.0	\$0.00
PHYSICAL DISABLED WAIVER INDEPENDENT LIVING WAIVER	\$0.00 \$0.00	0	\$0.00 \$0.00	0	0.0	\$0.00 \$0.00
INDEL ENDERT EIVING WAIVER	\$0.00	U	φυ.υυ	O .	0.0	φ0.00
REHAB AND SPECIALTY SERVICES	\$0.00	0 *	\$0.00	0	0.0	\$0.00
AUDIOLOGY SERVICES	\$0.00	0	\$0.00	0	0.0	\$0.00
OPTOMETRIC SERVICES DURABLE MEDICAL EQUIPMENT	\$0.00 \$0.00	0	\$0.00 \$0.00	0	0.0	\$0.00 \$0.00
AMBULANCE SERVICES	\$0.00	0	\$0.00	0	0.0	\$0.00
REHABILITATION CENTER	\$0.00	0	\$0.00	0	0.0	\$0.00
HOSPICE	\$0.00	0	\$0.00	0	0.0	\$0.00
NON-EMERGENCY TRANS NON-PARTICIPATING PROV	\$0.00 \$0.00	0	\$0.00 \$0.00	0	0.0	\$0.00 \$0.00
COMPREHENSIVE DAY REHAB	\$0.00	0	\$0.00	0	0.0	\$0.00
DISEASE MANAGEMENT	\$0.00	0	\$0.00	0	0.0	\$0.00
	Φ0.00	0.44	Φ0.00			
BUY-IN PREMIUMS PART-A	\$0.00 \$0.00	0 **	\$0.00 \$0.00			
PART-B	\$0.00	0	\$0.00			
	***					4
MENTAL HEALTH SERVICES PRIVATE HOME ICF/ID	\$0.00 \$0.00	0 *	\$0.00 \$0.00	0	0.0	\$0.00 \$0.00
ID/DD WAIVER	\$0.00	0	\$0.00	0	0.0	\$0.00
PSYCH REHAB-PRIVATE	\$0.00	0	\$0.00	0	0.0	\$0.00
CSTAR - PRIVATE	\$0.00	0	\$0.00	0	0.0	\$0.00
TARGETED CASE MANAGEMENT	\$0.00	0	\$0.00	0	0.0	\$0.00
COMMUNITY SUPPORT WAIVER CERT COMM BEHAV HLTH CLINC	\$0.00 \$0.00	0	\$0.00 \$0.00	0	0.0	\$0.00 \$0.00
	00.00					
STATE INSTITUTIONS ICF/INTELLECTUAL DISABILITIES	\$0.00 \$0.00	0 *	\$0.00 \$0.00	0	0.0	\$0.00 \$0.00
MENTAL HOSPITAL	\$0.00	0	\$0.00	0	0.0	\$0.00
PSYCH CARE UNDER AGE 22	\$0.00	0	\$0.00	0	0.0	\$0.00
PSYCH REHAB-PUBLIC	\$0.00	0	\$0.00	0	0.0	\$0.00
CSTAR - PUBLIC	\$0.00	0	\$0.00	0	0.0	\$0.00
TARGETED CASE MANAGEMENT FSD CASE MANAGEMENT	\$0.00 \$0.00	0	\$0.00 \$0.00	0	0.0	\$0.00 \$0.00
	,					
EPSDT SERVICES	\$0.00	0 *	\$0.00	0	0.0	\$0.00
EPSDT SCREENINGS EPSDT REFERRAL SERVICES	\$0.00 \$0.00	0	\$0.00 \$0.00	0	0.0	\$0.00 \$0.00
EPSDT REFERRAL SERVICES EPSDT TARGETED CASE MGMT	\$0.00 \$0.00	0	\$0.00 \$0.00	0	0.0	\$0.00 \$0.00
				Ŭ.	5.5	ψ0.00
MANAGED CARE PREMIUMS	\$0.00	0 *	\$0.00			
TOTAL	\$0.00	0 *	\$0.00			

^{*} Unduplicated total.

^{**} Recipients are not added to the total.

ELIGIBILITY CATEGORY: INDEPENDENT FOSTER CARE CHILDREN AGE 18-26 NUMBER OF ELIGIBLES ENROLLED ON 09/30/18: 3,342

			COST PER	UNITS OF	UNITS PER	COST PER
	EXPENDITURES	RECIPIENTS	RECIPIENT	SERVICE	RECIPIENT	SERVICE
NURSING FACILITIES	\$0.00	0 *	\$0.00	0	0.0	\$0.00
HOSPITALS	\$343.226.56	410 *	\$837.14	3,316	8.1	\$103.51
INPATIENT	\$191,170.57	43	\$4,445.83	211	4.9	\$906.02
OUTPATIENT	\$152,055.99	395	\$384.95	3,105	7.9	\$48.97
DENTAL SERVICES	\$2,725.50	12 *	\$227.13	52	4.3	\$52.41
PHARMACY	\$410,044.36	686 *	\$597.73	2,177	3.2	\$188.35
PART D - COPAYS	\$71.18	35 *	\$2.03	218	6.2	\$0.33
PHYSICIAN RELATED	\$108,663.54	488 *	\$222.67	5,745	11.8	\$18.91
PHYSICIAN	\$350.04	6	\$58.34	5,745	1.0	\$58.34
CLINIC	\$60,094.78	310	\$193.85	4,706	15.2	\$12.77
FAMILY PLANNING	\$14,602.76	106	\$137.76	649	6.1	\$22.50
X-RAY AND LAB	\$3,386.36	48	\$70.55	141	2.9	\$24.02
NURSE PRACTITIONER	\$0.00	0	\$0.00	0	0.0	\$0.00
PODIATRY	\$0.00	0	\$0.00	0	0.0	\$0.00
CRNA SERVICES	\$0.00	0	\$0.00	0	0.0	\$0.00
RURAL HEALTH CLINICS CASE MANAGEMENT	\$6,124.72 \$303.60	43	\$142.44 \$151.80	53 2	1.2 1.0	\$115.56 \$151.80
FED QUALIFIED HEALTH CARE	\$303.60	73	\$151.80	166	2.3	\$151.80 \$137.24
PSYCHOLOGIST SERVICES	\$1.019.03	11	\$92.64	22	2.0	\$46.32
. 5.55255151 521(41025	ψ1,010.00		ΨυΖ.υτ		2.0	ψτ0.02
IN-HOME SERVICES	\$4,234.82	5 *	\$846.96	629	125.8	\$6.73
HOME HEALTH SERVICES	\$2,043.50	2	\$1,021.75	114	57.0	\$17.93
ADULT DAY HEALTH CARE	\$0.00	0	\$0.00	0	0.0	\$0.00
AGED AND DISABLED WAIVER	\$0.00	0	\$0.00	0	0.0	\$0.00
PERSONAL CARE	\$2,191.32	4	\$547.83	515	128.8	\$4.25
AIDS WAIVER	\$0.00	0	\$0.00	0	0.0	\$0.00
PHYSICAL DISABLED WAIVER INDEPENDENT LIVING WAIVER	\$0.00 \$0.00	0	\$0.00 \$0.00	0	0.0	\$0.00 \$0.00
INDEPENDENT LIVING WAIVER	\$0.00	U	\$0.00	U	0.0	\$0.00
REHAB AND SPECIALTY SERVICES	\$30,692.56	1,878 *	\$16.34	3,280	1.8	\$9.36
AUDIOLOGY SERVICES	\$0.00	0	\$0.00	0	0.0	\$0.00
OPTOMETRIC SERVICES	\$368.43	8	\$46.05	18	2.3	\$20.47
DURABLE MEDICAL EQUIPMENT	\$238.79	3	\$79.60	4	1.3	\$59.70
AMBULANCE SERVICES	\$29,612.95	53	\$558.73	627	11.8	\$47.23
REHABILITATION CENTER HOSPICE	\$0.00	0	\$0.00	0	0.0	\$0.00
NON-EMERGENCY TRANS	\$0.00 \$456.05	1,826	\$0.00 \$0.25	2,629	0.0 1.4	\$0.00 \$0.17
NON-PARTICIPATING PROV	\$0.00	0	\$0.23	2,029	0.0	\$0.00
COMPREHENSIVE DAY REHAB	\$0.00	0	\$0.00	0	0.0	\$0.00
DISEASE MANAGEMENT	\$16.34	1	\$16.34	2	2.0	\$8.17
BUY-IN PREMIUMS	\$0.00	0 **	\$0.00			
PART-A PART-B	\$0.00	0	\$0.00			
PART-B	\$0.00	0	\$0.00			
MENTAL HEALTH SERVICES	\$1,858,980.27	327 *	\$5,684.95	56,037	171.4	\$33.17
PRIVATE HOME ICF/ID	\$0.00	0	\$0.00	0	0.0	\$0.00
ID/DD WAIVER	\$1,625,817.36	165	\$9,853.44	42,697	258.8	\$38.08
PSYCH REHAB-PRIVATE	\$56,101.87	35	\$1,602.91	1,609	46.0	\$34.87
CSTAR - PRIVATE	\$6,060.44	18	\$336.69	413	22.9	\$14.67
TARGETED CASE MANAGEMENT	\$64,169.28	150	\$427.80	7,427	49.5	\$8.64
COMMUNITY SUPPORT WAIVER CERT COMM BEHAV HLTH CLINC	\$17,902.70 \$88,928.62	7 108	\$2,557.53 \$823.41	3,493 398	499.0 3.7	\$5.13 \$223.44
CERT COMMISSERIAL FIELD CERTS	ψου,520.02	100	ψ023.41	330	5.7	ΨΖΖΟ.++
STATE INSTITUTIONS	\$12,346.56	30 *	\$411.55	1,429	47.6	\$8.64
ICF/INTELLECTUAL DISABILITIES	\$0.00	0	\$0.00	0	0.0	\$0.00
MENTAL HOSPITAL	\$0.00	0	\$0.00	0	0.0	\$0.00
PSYCH CARE UNDER AGE 22	\$0.00	0	\$0.00	0	0.0	\$0.00
PSYCH REHAB-PUBLIC	\$0.00	0	\$0.00	0	0.0	\$0.00
CSTAR - PUBLIC TARGETED CASE MANAGEMENT	\$0.00 \$12,346.56	0 30	\$0.00 \$411.55	0 1,429	0.0 47.6	\$0.00 \$8.64
FSD CASE MANAGEMENT	\$12,346.36	0	\$0.00	0	0.0	\$0.00
EPSDT SERVICES	\$6,393.53	64 *	\$99.90	673	10.5	\$9.50
	\$0.00	0	\$0.00	0/3	0.0	\$9.50 \$0.00
I EPSDT SCRFFNINGS		64	\$99.90	673	10.5	\$9.50
EPSDT SCREENINGS EPSDT REFERRAL SERVICES	\$6.393.531	U-F		0, 0	10.0	
	\$6,393.53 \$0.00	0	\$0.00	0	0.0	\$0.00
EPSDT REFERRAL SERVICES EPSDT TARGETED CASE MGMT	\$0.00	0	\$0.00	0	0.0	\$0.00
EPSDT REFERRAL SERVICES				0	0.0	\$0.00

^{*} Unduplicated total.

^{**} Recipients are not added to the total.

ELIGIBILITY CATEGORY: SHOW ME HEALTHY BABIES NUMBER OF ELIGIBLES ENROLLED ON 09/30/18: 2,922

RECPIENT SERVICE SER				COCT DED	LIMITO OF	LIMITO DED	COCT DED
NURSET AGENTES		EXPENDITURES	RECIPIENTS	COST PER	UNITS OF SERVICE	UNITS PER RECIPIENT	COST PER SERVICE
NAMERIAN S80.012 AS S80.017	NURSING FACILITIES			-		112011 12111	\$0.00
NAMERIAN S80.012 AS S80.017				•			
CUITATIENT \$86,0599 85 276 \$241 16 1,255 4.5 \$53.15							\$94.78
### DEPTAL SERVICES \$104.00 2 \$82.45 7 3.5 \$25.55 ### PHARMACY \$56.546.38 473 \$119.55 991 2.1 \$57.09 ### PHARMACY \$56.546.38 473 \$119.55 991 2.1 \$57.00 ### PHARMACY \$56.546.38 473 \$119.55 991 2.1 \$57.00 ### PHARMACY \$50.00 0 0 0 0 0 ### PHARMACY \$40.00 0 0 0 0 0 0 ### PHARMACY \$40.00 0 0 0 0 0 0 ### PHARMACY \$40.00 0 0 0 0 0 0 0 ### PHARMACY \$40.00 0 0 0 0 0 0 0 0 0		<u> </u>		·			T
PHARMACY \$56,540.39 473 \$119.55 091 2.1 \$57.00 PART D - COPAYS \$0.00 0 0 \$ \$0.00 PHYSIGAN RELATED \$101.02.19 424 \$233.26 4.569 10.8 \$22.17 PHYSIGAN RELATED \$101.02.19 424 \$233.26 4.569 10.8 \$22.17 PHYSIGAN PLANNING \$3,111.26 4. \$27.32 \$27.22 4.569 10.8 \$22.17 PHYSIGAN PLANNING \$3,402.0 24 \$24.95 \$23.22 6. 4.59 10.8 \$22.17 PHYSIGAN PLANNING \$3,402.0 24 \$24.95 \$2.20 \$2.10 \$2.10 \$2.10 \$2.10 \$2.10 \$2.10 \$2.10 \$2.10 \$2.10 \$2.10 \$2.10 \$2.10 \$2.10 \$2.10 \$2.10 \$2.10 \$2.10 \$2.10 \$2.10 \$2.10 \$2.10 \$2.10 \$2.10 \$2.10 \$2.10 \$2.10 \$2.10 \$2.10 \$2.10 \$2.10 \$2.10 \$2.10 \$2.10 \$2.10 \$2.10 \$2.10 \$2.10 \$2.10 \$2.10 \$2.10 \$2.10 \$2.10 \$2.10 \$2.10 \$2.10 \$2.10 \$2.10 \$2.10 \$2.10 \$2.10 \$2.10 \$2.10 \$2.10 \$2.10 \$2.10 \$2.10 \$2.10 \$2.10 \$2.10 \$2.10 \$2.10 \$2.10 \$2.10 \$2.10 \$2.10 \$2.10 \$2.10 \$2.10 \$2.10 \$2.10 \$2.10 \$2.10 \$2.10 \$2.10 \$2.10 \$2.10 \$2.10 \$2.10 \$2.10 \$2.10 \$2.10 \$2.10 \$2.10 \$2.10 \$2.10 \$2.10 \$2.10 \$2.10 \$2.10 \$2.10 \$2.10 \$2.10 \$2.10 \$2.10 \$2.10 \$2.10 \$2.10 \$2.10 \$2.10 \$2.10 \$2.10 \$2.10 \$2.10 \$2.10 \$2.10 \$2.10 \$2.10 \$2.10 \$2.10 \$2.10 \$2.10 \$2.10 \$2.10 \$2.10 \$2.10 \$2.10 \$2.10 \$2.10 \$2.10 \$2.10 \$2.10 \$2.10 \$2.10 \$2.10 \$2.10 \$2.10 \$2.10 \$2.10 \$2.10 \$2.10 \$2.10 \$2.10 \$2.10 \$2.10 \$2.10 \$2.10 \$2.10 \$2.10 \$2.10 \$2.10 \$2.10 \$2.10 \$2.10 \$2.10 \$2.10 \$2.10 \$2.10 \$2.10 \$2.10 \$2.10 \$2.10 \$2.10 \$2.10 \$2.10 \$2.10 \$2.10 \$2.10 \$2.10 \$2.10 \$2.10 \$2.10 \$2.10 \$2.10 \$2.10 \$2.10 \$2.10 \$2.10 \$2.10 \$2.10 \$2.10 \$2.10 \$2.10 \$2.10 \$2.10 \$2.10 \$2.10 \$2.10 \$2.10 \$2.10 \$2.10 \$2.10 \$2.10 \$2.10 \$2.10 \$2.10 \$2.10 \$2.10 \$2.10 \$2.10 \$2.10 \$2.10 \$2.10 \$2.10 \$2.10 \$2.10 \$2.10 \$2.10 \$2.10 \$2.10 \$2.10 \$2.10 \$2.10 \$2.10 \$2.10 \$2.10 \$2.10 \$2.10 \$2.10 \$2.10 \$2.10 \$2.10 \$2.10 \$2.10 \$2.10 \$2.10 \$2.10 \$2.10 \$2.10 \$2.10 \$2.10 \$2.10 \$2.10 \$2.10 \$2.10 \$2.10 \$2.10 \$2.10 \$2.10 \$2.10 \$2.10 \$2.10 \$2.10 \$2.10 \$2.10 \$2.10 \$2.10 \$2.10 \$2.10 \$2.10 \$2.10 \$2.10 \$2.10 \$2.10 \$2.10 \$2.10 \$2.10 \$2.10 \$2.10 \$2.10 \$2.10 \$2.10 \$2.10 \$2.10 \$2.10 \$2.10 \$2.10 \$2.10 \$2.10 \$2.10 \$2.10 \$2.10 \$2.10 \$2.10 \$2.10 \$2.10 \$2.10 \$2.10 \$2.10 \$2.10 \$2.10 \$2.10 \$2.10 \$2.10 \$2.10 \$2.10 \$2.10 \$2.10 \$2.10 \$2.10	OUT ATIENT	\$00,559.90	210	Ψ241.10	1,200	4.5	ψ00.12
### PART D - COPAYS	DENTAL SERVICES	\$164.90	2 *	\$82.45	7	3.5	\$23.56
PHYSICIAN RELATED \$10102319 \$10102319 \$221 \$10102319 \$221 \$23320 \$4 \$25320 \$4 \$278320 \$4 \$10.88 \$221 \$278320 \$4 \$10.88 \$221 \$278320 \$4 \$10.88 \$221 \$278320 \$4 \$10.88 \$221 \$278320 \$4 \$10.88 \$221 \$278320 \$4 \$10.88 \$221 \$278320 \$4 \$278320 \$4 \$28.88 \$28.80 \$28.80 \$28.80 \$28.80 \$28.80 \$28.80 \$28.80 \$28.80 \$28.80 \$28.80 \$28.80 \$28.80 \$28.80 \$28.80 \$28.80 \$28.80 \$28.80 \$28.80 \$28.80 \$28.80 \$28.80 \$28.80 \$28.80 \$28.80 \$28.80 \$28.80 \$28.80 \$28.80 \$28.80 \$28.80 \$28.80 \$28.80 \$28.80 \$28.80 \$28.80 \$28.80 \$28.80 \$28.80 \$28.80 \$28.80 \$28.80 \$28.80 \$28.80 \$28.80 \$28.80 \$28.80 \$28.80 \$28.80 \$28.80 \$28.80 \$28.80 \$28.80 \$28.80 \$28.80 \$28.80 \$28.80 \$28.80 \$28.80 \$28.80 \$28.80 \$28.80 \$28.80 \$28.80 \$28.80 \$28.80 \$28.80 \$28.80 \$28.80 \$28.80 \$28.80 \$28.80 \$28.80 \$28.80 \$28.80 \$28.80 \$28.80 \$28.80 \$28.80 \$28.80 \$28.80 \$28.80 \$28.80 \$28.80 \$28.80 \$28.80 \$28.80 \$28.80 \$28.80 \$28.80 \$28.80 \$28.80 \$28.80 \$28.80 \$28.80 \$28.80 \$28.80 \$28.80 \$28.80 \$28.80 \$28.80 \$28.80 \$28.80 \$28.80 \$28.80 \$28.80 \$28.80 \$28.80 \$28.80 \$28.80 \$28.80 \$28.80 \$28.80 \$28.80 \$28.80 \$28.80 \$28.80 \$28.80 \$28.80 \$28.80 \$28.80 \$28.80 \$28.80 \$28.80 \$28.80 \$28.80 \$28.80 \$28.80 \$28.80 \$28.80 \$28.80 \$28.80 \$28.80 \$28.80 \$28.80 \$28.80 \$28.80 \$28.80 \$28.80 \$28.80 \$28.80 \$28.80 \$28.80 \$28.80 \$28.80 \$28.80 \$28.80 \$28.80 \$28.80 \$28.80 \$28.80 \$28.80 \$28.80 \$28.80 \$28.80 \$28.80 \$28.80 \$28.80 \$28.80 \$28.80 \$28.80 \$28.80 \$28.80 \$28.80 \$28.80 \$28.80 \$28.80 \$28.80 \$28.80 \$28.80 \$28.80 \$28.80 \$28.80 \$28.80 \$28.80 \$28.80 \$28.80 \$28.80 \$28.80 \$28.80 \$28.80 \$28.80 \$28.80 \$28.80 \$28.80 \$28.80 \$28.80 \$28.80 \$28.80 \$28.80 \$28.80 \$28.80 \$28.80 \$28.80 \$28.80 \$28.80 \$28.80 \$28.80 \$28.80 \$28.80 \$28.80 \$28.80 \$28.80 \$28.80 \$28.80 \$28.80 \$28.80 \$28.80 \$28.80 \$28.80 \$28.80 \$28.80 \$28.80 \$28.80 \$28.80 \$28.80 \$28.80 \$28.80 \$28.80 \$28.80 \$28.80 \$28.80 \$28.	PHARMACY	\$56,546.38	473 *	\$119.55	991	2.1	\$57.06
PHYSICIAN	PART D - COPAYS	\$0.00	0 *	\$0.00	0	0.0	\$0.00
CLINIC \$44,897.27 207 \$716.88 3.518 17.5 \$12.4* FAMILY PLANNING \$89.82 3 34 \$249.95 326 9.6 \$26.0* \$ARAY AND LAB \$4.767.89 56 \$851.4 267 4.8 \$17.8* NURSE PRACTITIONER \$30.00 0 \$30.00 0 0 \$30.0* CRNA SERVICES \$40.00 0 \$30.00 0 \$30.00 0 \$30.0* CRNA SERVICES \$40.00 0 \$30.00 0 \$30.00 0 \$30.0* CRNA SERVICES \$40.00 0 \$30.00 0 \$30.00 0 \$30.00 0 \$30.0* CRNA SERVICES \$50.00 0 \$30.00 0 \$30.00 0 \$30.00 0 \$30.00 0 \$30.00 0 \$30.00 0 \$30.00 0 \$30.00 0 \$30.00 0 \$30.00 0 \$30.00 0 \$30.00 0 \$30.00 0 \$30.00 0 \$30.00 0 \$30.00 0 \$30.00 0 \$30.00 0 \$30.00 0 \$30.00 0 \$30.00 0 \$30.00 0 \$30.00 0 \$30.00 0 \$30.00 0 \$30.00 0 \$30.00 0 \$30.00 0 \$30.00 0 \$30.00 0 \$30.00 0 \$30.00 0 \$30.00 0 \$30.00 0 \$30.00 0 \$30.00 0 \$30.00 0 \$30.00 0 \$30.00 0 \$30.00 0 \$30.00 0 \$30.00 0 \$30.00 0 \$30.00 0 \$30.00 0 \$30.00 0 \$30.00 0 \$30.00 0 \$30.00 0 \$30.00 0 \$30.00 0 \$30.00 0 \$30.00 0 \$30.00 0 \$30.00 0 \$30.00 0 \$30.00 0 \$30.00 0 \$30.00 0 \$30.00 0 \$30.00 0 \$30.00 0 \$30.00 0 \$30.00 0 \$30.00 0 \$30.00 0 \$30.00 0 \$30.00 0 \$30.00 0 \$30.00 0 \$30.00 0 \$30.00 0 \$30.00 0 \$30.00 0 \$30.00 0 \$30.00 0 \$30.00 0 \$30.00 0 \$30.00 0 \$30.00 0 \$30.00 0 \$30.00 0 \$30.00 0 \$30.00 0 \$30.00 0 \$30.00 0 \$30.00 0 \$30.00 0 \$30.00 0 \$30.00 0 \$30.00 0 \$30.00 0 \$30.00 0 \$30.00 0 \$30.00 0 \$30.00 0 \$30.00 0 \$30.00 0 \$30.00 0 \$30.00 0 \$30.00 0 \$30.00 0 \$30.00 0 \$30.00 0 \$30.00 0 \$30.00 0 \$30.00 0 \$30.00 0 \$30.00 0 \$30.00 0 \$30.00 0 \$30.00 0 \$30.00 0 \$30.00 0 \$30.00 0 \$30.00 0 \$30.00 0 \$30.00 0 \$30.00 0 \$30.00 0 \$30.00 0 \$30.00 0 \$30.00 0 \$30.00 0 \$30.00 0 \$30.00 0 \$30.00 0 \$30.00 0 \$30.00 0 \$30.00 0 \$30.00 0 \$30.00 0 \$30.00 0 \$30.00 0 \$30.00 0 \$30.00 0 \$30.00 0 \$30.00 0 \$30.00 0 \$30.00 0 \$30.00 0 \$30.00 0 \$30.00 0	PHYSICIAN RELATED	\$101,023.19	424 *	\$238.26	4,569	10.8	\$22.11
FARMY PLANNING \$4.476.98 54.776.98 56. \$20.00					4		\$278.32
APAY AND LAB \$4,767.89							
NUMBS PRACTITIONER S0.00				·			
PODIATRY				7			T
RURAL FEATURILLINGS \$43,56.01 20 \$217.83 32 1.6 \$130.1 CASE MANAGEMENT \$596.47 13 \$73.57 13 1.0 \$73.57 PEO DULIFIDEN HEALTH CARE \$36,43.46 166 \$219.48 399 1.0 \$172.57 PEO COLOGIST SERVICES \$0.00 0 \$0.00 0 0 0 0 0 0 0 0 0 0 0 0 0							
RURAL HEALTH CLINICS CASE MANAGEMENT S966 47 13 13 10 1373-57 13 10 1373-57 13 10 1373-57 13 10 1373-57 13 10 1373-57 13 10 1373-57 13 10 1373-57 13 10 1373-57 13 10 1373-57 13 10 1373-57 13 10 1373-57 13 10 1373-57 13 10 1373-57 13 10 1373-57 13 10 1373-57 13 10 1373-57 13 10 1373-57 13 10 1373-57 13 10 1373-57 13 10 1373-57 13 10 1373-57 13 10 1373-57 13 10 1373-57 13 10 1373-57 13 10 1373-57 13 10 1373-57 13 10 1373-57 13 10 1373-57 13 10 1373-57 13 10 1373-57 13 10 1373-57 13 10 1373-57 13 10 1373-57 13 10 1373-57 13 10 1373-57 13 10 1373-57 13 10 1373-57 13 10 1373-57 13 10 1373-57 13 10 1373-57 13 10 1373-57 13 10 1373-57 13 10 1373-57 13 10 1373-57 13 10 1373-57 13 10 1373-57 13 10 1373-57 13 10 1373-57 13 10 1373-57 13 10 1373-57 13 10 1373-57 13 10 1373-57 13 10 1373-57 13 10 1373-57 13 10 1373-57 13 10 1373-57 13 10 1373-57 13 10 1373-57 13 10 13 13 13 13 13 13 13 13 13 13 13 13 13							\$0.00
CASE MANAGEMENT \$956.47 13 \$73.57 39 19 \$117.57 EPO QUALIFIED ENALTH CARE \$84,833.46 166 \$219.48 399 19 \$117.57 EPO QUALIFIED HEALTH CARE \$30.00 0 \$50.00 0 \$0.00 \$50.00 \$0.00 \$50.00 \$0.00 \$50.00 \$0.00 \$50.00 \$0.00 \$50.00 \$0.00 \$50.00 \$0.00 \$50.00 \$0.00 \$50.00 \$0.00 \$50.00 \$0.00 \$50.00 \$0.00 \$50.00 \$0.00 \$50.00 \$0.00 \$50.00 \$0.00 \$50.00 \$0.00 \$50.00 \$0.00 \$50.00 \$0.00 \$50.00 \$0.00 \$50.00 \$0.00 \$50.00 \$0.00 \$50.00 \$0.00 \$50.00 \$0.00 \$50.00 \$0.00 \$50.00 \$0.00 \$50.00 \$0.00 \$50.00 \$0.00 \$50.00 \$0.00 \$50.00 \$0.00 \$50.00 \$0.00 \$50.00 \$0.00 \$50.00 \$0.00 \$50.00 \$0.00 \$50.00 \$0.00 \$50.00 \$0.00 \$50.00 \$0.00 \$50.00 \$0.00 \$50.00 \$0.00 \$50.00 \$0.00 \$50.00 \$0.00 \$50.00 \$0.00 \$50.00 \$0.00 \$50.00 \$0.00 \$50.00 \$0.00 \$50.00 \$0.00 \$50.00 \$0.00 \$50.00 \$0.00 \$50.00 \$0.00 \$50.00 \$0.00 \$50.00 \$0.00 \$50.00 \$0.00 \$50.00 \$0.00 \$50.00 \$0.00 \$50.00 \$0.00 \$50.00 \$0.00 \$50.00 \$0.00 \$50.00 \$0.00 \$50.00 \$0.00 \$50.00 \$0.00 \$50.00 \$0.00 \$50.00 \$0.00 \$50.00 \$0.00 \$50.00 \$0.00 \$50.00 \$0.00 \$50.00 \$0.00 \$50.00 \$0.00 \$50.00 \$0.00 \$50.00 \$0.00 \$50.00 \$0.00 \$50.00 \$0.00 \$50.00 \$0.00 \$50.00 \$0.00 \$50.00 \$0.00 \$50.00 \$0.00 \$50.00 \$0.00 \$50.00 \$0.00 \$50.00 \$0.00 \$50.00 \$0.00 \$50.00 \$0.00 \$50.00 \$0.00 \$50.00 \$0.00 \$50.00 \$0.00 \$50.00 \$0.00 \$50.00 \$0.00 \$50.00 \$0.00 \$50.00 \$0.00 \$50.00 \$0.00 \$50.00 \$0.00 \$50.00 \$0.00 \$50.00 \$0.00 \$50.00 \$0.00 \$50.00 \$0.00 \$50.00 \$0.00 \$50.00 \$0.00 \$50.00 \$0.00 \$50.00 \$0.00 \$50.00 \$0.00 \$50.00 \$0.00 \$50.00 \$0.00 \$50.00 \$0.00 \$50.00 \$0.00 \$50.00 \$0.00 \$50.00 \$0.00 \$50.00 \$0.00 \$50.00 \$0.00 \$50.00 \$0.00 \$50.00 \$0.00 \$50.00 \$0.00 \$50.00 \$0.00 \$50.00 \$0.00 \$50.00 \$0.00 \$50.00 \$0.00 \$50.00 \$50.00 \$0.00 \$50.00 \$0.00 \$50.00 \$50.00 \$0.00 \$50.00 \$50.00 \$50.00 \$50.00 \$0.00 \$50.00 \$50.00 \$0.00 \$50.00 \$50.00 \$50.00 \$50.00 \$50.00 \$50.00 \$50.00 \$50.00 \$50.00 \$50.00 \$50.00 \$50.00 \$50.00 \$50.00 \$50.00 \$50.00 \$50.00 \$50.00 \$50.00 \$50.00 \$50.00 \$50.00 \$50.00 \$50.00 \$50.00 \$50.00 \$50.00 \$50.00 \$50.00 \$50.00 \$50.00 \$50.00 \$50.00 \$50.00 \$50.00 \$50.00 \$50.00 \$50.00 \$50.00 \$50.00 \$50.00 \$50.00 \$50.00 \$50.00 \$50.00 \$50.00 \$50.00 \$50.00 \$50.00 \$50.		* * * * * * * * * * * * * * * * * * * *		1			\$136.14
PSYCHOLOGIST SERVICES			13	\$73.57	13	1.0	\$73.57
NHOME SERVICES				·			\$117.91
HOME HEALTH SERVICES \$30.64 1 \$30.00 0 0.00 0.00 0.00 0.00 0.00 0.00	PSYCHOLOGIST SERVICES	\$0.00	0	\$0.00	0	0.0	\$0.00
ADULT DAY HEALTH CARE \$0.00 0 \$0.00 0 0.0 \$0.00 0 0.0 \$0.00 0 0.0 \$0.00 0 \$0.00 0 \$0.00 \$0.00 \$0.00 \$0.00 \$0.00 \$0.00 \$0.00 \$0.00 \$0.00 \$0.00 \$0.00 \$0.00 \$0.00 \$0.00 \$0.00 \$0.00 \$0.00 \$0.00 \$0.00 \$0.00 \$0.00 \$0.00 \$0.00 \$0.00 \$0.00 \$0.00 \$0.00 \$0.00 \$0.00 \$0.00 \$0.00 \$0.00 \$0.00 \$0.00 \$0.00 \$0.00 \$0.00 \$0.00 \$0.00 \$0.00 \$0.00 \$0.00 \$0.00 \$0.00 \$0.00 \$0.00 \$0.00 \$0.00 \$0.00 \$0.00 \$0.00 \$0.00 \$0.00 \$0.00 \$0.00 \$0.00 \$0.00 \$0.00 \$0.00 \$0.00 \$0.00 \$0.00 \$0.00 \$0.00 \$0.00 \$0.00 \$0.00 \$0.00 \$0.00 \$0.00 \$0.00 \$0.00 \$0.00 \$0.00 \$0.00 \$0.00 \$0.00 \$0.00 \$0.00 \$0.00 \$0.00 \$0.00 \$0.00 \$0.00 \$0.00 \$0.00 \$0.00 \$0.00 \$0.00 \$0.00 \$0.00 \$0.00 \$0.00 \$0.00 \$0.00 \$0.00 \$0.00 \$0.00 \$0.00 \$0.00 \$0.00 \$0.00 \$0.00 \$0.00 \$0.00 \$0.00 \$0.00 \$0.00 \$0.00 \$0.00 \$0.00 \$0.00 \$0.00 \$0.00 \$0.00 \$0.00 \$0.00 \$0.00 \$0.00 \$0.00 \$0.00 \$0.00 \$0.00 \$0.00 \$0.00 \$0.00 \$0.00 \$0.00 \$0.00 \$0.00 \$0.00 \$0.00 \$0.00 \$0.00 \$0.00 \$0.00 \$0.00 \$0.00 \$0.00 \$0.00 \$0.00 \$0.00 \$0.00 \$0.00 \$0.00 \$0.00 \$0.00 \$0.00 \$0.00 \$0.00 \$0.00 \$0.00 \$0.00 \$0.00 \$0.00 \$0.00 \$0.00 \$0.00 \$0.00 \$0.00 \$0.00 \$0.00 \$0.00 \$0.00 \$0.00 \$0.00 \$0.00 \$0.00 \$0.00 \$0.00 \$0.00 \$0.00 \$0.00 \$0.00 \$0.00 \$0.00 \$0.00 \$0.00 \$0.00 \$0.00 \$0.00 \$0.00 \$0.00 \$0.00 \$0.00 \$0.00 \$0.00 \$0.00 \$0.00 \$0.00 \$0.00 \$0.00 \$0.00 \$0.00 \$0.00 \$0.00 \$0.00 \$0.00 \$0.00 \$0.00 \$0.00 \$0.00 \$0.00 \$0.00 \$0.00 \$0.00 \$0.00 \$0.00 \$0.00 \$0.00 \$0.00 \$0.00 \$0.00 \$0.00 \$0.00 \$0.00 \$0.00 \$0.00 \$0.00 \$0.00 \$0.00 \$0.00 \$0.00 \$0.00 \$0.00 \$0.00 \$0.00 \$0.00 \$0.00 \$0.00 \$0.00 \$0.00 \$0.00 \$0.00 \$0.00 \$0.00 \$0.00 \$0.00 \$0.00 \$0.00 \$0.00 \$0.00 \$0.00 \$0.00 \$0.00 \$0.00 \$0.00 \$0.00 \$0.00 \$0.00 \$0.00 \$0.00 \$0.00 \$0.00 \$0.00 \$0.00 \$0.00 \$0.00 \$0.00 \$0.00 \$0.00 \$0.00 \$0.00 \$0.00 \$0.00 \$0.00 \$0.00 \$0.00 \$0.00 \$0.00 \$0.00 \$0.00 \$0.00 \$0.00 \$0.00 \$0.00 \$0.00 \$0.00 \$0.00 \$0.00 \$0.00 \$0.00 \$0.00 \$0.00 \$0.00 \$0.00 \$0.00 \$0.00 \$0.00 \$0.00 \$0.00 \$0.00 \$0.00 \$0.00 \$0.00 \$0.00 \$0.00 \$0.00 \$0.00 \$0.00 \$0.00 \$0.00 \$0.00 \$0.00 \$0.00 \$0.00 \$0.00 \$0.00 \$0.00 \$0.00 \$0.00 \$0.00 \$0.00 \$0.00 \$0.00 \$0.00 \$0.00 \$0.00 \$0.00 \$0.00 \$0.00 \$0.00 \$0.00 \$0.00 \$0.00 \$0.00 \$0.00 \$0	IN-HOME SERVICES		·		•		\$77.16
AGED AND DISABLED WAIVER \$0.00 0 \$0.00 0 0.0 \$0.00 PERSONAL CARE \$0.00 0 \$0.00 0 0.0 \$0.00 AIDS WAIVER \$0.00 0 \$0.00 0 0.0 \$0.00 PHYSICAL DISABLED WAIVER \$0.00 0 \$0.00 0 0.0 \$0.00 PHYSICAL DISABLED WAIVER \$0.00 0 \$0.00 0 0.0 \$0.00 RIDDEPENDENT LIVING WAIVER \$0.00 0 0 \$0.00 0 0 0.0 \$0.00 REHAB AND SPECIALTY SERVICES \$1.008.62 1.425 \$0.71 2.710 1.9 \$0.31 AUDIOLOGY SERVICES \$0.00 0 0 \$0.00 0 0 0.0 \$0.00 OPTOMETRIC SERVICES \$0.00 0 0 \$0.00 0 0 0.0 \$0.00 OPTOMETRIC SERVICES \$0.00 0 0 \$0.00 0 0 0.0 \$0.00 OPTOMETRIC SERVICES \$0.00 0 0 \$0.00 0 0 0.0 \$0.00 OPTOMETRIC SERVICES \$449.26 1 \$449.26 5 5 5.0 \$98.88 REHABLITATION CENTER \$0.00 0 0 \$0.00 0 0 0.0 \$0.00 HOSPICE \$0.00 0 0 \$0.00 0 0 0.0 \$0.00 HOSPICE \$0.00 0 0 \$0.00 0 0 0.0 \$0.00 NON-EMERGENCY TRANS \$519.80 1.425 \$0.36 2,702 1.9 \$0.11 NON-PARTICIPATING PROV \$0.00 0 \$0.00 0 0.0 \$0.00 DISBASE MAINAGEMENT \$39.56 2 \$19.78 3 1.5 \$13.11 BUY-IN PREMIUMS \$0.00 0 \$0.00 0 0.0 \$0.00 DEBASE MAINAGEMENT \$39.56 2 \$19.78 3 1.5 \$13.11 BUY-IN PREMIUMS \$0.00 0 \$0.00 0 0.0 \$0.00 PRIVATE HEALT H SERVICES \$0.00 0 \$0.00 0 0.0 \$0.00 PRIVATE HEALT H SERVICES \$0.00 0 \$0.00 0 0.0 \$0.00 TARGETED CASE MAINAGEMENT \$0.00 0 \$0.00 0 0.0 \$0.00 TARGETED CASE MAINAGEMENT \$0.00 0 \$0.00 0 0.0 \$0.00 TARGETED CASE MAINAGEMENT \$0.00 0 \$0.00 0 0.0 \$0.00 TARGETED CASE MAINAGEMENT \$0.00 0 \$0.00 0 0.0 \$0.00 TARGETED CASE MAINAGEMENT \$0.00 0 \$0.00 0 0.0 \$0.00 0 0.0 \$0.00 TARGETED CASE MAINAGEMENT \$0.00 0 \$0.00 0 0.0 \$0.00 0 0.0 \$0.00 0 0.0 \$0.00 0 0.0 \$0.00 0 0.0 \$0.00 0 0.0 \$0.00 0 0.0 \$0.00 0 0.0 \$0.00 0 0.0 \$0.00 0 0.0 \$0.00 0 0.0 \$0.00 0 0.0 \$0.00 0 0.0 \$0.00 0 0.0 \$0.00 0 0.0 \$0.00 0 0.0 \$0.00 0 0.0 \$0.00 0 0.0 \$0.00 0 0.0 \$0.00 0 0.0 \$0.00 0 0.0 \$0.00 0 0.0 \$0.00 0 0.0 \$0.00 0 0.0 \$0.00 0 0.0 \$0.00 0 0.0 \$0.00 0 0.0 \$0.00 0 0.0 \$0.00 0 0.0 \$0.00 0 0.0 \$0.00 0 0.0 \$0.00 0 0.0 \$0.00 0 0.0 \$0.00 0 0.0 \$0.00 0 0.0 \$0.00 0 0.0 \$0.00 0 0.0 \$0.00 0 0.0 \$0.00 0 0.0 \$0.00 0 0.0 \$0.00 0 0.0 \$0.00 0 0.0 \$0.00 0 0.0 \$0.00 0 0.0 \$0.00 0 0.0 \$0.00 0 0.0 \$0.00 0 0							\$77.16
PERSONAL CARE							
AIDS WAIVER		* * * * * * * * * * * * * * * * * * * *					
PHYSICAL DISABLED WAIVER							
NOBEPENDENT LIVING WAIVER \$0.00 0 \$0.00 0 0.00 \$0.00 \$0.00 \$0.00 \$0.00 \$0.00 \$0.00 \$0.00 \$0.00 \$0.00 \$0.00 \$0.00 \$0.00 \$0.00 \$0.00 \$0.00 \$0.00 \$0.00 \$0.00 \$0.00 \$0.00 \$0.00 \$0.00 \$0.00 \$0.00 \$0.00 \$0.00 \$0.00 \$0.00 \$0.00 \$0.00 \$0.00 \$0.00 \$0.00 \$0.00 \$0.00 \$0.00 \$0.00 \$0.00 \$0.00 \$0.00 \$0.00 \$0.00 \$0.00 \$0.00 \$0.00 \$0.00 \$0.00 \$0.00 \$0.00 \$0.00 \$0.00 \$0.00 \$0.00 \$0.00 \$0.00 \$0.00 \$0.00 \$0.00 \$0.00 \$0.00 \$0.00 \$0.00 \$0.00 \$0.00 \$0.00 \$0.00 \$0.00 \$0.00 \$0.00 \$0.00 \$0.00 \$0.00 \$0.00 \$0.00 \$0.00 \$0.00 \$0.00 \$0.00 \$0.00 \$0.00 \$0.00 \$0.00 \$0.00 \$0.00 \$0.00 \$0.00 \$0.00 \$0.00 \$0.00 \$0.00 \$0.00 \$0.00 \$0.00 \$0.00 \$0.00 \$0.00 \$0.00 \$0.00 \$0.00 \$0.00 \$0.00 \$0.00 \$0.00 \$0.00 \$0.00 \$0.00 \$0.00 \$0.00 \$0.00 \$0.00 \$0.00 \$0.00 \$0.00 \$0.00 \$0.00 \$0.00 \$0.00 \$0.00 \$0.00 \$0.00 \$0.00 \$0.00 \$0.00 \$0.00 \$0.00 \$0.00 \$0.00 \$0.00 \$0.00 \$0.00 \$0.00 \$0.00 \$0.00 \$0.00 \$0.00 \$0.00 \$0.00 \$0.00 \$0.00 \$0.00 \$0.00 \$0.00 \$0.00 \$0.00 \$0.00 \$0.00 \$0.00 \$0.00 \$0.00 \$0.00 \$0.00 \$0.00 \$0.00 \$0.00 \$0.00 \$0.00 \$0.00 \$0.00 \$0.00 \$0.00 \$0.00 \$0.00 \$0.00 \$0.00 \$0.00 \$0.00 \$0.00 \$0.00 \$0.00 \$0.00 \$0.00 \$0.00 \$0.00 \$0.00 \$0.00 \$0.00 \$0.00 \$0.00 \$0.00 \$0.00 \$0.00 \$0.00 \$0.00 \$0.00 \$0.00 \$0.00 \$0.00 \$0.00 \$0.00 \$0.00 \$0.00 \$0.00 \$0.00 \$0.00 \$0.00 \$0.00 \$0.00 \$0.00 \$0.00 \$0.00 \$0.00 \$0.00 \$0.00 \$0.00 \$0.00 \$0.00 \$0.00 \$0.00 \$0.00 \$0.00 \$0.00 \$0.00 \$0.00 \$0.00 \$0.00 \$0.00 \$0.00 \$0.00 \$0.00 \$0.00 \$0.00 \$0.00 \$0.00 \$0.00 \$0.00 \$0.00 \$0.00 \$0.00 \$0.00 \$0.00 \$0.00 \$0.00 \$0.00 \$0.00 \$0.00 \$0.00 \$0.00 \$0.00 \$0.00 \$0.00 \$0.00 \$0.00 \$0.00 \$0.00 \$0.00 \$0.00 \$0.00 \$0.00 \$							
AUDICLOGY SERVICES \$0.00 0 \$0.00 0 0.0. \$5.00 0 0 0.0. \$5.00 0 0 0.0. \$5.00 0 0 0 0.0 \$5.00 0 0 0 0.0 \$5.00 0 0 0 0.0 \$5.00 0 0 0 0 0 0 0 0 0 0 0 0 0 0 0 0 0 0							\$0.00
AUDICLOGY SERVICES \$0.00 0 \$0.00 0 0.0. \$5.00 0 0 0.0. \$5.00 0 0 0.0. \$5.00 0 0 0 0.0 \$5.00 0 0 0 0.0 \$5.00 0 0 0 0.0 \$5.00 0 0 0 0 0 0 0 0 0 0 0 0 0 0 0 0 0 0	REHAB AND SPECIALTY SERVICES	\$1.008.62	1.425 *	\$0.71	2.710	1.9	\$0.37
DURABLE MEDICAL EQUIPMENT \$0.00 0 \$0.00 \$0.00 \$0.00 \$0.00 \$0.00 \$0.00 \$0.00 \$0.00 \$0.00 \$0.00 \$0.00 \$0.00 \$0.00 \$0.00 \$0.00 \$0.00 \$0.00 \$0.00 \$0.00 \$0.00 \$0.00 \$0.00 \$0.00 \$0.00 \$0.00 \$0.00 \$0.00 \$0.00 \$0.00 \$0.00 \$0.00 \$0.00 \$0.00 \$0.00 \$0.00 \$0.00 \$0.00 \$0.00 \$0.00 \$0.00 \$0.00 \$0.00 \$0.00 \$0.00 \$0.00 \$0.00 \$0.00 \$0.00 \$0.00 \$0.00 \$0.00 \$0.00 \$0.00 \$0.00 \$0.00 \$0.00 \$0.00 \$0.00 \$0.00 \$0.00 \$0.00 \$0.00 \$0.00 \$0.00 \$0.00 \$0.00 \$0.00 \$0.00 \$0.00 \$0.00 \$0.00 \$0.00 \$0.00 \$0.00 \$0.00 \$0.00 \$0.00 \$0.00 \$0.00 \$0.00 \$0.00 \$0.00 \$0.00 \$0.00 \$0.00 \$0.00 \$0.00 \$0.00 \$0.00 \$0.00 \$0.00 \$0.00 \$0.00 \$0.00 \$0.00 \$0.00 \$0.00 \$0.00 \$0.00 \$0.00 \$0.00 \$0.00 \$0.00 \$0.00 \$0.00 \$0.00 \$0.00 \$0.00 \$0.00 \$0.00 \$0.00 \$0.00 \$0.00 \$0.00 \$0.00 \$0.00 \$0.00 \$0.00 \$0.00 \$0.00 \$0.00 \$0.00 \$0.00 \$0.00 \$0.00 \$0.00 \$0.00 \$0.00 \$0.00 \$0.00 \$0.00 \$0.00 \$0.00 \$0.00 \$0.00 \$0.00 \$0.00 \$0.00 \$0.00 \$0.00 \$0.00 \$0.00 \$0.00 \$0.00 \$0.00 \$0.00 \$0.00 \$0.00 \$0.00 \$0.00 \$0.00 \$0.00 \$0.00 \$0.00 \$0.00 \$0.00 \$0.00 \$0.00 \$0.00 \$0.00 \$0.00 \$0.00 \$0.00 \$0.00 \$0.00 \$0.00 \$0.00 \$0.00 \$0.00 \$0.00 \$0.00 \$0.00 \$0.00 \$0.00 \$0.00 \$0.00 \$0.00 \$0.00 \$0.00 \$0.00 \$0.00 \$0.00 \$0.00 \$0.00 \$0.00 \$0.00 \$0.00 \$0.00 \$0.00 \$0.00 \$0.00 \$0.00 \$0.00 \$0.00 \$0.00 \$0.00 \$0.00 \$0.00 \$0.00 \$0.00 \$0.00 \$0.00 \$0.00 \$0.00 \$0.00 \$0.00 \$0.00 \$0.00 \$0.00 \$0.00 \$0.00 \$0.00 \$0.00 \$0.00 \$0.00 \$0.00 \$0.00 \$0.00 \$0.00 \$0.00 \$0.00 \$0.00 \$0.00 \$0.00 \$0.00 \$0.00 \$0.00 \$0.00 \$0.00 \$0.00 \$0.00 \$0.00 \$0.00 \$0.00 \$0.00 \$0.00 \$0.00 \$0.00 \$0.00 \$0.00 \$0.00 \$0.00 \$0.00 \$0.00 \$0.00 \$0.00 \$0.00 \$0.00 \$0.00 \$0.00 \$0.				· ·			\$0.00
AMBULANCE SERVICES \$449.26 1 \$449.26 5 5.0 \$89.88 REHABILITATION CENTER \$0.00 0 \$5.00 0 0 0.0 \$0.00 HOSPICE \$0.00 0 \$5.00 0 0 0.0 \$0.00 HOSPICE \$0.00 0 \$5.00 0 0 0.0 \$0.00 HOSPICE \$0.00 0 0 \$0.00 0 0 0.0 \$0.00 NON-EMERGENCY TRANS \$519.80 1,425 \$5.38.8 2,702 1.9 \$0.11 NON-PARTICIPATING PROV \$0.00 0 \$5.00 0 0 0.0 \$0.00 COMPREHENSIVE DAY REHAB \$0.00 0 \$5.00 0 0 0.0 \$0.00 COMPREHENSIVE DAY REHAB \$0.00 0 \$5.00 0 0 0.0 \$0.00 DISEASE MANAGEMENT \$39.56 2 \$19.78 3 1.5 \$13.19 BUY-IN PREMIUMS \$0.00 0 0 \$0.00 0 PART-B \$0.00 0 0 \$0.00 0 PART-B \$0.00 0 0 \$0.00 0 PART-B \$0.00 0 0 \$0.00 0 PRIVATE HOME ICFID \$0.00 0 0 \$0.00 0 0 0.0 \$0.00 PSYCH REHAB-PRIVATE \$0.00 0 \$0.00 0 0 0.0 \$0.00 PSYCH REHAB-PRIVATE \$0.00 0 \$0.00 0 0 0.0 \$0.00 CCSTAR - PRIVATE \$0.00 0 \$0.00 0 0 0.0 \$0.00 TARGETED CASE MANAGEMENT \$0.00 0 \$0.00 0 0.0 \$0.00 TARGETED CASE MANAGEMENT \$0.00 0 \$0.00 0 0.0 \$0.00 TARGETED CASE MANAGEMENT \$0.00 0 \$0.00 0 0.0 \$0.00 COMMUNITY SUPPORT WAIVER \$0.00 0 \$0.00 0 0.0 \$0.00 CORMUNITY SUPPORT WAIVER \$0.00 0 \$0.00 0 0.0 \$0.00 CORT COMM BEHAV HITH CLINC \$0.00 0 \$0.00 0 0.0 \$0.00 STATE INSTITUTIONS \$0.00 0 \$0.00 0 0.0 \$0.00 PSYCH CARE HORDER AGE 22 \$0.00 0 \$0.00 0 0.0 \$0.00 PSYCH CARE HORDER AGE 22 \$0.00 0 \$0.00 0 0.0 \$0.00 PSYCH CARE HORDER AGE 22 \$0.00 0 \$0.00 0 0.0 \$0.00 PSYCH CARE HORDER AGE 22 \$0.00 0 \$0.00 0 0.0 \$0.00 PSYCH CARE HORDER AGE 22 \$0.00 0 \$0.00 0 0.0 \$0.00 PSYCH CARE HORDER AGE 22 \$0.00 0 \$0.00 0 0.0 \$0.00 PSYCH CARE HORDER AGE 22 \$0.00 0 \$0.00 0 0.0 \$0.00 PSYCH CARE HORDER AGE 22 \$0.00 0 \$0.00 0 0.0 \$0.00 PSYCH CARE HORDER AGE 22 \$0.00 0 \$0.00 0 0.0 \$0.00 PSYCH CARE HORDER AGE 22 \$0.00 0 \$0.00 0 0.0 \$0.00 PSYCH CARE HORDER AGE 22 \$0.00 0 \$0.00 0 0.0 \$0.00 PSYCH CARE HORDER AGE 22 \$0.00 0 \$0.00 0 0.0 \$0.00 PSYCH CARE HORDER AGE 22 \$0.00 0 \$0.00 0 0.0 \$0.00 PSYCH CARE HORDER AGE 22 \$0.00 0 \$0.00 0 0.0 \$0.00 PSYCH CARE HORDER AGE 22 \$0.00 0 \$0.00 0 0.0 \$0.00 PSYCH CARE HORDER AGE 22 \$0.00 0 \$0.00 0 0.0 \$0.00 PSYCH CARE HORDER AGE 22 \$0.00 0 0 \$0.00 0 0.0 \$0.00 PSYCH CARE HORDER AGE 22 \$0.00 0 0 \$0.00 0 0.0 \$0.00		\$0.00	0		0	0.0	\$0.00
REHABILITATION CENTER \$0.00 0 \$0.00 0 0.00 \$0.00 0 0.00 \$0.00 0 0.00 \$0.00 0 0.00 \$0.00 0 0.00 \$0.00 0 0.00 \$0.00 0 0.00 \$0.00 0 0.00 \$0.00 0 0.00 \$0.00 0 0.00 \$0.00 0 0.00 \$0.00 0 0.00 \$0.00 0 0.00 \$0.00 0 0.00 \$0.00 0 0.00 \$0.00 0 0.00 \$0.00 0 0.00 \$0.00 0 0.00 \$0.00 0 0.00 \$0.00 0 0.00 \$0.00 0 0.00 \$0.00 0 0.00 \$0.00 0 0.00 \$0.00 0 0.00 \$0.00 0 0.00 \$0.00 0 0.00 \$0.00 0 0.00 \$0.00 0 0.00 \$0.00 0 0.00 \$0.00 0 0.00 \$0.00 0 0.00 \$0.00 0 0.00 \$0.00 0 0.00 \$0.00 0 0 0.00 \$0.00 0 0 0.00 \$0.00 0 0 0.00 \$0.00 0 0 0.00 \$0.00 0 0 0		*			_		\$0.00
HOSPICE		1	·				
NON-EMERGENCY TRANS							
NON-PARTICIPATING PROV S0.00 0 \$0.00 0 \$0.00 \$0.00 \$0.00 \$0.00 \$0.00 \$0.00 \$0.00 \$0.00 \$0.00 \$0.00 \$0.00 \$0.00 \$0.00 \$0.00 \$0.00 \$0.00 \$0.00 \$0.00 \$0.00 \$0.00 \$0.00 \$0.00 \$0.00 \$0.00 \$0.00 \$0.00 \$0.00 \$0.00 \$0.00 \$0.00 \$0.00 \$0.00 \$0.00 \$0.00 \$0.00 \$0.00 \$0.00 \$0.00 \$0.00 \$0.00 \$0.00 \$0.00 \$0.00 \$0.00 \$0.00 \$0.00 \$0.00 \$0.00 \$0.00 \$0.00 \$0.00 \$0.00 \$0.00 \$0.00 \$0.00 \$0.00 \$0.00 \$0.00 \$0.00 \$0.00 \$0.00 \$0.00 \$0.00 \$0.00 \$0.00 \$0.00 \$0.00 \$0.00 \$0.00 \$0.00 \$0.00 \$0.00 \$0.00 \$0.00 \$0.00 \$0.00 \$0.00 \$0.00 \$0.00 \$0.00 \$0.00 \$0.00 \$0.00 \$0.00 \$0.00 \$0.00 \$0.00 \$0.00 \$0.00 \$0.00 \$0.00 \$0.00 \$0.00 \$0.00 \$0.00 \$0.00 \$0.00 \$0.00 \$0.00 \$0.00 \$0.00 \$0.00 \$0.00 \$0.00 \$0.00 \$0.00 \$0.00 \$0.00 \$0.00 \$0.00 \$0.00 \$0.00 \$0.00 \$0.00 \$0.00 \$0.00 \$0.00 \$0.00 \$0.00 \$0.00 \$0.00 \$0.00 \$0.00 \$0.00 \$0.00 \$0.00 \$0.00 \$0.00 \$0.00 \$0.00 \$0.00 \$0.00 \$0.00 \$0.00 \$0.00 \$0.00 \$0.00 \$0.00 \$0.00 \$0.00 \$0.00 \$0.00 \$0.00 \$0.00 \$0.00 \$0.00 \$0.00 \$0.00 \$0.00 \$0.00 \$0.00 \$0.00 \$0.00 \$0.00 \$0.00 \$0.00 \$0.00 \$0.00 \$0.00 \$0.00 \$0.00 \$0.00 \$0.00 \$0.00 \$0.00 \$0.00 \$0.00 \$0.00 \$0.00 \$0.00 \$0.00 \$0.00 \$0.00 \$0.00 \$0.00 \$0.00 \$0.00 \$0.00 \$0.00 \$0.00 \$0.00 \$0.00 \$0.00 \$0.00 \$0.00 \$0.00 \$0.00 \$0.00 \$0.00 \$0.00 \$0.00 \$0.00 \$0.00 \$0.00 \$0.00 \$0.00 \$0.00 \$0.00 \$0.00 \$0.00 \$0.00 \$0.00 \$0.00 \$0.00 \$0.00 \$0.00 \$0.00 \$0.00 \$0.00 \$0.00 \$0.00 \$0.00 \$0.00 \$0.00 \$0.00 \$0.00 \$0.00 \$0.00 \$0.00 \$0.00 \$0.00 \$0.00 \$0.00 \$0.00 \$0.00 \$0.00 \$0.00 \$0.00 \$0.00 \$0.00 \$0.00 \$0.00 \$0.00 \$0.00 \$0.00 \$0.00 \$0.00 \$0.00 \$0.00 \$0.00 \$0.00 \$0.00 \$0.00 \$0.00 \$0.00 \$0.00 \$0.00 \$0.00 \$0.00 \$0.		+			•		
COMPREHENSIVE DAY REHAB \$0.00 0 \$0.00 \$0.00 \$0.00							
DISEASE MANAGEMENT \$39.56 2 \$19.78 3 1.5 \$13.15			-		- v		\$0.00
PART-A					3		\$13.19
PART-A	DITY IN DEMILIME	00.00	0 **	00.00			
PART-B \$0.00 0 \$0.00 \$0.00							
PRIVATE HOME ICF/ID \$0.00 0 \$0.00 0 0.0 \$0.00 \$0.00 \$0.00 \$0.00 \$0.00 \$0.00 \$0.00 \$0.00 \$0.00 \$0.00 \$0.00 \$0.00 \$0.00 \$0.00 \$0.00 \$0.00 \$0.00 \$0.00 \$0.00 \$0.00 \$0.00 \$0.00 \$0.00 \$0.00 \$0.00 \$0.00 \$0.00 \$0.00 \$0.00 \$0.00 \$0.00 \$0.00 \$0.00 \$0.00 \$0.00 \$0.00 \$0.00 \$0.00 \$0.00 \$0.00 \$0.00 \$0.00 \$0.00 \$0.00 \$0.00 \$0.00 \$0.00 \$0.00 \$0.00 \$0.00 \$0.00 \$0.00 \$0.00 \$0.00 \$0.00 \$0.00 \$0.00 \$0.00 \$0.00 \$0.00 \$0.00 \$0.00 \$0.00 \$0.00 \$0.00 \$0.00 \$0.00 \$0.00 \$0.00 \$0.00 \$0.00 \$0.00 \$0.00 \$0.00 \$0.00 \$0.00 \$0.00 \$0.00 \$0.00 \$0.00 \$0.00 \$0.00 \$0.00 \$0.00 \$0.00 \$0.00 \$0.00 \$0.00 \$0.00 \$0.00 \$0.00 \$0.00 \$0.00 \$0.00 \$0.00 \$0.00 \$0.00 \$0.00 \$0.00 \$0.00 \$0.00 \$0.00 \$0.00 \$0.00 \$0.00 \$0.00 \$0.00 \$0.00 \$0.00 \$0.00 \$0.00 \$0.00 \$0.00 \$0.00 \$0.00 \$0.00 \$0.00 \$0.00 \$0.00 \$0.00 \$0.00 \$0.00 \$0.00 \$0.00 \$0.00 \$0.00 \$0.00 \$0.00 \$0.00 \$0.00 \$0.00 \$0.00 \$0.00 \$0.00 \$0.00 \$0.00 \$0.00 \$0.00 \$0.00 \$0.00 \$0.00 \$0.00 \$0.00 \$0.00 \$0.00 \$0.00 \$0.00 \$0.00 \$0.00 \$0.00 \$0.00 \$0.00 \$0.00 \$0.00 \$0.00 \$0.00 \$0.00 \$0.00 \$0.00 \$0.00 \$0.00 \$0.00 \$0.00 \$0.00 \$0.00 \$0.00 \$0.00 \$0.00 \$0.00 \$0.00 \$0.00 \$0.00 \$0.00 \$0.00 \$0.00 \$0.00 \$0.00 \$0.00 \$0.00 \$0.00 \$0.00 \$0.00 \$0.00 \$0.00 \$0.00 \$0.00 \$0.00 \$0.00 \$0.00 \$0.00 \$0.00 \$0.00 \$0.00 \$0.00 \$0.00 \$0.00 \$0.00 \$0.00 \$0.00 \$0.00 \$0.00 \$0.00 \$0.00 \$0.00 \$0.00 \$0.00 \$0.00 \$0.00 \$0.00 \$0.00 \$0.00 \$0.00 \$0.00 \$0.00 \$0.00 \$0.00 \$0.00 \$0.00 \$0.00 \$0.00 \$0.00 \$0.00 \$0.00 \$0.00 \$0.00 \$0.00 \$0.00 \$0.00 \$0.00 \$0.00 \$0.00 \$0.00 \$0.00 \$0.00 \$0.00 \$0.00 \$0.00 \$0.00 \$0.00 \$0.00 \$0.00 \$0.00 \$0.00 \$0.00 \$0.00 \$0.00 \$0.00 \$0.00 \$0.00 \$0.00 \$0.00 \$0.00 \$0.00 \$0.00 \$0.00 \$0.00 \$0.00 \$0.00 \$0.00 \$0.00 \$0.00 \$0.00 \$0.00 \$0.00 \$0.00 \$0.00 \$0.00 \$0.00 \$0.00 \$0.00 \$0.00 \$0.00 \$0.00 \$0.00 \$0.00 \$0.00 \$0.00 \$0.00 \$0.00 \$0.00 \$0.00 \$0.00 \$0.00 \$0.00 \$0.00 \$0.00 \$0.00 \$0.00 \$0.00 \$0.00 \$0.00 \$0.00 \$0.00 \$0.00 \$0.00 \$0.00 \$0.00 \$0.00 \$0.00 \$0.00 \$0.00 \$0.00 \$0.00 \$0.00 \$0.00 \$0.00 \$0.00 \$0.00 \$0.00 \$0.00 \$0.00 \$0.00 \$0.00 \$0.00 \$0.00 \$0.00 \$0.00 \$0.00 \$0.00 \$0.00 \$0.00 \$0.00 \$0.00 \$0.00 \$0.00 \$0.00 \$0.00 \$0.00 \$0.00 \$0.00 \$0.00 \$0.00 \$0.00 \$0.00 \$0							
PRIVATE HOME ICF/ID \$0.00 0 \$0.00 0 0.0 \$0.00 \$0.00 \$0.00 \$0.00 \$0.00 \$0.00 \$0.00 \$0.00 \$0.00 \$0.00 \$0.00 \$0.00 \$0.00 \$0.00 \$0.00 \$0.00 \$0.00 \$0.00 \$0.00 \$0.00 \$0.00 \$0.00 \$0.00 \$0.00 \$0.00 \$0.00 \$0.00 \$0.00 \$0.00 \$0.00 \$0.00 \$0.00 \$0.00 \$0.00 \$0.00 \$0.00 \$0.00 \$0.00 \$0.00 \$0.00 \$0.00 \$0.00 \$0.00 \$0.00 \$0.00 \$0.00 \$0.00 \$0.00 \$0.00 \$0.00 \$0.00 \$0.00 \$0.00 \$0.00 \$0.00 \$0.00 \$0.00 \$0.00 \$0.00 \$0.00 \$0.00 \$0.00 \$0.00 \$0.00 \$0.00 \$0.00 \$0.00 \$0.00 \$0.00 \$0.00 \$0.00 \$0.00 \$0.00 \$0.00 \$0.00 \$0.00 \$0.00 \$0.00 \$0.00 \$0.00 \$0.00 \$0.00 \$0.00 \$0.00 \$0.00 \$0.00 \$0.00 \$0.00 \$0.00 \$0.00 \$0.00 \$0.00 \$0.00 \$0.00 \$0.00 \$0.00 \$0.00 \$0.00 \$0.00 \$0.00 \$0.00 \$0.00 \$0.00 \$0.00 \$0.00 \$0.00 \$0.00 \$0.00 \$0.00 \$0.00 \$0.00 \$0.00 \$0.00 \$0.00 \$0.00 \$0.00 \$0.00 \$0.00 \$0.00 \$0.00 \$0.00 \$0.00 \$0.00 \$0.00 \$0.00 \$0.00 \$0.00 \$0.00 \$0.00 \$0.00 \$0.00 \$0.00 \$0.00 \$0.00 \$0.00 \$0.00 \$0.00 \$0.00 \$0.00 \$0.00 \$0.00 \$0.00 \$0.00 \$0.00 \$0.00 \$0.00 \$0.00 \$0.00 \$0.00 \$0.00 \$0.00 \$0.00 \$0.00 \$0.00 \$0.00 \$0.00 \$0.00 \$0.00 \$0.00 \$0.00 \$0.00 \$0.00 \$0.00 \$0.00 \$0.00 \$0.00 \$0.00 \$0.00 \$0.00 \$0.00 \$0.00 \$0.00 \$0.00 \$0.00 \$0.00 \$0.00 \$0.00 \$0.00 \$0.00 \$0.00 \$0.00 \$0.00 \$0.00 \$0.00 \$0.00 \$0.00 \$0.00 \$0.00 \$0.00 \$0.00 \$0.00 \$0.00 \$0.00 \$0.00 \$0.00 \$0.00 \$0.00 \$0.00 \$0.00 \$0.00 \$0.00 \$0.00 \$0.00 \$0.00 \$0.00 \$0.00 \$0.00 \$0.00 \$0.00 \$0.00 \$0.00 \$0.00 \$0.00 \$0.00 \$0.00 \$0.00 \$0.00 \$0.00 \$0.00 \$0.00 \$0.00 \$0.00 \$0.00 \$0.00 \$0.00 \$0.00 \$0.00 \$0.00 \$0.00 \$0.00 \$0.00 \$0.00 \$0.00 \$0.00 \$0.00 \$0.00 \$0.00 \$0.00 \$0.00 \$0.00 \$0.00 \$0.00 \$0.00 \$0.00 \$0.00 \$0.00 \$0.00 \$0.00 \$0.00 \$0.00 \$0.00 \$0.00 \$0.00 \$0.00 \$0.00 \$0.00 \$0.00 \$0.00 \$0.00 \$0.00 \$0.00 \$0.00 \$0.00 \$0.00 \$0.00 \$0.00 \$0.00 \$0.00 \$0.00 \$0.00 \$0.00 \$0.00 \$0.00 \$0.00 \$0.00 \$0.00 \$0.00 \$0.00 \$0.00 \$0.00 \$0.00 \$0.00 \$0.00 \$0.00 \$0.00 \$0.00 \$0.00 \$0.00 \$0.00 \$0.00 \$0.00 \$0.00 \$0.00 \$0.00 \$0.00 \$0.00 \$0.00 \$0.00 \$0.00 \$0.00 \$0.00 \$0.00 \$0.00 \$0.00 \$0.00 \$0.00 \$0.00 \$0.00 \$0.00 \$0.00 \$0.00 \$0.00 \$0.00 \$0.00 \$0.00 \$0.00 \$0.00 \$0.00 \$0.00 \$0.00 \$0.00 \$0.00 \$0.00 \$0.00 \$0.00 \$0.00 \$0.00 \$0.00 \$0.00 \$0.00 \$0.00 \$0.00 \$0.00 \$0.00 \$0	MENTAL HEALTH SERVICES	\$0.00	0 *	\$0.00	0	0.0	00.02
IDI/DD WAIVER							
PSYCH REHAB-PRIVATE \$0.00 0 \$0.00 0 0.0 \$0.00 CSTAR - PRIVATE \$0.00 0 \$0.00 0 0.0 \$0.00 0 0.0 \$0.00 CSTAR - PRIVATE \$0.00 0 \$0.00 0 0 0.0 \$0.00 0 0.0 \$0.00 COMMUNITY SUPPORT WAIVER \$0.00 0 \$0.00 0 0 0.0 \$0.00 CCRT COMMUNITY SUPPORT WAIVER \$0.00 0 \$0.00 0 0 0.0 \$0.00 CCRT COMM BEHAV HLTH CLINC \$0.00 0 \$0.00 0 0 0.0 \$0.00 CCRT COMM BEHAV HLTH CLINC \$0.00 0 0 \$0.00 0 0 0.0 \$0.00 CCRT COMM BEHAV HLTH CLINC \$0.00 0 0 \$0.00 0 0 0.0 \$0.00 CCRT COMMUNITY SUPPORT WAIVER \$0.00 0 0 \$0.00 0 0 0.0 \$0.00 CCRT COMMUNITY SUPPORT WAIVER \$0.00 0 0 \$0.00 0 0 0.0 \$0.00 CCRT COMMUNITY SUPPORT WAIVER \$0.00 0 0 \$0.00 0 0 0.0 \$0.00 CCRT COMMUNITY SUPPORT WAIVER \$0.00 0 0 \$0.00 0 0 0.0 \$0.00 CCRT COMMUNITY SUPPORT WAIVER \$0.00 0 0 \$0.00 0 0 0.0 \$0.00 CCRT COMMUNITY SUPPORT WAIVER \$0.00 0 0 \$0.00 0 0 0.0 \$0.00 CCRT COMMUNITY SUPPORT WAIVER \$0.00 0 0 \$0.00 0 0 0.0 \$0.00 CCRT COMMUNITY SUPPORT WAIVER \$0.00 0 0 \$0.00 0 0 0.0 \$0.00 CCRT COMMUNITY SUPPORT WAIVER \$0.00 0 0 \$0.00 0 0 0.0 \$0.00 CCRT COMMUNITY SUPPORT WAIVER \$0.00 0 0 \$0.00 0 0 0.0 \$0.00 CCRT COMMUNITY SUPPORT WAIVER \$0.00 0 0 \$0.00 0 0 0.0 \$0.00 CCRT COMMUNITY SUPPORT WAIVER \$0.00 0 0 \$0.00 0 0 0.0 \$0.00 CCRT COMMUNITY SUPPORT WAIVER \$0.00 0 0 \$0.00 0 0 0.0 \$0.00 CCRT COMMUNITY SUPPORT WAIVER \$0.00 0 0 \$0.00 0 0 0.0 \$0.00 CCRT COMMUNITY SUPPORT WAIVER \$0.00 0 0 \$0.00 0 0 0.0 \$0.00 CCRT COMMUNITY SUPPORT WAIVER \$0.00 0 0 \$0.00 0 0 0.0 \$0.00 CCRT COMMUNITY SUPPORT WAIVER \$0.00 0 0 0.0 \$0.00 CCRT COMMUNITY SUPPORT WAIVER \$0.00 0 0 0.0 \$0.00 CCRT COMMUNITY SUPPORT WAIVER \$0.00 0 0 0.0 \$0.00 CCRT COMMUNITY SUPPORT WAIVER \$0.00 0 0 0.0 \$0.00 CCRT COMMUNITY SUPPORT WAIVER \$0.00 0 0 0.0 \$0.00 CCRT COMMUNITY SUPPORT WAIVER \$0.00 0 0 0.0 CCRT							\$0.00
TARGETED CASE MANAGEMENT \$0.00 0 \$0.00 0 0.0 \$0.00 COMMUNITY SUPPORT WAIVER \$0.00 0 \$0.00 0 \$0.00 0 \$0.00 0 \$0.00 \$0.00 \$0.00 \$0.00 \$0.00 \$0.00 \$0.00 \$0.00 \$0.00 \$0.00 \$0.00 \$0.00 \$0.00 \$0.00 \$0.00 \$0.00 \$0.00 \$0.00 \$0.00 \$0.00 \$0.00 \$0.00 \$0.00 \$0.00 \$0.00 \$0.00 \$0.00 \$0.00 \$0.00 \$0.00 \$0.00 \$0.00 \$0.00 \$0.00 \$0.00 \$0.00 \$0.00 \$0.00 \$0.00 \$0.00 \$0.00 \$0.00 \$0.00 \$0.00 \$0.00 \$0.00 \$0.00 \$0.00 \$0.00 \$0.00 \$0.00 \$0.00 \$0.00 \$0.00 \$0.00 \$0.00 \$0.00 \$0.00 \$0.00 \$0.00 \$0.00 \$0.00 \$0.00 \$0.00 \$0.00 \$0.00 \$0.00 \$0.00 \$0.00 \$0.00 \$0.00 \$0.00 \$0.00 \$0.00 \$0.00 \$0.00 \$0.00 \$0.00 \$0.00 \$0.00 \$0.00 \$0.00 \$0.00 \$0.00 \$0.00 \$0.00 \$0.00 \$0.00 \$0.00 \$0.00 \$0.00 \$0.00 \$0.00 \$0.00 \$0.00 \$0.00 \$0.00 \$0.00 \$0.00 \$0.00 \$0.00 \$0.00 \$0.00 \$0.00 \$0.00 \$0.00 \$0.00 \$0.00 \$0.00 \$0.00 \$0.00 \$0.00 \$0.00 \$0.00 \$0.00 \$0.00 \$0.00 \$0.00 \$0.00 \$0.00 \$0.00 \$0.00 \$0.00 \$0.00 \$0.00 \$0.00 \$0.00 \$0.00 \$0.00 \$0.00 \$0.00 \$0.00 \$0.00 \$0.00 \$0.00 \$0.00 \$0.00 \$0.00 \$0.00 \$0.00 \$0.00 \$0.00 \$0.00 \$0.00 \$0.00 \$0.00 \$0.00 \$0.00 \$0.00 \$0.00 \$0.00 \$0.00 \$0.00 \$0.00 \$0.00 \$0.00 \$0.00 \$0.00 \$0.00 \$0.00 \$0.00 \$0.00 \$0.00 \$0.00 \$0.00 \$0.00 \$0.00 \$0.00 \$0.00 \$0.00 \$0.00 \$0.00 \$0.00 \$0.00 \$0.00 \$0.00 \$0.00 \$0.00 \$0.00 \$0.00 \$0.00 \$0.00 \$0.00 \$0.00 \$0.00 \$0.00 \$0.00 \$0.00 \$0.00 \$0.00 \$0.00 \$0.00 \$0.00 \$0.00 \$0.00 \$0.00 \$0.00 \$0.00 \$0.00 \$0.00 \$0.00 \$0.00 \$0.00 \$0.00 \$0.00 \$0.00 \$0.00 \$0.00 \$0.00 \$0.00 \$0.00 \$0.00 \$0.00 \$0.00 \$0.00 \$0.00 \$0.00 \$0.00 \$0.00 \$0.00 \$0.00 \$0.00 \$0.00 \$0.00 \$0.00 \$0.00 \$0.00 \$0.00 \$0.00 \$0.00 \$0.00 \$0.00 \$0.00 \$0.00 \$0.00 \$0.00 \$0.00 \$0.00 \$0.00 \$0.00 \$0.00 \$0.00 \$0.00 \$0.00 \$0.00 \$0.00 \$0.00 \$0.00 \$0.00 \$0.00 \$0.00 \$0.00 \$0.00 \$0.00 \$0.00 \$0.00 \$0.00 \$0.00 \$0.00 \$0.00 \$0.00 \$0.00 \$0.00 \$0.00 \$0.00 \$0.00 \$0.00 \$0.00 \$0.00 \$0.00 \$0.00 \$0.00 \$0.00 \$0.00 \$0.00 \$0.00 \$0.00 \$0.00 \$0.00 \$0.00 \$0.00 \$0.00 \$0.00 \$0.00 \$0.00 \$0.00 \$0.00 \$0.00 \$0.00 \$0.00 \$0.00 \$0.00 \$0.00 \$0.00 \$0.00 \$0.00 \$0.00 \$0.00 \$0.00 \$0.00 \$0.00 \$0.00 \$0.00 \$0.00 \$0.00 \$0.00 \$0.00 \$0.00 \$0.00 \$0.00 \$0.00 \$0.00 \$0.00 \$0.00 \$0.00 \$0.00 \$0.00 \$0.00 \$0.00 \$0.00 \$0.00 \$0.00 \$0.00							\$0.00
COMMUNITY SUPPORT WAIVER \$0.00 0 \$0.00 \$0.00 \$0.00 \$0.00 \$0.00 \$0.00 \$0.00 \$0.00 \$0.00 \$0.00 \$0.00 \$0.00 \$0.00 \$0.00 \$0.00 \$0.00 \$0.00 \$0.00 \$0.00 \$0.00 \$0.00 \$0.00 \$0.00 \$0.00 \$0.00 \$0.00 \$0.00 \$0.00 \$0.00 \$0.00 \$0.00 \$0.00 \$0.00 \$0.00 \$0.00 \$0.00 \$0.00 \$0.00 \$0.00 \$0.00 \$0.00 \$0.00 \$0.00 \$0.00 \$0.00 \$0.00 \$0.00 \$0.00 \$0.00 \$0.00 \$0.00 \$0.00 \$0.00 \$0.00 \$0.00 \$0.00 \$0.00 \$0.00 \$0.00 \$0.00 \$0.00 \$0.00 \$0.00 \$0.00 \$0.00 \$0.00 \$0.00 \$0.00 \$0.00 \$0.00 \$0.00 \$0.00 \$0.00 \$0.00 \$0.00 \$0.00 \$0.00 \$0.00 \$0.00 \$0.00 \$0.00 \$0.00 \$0.00 \$0.00 \$0.00 \$0.00 \$0.00 \$0.00 \$0.00 \$0.00 \$0.00 \$0.00 \$0.00 \$0.00 \$0.00 \$0.00 \$0.00 \$0.00 \$0.00 \$0.00 \$0.00 \$0.00 \$0.00 \$0.00 \$0.00 \$0.00 \$0.00 \$0.00 \$0.00 \$0.00 \$0.00 \$0.00 \$0.00 \$0.00 \$0.00 \$0.00 \$0.00 \$0.00 \$0.00 \$0.00 \$0.00 \$0.00 \$0.00 \$0.00 \$0.00 \$0.00 \$0.00 \$0.00 \$0.00 \$0.00 \$0.00 \$0.00 \$0.00 \$0.00 \$0.00 \$0.00 \$0.00 \$0.00 \$0.00 \$0.00 \$0.00 \$0.00 \$0.00 \$0.00 \$0.00 \$0.00 \$0.00 \$0.00 \$0.00 \$0.00 \$0.00 \$0.00 \$0.00 \$0.00 \$0.00 \$0.00 \$0.00 \$0.00 \$0.00 \$0.00 \$0.00 \$0.00 \$0.00 \$0.00 \$0.00 \$0.00 \$0.00 \$0.00 \$0.00 \$0.00 \$0.00 \$0.00 \$0.00 \$0.00 \$0.00 \$0.00 \$0.00 \$0.00 \$0.00 \$0.00 \$0.00 \$0.00 \$0.00 \$0.00 \$0.00 \$0.00 \$0.00 \$0.00 \$0.00 \$0.00 \$0.00 \$0.00 \$0.00 \$0.00 \$0.00 \$0.00 \$0.00 \$0.00 \$0.00 \$0.00 \$0.00 \$0.00 \$0.00 \$0.00 \$0.00 \$0.00 \$0.00 \$0.00 \$0.00 \$0.00 \$0.00 \$0.00 \$0.00 \$0.00 \$0.00 \$0.00 \$0.00 \$0.00 \$0.00 \$0.00 \$0.00 \$0.00 \$0.00 \$0.00 \$0.00 \$0.00 \$0.00 \$0.00 \$0.00 \$0.00 \$0.00 \$0.00 \$0.00 \$0.00 \$0.00 \$0.00 \$0.00 \$0.00 \$0.00 \$0.00 \$0.00 \$0.00 \$0.00 \$0.00 \$0.00 \$0.00 \$0.00 \$0.00 \$0.00 \$0.00 \$0.00 \$0.00 \$0.00 \$0.00 \$0.00 \$0.00 \$0.00 \$0.00 \$0.00 \$0.00 \$0.00 \$0.00 \$0.00 \$0.00 \$0.00 \$0.00 \$0.00 \$0.00 \$0.00 \$0.00 \$0.00 \$0.00 \$0.00 \$0.00 \$0.00 \$0.00 \$0.00 \$0.00 \$0.00 \$0.00 \$0.00 \$0.00 \$0.00 \$0.00 \$0.00 \$0.00 \$0.00 \$0.00 \$0.00 \$0.00 \$0.00 \$0.00 \$0.00 \$0.00 \$0.00 \$0.00 \$0.00 \$0.00 \$0.00 \$0.00 \$0.00 \$0.00 \$0.00 \$0.00 \$0.00 \$0.00 \$0.00 \$0.00 \$0.00 \$0.00 \$0.00 \$0.00 \$0.00 \$0.00 \$0.00 \$0.00 \$0.00 \$0.00 \$0.00 \$0.00 \$0.00 \$0.00 \$0.00 \$0.00 \$0.00 \$0.00 \$0.00 \$0.00 \$0.00 \$0.00 \$0.00 \$0.00 \$0.00 \$0.00 \$0.00 \$0.	CSTAR - PRIVATE	\$0.00	0	\$0.00	0	0.0	\$0.00
CERT COMM BEHAV HLTH CLINC \$0.00 \$0.00 \$0.00 STATE INSTITUTIONS \$0.00 0 * \$0.00 0 .0.0 \$0.00 ICF/INTELLECTUAL DISABILITIES \$0.00 0 \$0.00 0 .0.0 \$0.00 MENTAL HOSPITAL \$0.00 0 \$0.00 0 .0.0 \$0.00 PSYCH CARE UNDER AGE 22 \$0.00 0 \$0.00 0 .0.0 \$0.00 PSYCH REHAB-PUBLIC \$0.00 0 \$0.00 0 .0.0 \$0.00 CSTAR - PUBLIC \$0.00 0 \$0.00 0 .0.0 \$0.00 TARGETED CASE MANAGEMENT \$0.00 0 \$0.00 0 .0.0 \$0.00 FSD CASE MANAGEMENT \$0.00 0 \$0.00 0 .0.0 \$0.00 FSD T SCREENINGS \$4,194.50 33 * \$127.11 70 2.1 \$59.92 EPSDT SCREENINGS \$1,070.82 10 \$107.08 14 1.4 1.4 \$76.44 EPSDT TARGETED CASE MGMT \$0.00 0 \$0.00 0 .0.0 \$0.00 MANAGED CARE PREMIUMS \$651,304.13 1,613 * \$403.78 \$403.78 \$403.78							\$0.00
STATE INSTITUTIONS \$0.00 0 * \$0.00 0 0.0 \$0.00 ICF/INTELLECTUAL DISABILITIES \$0.00 0 \$0.00 0 0.0 \$0.00 MENTAL HOSPITAL \$0.00 0 \$0.00 0 0.0 \$0.00 PSYCH CARE UNDER AGE 22 \$0.00 0 \$0.00 0 0.0 \$0.00 PSYCH REHAB-PUBLIC \$0.00 0 \$0.00 0 0.0 \$0.00 CSTAR - PUBLIC \$0.00 0 \$0.00 0 0.0 \$0.00 TARGETED CASE MANAGEMENT \$0.00 0 \$0.00 0 0.0 \$0.00 FSD CASE MANAGEMENT \$0.00 0 \$0.00 0 0.0 \$0.00 FSD TSERVICES \$4.194.50 33 * \$127.11 70 2.1 \$59.92 EPSDT SCREENINGS \$1,070.82 10 \$107.08 14 1.4 \$76.49 EPSDT REFERRAL SERVICES \$3,123.68 29 \$107.71 56 1.9 \$55.76 EPSDT TARGETED CASE MGMT \$0.00 0 \$0.00 0 0.0 MANAGED CARE PREMIUMS \$651,304.13 1,613 * \$403.78							\$0.00 \$0.00
ICF/INTELLECTUAL DISABILITIES \$0.00 0 \$0.00 \$0.00 \$0.00 \$0.00 \$0.00 \$0.00 \$0.00 \$0.00 \$0.00 \$0.00 \$0.00 \$0.00 \$0.00 \$0.00 \$0.00 \$0.00 \$0.00 \$0.00 \$0.00 \$0.00 \$0.00 \$0.00 \$0.00 \$0.00 \$0.00 \$0.00 \$0.00 \$0.00 \$0.00 \$0.00 \$0.00 \$0.00 \$0.00 \$0.00 \$0.00 \$0.00 \$0.00 \$0.00 \$0.00 \$0.00 \$0.00 \$0.00 \$0.00 \$0.00 \$0.00 \$0.00 \$0.00 \$0.00 \$0.00 \$0.00 \$0.00 \$0.00 \$0.00 \$0.00 \$0.00 \$0.00 \$0.00 \$0.00 \$0.00 \$0.00 \$0.00 \$0.00 \$0.00 \$0.00 \$0.00 \$0.00 \$0.00 \$0.00 \$0.00 \$0.00 \$0.00 \$0.00 \$0.00 \$0.00 \$0.00 \$0.00 \$0.00 \$0.00 \$0.00 \$0.00 \$0.00 \$0.00 \$0.00 \$0.00 \$0.00 \$0.00 \$0.00 \$0.00 \$0.00 \$0.00 \$0.00 \$0.00 \$0.00 \$0.00 \$0.00 \$0.00 \$0.00 \$0.00 \$0.00 \$0.00 \$0.00 \$0.00 \$0.00 \$0.00 \$0.00 \$0.00 \$0.00 \$0.00 \$0.00 \$0.00 \$0.00 \$0.00 \$0.00 \$0.00 \$0.00 \$0.00 \$0.00 \$0.00 \$0.00 \$0.00 \$0.00 \$0.00 \$0.00 \$0.00 \$0.00 \$0.00 \$0.00 \$0.00 \$0.00 \$0.00 \$0.00 \$0.00 \$0.00 \$0.00 \$0.00 \$0.00 \$0.00 \$0.00 \$0.00 \$0.00 \$0.00 \$0.00 \$0.00 \$0.00 \$0.00 \$0.00 \$0.00 \$0.00 \$0.00 \$0.00 \$0.00 \$0.00 \$0.00 \$0.00 \$0.00 \$0.00 \$0.00 \$0.00 \$0.00 \$0.00 \$0.00 \$0.00 \$0.00 \$0.00 \$0.00 \$0.00 \$0.00 \$0.00 \$0.00 \$0.00 \$0.00 \$0.00 \$0.00 \$0.00 \$0.00 \$0.00 \$0.00 \$0.00 \$0.00 \$0.00 \$0.00 \$0.00 \$0.00 \$0.00 \$0.00 \$0.00 \$0.00 \$0.00 \$0.00 \$0.00 \$0.00 \$0.00 \$0.00 \$0.00 \$0.00 \$0.00 \$0.00 \$0.00 \$0.00 \$0.00 \$0.00 \$0.00 \$0.00 \$0.00 \$0.00 \$0.00 \$0.00 \$0.00 \$0.00 \$0.00 \$0.00 \$0.00 \$0.00 \$0.00 \$0.00 \$0.00 \$0.00 \$0.00 \$0.00 \$0.00 \$0.00 \$0.00 \$0.00 \$0.00 \$0.00 \$0.00 \$0.00 \$0.00 \$0.00 \$0.00 \$0.00 \$0.00 \$0.00 \$0.00 \$0.00 \$0.00 \$0.00 \$0.00 \$0.00 \$0.00 \$0.00 \$0.00 \$0.00 \$0.00 \$0.00 \$0.00 \$0.00 \$0.00 \$0.00 \$0.00				•			
MENTAL HOSPITAL \$0.00 0 \$0.00 \$0.00 PSYCH CARE UNDER AGE 22 \$0.00 0 \$0.00 0 \$0.00 PSYCH REHAB-PUBLIC \$0.00 0 \$0.00 0 0.00 \$0.00 CSTAR - PUBLIC \$0.00 0 \$0.00 0 0.00 \$0.00 TARGETED CASE MANAGEMENT \$0.00 0 \$0.00 0 0.00 \$0.00 FSD CASE MANAGEMENT \$0.00 0 \$0.00 0 0.00 \$0.00 EPSDT SERVICES \$4,194.50 33 * \$127.11 70 2.1 \$59.92 EPSDT SCREENINGS \$1,070.82 10 \$107.08 14 1.4 \$76.45 EPSDT REFERRAL SERVICES \$3,123.68 29 \$107.71 56 1.9 \$55.76 EPSDT TARGETED CASE MGMT \$0.00 0 \$0.00 0 0 0.0 \$0.00 MANAGED CARE PREMIUMS \$651,304.13 1,613 * \$403.78 \$403.78 \$0.00 0							\$0.00
PSYCH CARE UNDER AGE 22 \$0.00 0 \$0.00 0 \$0.00 \$0.00 \$0.00 \$0.00 \$0.00 \$0.00 \$0.00 \$0.00 \$0.00 \$0.00 \$0.00 \$0.00 \$0.00 \$0.00 \$0.00 \$0.00 \$0.00 \$0.00 \$0.00 \$0.00 \$0.00 \$0.00 \$0.00 \$0.00 \$0.00 \$0.00 \$0.00 \$0.00 \$0.00 \$0.00 \$0.00 \$0.00 \$0.00 \$0.00 \$0.00 \$0.00 \$0.00 \$0.00 \$0.00 \$0.00 \$0.00 \$0.00 \$0.00 \$0.00 \$0.00 \$0.00 \$0.00 \$0.00 \$0.00 \$0.00 \$0.00 \$0.00 \$0.00 \$0.00 \$0.00 \$0.00 \$0.00 \$0.00 \$0.00 \$0.00 \$0.00 \$0.00 \$0.00 \$0.00 \$0.00 \$0.00 \$0.00 \$0.00 \$0.00 \$0.00 \$0.00 \$0.00 \$0.00 \$0.00 \$0.00 \$0.00 \$0.00 \$0.00 \$0.00 \$0.00 \$0.00 \$0.00 \$0.00 \$0.00 \$0.00 \$0.00 \$0.00 \$0.00 \$0.00 \$0.00 \$0.00 \$0.00 \$0.00 \$0.00 \$0.00 \$0.00 \$0.00 \$0.00 \$0.00 \$0.00 \$0.00 \$0.00 \$0.00 \$0.00 \$0.00 \$0.00 \$0.00 \$0.00 \$0.00 \$0.00 \$0.00 \$0.00 \$0.00 \$0.00 \$0.00 \$0.00 \$0.00 \$0.00 \$0.00 \$0.00 \$0.00 \$0.00 \$0.00 \$0.00 \$0.00 \$0.00 \$0.00 \$0.00 \$0.00 \$0.00 \$0.00 \$0.00 \$0.00 \$0.00 \$0.00 \$0.00 \$0.00 \$0.00 \$0.00 \$0.00 \$0.00 \$0.00 \$0.00 \$0.00 \$0.00 \$0.00 \$0.00 \$0.00 \$0.00 \$0.00 \$0.00 \$0.00 \$0.00 \$0.00 \$0.00 \$0.00 \$0.00 \$0.00 \$0.00 \$0.00 \$0.00 \$0.00 \$0.00 \$0.00 \$0.00 \$0.00 \$0.00 \$0.00 \$0.00 \$0.00 \$0.00 \$0.00 \$0.00 \$0.00 \$0.00 \$0.00 \$0.00 \$0.00 \$0.00 \$0.00 \$0.00 \$0.00 \$0.00 \$0.00 \$0.00 \$0.00 \$0.00 \$0.00 \$0.00 \$0.00 \$0.00 \$0.00 \$0.00 \$0.00 \$0.00 \$0.00 \$0.00 \$0.00 \$0.00 \$0.00 \$0.00 \$0.00 \$0.00 \$0.00 \$0.00 \$0.00 \$0.00 \$0.00 \$0.00 \$0.00 \$0.00 \$0.00 \$0.00 \$0.00 \$0.00 \$0.00 \$0.00 \$0.00 \$0.00 \$0.00 \$0.00 \$0.00 \$0.00 \$0.00 \$0.00 \$0.00 \$0.00 \$0.00 \$0.00 \$0.00 \$0.00 \$0.00 \$0.00 \$0.00 \$0.00 \$0.00 \$0.00 \$0.00 \$0.00 \$0.00 \$0.00 \$0.00 \$0.00 \$0.00 \$0.00 \$0.00 \$0.00 \$0.00 \$0.00 \$0.00 \$0.00 \$0.00 \$0.00 \$0.00 \$0.00 \$0.00 \$0.00 \$0.00 \$0.00 \$0.00 \$0.00 \$0.00 \$0.00 \$0.00 \$0.00 \$0.00 \$0.00 \$0.00 \$0.00 \$0.00 \$0.00 \$0.00 \$0.00 \$0.00 \$0.00 \$0.00 \$0.00 \$0.00 \$0.00 \$0.00 \$0.00 \$0.00 \$0.00 \$0.00 \$0.00 \$0.00 \$0.00 \$0.00 \$0.00 \$0.00 \$0.00 \$0.00 \$0.00 \$0.00 \$0.00 \$0.00 \$0.00 \$0.00 \$0.00 \$0.00 \$0.00 \$0.00 \$0.00 \$0.00 \$0.00 \$0.00 \$0.00 \$0.00 \$0.00 \$0.00 \$0.00 \$0.00 \$0.00 \$0.00 \$0.00 \$0.00 \$0.00 \$0.00 \$0.00 \$0.00 \$0.00 \$0.00 \$0.00 \$0.00 \$0.00 \$0.00 \$0.00 \$0.00 \$0.00 \$0.00 \$0.00 \$0.00 \$0.00 \$0.00 \$0							
PSYCH REHAB-PUBLIC \$0.00 0 \$0.00 CSTAR - PUBLIC \$0.00 0 \$0.00 TARGETED CASE MANAGEMENT \$0.00 0 \$0.00 FSD CASE MANAGEMENT \$0.00 0 \$0.00 FSD CASE MANAGEMENT \$0.00 0 \$0.00 EPSDT SERVICES \$4,194.50 33 * \$127.11 70 2.1 \$59.92 EPSDT SCREENINGS \$1,070.82 10 \$107.08 14 1.4 \$76.49 EPSDT REFERRAL SERVICES \$3,123.68 29 \$107.71 56 1.9 \$55.78 EPSDT TARGETED CASE MGMT \$0.00 0 \$0.00 0 0 \$0.00 MANAGED CARE PREMIUMS \$651,304.13 1,613 * \$403.78 \$403.78 \$403.78							
CSTAR - PUBLIC \$0.00 0 \$0.00 0 \$0.00 TARGETED CASE MANAGEMENT \$0.00 0 \$0.00 0 \$0.00 FSD CASE MANAGEMENT \$0.00 0 \$0.00 0 \$0.00 EPSDT SERVICES \$4,194.50 33 * \$127.11 70 2.1 \$59.92 EPSDT SCREENINGS \$1,070.82 10 \$107.08 14 1.4 \$76.49 EPSDT REFERRAL SERVICES \$3,123.68 29 \$107.71 56 1.9 \$55.78 EPSDT TARGETED CASE MGMT \$0.00 0 \$0.00 0 0.0 \$0.00 MANAGED CARE PREMIUMS \$651,304.13 1,613 * \$403.78 \$403.78 \$403.78							\$0.00
TARGETED CASE MANAGEMENT \$0.00 0 \$0.00 \$0.00 FSD CASE MANAGEMENT \$0.00 0 \$0.00 0 \$0.00 EPSDT SERVICES \$4,194.50 33 * \$127.11 70 2.1 \$59.92 EPSDT SCREENINGS \$1,070.82 10 \$107.08 14 1.4 \$76.49 EPSDT REFERRAL SERVICES \$3,123.68 29 \$107.71 56 1.9 \$55.78 EPSDT TARGETED CASE MGMT \$0.00 0 \$0.00 0 0 \$0.00 MANAGED CARE PREMIUMS \$651,304.13 1,613 * \$403.78 \$403.78 \$403.78							\$0.00
EPSDT SERVICES \$4,194.50 33 * \$127.11 70 2.1 \$59.92 EPSDT SCREENINGS \$1,070.82 10 \$107.08 14 1.4 \$76.49 EPSDT REFERRAL SERVICES \$3,123.68 29 \$107.71 56 1.9 \$55.78 EPSDT TARGETED CASE MGMT \$0.00 0 \$0.00 0 0.0 \$0.00 MANAGED CARE PREMIUMS \$651,304.13 1,613 * \$403.78 \$403.78 \$403.78	TARGETED CASE MANAGEMENT	\$0.00	0	\$0.00		0.0	\$0.00
EPSDT SCREENINGS \$1,070.82 10 \$107.08 14 1.4 \$76.49 EPSDT REFERRAL SERVICES \$3,123.68 29 \$107.71 56 1.9 \$55.78 EPSDT TARGETED CASE MGMT \$0.00 0 \$0.00 0 0 \$0.00 MANAGED CARE PREMIUMS \$651,304.13 1,613 * \$403.78 \$403.78 \$403.78 \$403.78 \$403.78 \$403.78 \$403.78 \$403.78 \$403.78 \$403.78 \$403.78 \$403.78 \$403.78 \$403.78 \$403.78 \$403.78 \$403.78 \$403.78 \$403.78 \$403.78 \$403.78 \$403.78 \$403.78 \$403.78 \$403.78 \$403.78 \$403.78 \$403.78 \$403.78 \$403.78 \$403.78 \$403.78 \$403.78 \$403.78 \$403.78 \$403.78 \$403.78 \$403.78 \$403.78 \$403.78 \$403.78 \$403.78 \$403.78 \$403.78 \$403.78 \$403.78 \$403.78 \$403.78 \$403.78 \$403.78 \$403.78 \$403.78 \$403.78 \$403.78 \$403.7	FSD CASE MANAGEMENT	\$0.00	0	\$0.00	0	0.0	\$0.00
EPSDT SCREENINGS \$1,070.82 10 \$107.08 14 1.4 \$76.49 EPSDT REFERRAL SERVICES \$3,123.68 29 \$107.71 56 1.9 \$55.78 EPSDT TARGETED CASE MGMT \$0.00 0 \$0.00 0 0 \$0.00 MANAGED CARE PREMIUMS \$651,304.13 1,613 * \$403.78 \$403.78 \$403.78 \$403.78 \$403.78 \$403.78 \$403.78 \$403.78 \$403.78 \$403.78 \$403.78 \$403.78 \$403.78 \$403.78 \$403.78 \$403.78 \$403.78 \$403.78 \$403.78 \$403.78 \$403.78 \$403.78 \$403.78 \$403.78 \$403.78 \$403.78 \$403.78 \$403.78 \$403.78 \$403.78 \$403.78 \$403.78 \$403.78 \$403.78 \$403.78 \$403.78 \$403.78 \$403.78 \$403.78 \$403.78 \$403.78 \$403.78 \$403.78 \$403.78 \$403.78 \$403.78 \$403.78 \$403.78 \$403.78 \$403.78 \$403.78 \$403.78 \$403.78 \$403.78 \$403.7	EPSDT SERVICES	\$4,194.50	33 *	<u>\$1</u> 27.11	70	2.1	\$59.92
EPSDT TARGETED CASE MGMT \$0.00 0 \$0.00 \$0.00 MANAGED CARE PREMIUMS \$651,304.13 1,613 * \$403.78 \$403.78							\$76.49
MANAGED CARE PREMIUMS \$651,304.13 1,613 * \$403.78							\$55.78
	EPSDT TARGETED CASE MGMT	\$0.00	0	\$0.00	0	0.0	\$0.00
TOTAL \$940,322.75 1,917 * \$490.52	MANAGED CARE PREMIUMS	\$651,304.13	1,613 *	\$403.78			
, , , , , , , , , , , , , , , , , , ,	TOTAL	\$940,322.75	1,917 *	\$490.52			

^{*} Unduplicated total.

^{**} Recipients are not added to the total.


TABLE 24 WOMEN'S HEALTH SERVICES RECIPIENTS AND PAYMENTS THROUGH MO HEALTHNET SEPTEMBER 2018

ELIGIBILITY CATEGORY: WOMENS HEALTH SERVICES NUMBER OF ELIGIBLES ENROLLED ON 09/30/18: 58,487

	EXPENDITURES	RECIPIENTS	COST PER RECIPIENT	UNITS OF SERVICE	UNITS PER RECIPIENT	COST PER SERVICE
NURSING FACILITIES	\$0.00	0 *	\$0.00	0	0.0	\$0.00
UCODITAL O	***	100 #	**	575	0.0	A40.07
HOSPITALS INPATIENT	\$26,665.36 \$0.00	189 *	\$141.09 \$0.00	575 0	3.0 0.0	\$46.37 \$0.00
OUTPATIENT	\$26.665.36	189	\$0.00 \$141.09	575	3.0	\$46.37
			,			
DENTAL SERVICES	\$0.00	0 *	\$0.00	0	0.0	\$0.00
PHARMACY	\$81,347.38	1,893 *	\$42.97	2,109	1.1	\$38.57
PART D - COPAYS	\$24.24	14 *	\$1.73	31	2.2	\$0.78
PHYSICIAN RELATED	\$387,814.34	3,659 *	\$105.99	8,229	2.3	\$47.13
PHYSICIAN	\$337.29	8	\$42.16	10	1.3	\$33.73
CLINIC	\$4,700.93	91	\$51.66	109	1.2	\$43.13
FAMILY PLANNING	\$304,731.02	3,266	\$93.30	6,848	2.1	\$44.50
X-RAY AND LAB	\$22,547.77	205	\$109.99	732	3.6	\$30.80
NURSE PRACTITIONER	\$0.00	0	\$0.00	0	0.0	\$0.00
PODIATRY CRNA SERVICES	\$0.00 \$0.00	0	\$0.00 \$0.00	0	0.0 0.0	\$0.00 \$0.00
RURAL HEALTH CLINICS	\$0.00 \$1,291.75	13	\$99.37	12	0.0	\$0.00 \$107.65
CASE MANAGEMENT	\$1,291.75	0	\$0.00	0	0.9	\$107.65
FED QUALIFIED HEALTH CARE	\$54.205.58	215	\$252.12	518	2.4	\$104.64
PSYCHOLOGIST SERVICES	\$0.00	0	\$0.00	0	0.0	\$0.00
IN-HOME SERVICES	\$0.00	0 *	\$0.00	0	0.0	\$0.00
HOME HEALTH SERVICES	\$0.00	0	\$0.00	0	0.0	\$0.00
ADULT DAY HEALTH CARE	\$0.00	0	\$0.00	0	0.0	\$0.00
AGED AND DISABLED WAIVER	\$0.00	0	\$0.00	0	0.0	\$0.00
PERSONAL CARE	\$0.00	0	\$0.00	0	0.0	\$0.00
AIDS WAIVER	\$0.00	0	\$0.00	0	0.0	\$0.00
PHYSICAL DISABLED WAIVER	\$0.00	0	\$0.00	0	0.0	\$0.00
INDEPENDENT LIVING WAIVER	\$0.00	0	\$0.00	0	0.0	\$0.00
REHAB AND SPECIALTY SERVICES	\$0.00	0 *	\$0.00	0	0.0	\$0.00
AUDIOLOGY SERVICES	\$0.00	0	\$0.00	0	0.0	\$0.00
OPTOMETRIC SERVICES	\$0.00	0	\$0.00	0	0.0	\$0.00
DURABLE MEDICAL EQUIPMENT	\$0.00	0	\$0.00	0	0.0	\$0.00
AMBULANCE SERVICES	\$0.00	0	\$0.00	0	0.0	\$0.00
REHABILITATION CENTER	\$0.00	0	\$0.00	0	0.0	\$0.00
HOSPICE	\$0.00	0	\$0.00	0	0.0	\$0.00
NON-EMERGENCY TRANS NON-PARTICIPATING PROV	\$0.00	0	\$0.00	0	0.0	\$0.00
COMPREHENSIVE DAY REHAB	\$0.00 \$0.00	0	\$0.00 \$0.00	0	0.0	\$0.00 \$0.00
DISEASE MANAGEMENT	\$0.00	0	\$0.00	0	0.0	\$0.00
BUY-IN PREMIUMS	\$0.00	0 **	\$0.00			
PART-A	\$0.00	0	\$0.00			
PART-B	\$0.00	0	\$0.00			
MENTAL HEALTH SERVICES	\$0.00	0 *	\$0.00	0	0.0	\$0.00
PRIVATE HOME ICF/ID	\$0.00	0	\$0.00	0	0.0	\$0.00
ID/DD WAIVER	\$0.00	0	\$0.00	0	0.0	\$0.00
PSYCH REHAB-PRIVATE	\$0.00	0	\$0.00	0	0.0	\$0.00
CSTAR - PRIVATE	\$0.00	0	\$0.00	0	0.0	\$0.00
TARGETED CASE MANAGEMENT	\$0.00	0	\$0.00	0	0.0	\$0.00
COMMUNITY SUPPORT WAIVER CERT COMM BEHAV HLTH CLINC	\$0.00 \$0.00	0	\$0.00 \$0.00	0	0.0 0.0	\$0.00 \$0.00
CERT COMMON BELLAV HETT CEINC	\$0.00	0	Ψ0.00	J	0.0	ψ0.00
STATE INSTITUTIONS	\$0.00	0 *	\$0.00	0	0.0	\$0.00
ICF/INTELLECTUAL DISABILITIES	\$0.00	0	\$0.00	0	0.0	\$0.00
MENTAL HOSPITAL	\$0.00	0	\$0.00	0	0.0	\$0.00
PSYCH CARE UNDER AGE 22 PSYCH REHAB-PUBLIC	\$0.00	0	\$0.00	0	0.0	\$0.00
CSTAR - PUBLIC	\$0.00 \$0.00	0	\$0.00 \$0.00	0	0.0 0.0	\$0.00 \$0.00
TARGETED CASE MANAGEMENT	\$0.00	0	\$0.00	0	0.0	\$0.00
FSD CASE MANAGEMENT	\$0.00	0	\$0.00	0	0.0	\$0.00
EPSDT SERVICES	\$41.13	1 *	\$41.13	2	2.0	\$20.57
EPSDT SERVICES EPSDT SCREENINGS	\$41.13	0	\$0.00	0	2.0	\$20.57 \$0.00
EPSDT REFERRAL SERVICES	\$41.13	1	\$41.13	2	2.0	\$20.57
EPSDT TARGETED CASE MGMT	\$0.00	0	\$0.00	0	0.0	\$0.00
MANAGED CARE PREMIUMS	\$0.00	0 *	\$0.00			
TOTAL	\$495,892.45	5,308 *	\$93.42			
	,,. 	-,500	Ψ00			

^{*} Unduplicated total. ** Recipients are not added to the total.

Note: 1) The number of eligibles enrolled on the last day of the month is a point in time count of eligibles active on that date. 2) Women's Health Services was removed from grand total in July 2009. 3) Beginning August 2012, coding changes were made to allow for more timely reporting of MO HealthNet eligibles. August numbers reflect the coding change while July numbers reflect the prior method of waiting two months for data.



FOOD STAMPS

Figure 6
Food Stamp Households
60-Month Trend through September 2018

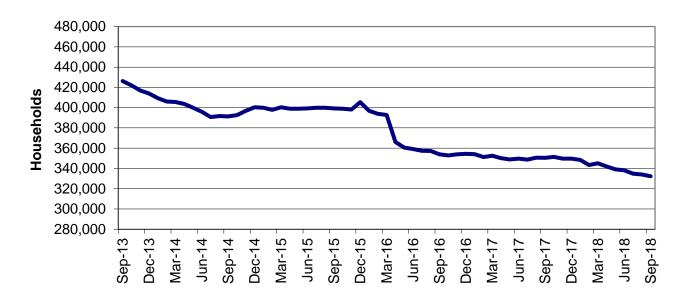


Figure 7
Food Stamp Benefits
60-Month Trend through September 2018

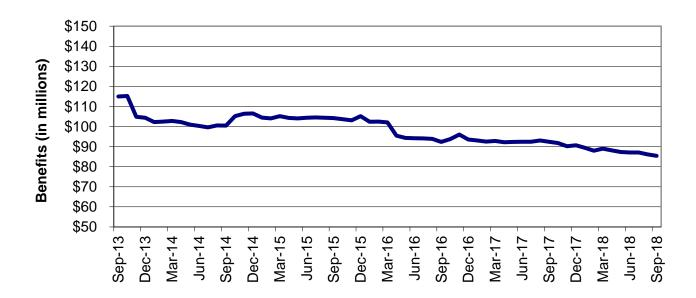


TABLE 25 FOOD STAMP PROGRAM PARTICIPATION SEPTEMBER 2018

	NUMBER	NUMBER	NUMBER	NUMBER	CHANGE	CHANGE	CHANGE
	OR AMOUNT	OR AMOUNT	OR AMOUNT	OR AMOUNT	FROM	FROM	FROM
	SEP-2018	AUG-2018	JUL-2018	SEP-2017	LAST MONTH	2 MONTHS AGO	LAST YEAR
APPLICATIONS RECEIVED	43,589	52,418	49,727	46,517	-16.8%	-12.3%	-6.3%
APPLICATIONS APPROVED	31,782	38,018	32,245	33,430	-16.4%	-1.4%	-4.9%
APPLICATIONS REJECTED	10,454	13,958	13,249	9,625	-25.1%	-21.1%	8.6%
APPLICATIONS EXPEDITED	10,939	12,235	11,994	10,620	-10.6%	-8.8%	3.0%
HOUSEHOLDS RECEIVING	332,235	334,059	334,831	350,541	-0.5%	-0.8%	-5.2%
PUBLIC ASSISTANCE	84,301	84,642	84,889	87,705	-0.4%	-0.7%	-3.9%
NON-PUBLIC ASSISTANCE	247,934	249,417	249,942	262,836	-0.6%	-0.8%	-5.7%
PERSONS RECEIVING	714,356	719,012	719,318	756,634	-0.6%	-0.7%	-5.6%
PUBLIC ASSISTANCE	173,167	174,344	174,582	185,119	-0.7%	-0.8%	-6.5%
NON-PUBLIC ASSISTANCE	541,189	544,668	544,736	571,515	-0.6%	-0.7%	-5.3%
TOTAL BENEFITS ISSUED	\$85,392,105	\$86,146,521	\$87,088,164	\$92,444,698	-0.9%	-1.9%	-7.6%
AVERAGE VALUE OF BENEFITS							
PER HOUSEHOLD	\$257.02	\$257.88	\$260.10	\$263.72	-0.3%	-1.2%	-2.5%
PER PERSON	\$119.54	\$119.81	\$121.07	\$122.18	-0.2%	-1.3%	-2.2%

TABLE 26 FOOD STAMP APPLICATIONS SEPTEMBER 2018

		# APPS RECEIVED	TOTAL RESOLVED	# APPROVALS	% APPROVED	# REJECTIONS	% REJECTED	# DELINQUENT	% CURRENT	AVERAGE DAYS
NW REGION	ATCHISON	22	19	13	68.4%	6	31.6%	1	94.7%	13
	CALDWELL	48	48	29	60.4%	19	39.6%	0	100.0%	14
	CARROLL	60	51	38	74.5%	13	25.5%	0	100.0%	12
	CASS	451	431	305	70.8%	126	29.2%	2	99.5%	12
	CHARITON	29	38	29	76.3%	9	23.7%	2	94.7%	16
	CLINTON	106	101	76	75.2%	25	24.8%	3	97.0%	11
	COOPER	105	98	65	66.3%	33	33.7%	2	98.0%	13
	DAVIESS	48	40	31	77.5%	9	22.5%	0	100.0%	12
	GENTRY	27	32	26	81.3%	6	18.8%	0	100.0%	13
	GRUNDY	91	79	67	84.8%	12	15.2%	1	98.7%	10
	HARRISON	57	66	56	84.8%	10	15.2%	0	100.0%	12
	HOLT	12	14	11	78.6%	3	21.4%	0	100.0%	12
	JOHNSON	245	239	150	62.8%	89	37.2%	1	99.6%	13
	LAFAYETTE	164	148	109	73.6%	39	26.4%	1	99.3%	12
	LINN	90	90	74	82.2%	16	17.8%	0	100.0%	10
	LIVINGSTON	98	105	75	71.4%	30	28.6%	0	100.0%	13
	MERCER	10	11	9	81.8%	2	18.2%	0	100.0%	11
	NODAWAY	70	71	48	67.6%	23	32.4%	0	100.0%	11
	PETTIS	405	374	287	76.7%	87	23.3%	3	99.2%	12
	PUTNAM	23	24	18	75.0%	6	25.0%	0	100.0%	12
	RAY	131	126	89	70.6%	37	29.4%	1	99.2%	12
	SALINE	173	170	126	74.1%	44	25.9%	3	98.2%	13
	SULLIVAN	46	52	36	69.2%	16	30.8%	0	100.0%	12
	WORTH	12	15	10	66.7%	5	33.3%	0	100.0%	10
	NW TOTAL	2,523	2,442	1,777	72.8%	665	27.2%	20	99.2%	12
NE REGION	ADAIR	144	152	1,777	74.3%	39	25.7%	0	100.0%	11
NE REGION	AUDRAIN	155	152	118	74.3%	41	25.8%	1	99.4%	13
	BOONE	986	986	695	70.5%	291	29.5%	13	99.4%	11
	CALLAWAY	259	257	202	70.5% 78.6%	55	29.5%		98.8%	11
								3		
	CLARK	41	44	32	72.7%	12	27.3%	0	100.0%	12 11
	COLE	490	472	332	70.3%	140	29.7%	3	99.4%	
	GASCONADE	70	73	57	78.1%	16	21.9%	1	98.6%	13
	HOWARD	55	52	44	84.6%	8	15.4%	0	100.0%	10
	KNOX	15	21	16	76.2%	5	23.8%	0	100.0%	13
	LEWIS	50	52	39	75.0%	13	25.0%	0	100.0%	13
	LINCOLN	340	316	237	75.0%	79	25.0%	2	99.4%	11
	MACON	85	88	66	75.0%	22	25.0%	1	98.9%	12
	MARION	250	_		78.2%		21.8%			12
	MONITEAU	64	68	45	66.2%	23	33.8%	0		15
	MONROE	43	47	37	78.7%	10	21.3%	0	100.0%	10
	MONTGOMERY	86	83	63	75.9%	20	24.1%	0		13
	OSAGE	39	40	27	67.5%	13	32.5%	0		11
	PIKE	97	94	69	73.4%	25	26.6%	0	100.0%	11
	RALLS	35	36	28	77.8%	8	22.2%	1	97.2%	10
	RANDOLPH	200	205	152	74.1%	53	25.9%	2	99.0%	11
	SCHUYLER	16	19	13	68.4%	6	31.6%	0	100.0%	14
	SCOTLAND	18	15	12	80.0%	3	20.0%	0		9
i				22	69.7%	10	30.3%	0	100.0%	14
	SHELBY	36	33	23						
	WARREN	194	190	137	72.1%	53	27.9%	3	98.4%	13
	WARREN NE TOTAL	194 3,768	190 3,750	137 2,751	72.1% 73.4%	53 999	27.9% 26.6%	30	99.2%	12
SE REGION	WARREN NE TOTAL BOLLINGER	194 3,768 100	190 3,750 96	137 2,751 75	72.1% 73.4% 78.1%	53 999 21	27.9% 26.6% 21.9%		99.2% 100.0%	12 11
SE REGION	WARREN NE TOTAL BOLLINGER BUTLER	194 3,768 100 543	190 3,750 96 506	137 2,751 75 392	72.1% 73.4% 78.1% 77.5%	53 999 21 114	27.9% 26.6% 21.9% 22.5%	30 0 8	99.2% 100.0% 98.4%	12 11 12
SE REGION	WARREN NE TOTAL BOLLINGER	194 3,768 100	190 3,750 96	137 2,751 75	72.1% 73.4% 78.1%	53 999 21	27.9% 26.6% 21.9%	30 0	99.2% 100.0% 98.4%	12 11 12
SE REGION	WARREN NE TOTAL BOLLINGER BUTLER	194 3,768 100 543	190 3,750 96 506	137 2,751 75 392	72.1% 73.4% 78.1% 77.5%	53 999 21 114	27.9% 26.6% 21.9% 22.5%	30 0 8	99.2% 100.0% 98.4% 98.5%	12 11 12 12 8
SE REGION	WARREN NE TOTAL BOLLINGER BUTLER CAPE GIRARDEAU	194 3,768 100 543 543	190 3,750 96 506 539	137 2,751 75 392 394	72.1% 73.4% 78.1% 77.5% 73.1%	53 999 21 114 145	27.9% 26.6% 21.9% 22.5% 26.9%	30 0 8 8	99.2% 100.0% 98.4% 98.5%	12 11 12 12 8
SE REGION	WARREN NE TOTAL BOLLINGER BUTLER CAPE GIRARDEAU CARTER	194 3,768 100 543 543 79	190 3,750 96 506 539 68	137 2,751 75 392 394 58	72.1% 73.4% 78.1% 77.5% 73.1% 85.3%	53 999 21 114 145 10	27.9% 26.6% 21.9% 22.5% 26.9% 14.7%	30 0 8 8 0	99.2% 100.0% 98.4% 98.5% 100.0%	12 11 12 12 8 12
SE REGION	WARREN NE TOTAL BOLLINGER BUTLER CAPE GIRARDEAU CARTER CRAWFORD	194 3,768 100 543 543 79 213	190 3,750 96 506 539 68 219	137 2,751 75 392 394 58 169	72.1% 73.4% 78.1% 77.5% 73.1% 85.3% 77.2%	53 999 21 114 145 10 50	27.9% 26.6% 21.9% 22.5% 26.9% 14.7% 22.8%	30 0 8 8 0 1	99.2% 100.0% 98.4% 98.5% 100.0% 99.5%	12 11 12 12 8 12
SE REGION	WARREN NE TOTAL BOLLINGER BUTLER CAPE GIRARDEAU CARTER CRAWFORD DENT	194 3,768 100 543 543 79 213	190 3,750 96 506 539 68 219	137 2,751 75 392 394 58 169	72.1% 73.4% 78.1% 77.5% 73.1% 85.3% 77.2% 82.3%	53 999 21 114 145 10 50	27.9% 26.6% 21.9% 22.5% 26.9% 14.7% 22.8% 17.7%	30 0 8 8 0 1 2	99.2% 100.0% 98.4% 98.5% 100.0% 99.5% 98.6%	12 11 12 12 8 12 11
SE REGION	WARREN NE TOTAL BOLLINGER BUTLER CAPE GIRARDEAU CARTER CRAWFORD DENT DUNKLIN	194 3,768 100 543 543 79 213 141 465	190 3,750 96 506 539 68 219 141 411	137 2,751 75 392 394 58 169 116	72.1% 73.4% 78.1% 77.5% 73.1% 85.3% 77.2% 82.3% 83.0%	53 999 21 114 145 10 50 25	27.9% 26.6% 21.9% 22.5% 26.9% 14.7% 22.8% 17.7%	30 0 8 8 0 1 1 2	99.2% 100.0% 98.4% 98.5% 100.0% 99.5% 98.6% 99.0%	12 11
SE REGION	WARREN NE TOTAL BOLLINGER BUTLER CAPE GIRARDEAU CARTER CRAWFORD DENT DUNKLIN HOWELL	194 3,768 100 543 543 79 213 141 465 413	190 3,750 96 506 539 68 219 141 411	137 2,751 75 392 394 58 169 116 341 327	72.1% 73.4% 78.1% 77.5% 73.1% 85.3% 77.2% 82.3% 83.0% 77.1%	53 999 21 114 145 10 50 25 70	27.9% 26.6% 21.9% 22.5% 26.9% 14.7% 22.8% 17.7% 17.0% 22.9%	30 0 8 8 0 1 1 2 4	99.2% 100.0% 98.4% 98.5% 100.0% 99.5% 98.6% 99.0% 98.8% 98.2%	12 11 12 12 8 12 11 11 11

TABLE 26 FOOD STAMP APPLICATIONS SEPTEMBER 2018

				SEPTEME						
		# APPS RECEIVED	TOTAL RESOLVED	# APPROVALS	% APPROVED	# REJECTIONS	% REJECTED	# DELINQUENT	% CURRENT	AVERAGE DAYS
SE REGION	MISSISSIPPI	195	187	147	78.6%	40	21.4%	0		10
	NEW MADRID	212	207	155	74.9%	52	25.1%	0	100.0%	12
	OREGON	99	95	77	81.1%	18	18.9%	0	100.0%	12
	PEMISCOT	301	328	251	76.5%	77	23.5%	5	98.5%	12
	PERRY	93	95	71	74.7%	24	25.3%	1	98.9%	12
	PHELPS	271	275	204	74.2%	71	25.8%	5	98.2%	13
	PULASKI	302	287	207	72.1%	80	27.9%	3	99.0%	13
	REYNOLDS	55	59	47	79.7%	12	20.3%	1	98.3%	12
	RIPLEY	155	152	124	81.6%	28	18.4%	3	98.0%	10
	ST FRANCOIS	592	586	441	75.3%	145	24.7%	11	98.1%	11
	STE GENEVIEVE	74	62	46	74.2%	16	25.8%	2	96.8%	12
	SCOTT	502	463	348	75.2%	115	24.8%	4	99.1%	11
	SHANNON	100	98	82	83.7%	16	16.3%	0	100.0%	11
	STODDARD	262	270	205	75.9%	65	24.1%	1	99.6%	12
	TEXAS	188	163	130	79.8%	33	20.2%	1	99.4%	11
	WASHINGTON	283	267	200	74.9%	67	25.1%	0	100.0%	12
	WAYNE	121	133	101	75.9%	32	24.1%	2	98.5%	13
	WRIGHT	230	208	167	80.3%	41	19.7%	0	100.0%	10
	SE TOTAL	6,847	6,628	5,102	77.0%	1,526	23.0%	69	99.0%	12
SW REGION	BARRY	285	276	221	80.1%	55	19.9%	5	98.2%	12
	BARTON	80	75	58	77.3%	17	22.7%	0	100.0%	11
	BATES	88	87	64	73.6%	23	26.4%	0	100.0%	13
	BENTON	135	149	115	77.2%	34	22.8%	1	99.3%	11
	CAMDEN	226	209	154	73.7%	55	26.3%	2	99.0%	12
	CEDAR	113	126	103	81.7%	23	18.3%	0	100.0%	12
	CHRISTIAN	405	421	301	71.5%	120	28.5%	6	98.6%	13
	DADE	49	48	42	87.5%	6	12.5%	1	97.9%	16
	DALLAS	140	135	112	83.0%	23	17.0%	2	98.5%	11
	DOUGLAS	102	114	83	72.8%	31	27.2%	2	98.2%	15
	GREENE	2,227	2,193	1,612	73.5%	581	26.5%	35	98.4%	13
	HENRY	209	218	170	78.0%	48	22.0%	1	99.5%	13
	HICKORY	71	60	50	83.3%	10	16.7%	2	96.7%	10
	JASPER	1,170	1,140	837	73.4%	303	26.6%	17	98.5%	13
	LACLEDE	332	334	235	70.4%	99	29.6%	4	98.8%	12
	LAWRENCE	332	317	243	76.7%	74	23.3%	0	100.0%	11
	MCDONALD	182	184	142	77.2%	42	22.8%	4	97.8%	13
	MILLER	179	177	144	81.4%	33	18.6%	1	99.4%	11
	MORGAN	145	160	126	78.8%	34	21.2%	3	98.1%	12
	NEWTON	384	373	268	71.8%	105	28.2%	3	99.2%	13
	OZARK	94	103	74	71.8%	29	28.2%	1	99.0%	13
	POLK	220	215	151	70.2%	64	29.8%	5	97.7%	13
	ST CLAIR	80	69	58	84.1%	11	15.9%	3	95.7%	11
	STONE	188	167	126	75.4%	41	24.6%	2	98.8%	12
	TANEY	534	498	347	69.7%	151	30.3%	5	99.0%	13
	VERNON	197	192	139	72.4%	53	27.6%	1	99.5%	11
	WEBSTER	228	218	174	79.8%	44	20.2%	1	99.5%	12
	SW TOTAL	8,395	8,258	6,149	74.5%	2,109	25.5%	107	98.7%	13
KC REGION	ANDREW	63	70	53	75.7%	17	24.3%	0	100.0%	13
	BUCHANAN	920	815	610	74.8%	205	25.2%	5	99.4%	11
	CLAY	952	947	650	68.6%	297	31.4%	7	99.3%	12
	DE KALB	48	53	42	79.2%	11	20.8%	0	100.0%	13
	JACKSON	6,038	5,795	4,419	76.3%	1,376	23.7%	54	99.1%	10
	PLATTE	295	284	202	71.1%	82	28.9%	0	100.0%	11
	KC TOTAL	8,316	7,964	5,976	75.0%	1,988	25.0%	66	99.2%	11
STL REGION	FRANKLIN	565	522	388	74.3%	134	25.7%	3		12
	JEFFERSON	1,166	1,080	824	76.3%	256	23.7%	14		11
	ST CHARLES	955	936	677	72.3%	259	27.7%	12	98.7%	
	ST LOUIS COUNTY	6,115	5,924	4,481	75.6%	1,443	24.4%	54	99.1%	
	ST LOUIS CITY	4,934	4,728	3,654	77.3%	1,074	22.7%	45	99.0%	10
	STL TOTAL	13,735	13,190	10,024	76.0%	3,166	24.0%	128	99.0%	
UNKNOWN		5	4	3	75.0%	1	25.0%	0	100.0%	20
STATEWIDE		43,589	42,236	31,782	75.2%	10,454	24.8%	420	99.0%	11

TABLE 27 FOOD STAMP EXPEDITED APPLICATIONS SEPTEMBER 2018

		EXPEDITED APPLICATIONS	APPLICATIONS TIMELY	APPLICATIONS NOT TIMELY	PERCENT TIMELY
NW REGION	ATCHISON	3	3	0	100.0%
	CALDWELL	9	8	1	88.9%
	CARROLL	11	10	1	90.9%
	CASS	108	97	11	89.8%
	CHARITON	6	5	1	83.3%
	CLINTON	19	18	1	94.7%
	COOPER	21	20	1	95.2%
	DAVIESS	12	11	1	91.7%
	GENTRY	7	6	1	85.7%
	GRUNDY	17	17	0	100.0%
	HARRISON	16	16	0	100.0%
	HOLT	2	2	0	100.0%
	JOHNSON	62	57	5	91.9%
	LAFAYETTE	33	32	1	97.0%
	LINN	19	19	0	100.0%
	LIVINGSTON	17	17	0	100.0%
	MERCER	0	0	0	0.0%
	NODAWAY	18	17	1	94.4%
	PETTIS	105	99	6	94.3%
	PUTNAM	3	3	0	100.0%
	RAY	27	27	0	100.0%
	SALINE	35	32	3	91.4%
	SULLIVAN	14	12	2	85.7%
	WORTH	4	4	0	100.0%
	NW TOTAL	568	532	36	93.7%
NE REGION	ADAIR	35	35	0	100.0%
	AUDRAIN	31	27	4	87.1%
	BOONE	236	219	17	92.8%
	CALLAWAY	68	63	5	92.6%
	CLARK	8	8	0	100.0%
	COLE	134	117	17	87.3%
	GASCONADE	16	16	0	100.0%
	HOWARD	9	9	0	100.0%
	KNOX	1	1	0	100.0%
	LEWIS	8	7	1	87.5%
	LINCOLN	89	86	3	96.6%
	MACON	16	14	2	87.5%
	MARION	58	54	4	93.1%
	MONITEAU	15	14	1	93.3%
	MONROE	10	9	1	90.0%
	MONTGOMERY	18	17	1	94.4%
	OSAGE	6	6	0	100.0%
	PIKE	20	19	1	95.0%
	RALLS	6	6	0	100.0%
	RANDOLPH	46	43	3	93.5%
	SCHUYLER	5	5	0	100.0%
	SCOTLAND	3	2	1	66.7%
	SHELBY	6	6	0	100.0%
	WARREN	35	33	2	94.3%
	NE TOTAL	879		63	92.8%
SE REGION	BOLLINGER	23	18	5	78.3%
SE REGION	BUTLER	142	131	11	92.3%
	CAPE GIRARDEAU	134	121	13	92.3%
	CARTER	21	21	0	100.0%
		47	41		
	CRAWFORD			6	87.2%
	DENT	38	36	2	94.7%
	DUNKLIN	103	96	7	93.2%
	HOWELL	83	78	5	94.0%
	IRON	16	14	2	87.5%
	MADISON	25	23	2	92.0%
	MARIES	8	8	0	100.0%

DSS MONTHLY MANAGEMENT REPORT / PAGE 162

TABLE 27 FOOD STAMP EXPEDITED APPLICATIONS SEPTEMBER 2018

		EXPEDITED APPLICATIONS	APPLICATIONS TIMELY	APPLICATIONS NOT TIMELY	PERCENT TIMELY
SE REGION	MISSISSIPPI	40	37	3	92.59
	NEW MADRID	50	46	4	92.0
	OREGON	16	15	1	93.8
	PEMISCOT	77	69	8	89.6
	PERRY	29	27	2	93.1
	PHELPS	72	68	4	94.4
	PULASKI	64	62	2	96.9
	REYNOLDS	9	9	0	100.0
	RIPLEY	25	24	1	96.0
	ST FRANCOIS	146	141	5	96.6
	STE GENEVIEVE	15	15	0	100.0
	SCOTT	136	126	10	92.6
	SHANNON	17	16	1	94.1
	STODDARD	48	45	3	93.8
	TEXAS	32	31	1	96.9
	WASHINGTON	66	65	1	98.5
	WAYNE	27	27	0	100.0
	WRIGHT	52	46	6	88.5
	SE TOTAL	1,561	1,456	105	93.3
SW REGION	BARRY	79	74	5	93.7
	BARTON	18	16	2	88.9
	BATES	22	18	4	81.8
	BENTON	28	28	0	100.0
	CAMDEN	39	38	1	97.4
	CEDAR	23	20	3	87.0
	CHRISTIAN	88	78	10	88.6
	DADE	5	4	1	80.0
	DALLAS	31	29	2	93.5
	DOUGLAS	14	13	1	92.9
	GREENE	598	545	53	91.1
	HENRY	38	37	1	97.4
	HICKORY	10	9	1	90.0
	JASPER	298	277	21	93.0
	LACLEDE	63	61	2	96.8
	LAWRENCE	62	59	3	95.2
	MCDONALD	55	50	5	90.9
	MILLER	38	35	3	92.1
	MORGAN	26	26	0	100.0
	NEWTON	80	74	6	92.5
	OZARK	14	13	1	92.9
	POLK	38	35	3	92.1
	ST CLAIR	15	13	2	86.7
	STONE	39	34	5	87.2
	TANEY	133	127	6	95.5
	VERNON	47	45	2	95.7
	WEBSTER	48	43	5	89.6
	SW TOTAL	1,949	1,801	148	92.4
C REGION	ANDREW	13	12	1	92.3
	BUCHANAN	253	242	11	95.7
	CLAY	225	209	16	92.9
	DE KALB	10	10	0	100.0
	JACKSON	1,795	1,685	110	93.9
	PLATTE	85	81	4	95.3
	KC TOTAL	2,381	2,239	142	94.0
TL REGION	FRANKLIN	111	103	8	92.8
	JEFFERSON	274	256	18	93.4
	ST CHARLES	247	226	21	91.5
	ST LOUIS COUNTY	1,598	1,502	96	94.0
	ST LOUIS CITY	1,371	1,297	74	94.6
	STL TOTAL	3,601	3,384	217	94.0
STATEWIDE	1	10,939	10,228	711	93.5

TABLE 28 FOOD STAMP PROGRAM PARTICIPATION SEPTEMBER 2018

								AVERAGE
	TOTAL	TOTAL	PA	PA	NON-PA	NON-PA	TOTAL BENEFITS	VALUE OF BENEFITS
COUNTY	PERSONS	HOUSEHOLDS	PERSONS	HOUSEHOLDS	PERSONS	HOUSEHOLDS	ISSUED	PER PERSON
STATEWIDE	714,356	332,235	173,167	84,301	541,189	247,934	\$85,392,105	\$119.54
ADAIR	2,505	1,214	549	310	1,956	904	\$276,442	\$110.36
ANDREW	1,064	480	169	95	895	385	\$121,605	\$114.29
ATCHISON	364	178	63	33	301	145	\$35,700	\$98.08
AUDRAIN	3,105	1,341	568	291	2,537	1,050	\$358,410	\$115.43
BARRY	5,125	2,264	838	478	4,287	1,786	\$584,697	\$114.09
BARTON	1,616	696	293	158	1,323	538	\$181,412	\$112.26
BATES	1,796	797	288	167	1,508	630	\$198,244	\$110.38
BENTON	2,507	1,245	540	315	1,967	930	\$282,543	\$112.70
BOLLINGER	1,732	784	339	194	1,393	590	\$192,982	\$111.42
BOONE	15,506	7,240	4,328	1,939	11,178	5,301	\$1,853,431	\$119.53
BUCHANAN	13,502	6,352	2,647	1,369	10,855	4,983	\$1,629,601	\$120.69
BUTLER	9,056	4,343	2,229	1,173	6,827	3,170	\$1,044,962	\$115.39
CALDWELL	889	368	149	70	740	298	\$96,763	\$108.84
CALLAWAY	4,380	1,959	998	467	3,382	1,492	\$505,741	\$115.47
CAMDEN	4,236	1,862	720	334	3,516	1,528	\$490,338	\$115.75
CAPE GIRARDEAU	9,008	4,211	1,865	939	7,143	3,272	\$1,102,212	\$122.36
CARROLL	928	448	179	104	749	344	\$101,316	\$109.18
CARTER	1,214	565	218	130	996	435	\$133,856	\$110.26
CASS	7,498	3,289	1,437	649	6,061	2,640	\$894,348	\$119.28
CEDAR	2,208	1,009	435	242	1,773	767	\$247,387	\$112.04
CHARITON	648	295	101	60	547	235	\$66,605	\$102.78
CHRISTIAN	6,681	2,804	1,235	559	5,446	2,245	\$752,954	\$112.70
CLARK	650	273	93	49	557	224	\$71,974	\$110.73
CLAY	16,059	6,984	3,208	1,540	12,851	5,444	\$1,915,634	\$119.29
CLINTON	1,667	667	221	103	1,446	564	\$193,831	\$116.28
COLE	7,935	3,512	2,330	979	5,605	2,533	\$951,486	\$119.91
COOPER	1,759	823	357	182	1,402	641	\$204,206	\$116.09
CRAWFORD	3,914	1,750	738	388	3,176	1,362	\$447,367	\$114.30
DADE	893	435	158	92	735	343	\$92,572	\$103.66
DALLAS	2,439	1,101	444	247	1,995	854	\$265,936	\$109.03
DAVIESS	920	376	151	78	769	298	\$95,609	\$103.92
DE KALB	785	392	126	88	659	304	\$85,994	\$109.55
DENT	2,539	1,194	511	307	2,028	887	\$283,152	\$111.52
DOUGLAS	2,182	964	374	222	1,808	742	\$241,533	\$110.69
DUNKLIN	8,124	3,816	2,095	1,116	6,029	2,700	\$967,524	\$119.09
FRANKLIN	9,637	4,266	1,997	955	7,640	3,311	\$1,140,664	\$118.36
GASCONADE	1,311	602	221	134	1,090	468	\$142,826	\$108.94
GENTRY	549	243	85	55	464	188	\$54,030	\$98.42
GREENE	34,488	16,551	7,406	3,848	27,082	12,703	\$4,147,814	\$120.27
GRUNDY	1,416	634	247	138	1,169	496	\$148,032	\$104.54
HARRISON	1,122	486	206	102	916	384	\$120,281	\$107.20
HENRY	3,323	1,581	705	369	2,618	1,212	\$378,611	\$113.94
HICKORY	1,178	574	238	131	940	443	\$128,503	\$109.09
HOLT	373	173	54	37	319	136	\$37,512	\$100.57
HOWARD	987	428	197	95	790	333	\$109,551	\$110.99
HOWELL	7,548	3,372	1,559	838	5,989	2,534	\$829,872	\$109.95
IRON	1,946	927	387	242	1,559	685	\$205,796	\$105.75
JACKSON	96,428	44,427	24,281	11,269	72,147	33,158	\$11,971,783	\$124.15
JASPER	17,628		3,469		14,159		\$2,069,361	\$117.39
JEFFERSON	18,849		4,066		14,783		\$2,277,347	\$120.82
JOHNSON	3,491	1,677	729		2,762	1,287	\$416,296	\$119.25
KNOX	348		56		292	119	\$34,859	\$100.17
LACLEDE	5,480		1,101	574	4,379	1,900	\$640,107	\$116.81
LAFAYETTE	3,297	1,496	594	324	2,703	1,172	\$374,254	\$113.51
LAWRENCE	5,372	2,342	824	428	4,548	1,914	\$609,687	\$113.49
LEWIS	910		165		745		\$100,628	\$110.58
LINCOLN	5,685	2,452	956	458	4,729	1,994	\$675,308	\$118.79

TABLE 28 FOOD STAMP PROGRAM PARTICIPATION SEPTEMBER 2018

								A) (ED A OF
							TOTAL	AVERAGE VALUE OF
	TOTAL	TOTAL	PA	PA	NON-PA	NON-PA	BENEFITS	BENEFITS
COUNTY	PERSONS	HOUSEHOLDS	PERSONS	HOUSEHOLDS	PERSONS	HOUSEHOLDS	ISSUED	PER PERSON
LINN	1,434	674	307	165	1,127	509	\$154,301	\$107.60
LIVINGSTON	1,591	756	283	166	1,308	590	\$183,775	\$115.51
MCDONALD	3,308	1,310	452	217	2,856	1,093	\$388,504	\$117.44
MACON	1,503	687	317	164	1,186	523	\$159,205	\$105.92
MADISON	2,177	1,030	527	297	1,650	733	\$244,860	\$112.48
MARIES	721	354	120	72	601	282	\$83,664	\$116.04
MARION	4,086	1,902	906	484	3,180	1,418	\$459,890	\$112.55
MERCER	254	125	52	33	202	92	\$25,545	\$100.57
MILLER	3,256	1,472	586	296	2,670	1,176	\$366,595	\$112.59
MISSISSIPPI	3,122	1,532	692	396	2,430	1,136	\$365,793	\$117.17
MONITEAU	1,213	499	246	111	967	388	\$132,615	\$109.33
MONROE	794	356	158	72	636	284	\$88,476	\$111.43
MONTGOMERY	1,387	628	253	134	1,134	494	\$157,961	\$113.89
MORGAN	2,984	1,389	550	315	2,434	1,074	\$339,991	\$113.94
NEW MADRID	3,778	1,826	872	466	2,906	1,360	\$438,194	\$115.99
NEWTON	7,099	2,999	1,142	566	5,957	2,433	\$802,834	\$113.09
NODAWAY	1,211	583	203	124	1,008	459	\$120,235	\$99.29
OREGON	2,316	1,049	509	280	1,807	769	\$250,709	\$108.25
OSAGE	757	333	169	85	588	248	\$80,800	\$106.74
OZARK	1,426	666	266	154	1,160	512	\$158,935	\$111.46
PEMISCOT	5,069	2,450	1,333	701	3,736	1,749	\$599,960	\$118.36
PERRY	1,706	778	320	170	1,386	608	\$202,881	\$118.92
PETTIS	6,268	2,758	1,305	613	4,963	2,145	\$726,168	\$115.85
PHELPS	5,034	2,354	962	516	4,072	1,838	\$578,047	\$114.83
PIKE	1,991	905	442	225	1,549	680	\$220,338	\$110.67
PLATTE	4,278	1,801	810	351	3,468	1,450	\$518,933	\$121.30
POLK	4,390	1,865	838	433	3,552	1,432	\$491,766	\$112.02
PULASKI	5,162	2,265	881	455	4,281	1,810	\$612,274	\$118.61
PUTNAM	430	200	100	52	330	148	\$44,650	\$103.84
RALLS	748	325	139	69	609	256	\$83,234	\$111.28
RANDOLPH	3,608	1,686	750	386	2,858	1,300	\$402,453	\$111.54
RAY	2,145	924	281	156	1,864	768	\$249,287	\$116.22
REYNOLDS	1,186	559	222	134	964	425	\$130,573	\$110.10
RIPLEY	3,191	1,539	691	424	2,500	1,115	\$353,642	\$110.82
ST CHARLES	16,269	7,372	3,662	1,656	12,607	5,716	\$1,989,675	\$122.30
ST CLAIR	1,363		249	140	1,114	493	\$151,209	\$110.94
ST FRANCOIS	10,371	5,041	2,230		8,141	3,744		
STE GENEVIEVE	1,457	679	304	159	1,153	520	\$172,731	\$118.55
ST LOUIS COUNTY	100,525	46,092	32,683	13,683			\$12,590,734	\$125.25
SALINE	2,903	1,341	534		2,369		\$319,373	\$110.01
SCHUYLER	379		80		299	137	\$39,394	\$103.94
SCOTLAND	304	141	51	26	253	115	\$30,703	\$101.00
SCOTT	7,985	3,913	2,056	1,036	5,929	2,877	\$949,604	\$118.92
SHANNON	1,687	796	332	206	1,355	590	\$181,493	\$107.58
SHELBY	672	274	115		557	215	\$66,707	\$99.27
STODDARD	4,719	2,318			3,665	1,685	\$527,974	\$111.88
STONE	2,986		479		2,507	1,045	\$336,500	\$112.69
SULLIVAN	721	313	116	54	605	259		\$110.99
TANEY	7,117	3,340	1,105		6,012	2,763	\$823,030	\$115.64
TEXAS	3,568		694	386		1,187	\$400,763	\$112.32
VERNON	3,156		616		2,540		\$358,584	\$113.62
WARREN	3,688		616		3,072	1,308	\$446,175	\$120.98
WASHINGTON	4,979		1,102		3,877	1,752	\$582,657	\$117.02
WAYNE	2,640	,	554	344	2,086		\$295,937	\$112.10
WEBSTER	4,076	,	697	352	3,379		\$443,493	\$108.81
WORTH	190		22	15	168		\$20,344	\$107.07
WRIGHT	3,560		702		2,858			\$110.42
ST LOUIS CITY	72,505		24,836		47,669	25,833	\$9,168,991	\$126.46
UNKNOWN	113	,	<u>24,030</u> 57		,		\$14,446	\$120.40
CINICIACANIA	113	40	31	13	36	21	ψ14,440	ψ121.04

TABLE 29 FOOD STAMP PROGRAM PARTICIPATION BY REGION AND COUNTY SEPTEMBER 2018

		TOTAL HOUSEHOLDS	TOTAL PERSONS	TOTAL BENEFITS ISSUED	AVERAGE VALUE OF BENEFITS PER HOUSEHOLD	AVERAGE VALUE OF BENEFITS PER PERSON
NW REGION	ATCHISON	178	364	\$35,700	\$200.56	\$98.08
	CALDWELL	368	889	\$96,763	\$262.94	\$108.84
	CARROLL	448	928	\$101,316	\$226.15	\$109.18
	CASS	3,289	7,498	\$894,348	\$271.92	\$119.28
	CHARITON	295	648	\$66,605	\$225.78	\$102.78
	CLINTON	667	1,667	\$193,831	\$290.60	\$116.28
	COOPER	823	1,759	\$204,206	\$248.12	\$116.09
	DAVIESS	376	920	\$95,609	\$254.28	\$103.92
	GENTRY	243	549	\$54,030	\$222.35	\$98.42
	GRUNDY	634	1,416	\$148,032	\$233.49	\$104.54
	HARRISON	486	1,122	\$120,281	\$247.49	\$107.20
	HOLT	173	373	\$37,512	\$216.83	\$100.57
	JOHNSON	1,677	3,491	\$416,296	\$248.24	\$119.25
	LAFAYETTE	1,496	3,297	\$374,254 \$454,204	\$250.17	\$113.51
	LINN LIVINGSTON	674 756	1,434	\$154,301 \$183,775	\$228.93	\$107.60
	MERCER	125	1,591 254	\$183,775 \$25,545	\$243.09 \$204.36	\$115.51 \$100.57
	NODAWAY	583	1,211	\$25,545 \$120,235	\$204.36	\$99.29
	PETTIS	2,758	6,268	\$726,168	\$263.30	\$115.85
	PUTNAM	2,738	430	\$44,650	\$203.30	\$103.84
	RAY	924	2,145	\$249,287	\$269.79	\$116.22
	SALINE	1,341	2,903	\$319,373	\$238.16	\$110.01
	SULLIVAN	313	721	\$80,021	\$255.66	\$110.99
	WORTH	101	190	\$20,344	\$201.43	\$107.07
	NW TOTAL	18,928	42,068	\$4,762,484	\$251.61	\$113.21
NE REGION	ADAIR	1,214	2,505	\$276,442	\$227.71	\$110.36
	AUDRAIN	1,341	3,105	\$358,410	\$267.27	\$115.43
	BOONE	7,240	15,506	\$1,853,431	\$256.00	\$119.53
	CALLAWAY	1,959	4,380	\$505,741	\$258.16	\$115.47
	CLARK	273	650	\$71,974	\$263.64	\$110.73
	COLE	3,512	7,935	\$951,486	\$270.92	\$119.91
	GASCONADE	602	1,311	\$142,826	\$237.25	\$108.94
	HOWARD	428	987	\$109,551	\$255.96	\$110.99
	KNOX	153	348	\$34,859	\$227.84	\$100.17
	LEWIS	420	910	\$100,628	\$239.59	\$110.58
	LINCOLN	2,452	5,685	\$675,308	\$275.41	\$118.79
	MACON	687	1,503	\$159,205	\$231.74	\$105.92
	MARION	1,902	4,086		\$241.79	\$112.55
	MONITEAU	499	1,213	\$132,615	\$265.76	\$109.33
	MONROE	356	794	\$88,476	\$248.53	\$111.43
	MONTGOMERY	628	1,387	\$157,961	\$251.53	\$113.89
	OSAGE	333	757	\$80,800	\$242.64	\$106.74
	PIKE	905	1,991	\$220,338	\$243.47	\$110.67
	RALLS	325	748	\$83,234	\$256.10	\$111.28
	RANDOLPH	1,686	3,608	\$402,453	\$238.70	\$111.54
	SCHUYLER	190	379	\$39,394	\$207.33	\$103.94
	SCOTLAND	141	304	\$30,703	\$217.75	\$101.00
	SHELBY	274	672	\$66,707	\$243.46	\$99.27
	WARREN	1,604	3,688	\$446,175	\$278.16	\$120.98
OF BEOLON	NE TOTAL	29,124	64,452	\$7,448,606	\$255.75	\$115.57
SE REGION	BOLLINGER	784	1,732	\$192,982	\$246.15	\$111.42
	BUTLER CARE GIRARDEALI	4,343	9,056	\$1,044,962 \$1,102,212	\$240.61 \$261.75	\$115.39 \$122.36
	CAPE GIRARDEAU	4,211	9,008	\$1,102,212 \$133,856	\$261.75 \$236.01	\$122.36 \$110.36
	CARTER CRAWFORD	565 1,750	1,214	\$133,856 \$447,367	\$236.91 \$255.64	\$110.26 \$114.30
	DENT	1,750	3,914 2,539	\$283,152	\$255.64 \$237.15	\$114.30 \$111.52
	DUNKLIN	3,816	2,539 8,124	\$967,524	\$237.15 \$253.54	\$111.52 \$119.09
	HOWELL	3,816	7,548	\$829,872	\$253.54 \$246.11	\$109.95
		·	1,946	\$205,796	\$222.00	\$105.75
	HRON					
	IRON MADISON	927 1,030	2,177	\$244,860	\$237.73	\$112.48

TABLE 29 FOOD STAMP PROGRAM PARTICIPATION BY REGION AND COUNTY SEPTEMBER 2018

				TOTAL	AVERAGE	AVERAGE
		TOTAL	TOTAL	TOTAL BENEFITS	VALUE OF BENEFITS	VALUE OF BENEFITS
		HOUSEHOLDS	PERSONS	ISSUED	PER HOUSEHOLD	PER PERSON
SE REGION	MISSISSIPPI	1,532	3,122	\$365,793	\$238.77	\$117.17
	NEW MADRID	1,826	3,778	\$438,194	\$239.97	\$115.99
	OREGON	1,049	2,316	\$250,709	\$239.00	\$108.25
	PEMISCOT	2,450	5,069	\$599,960	\$244.88	\$118.36
	PERRY	778	1,706	\$202,881	\$260.77	\$118.92
	PHELPS	2,354	5,034	\$578,047	\$245.56	\$114.83
	PULASKI	2,265	5,162	\$612,274	\$270.32	\$118.61
	REYNOLDS	559	1,186	\$130,573	\$233.58	\$110.10
	RIPLEY	1,539	3,191	\$353,642	\$229.79	\$110.82
	ST FRANCOIS	5,041	10,371	\$1,209,910	\$240.01	\$116.66
	STE GENEVIEVE	679	1,457	\$172,731	\$254.39	\$118.55
	SCOTT	3,913	7,985	\$949,604	\$242.68	\$118.92
	SHANNON	796	1,687	\$181,493	\$228.01	\$107.58
	STODDARD	2,318	4,719	\$527,974	\$227.77	\$111.88
	TEXAS	1,573	3,568	\$400,763	\$254.78	\$112.32
	WASHINGTON	2,337	4,979	\$582,657	\$249.32	\$117.02
	WAYNE	1,276	2.640	\$295,937	\$231.93	\$112.10
	WRIGHT	1,582	3,560	\$393,079	\$248.47	\$110.42
	SE TOTAL	56,213	119,509	\$13,782,467	\$245.18	\$115.33
CW DECION	BARRY		,	. , ,		
SW REGION		2,264	5,125	\$584,697	\$258.26	\$114.09
	BARTON	696	1,616	\$181,412	\$260.65	\$112.26
	BATES	797	1,796	\$198,244	\$248.74	\$110.38
	BENTON	1,245	2,507	\$282,543	\$226.94	\$112.70
	CAMDEN	1,862	4,236	\$490,338	\$263.34	\$115.75
	CEDAR	1,009	2,208	\$247,387	\$245.18	\$112.04
	CHRISTIAN	2,804	6,681	\$752,954	\$268.53	\$112.70
	DADE	435	893	\$92,572	\$212.81	\$103.66
	DALLAS	1,101	2,439	\$265,936	\$241.54	\$109.03
	DOUGLAS	964	2,182	\$241,533	\$250.55	\$110.69
	GREENE	16,551	34,488	\$4,147,814	\$250.61	\$120.27
	HENRY	1,581	3,323	\$378,611	\$239.48	\$113.94
	HICKORY	574	1,178	\$128,503	\$223.87	\$109.09
	JASPER	8,083	17,628	\$2,069,361	\$256.01	\$117.39
	LACLEDE	2,474	5,480	\$640,107	\$258.73	\$116.81
	LAWRENCE	2,342	5,372	\$609,687	\$260.33	\$113.49
	MCDONALD	1,310	3,308	\$388,504	\$296.57	\$117.44
	MILLER	1,472	3,256	\$366,595	\$249.05	\$112.59
	MORGAN	1,389	2,984	\$339,991	\$244.77	\$113.94
	NEWTON	2,999	7,099	\$802,834	\$267.70	\$113.09
	OZARK	666	1,426	\$158,935	\$238.64	\$111.46
	POLK	1,865	4,390	\$491,766	\$263.68	\$112.02
	ST CLAIR	633	1,363	\$151,209	\$238.88	\$110.94
	STONE	1,315	2,986	\$336,500	\$255.89	\$112.69
	TANEY	3,340	7,117	\$823,030	\$246.42	\$115.64
	VERNON	1,458	3,156	\$358,584	\$245.94	\$113.62
	WEBSTER	1,705	4,076	\$443,493	\$260.11	\$108.81
	SW TOTAL	62,934	138,313	\$15,973,141	\$253.81	\$115.49
KC REGION	ANDREW	480	1,064	\$121,605	\$253.34	\$114.29
	BUCHANAN	6,352	13,502	\$1,629,601	\$256.55	\$120.69
	CLAY	6,984	16,059	\$1,915,634	\$274.29	\$119.29
	DE KALB	392	785	\$85,994	\$219.37	\$109.55
	JACKSON	44,427	96,428	\$11,971,783	\$269.47	\$124.15
	PLATTE	1,801	4,278	\$518,933	\$288.14	\$121.30
	KC TOTAL	60,436	132,116	\$16,243,549	\$268.77	\$122.95
STL REGION	FRANKLIN	4,266	9,637	\$1,140,664	\$267.38	\$118.36
OTE REGION	JEFFERSON	4,200 8,540	18,849	\$2,277,347	\$266.67	\$120.82
 	ST CHARLES	7,372	16,269	\$1,989,675	\$269.90	\$120.82
	ST LOUIS COUNTY	46,092				
<u> </u>	ST LOUIS COUNTY ST LOUIS CITY	38,290	100,525 72,505	\$12,590,734	\$273.17 \$239.46	\$125.25 \$126.46
<u> </u>	STL TOTAL			\$9,168,991 \$27,167,412		
LINIKALOVAVAL	SIL IUIAL	104,560	217,785	\$27,167,412	\$259.83 \$261.45	\$124.74 \$127.84
UNKNOWN		40	113	\$14,446	\$361.15	\$127.84
STATEWIDE		332,235	714,356	\$85,392,105	\$257.02	\$119.54